# **Deep Fusion Clustering Network**

# Wenxuan Tu,<sup>1,\*</sup> Sihang Zhou,<sup>2,\*</sup> Xinwang Liu,<sup>1,†</sup> Xifeng Guo,<sup>1</sup> Zhiping Cai,<sup>1,†</sup> En zhu,<sup>1</sup> Jieren Cheng<sup>3,4</sup>

<sup>1</sup>College of Computer, National University of Defense Technology, Changsha, China
<sup>2</sup>College of Intelligence Science and Technology, National University of Defense Technology, Changsha, China
<sup>3</sup>College of Computer Science and Cyberspace Security, Hainan University, Haikou, China
<sup>4</sup>Hainan Blockchain Technology Engineering Research Center, Haikou, China
{wenxuantu, guoxifeng1990, cjr22}@163.com, sihangjoe@gmail.com, {xinwangliu, zpcai, enzhu}@nudt.edu.cn

#### **Abstract**

Deep clustering is a fundamental yet challenging task for data analysis. Recently we witness a strong tendency of combining autoencoder and graph neural networks to exploit structure information for clustering performance enhancement. However, we observe that existing literature 1) lacks a dynamic fusion mechanism to selectively integrate and refine the information of graph structure and node attributes for consensus representation learning; 2) fails to extract information from both sides for robust target distribution (i.e., "groundtruth" soft labels) generation. To tackle the above issues, we propose a Deep Fusion Clustering Network (DFCN). Specifically, in our network, an interdependency learning-based Structure and Attribute Information Fusion (SAIF) module is proposed to explicitly merge the representations learned by an autoencoder and a graph autoencoder for consensus representation learning. Also, a reliable target distribution generation measure and a triplet self-supervision strategy, which facilitate cross-modality information exploitation, are designed for network training. Extensive experiments on six benchmark datasets have demonstrated that the proposed DFCN consistently outperforms the state-of-the-art deep clustering methods. Our code is publicly available at https://github.com/WxTu/DFCN.

# Introduction

Deep clustering, which aims to train a neural network for learning discriminative feature representations to divide data into several disjoint groups without intense manual guidance, is becoming an increasingly appealing direction to the machine learning researchers. Thanks to the strong representation learning capability of deep learning methods, researches in this field have achieved promising performance in many applications including anomaly detection (Markovitz et al. 2020), social network analysis (Hu, Chan, and He 2017), and face recognition (Wang et al. 2019b). Two important factors, i.e., the optimization objective and the fashion of feature extraction, significantly determine the performance of a deep clustering method. Specifically, in the unsupervised clustering scenario, without the guidance of labels, designing a subtle objective function and an elegant architecture to enable the network to collect more comprehen-

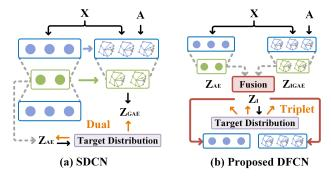


Figure 1: Network structure comparison. Different from the existing structure and attribute information fusion networks (such as SDCN), our proposed method is enhanced with an information fusion module. With this module, 1) both the decoder of AE and IGAE reconstruct the inputs with a learned consensus latent representation. 2) The target distribution is constructed with sufficient negotiation between AE and IGAE. 3) A self-supervised triplet learning strategy is designed.

sive and discriminative information for intrinsic structure revealing is extremely crucial and challenging.

According to the network optimization objective, existing deep clustering methods can be roughly grouped into five categories, i.e., subspace clustering-based methods (Zhou et al. 2019a; Ji et al. 2017; Peng et al. 2017), generative adversarial network-based methods (Mukherjee et al. 2019; Ghasedi et al. 2019), spectral clustering-based methods (Yang et al. 2019b; Shaham et al. 2018), Gaussian mixture model-based methods (Yang et al. 2019a; Chen et al. 2019), and self-optimizing-based methods (Xie, Girshick, and Farhadi 2016; Guo et al. 2017). Our method falls into the last category. In the early state, the above deep clustering methods mainly concentrate on exploiting the attribute information in the original feature space of data and have achieved good performance in many circumstances. To further improve the clustering accuracy, recent literature shows a strong tendency in extracting geometrical structure information and then integrates it with attribute information for representation learning. Specifically, Yang et al. design a novel stochastic extension of graph embedding to add lo-

<sup>\*</sup>First authors with equal contribution

<sup>&</sup>lt;sup>†</sup>Corresponding author

cal data structures into probabilistic deep Gaussian mixture model (GMM) for clustering (Yang et al. 2019a). Distribution preserving subspace clustering (DPSC) first estimates the density distribution of the original data space and the latent embedding space with kernel density estimation. Then it preserves the intrinsic cluster structure within data by minimizing the distribution inconsistency between the two spaces (Zhou et al. 2019a). More recently, graph convolutional networks (GCNs), which aggregate the neighborhood information for better sample representation learning, have attracted the attention of many researchers. The work in deep attentional embedded graph clustering (DAEGC) exploits both graph structure and node attributes with a graph attention encoder. It reconstructs the adjacency matrix by a selfoptimizing embedding method (Wang et al. 2019a). Following the setting of DAEGC, adversarially regularized graph autoencoder (ARGA) further develops an adversarial regularizer to guide the learning of latent representations (Pan et al. 2020). After that, structural deep clustering network (SDCN) (Bo et al. 2020) integrates an autoencoder and a graph convolutional network into a unified framework by designing an information passing delivery operator and a dual self-supervised learning mechanism.

Although the former efforts have achieved preferable performance enhancement by leveraging both kinds of information, we find that 1) the existing methods lack an cross-modality dynamic information fusion and processing mechanism. Information from two sources is simply aligned or concatenated, leading to insufficient information interaction and merging; 2) the generation of the target distribution in existing literature has seldom used information from both sources, making the guidance of network training less comprehensive and accurate. As a consequence, the negotiation between two information sources is obstructed, resulting in unsatisfying clustering performance.

To tackle the above issues, we propose a deep fusion clustering network (DFCN). The main idea of our solution is to design a dynamic information fusion module to finely process the attribute and structure information extracted from autoencoder (AE) and graph autoencoder (GAE) for a more comprehensive and accurate representation construction. Specifically, a structure and attribute information fusion (SAIF) module is carefully designed for elaborating both-source information processing. Firstly, we integrate two kinds of sample embeddings in both the perspective of local and global level for consensus representation learning. After that, by estimating the similarity between sample points and pre-calculated cluster centers in the latent embedding space with Students' t-distribution, we acquire more precise target distribution. Finally, we design a triplet selfsupervision mechanism which uses the target distribution to provide more dependable guidance for AE, GAE, and the information fusion part simultaneously. Moreover, we develop an improved graph autoencoder (IGAE) with a symmetric structure and reconstruct the adjacency matrix with both the latent representations and the feature representations reconstructed by the graph decoder. The key contributions of this paper are listed as follows:

- We propose a deep fusion clustering network (DFCN). In this network, a structure and attribute information fusion (SAIF) module is designed for better information interaction between AE and GAE. With this module, 1) since both the decoders of AE and GAE reconstruct the inputs using a consensus latent representation, the generalization capacity of the latent embeddings is boosted. 2) The reliability of the generated target distribution is enhanced by integrating the complementary information between AE and GAE. 3) The self-supervised triplet learning mechanism integrates the learning of AE, GAE and the fusion part in a unified and robust system, thus further improves the clustering performance.
- We develop a symmetric graph autoencoder, i.e., improved graph autoencoder (IGAE), to further improve the generalization capability of the proposed method.
- Extensive experiment results on six public benchmark datasets have demonstrated that our method is highly competitive and consistently outperforms the state-of-theart ones with a preferable margin.

## **Related Work**

# **Attributed Graph Clustering**

Benefiting from the strong representation power of graph convolutional networks (GCNs) (Kipf and Welling 2017), GCN-based clustering methods that jointly learn graph structure and node attributes have been widely studied in recent years (Fan et al. 2020; Cheng et al. 2020; Sun, Lin, and Zhu 2020). Specifically, graph autoencoder (GAE) and variational graph autoencoder (VGAE) are proposed to integrate graph structure into node attributes via iteratively aggregating neighborhood representations around each central node (Kipf and Welling 2016). After that, ARGA (Pan et al. 2020), AGAE (Tao et al. 2019), DAEGC (Wang et al. 2019a), and MinCutPool (Bianchi, Grattarola, and Alippi 2020) improve the performance of the early-stage methods with adversarial training, attention, and graph pooling mechanisms, respectively. Although the performance of the corresponding methods has been improved considerably, the over-smoothing phenomenon of the GCNs still limits the accuracy of these methods. More recently, SDCN (Bo et al. 2020) is proposed to integrate autoencoder and GCN module for better representation learning. Through careful theoretical and experimental analysis, authors find that in their proposed network, autoencoder can help provide complementary attribute information and help relieve the over-smoothing phenomenon of GCN module, while GCN module provides high-order structure information to autoencoder. Although SDCN proves that combining autoencoder and GCN module can boost the clustering performance of both components, in this work, the GCN module acts only as a regularizer of the autoencoder. Thus, the learned features of the GCN module are insufficiently utilized for guiding the self-optimizing network training and the representation learning of the framework lacks the negotiation between the two sub-networks. Differently, in our proposed method, an information fusion module (i.e., SAIF module) is proposed to integrate and refine the features learned by the AE and IGAE. As a consequence, the complementary information from two sub-networks is finely merged to reach a consensus, and more discriminative representations are learned.

# **Target Distribution Generation**

Since reliable guidance is missing in clustering network training, many deep clustering methods seek to generate the target distribution (i.e., "groundtruth" soft labels) for discriminative representation learning in a self-optimizing manner (Ren et al. 2019; Xu et al. 2019; Li et al. 2019). The early method (DEC) in this category first trains an encoder, and then with the pre-trained network, it further defines a target distribution based on the Student's t-distribution and fine-tunes the network with stronger guidance (Xie, Girshick, and Farhadi 2016). To increase the accuracy of the target distribution, IDEC jointly optimizes the cluster assignment and learns features that are suitable for clustering with local structure preservation (Guo et al. 2017). After that, to better train the autoencoder and GCN module integrated network, SDCN designs a dual self-supervised learning mechanism which conducts target distribution refinement and subnetwork training in a unified system (Bo et al. 2020). Despite their success, existing methods generate the target distribution with only the information of autoencoder or GCN module. None of them considers combining the information from both sides and then comes up with a more robust guidance, thus the generated target distribution could be less comprehensive. In contrast, in our method, as the information fusion module allows the information from the two sub-networks to adequately interact with each other, the resultant target distribution has the potential to be more reliable and robust than that of the single-source counterparts.

## The Proposed Method

Our proposed method mainly consists of four parts, i.e., an autoencoder, an improved graph autoencoder, a fusion module, and the optimization targets (please check Fig. 1 for the diagram of our network structure). The encoder part of both AE and IGAE are similar with that of the existing literature. In the following sections, we will first introduce the basic notations and then introduce the decoder of both subnetworks, the fusion module, and the optimization targets in detail.

#### **Notations**

Given an undirected graph  $\mathcal{G}=\{\mathcal{V},\mathcal{E}\}$  with K cluster centers,  $\mathcal{V}=\{v_1,v_2,\ldots,v_N\}$  and E are the node set and the edge set, respectively, where N is the number of samples. The graph is characterized by its attribute matrix  $\mathbf{X}\in\mathbb{R}^{N\times d}$  and original adjacency matrix  $\mathbf{A}=(a_{ij})_{N\times N}\in\mathbb{R}^{N\times N}$ . Here, d is the attribute dimension and  $a_{ij}=1$  if  $(v_i,v_j)\in\mathcal{E}$ , otherwise  $a_{ij}=0$ . The corresponding degree matrix is  $\mathbf{D}=diag(d_1,d_2,\ldots,d_N)\in\mathbb{R}^{N\times N}$  and  $d_i=\sum_{v_j\in V}a_{ij}$ . With  $\mathbf{D}$ , the original adjacency matrix is  $\mathbf{D}=diag(\mathbf{D},\mathbf{C},\ldots,\mathbf{D})$  where  $\mathbf{I}\in\mathbb{R}^{N\times N}$  through calculating  $\mathbf{D}^{-\frac{1}{2}}(\mathbf{A}+\mathbf{I})\mathbf{D}^{-\frac{1}{2}}$ , where  $\mathbf{I}\in\mathbb{R}^{N\times N}$  indicates that each node in  $\mathcal{V}$  is linked with a self-loop structure. All notations are summarized in Table 1.

Notations	Meaning
$\mathbf{X} \in \mathbb{R}^{N  imes d}$	Attribute matrix
$\mathbf{A} \in \mathbb{R}^{N  imes N}$	Original adjacency matrix
$\mathbf{I} \in \mathbb{R}^{N  imes N}$	Identity matrix
$\widetilde{\mathbf{A}} \in \mathbb{R}^{N  imes N}$	Normalized adjacency matrix
$\mathbf{D} \in \mathbb{R}^{N  imes N}$	Degree matrix
$\widehat{\mathbf{Z}} \in \mathbb{R}^{N  imes d}$	Reconstructed weighted attribute matrix
$\widehat{\mathbf{A}} \in \mathbb{R}^{N  imes N}$	Reconstructed adjacency matrix
$\mathbf{Z}_{AE} \in \mathbb{R}^{N  imes d^{'}}$ .	Latent embedding of AE
$\mathbf{Z}_{IGAE} \in \mathbb{R}^{N  imes d'}$	Latent embedding of IGAE
$\mathbf{Z}_{I} \in \mathbb{R}^{N  imes d'}$	Initial fused embedding
$\mathbf{Z}_L \in \mathbb{R}^{N \times d^{'}}$	Local structure enhanced $\mathbf{Z}_I$
$\mathbf{S} \in \mathbb{R}^{N  imes N}$	Normalized self-correlation matrix
$\mathbf{Z}_G \in \mathbb{R}^{N  imes d'}$	Global structure enhanced $\mathbf{Z}_L$
$\widetilde{\mathbf{Z}} \in \mathbb{R}^{N  imes d^{'}}$	Clustering embedding
$\mathbf{Q} \in \mathbb{R}^{N  imes K}$	Soft assignment distribution
$\mathbf{P} \in \mathbb{R}^{N \times K}$	Target distribution

Table 1: Basic notations for the proposed DFCN

## **Fusion-based Autoencoders**

Input of the Decoder. Most of the existing autoencoders, either classic autoencoder or graph autoencoder, reconstruct the inputs with only its own latent representations. However, in our proposed method, with the compressed representations of AE and GAE, we first integrate the information from both sources for a consensus latent representation. Then, with this embedding as an input, both the decoders of AE and GAE reconstruct the inputs of two sub-networks. This is very different from the existing methods that our proposed method fuses heterogeneous structure and attribute information with a carefully designed fusion module and then reconstructs the inputs of both sub-networks with the consensus latent representation. Detailed information about the fusion module will be introduced in the Structure and Attribute Information Fusion section.

Improved Graph Autoencoder. In the existing literature, the classic autoencoders are usually symmetric, while graph convolutional networks are usually asymmetric (Kipf and Welling 2016; Wang et al. 2019a; Tao et al. 2019). They require only the latent representation to reconstruct the adjacency information and overlook that the structure-based attribute information can also be exploited for improving the generalization capability of the corresponding network. To better make use of both the adjacency information and the attribute information, we design a symmetric improved graph autoencoder (IGAE). This network requires to reconstruct both the weighted attribute matrix and the adjacency matrix simultaneously. In the proposed IGAE, a layer in the encoder and decoder is formulated as:

$$\mathbf{Z}^{(l)} = \sigma(\widetilde{\mathbf{A}}\mathbf{Z}^{(l-1)}\mathbf{W}^{(l)}), \tag{1}$$

$$\widehat{\mathbf{Z}}^{(h)} = \sigma(\widetilde{\mathbf{A}}\widehat{\mathbf{Z}}^{(h-1)}\widehat{\mathbf{W}}^{(h)}), \tag{2}$$

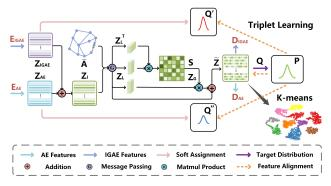


Figure 2: Illustration of the Structure and Attribute Information Fusion (SAIF) module.

where  $\mathbf{W}^{(l)}$  and  $\widehat{\mathbf{W}}^{(h)}$  denote the learnable parameters of the l-th encoder layer and h-th decoder layer.  $\sigma$  is a non-linear activation function, such as ReLU or Tanh. To minimize both the reconstruction loss functions over the weighted attribute matrix and the adjacency matrix, our IGAE is designed to minimize a hybrid loss function:

$$L_{IGAE} = L_w + \gamma L_a. \tag{3}$$

In Eq.(3),  $\gamma$  is a pre-defined hyper-parameter that balances the weight of the two reconstruction loss functions. Specially,  $L_w$  and  $L_a$  are defined as follows:

$$L_w = \frac{1}{2N} \|\widetilde{\mathbf{A}} \mathbf{X} - \widehat{\mathbf{Z}}\|_F^2, \tag{4}$$

$$L_a = \frac{1}{2N} \|\widetilde{\mathbf{A}} - \widehat{\mathbf{A}}\|_F^2. \tag{5}$$

In Eq.(4),  $\widehat{\mathbf{Z}} \in \mathbb{R}^{N \times d}$  is the reconstructed weighted attribute matrix. In Eq.(5),  $\widehat{\mathbf{A}} \in \mathbb{R}^{N \times N}$  is the reconstructed adjacency matrix generated by an inner product operation with multi-level representations of the network. By minimizing both Eq.(4) and Eq.(5), the proposed IGAE is termed to minimize the reconstruction loss over the weighted attribute matrix and the adjacency matrix at the same time. Experimental results in the following parts validate the effectiveness of this setting.

### **Structure and Attribute Information Fusion**

To sufficiently explore the graph structure and node attributes information extracted by the AE and IGAE, we propose a structure and attribute information fusion (SAIF) module. This module consists of two parts, i.e., a cross-modality dynamic fusion mechanism and a triplet self-supervised strategy. The overall structure of SAIF is illustrated in Fig. 2.

**Cross-modality Dynamic Fusion Mechanism.** The information integration within our fusion module includes four steps. First, we combine the latent embedding of AE  $(\mathbf{Z}_{AE} \in \mathbb{R}^{N \times d'})$  and IGAE  $(\mathbf{Z}_{IGAE} \in \mathbb{R}^{N \times d'})$  with a linear combination operation:

$$\mathbf{Z}_{I} = \alpha \mathbf{Z}_{AE} + (1 - \alpha) \mathbf{Z}_{IGAE}, \tag{6}$$

where  $d^{'}$  is the latent embedding dimension, and  $\alpha$  is a learnable coefficient which selectively determines the importance of two information sources according to the property of the corresponding dataset. In our paper,  $\alpha$  is initialized as 0.5 and then tuned automatically with a gradient decent method.

Then, we process the combined information with a graph convolution-like operation (i.e., message passing operation). With this operation, we enhance the initial fused embedding  $\mathbf{Z}_I \in \mathbb{R}^{N \times d'}$  by considering the local structure within data:

$$\mathbf{Z}_L = \widetilde{\mathbf{A}} \mathbf{Z}_I. \tag{7}$$

In Eq.(7),  $\mathbf{Z}_L \in \mathbb{R}^{N \times d'}$  denotes the local structure enhanced  $\mathbf{Z}_L$ 

After that, we further introduce a self-correlated learning mechanism to exploit the non-local relationship in the preliminary information fusion space among samples. Specifically, we first calculate the normalized self-correlation matrix  $\mathbf{S} \in \mathbb{R}^{N \times N}$  through Eq.(8):

$$\mathbf{S}_{ij} = \frac{e^{(\mathbf{Z}_L \mathbf{Z}_L^{\mathbf{T}})_{ij}}}{\sum_{k=1}^{N} e^{(\mathbf{Z}_L \mathbf{Z}_L^{\mathbf{T}})_{ik}}}.$$
 (8)

With S as coefficients, we recombine  $\mathbf{Z}_L$  by considering the global correlation among samples:  $\mathbf{Z}_G = \mathbf{S}\mathbf{Z}_L$ .

Finally, we adopt a skip connection to encourage information to pass smoothly within the fusion mechanism:

$$\widetilde{\mathbf{Z}} = \beta \mathbf{Z}_G + \mathbf{Z}_L, \tag{9}$$

where  $\beta$  is a scale parameter. Following the setting in (Fu et al. 2019), we initialize it as 0 and learn its weight while training the network. Technically, our cross-modality dynamic fusion mechanism considers the sample correlation in both the perspective of the local and global level. Thus, it has potential benefit on finely fusing and refining the information from both AE and IGAE for learning consensus latent representations.

**Triplet Self-supervised Strategy.** To generate more reliable guidance for clustering network training, we first adopt the more robust clustering embedding  $\widetilde{\mathbf{Z}} \in \mathbb{R}^{N \times d'}$  which has integrated the information from both AE and IGAE for target distribution generation. As shown in Eq.(10) and Eq.(11), the generation process includes two steps:

$$q_{ij} = \frac{(1 + \|\tilde{z}_i - u_j\|^2 / v)^{-\frac{v+1}{2}}}{\sum_{j'} (1 + \|\tilde{z}_i - u_{j'}\|^2 / v)^{-\frac{v+1}{2}}},\tag{10}$$

$$p_{ij} = \frac{q_{ij}^2 / \sum_i q_{ij}}{\sum_{j'} (q_{ij'}^2 / \sum_i q_{ij'})}.$$
 (11)

In the first step (corresponding to Eq.(10)), we calculate the similarity between the i-th sample  $(\tilde{z}_i)$  and the j-th precalculated clustering center  $(u_j)$  in the fused embedding space using Student's t-distribution as kernel. In Eq.(10), v is the degree of freedom for Student's t-distribution and  $q_{ij}$  indicates the probability of assigning the i-th node to the j-th center (i.e., a soft assignment). The soft assignment matrix  $\mathbf{Q} \in \mathbb{R}^{N \times K}$  reflects the distribution of all samples. In

the second step, to increase the confidence of cluster assignment, we introduce Eq.(11) to drive all samples to get closer to cluster centers. Specifically,  $0 \le p_{ij} \le 1$  is an element of the generated target distribution  $\mathbf{P} \in \mathbb{R}^{N \times K}$ , which indicates the probability of the i-th sample belongs to the j-th cluster center.

With the iteratively generated target distribution, we then calculate the soft assignment distribution of AE and IGAE by using Eq.(10) over the latent embeddings of two subnetworks, respectively. We denote the soft assignment distribution of IGAE and AE as  $\mathbf{Q}'$  and  $\mathbf{Q}''$ .

To train the network in a unified framework and improve the representative capability of each component, we design a triplet clustering loss by adapting the KL-divergence in the following form:

$$L_{KL} = \sum_{i} \sum_{j} p_{ij} log \frac{p_{ij}}{(q_{ij} + q'_{ij} + q''_{ij})/3}.$$
 (12)

In this formulation, the summation of soft assignment distribution of AE, IGAE, and the fused representations are aligned with the robust target distribution simultaneously. Since the target distribution is generated without human guidance, we name the loss function triplet clustering loss and the corresponding training mechanism as triplet self-supervised strategy.

## Algorithm 1 Deep Fusion Clustering Network

**Input:** Attribute matrix X; Adjacency matrix A; Target distribution update interval T; Iteration number I; Cluster number K; Hyper-parameters  $\gamma$ ,  $\lambda$ .

Output: Clustering results O.

- 1: Initialize the parameters of AE, IGAE, and the fusion part to obtain  $\mathbf{Z}_{AE}$ ,  $\mathbf{Z}_{IGAE}$ , and  $\widetilde{\mathbf{Z}}$ ;
- 2: Initialize the clustering centers u with K-means based on  $\widetilde{\mathbf{Z}}$ ;
- 3: **for** i = 1 to I **do**
- 4: Update  $\mathbf{Z}_I$  and  $\mathbf{Z}_L$  by Eq.(6) and Eq.(7);
- 5: Update the normalized self-correlation matrix **S** and the deep clustering embedding  $\widetilde{\mathbf{Z}}$  by Eq.(8) and Eq.(9), respectively:
- 6: Calculate soft assignment distributions  $\mathbf{Q}$ ,  $\mathbf{Q}'$ , and  $\mathbf{Q}''$  based on  $\widetilde{\mathbf{Z}}$ ,  $\mathbf{Z}_{IGAE}$ , and  $\mathbf{Z}_{AE}$  by Eq.(10);
- 7: **if** i%T == 0 **then**
- 8: Calculate the target distribution  ${\bf P}$  derived from  ${\bf Q}$  by Eq.(11);
- 9: end if
- 10: Utilize **P** to refine  $\mathbf{Q}$ ,  $\mathbf{Q}'$ , and  $\mathbf{Q}''$  in turn by Eq.(12);
- 11: Calculate  $L_{AE}$ ,  $L_{IGAE}$ , and  $L_{KL}$ , respectively.
- 12: Update the whole network by minimizing Eq.(13);
- 13: **end for**
- 14: Obtain the clustering results  $\mathbf{O}$  with the final  $\widetilde{\mathbf{Z}}$  by K-means.
- 15: return O

## Joint loss and Optimization

The overall learning objective consists of two main parts, i.e., the reconstruction loss of AE and IGAE, and the clustering loss which is correlated with the target distribution:

$$L = \underbrace{L_{AE} + L_{IGAE}}_{Reconstruction} + \underbrace{\lambda L_{KL}}_{Clustering} . \tag{13}$$

Dataset	Type	Samples	Classes	Dimension
USPS	Image	9298	10	256
HHAR	Record	10299	6	561
REUT	Text	10000	4	2000
ACM	Graph	3025	3	1870
DBLP	Graph	4058	4	334
CITE	Graph	3327	6	3703

Table 2: Dataset summary

In Eq.(13),  $L_{AE}$  is the mean square error (MSE) reconstruction loss of AE. Different from SDCN, the proposed DFCN reconstructs the inputs of both sub-networks with the consensus latent representation.  $\lambda$  is a pre-defined hyperparameter which balances the importance of reconstruction and clustering. The detailed learning procedure of the proposed DFCN is shown in Algorithm 1.

# **Experiments**

#### **Benchmark Datasets**

We evaluate the proposed DFCN on six popular public datasets, including three graph datasets (ACM<sup>1</sup>, DBLP<sup>2</sup>, and CITE<sup>3</sup>) and three non-graph datasets (USPS (LeCun et al. 1990), HHAR (Lewis et al. 2004), and REUT (Stisen et al. 2015)). Table 2 summarizes the brief information of these datasets. For the dataset (like USPS, HHAR, and REUT) whose affinity matrix is absent, we follow (Bo et al. 2020) and construct the matrix with heat kernel method.

# **Experiment Setup**

Training Procedure Our method is implemented with Py-Torch platform and a NVIDIA 2080TI GPU. The training of the proposed DFCN includes three steps. First, we pre-train the AE and IGAE independently for 30 iterations by minimizing the reconstruction loss functions. Then, both subnetworks are integrated into a united framework for another 100 iterations. Finally, with the learned centers of different clusters and under the guidance of the triplet self-supervised strategy, we train the whole network for at least 200 iterations until convergence. The cluster ID is acquired by performing K-means algorithm over the consensus clustering embedding  $\widetilde{\mathbf{Z}}$ . Following all the compared methods, to alleviate the adverse influence of randomness, we repeat each experiment for 10 times and report the average values and the corresponding standard deviations.

**Parameters Setting** For ARGA (Pan et al. 2020), we set the parameters of the method by following the setting of the original paper. For other compared methods, we report the results listed in the paper SDCN (Bo et al. 2020) directly. For our method, we adopt the original code and data of SDCN for data pre-processing and testing. All ablation studies are trained with the Adam optimizer. The optimization stops when the validation loss comes to a plateau. The

<sup>1</sup>http://dl.acm.org/

<sup>&</sup>lt;sup>2</sup>https://dblp.uni-trier.de

<sup>3</sup>http://citeseerx.ist.psu.edu/index

Data	Metric	K-means	AE	DEC	IDEC	GAE	VGAE	ARGA	DAEGC	$\mathrm{SDCN}_Q$	SDCN	DFCN
USPS	ACC	66.8±0.0	71.0±0.0	$73.3 \pm 0.2$	$76.2 \pm 0.1$	63.1±0.3	56.2±0.7	66.8±0.7	$73.6 \pm 0.4$	77.1±0.2	$78.1 \pm 0.2$	$79.5 \pm 0.2$
	NMI	$62.6 \pm 0.0$	$67.5 \pm 0.0$	$70.6 \pm 0.3$	$75.6 \pm 0.1$	$60.7 \pm 0.6$	$51.1 \pm 0.4$	$61.6 \pm 0.3$	$71.1 \pm 0.2$	$77.7 \pm 0.2$	$79.5 \pm 0.3$	$82.8 \pm 0.3$
	ARI	54.6±0.0	$58.8 \pm 0.1$	$63.7 \pm 0.3$	$67.9 \pm 0.1$	$50.3 \pm 0.6$	$41.0 \pm 0.6$	$51.1 \pm 0.6$	$63.3 \pm 0.3$	$70.2 \pm 0.2$	$71.8 \pm 0.2$	$75.3 \pm 0.2$
	F1	64.8±0.0	$69.7 \pm 0.0$	$71.8 \pm 0.2$	$74.6 \pm 0.1$	$61.8 \pm 0.4$	$53.6 \pm 1.1$	$66.1 \pm 1.2$	$72.5 \pm 0.5$	$75.9 \pm 0.2$	$77.0 \pm 0.2$	$78.3 \pm 0.2$
HHAR	ACC	60.0±0.0	$68.7 \pm 0.3$	$69.4 \pm 0.3$	$71.1 \pm 0.4$	$62.3\pm1.0$	$71.3 \pm 0.4$	$63.3 \pm 0.8$	$76.5 \pm 2.2$	$83.5 \pm 0.2$	$84.3 \pm 0.2$	87.1±0.1
	NMI	58.9±0.0	$71.4 \pm 1.0$	$72.9 \pm 0.4$	$74.2 \pm 0.4$	$55.1 \pm 1.4$	$63.0 \pm 0.4$	$57.1 \pm 1.4$	$69.1 \pm 2.3$	$78.8 \pm 0.3$	$79.9 \pm 0.1$	$82.2 \pm 0.1$
	ARI	$46.1 \pm 0.0$	$60.4 \pm 0.9$	$61.3 \pm 0.5$	$62.8 \pm 0.5$	$42.6 \pm 1.6$	$51.5 \pm 0.7$	$44.7 \pm 1.0$	$60.4 \pm 2.2$	$71.8 \pm 0.2$	$72.8 \pm 0.1$	$76.4 \pm 0.1$
	F1	58.3±0.0	$66.4 \pm 0.3$	$67.3 \pm 0.3$	$68.6 \pm 0.3$	$62.6 \pm 1.0$	$71.6 \pm 0.3$	$61.1 \pm 0.9$	$76.9 \pm 2.2$	$81.5 \pm 0.1$	$82.6 \pm 0.1$	$87.3 \pm 0.1$
REUT	ACC	54.0±0.0	$74.9 \pm 0.2$	$73.6 \pm 0.1$	75.4±0.1	54.4±0.3	$60.9 \pm 0.2$	56.2±0.2	65.6±0.1	$79.3 \pm 0.1$	77.2±0.2	77.7±0.2
	NMI	41.5±0.5	$49.7 \pm 0.3$	$47.5 \pm 0.3$	$50.3 \pm 0.2$	$25.9 \pm 0.4$	$25.5 \pm 0.2$	$28.7 \pm 0.3$	$30.6 \pm 0.3$	$56.9 \pm 0.3$	$50.8 \pm 0.2$	$59.9 \pm 0.4$
	ARI	$28.0\pm0.4$	$49.6 \pm 0.4$	$48.4 \pm 0.1$	$51.3 \pm 0.2$	$19.6 \pm 0.2$	$26.2 \pm 0.4$	$24.5 \pm 0.4$	$31.1 \pm 0.2$	$59.6 \pm 0.3$	$55.4 \pm 0.4$	59.8±0.4
	F1	41.3±2.4	$61.0 \pm 0.2$	$64.3 \pm 0.2$	$63.2 \pm 0.1$	$43.5 \pm 0.4$	$57.1 \pm 0.2$	$51.1 \pm 0.2$	$61.8 \pm 0.1$	$66.2 \pm 0.2$	$65.5 \pm 0.1$	69.6±0.1
	ACC	67.3±0.7	$81.8 \pm 0.1$	$84.3 \pm 0.8$	$85.1 \pm 0.5$	$84.5 \pm 1.4$	$84.1 \pm 0.2$	$86.1 \pm 1.2$	$86.9 \pm 2.8$	$87.0 \pm 0.1$	$90.5 \pm 0.2$	$90.9 \pm 0.2$
ACM	NMI	$32.4\pm0.5$	$49.3 \pm 0.2$	$54.5 \pm 1.5$	$56.6 \pm 1.2$	$55.4 \pm 1.9$	$53.2 \pm 0.5$	$55.7 \pm 1.4$	$56.2 \pm 4.2$	$58.9 \pm 0.2$	$68.3 \pm 0.3$	$69.4 \pm 0.4$
ACM	ARI	$30.6 \pm 0.7$	$54.6 \pm 0.2$	$60.6 \pm 1.9$	$62.2 \pm 1.5$	$59.5 \pm 3.1$	$57.7 \pm 0.7$	$62.9 \pm 2.1$	$59.4 \pm 3.9$	$65.3 \pm 0.2$	$73.9 \pm 0.4$	$74.9 \pm 0.4$
	F1	67.6±0.7	$82.0 \pm 0.1$	$84.5 \pm 0.7$	$85.1 \pm 0.5$	$84.7 \pm 1.3$	$84.2 \pm 0.2$	$86.1 \pm 1.2$	$87.1 \pm 2.8$	$86.8 \pm 0.1$	$90.4 \pm 0.2$	$90.8 \pm 0.2$
	ACC	38.7±0.7	51.4±0.4	58.2±0.6	$60.3 \pm 0.6$	61.2±1.2	58.6±0.1	61.6±1.0	$62.1 \pm 0.5$	65.7±1.3	$68.1 \pm 1.8$	$76.0\pm0.8$
DBLP	NMI	$11.5 \pm 0.4$	$25.4 \pm 0.2$	$29.5 \pm 0.3$	$31.2 \pm 0.5$	$30.8 \pm 0.9$	$26.9 \pm 0.1$	$26.8 \pm 1.0$	$32.5 \pm 0.5$	$35.1 \pm 1.1$	$39.5 \pm 1.3$	$43.7 \pm 1.0$
	ARI	$7.0\pm0.4$	$12.2 \pm 0.4$	$23.9 \pm 0.4$	$25.4 \pm 0.6$	$22.0 \pm 1.4$	$17.9 \pm 0.1$	$22.7 \pm 0.3$	$21.0 \pm 0.5$	$34.0\pm1.8$	$39.2 \pm 2.0$	$47.0\pm1.5$
	F1	31.9±0.3	$52.5 \pm 0.4$	$59.4 \pm 0.5$	$61.3 \pm 0.6$	$61.4 \pm 2.2$	$58.7 \pm 0.1$	$61.8 \pm 0.9$	$61.8 \pm 0.7$	$65.8 \pm 1.2$	$67.7 \pm 1.5$	75.7±0.8
	ACC	39.3±3.2	$57.1 \pm 0.1$	$55.9 \pm 0.2$	$60.5 \pm 1.4$	$61.4 \pm 0.8$	$61.0 \pm 0.4$	$56.9 \pm 0.7$	$64.5 \pm 1.4$	$61.7 \pm 1.1$	$66.0\pm0.3$	69.5±0.2
CITE	NMI	$16.9\pm3.2$	$27.6 \pm 0.1$	$28.3 \pm 0.3$	$27.2 \pm 2.4$	$34.6 \pm 0.7$	$32.7 \pm 0.3$	$34.5 \pm 0.8$	$36.4 \pm 0.9$	$34.4 \pm 1.2$	$38.7 \pm 0.3$	$43.9 \pm 0.2$
	ARI	13.4±3.0	$29.3 \pm 0.1$	$28.1 \pm 0.4$	$25.7 \pm 2.7$	$33.6 \pm 1.2$	$33.1 \pm 0.5$	$33.4 \pm 1.5$	$37.8 \pm 1.2$	$35.5 \pm 1.5$	$40.2 \pm 0.4$	45.5±0.3
	F1	36.1±3.5	53.8±0.1	52.6±0.2	$61.6 \pm 1.4$	57.4±0.8	57.7±0.5	54.8±0.8	$62.2 \pm 1.3$	57.8±1.0	$63.6 \pm 0.2$	64.3±0.2

Table 3: Clustering performance on six datasets (mean±std). The red and blue values indicate the best and the runner-up results, respectively.

learning rate is set to 1e-3 for USPS, HHAR, 1e-4 for REUT, DBLP, and CITE, and 5e-5 for ACM. The training batch size is set to 256 and we adopt an early stop strategy to avoid over-fitting. According to the results of parameter sensitivity testing, we fix two balanced hyper-parameters  $\gamma$  and  $\lambda$  to 0.1 and 10, respectively. Moreover, we set the nearest neighbors number of each node as 5 for all non-graph datasets.

**Evaluation Metric** The clustering performance of all methods is evaluated by four metrics: Accuracy (ACC), Normalized Mutual Information (NMI), Average Rand Index (ARI), and macro F1-score (F1) (Zhou et al. 2020, 2019b; Liu et al. 2020a,b, 2019). The best map between cluster ID and class ID is found by using the Kuhn-Munkres algorithm (Lovász and Plummer 1986).

# Comparison with the State-of-the-art Methods

In this part, we compare our proposed method with ten state-of-the-art clustering methods to illustrate its effectiveness. Among them, K-means (Hartigan and Wong 1979) is the representative one of classic shallow clustering methods. AE (Hinton and Salakhutdinov 2006), DEC (Xie, Girshick, and Farhadi 2016), and IDEC (Guo et al. 2017) represent the autoencoder-based clustering methods which learn the representations for clustering through training an autoencoder. GAE/VGAE (Kipf and Welling 2016), ARGA (Pan et al. 2020), and DAEGC (Wang et al. 2019a) are typical methods of graph convolutional network-based methods. In these methods, the clustering representation is embedded with structure information by GCN. SDCN $_Q$  and SDCN (Bo et al. 2020) are representatives of hybrid methods which take advantage of both AE and GCN module for clustering.

The clustering performance of our method and 10 baseline methods on six benchmark datasets are summarized in Table 3. Based on the results, we have the following observations:

1) DFCN shows superior performance against the compared methods in most circumstances. Specifically, K-means

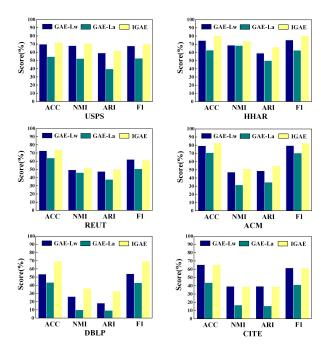


Figure 3: Clustering results of the graph autoencoder with different reconstruction strategy. GAE- $L_w$ , GAE- $L_a$ , and IGAE correspond to the reconstruction of weighted attribute matrix, adjacency matrix, and both.

performs clustering on raw data. AE, DEC, and IDEC merely exploit node attribute representations for clustering. These methods seldom take structure information into account, leading to sub-optimal performance. In contrast, DFCN successfully leverages available data by selectively integrating the information of graph structure and node attributes, which complements each other for consensus representation learning and greatly improves clustering perfor-

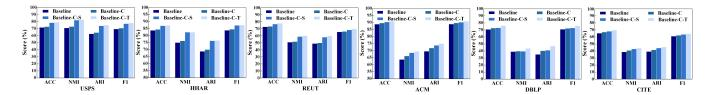


Figure 4: Ablation comparisons of cross-modality dynamic fusion mechanism and triplet self-supervised strategy in SAIF. The baseline refers to a naive united framework consisting of AE and IGAE. -C, -S, and -T indicate that the baseline utilizes the cross-modality dynamic fusion mechanism, single or triplet self-supervised strategy, respectively.

Dataset	Model	ACC	NMI	ARI	F1
	+AE	$78.3 \pm 0.3$	$81.3 \pm 0.1$	$73.6 \pm 0.3$	$76.8 \pm 0.3$
USPS	+IGAE	$76.9 \pm 0.4$	$77.1 \pm 0.4$	$68.8 \pm 0.6$	$74.8 \pm 0.5$
	DFCN	$79.5 \pm 0.2$	$82.8 \pm 0.3$	$75.3 \pm 0.2$	$78.3 \pm 0.2$
	+AE	75.2±1.4	82.8±1.0	71.7±1.2	72.6±0.9
HHAR	+IGAE	82.8±0.1	$79.6 \pm 0.1$	$72.3 \pm 0.1$	$83.4 \pm 0.1$
	DFCN	87.1 $\pm$ 0.1	$82.2 \pm 0.1$	$76.4 \pm 0.1$	$87.3 \pm 0.1$
	+AE	69.3±0.8	48.5±1.6	44.6±1.1	58.3±0.6
REUT	+IGAE	71.4±1.7	$52.5 \pm 1.0$	$49.1 \pm 2.2$	$61.5 \pm 2.9$
	DFCN	77.7 $\pm$ 0.2	$59.9 \pm 0.4$	$59.8 \pm 0.4$	$69.6 \pm 0.1$
ACM	+AE	90.2±0.3	67.5±0.8	73.2±0.8	90.2±0.3
	+IGAE	$89.6 \pm 0.2$	$65.6 \pm 0.4$	$71.8 \pm 0.4$	$89.6 \pm 0.2$
	DFCN	90.9±0.2	$69.4 \pm 0.4$	$74.9 \pm 0.4$	$90.8 {\pm} 0.2$
	+AE	64.2±2.9	$30.2 \pm 3.2$	29.4±3.4	64.6±2.8
DBLP	+IGAE	67.5±1.0	$34.2 \pm 1.1$	$31.5 \pm 1.1$	$67.6 \pm 1.0$
	DFCN	$76.0 \pm 0.8$	$43.7 \pm 1.0$	$47.0 \pm 1.5$	$75.7 \pm 0.8$
	+AE	69.3±0.3	$42.9 \pm 0.4$	44.7±0.4	64.4±0.3
CITE	+IGAE	67.9±0.9	$41.8 \pm 1.0$	$43.0 \pm 1.4$	$63.7 \pm 0.7$
	DFCN	69.5±0.2	43.9±0.2	45.5±0.3	$64.3 \pm 0.2$

Table 4: Ablation comparisons of the target distribution generation with signle- or both-source information.

#### mance.

2) It is obvious that GCN-based methods such as GAE, VGAE, ARGA, and DAEGC are not comparable to ours, because these methods under-utilize abundant information from data itself and might be limited to the oversmoothing phenomenon. Differently, DFCN incorporates attribute-based representations learned by AE into the whole clustering framework, and mutually explores graph structure and node attributes with a fusion module for consensus representation learning. As a result, the proposed DFCN improves the clustering performance of the existing GCN-based methods with a preferable gap.

3) DFCN achieves better clustering results than the strongest baseline methods  $\mathrm{SDCN}_Q$  and  $\mathrm{SDCN}$  in the majority of cases, especially on HHAR, DBLP, and CITE datasets. On DBLP dataset for instance, our method achieves a 7.9%, 4.2%, 7.8%, and 8.0% increment with respect to ACC, NMI, ARI and F1 against SDCN. This is because DFCN not only achieves a dynamic interaction between graph structure and node attributes to reveal the intrinsic clustering structure, but also adopts a triplet self-supervised strategy to provide precise network training guidance.

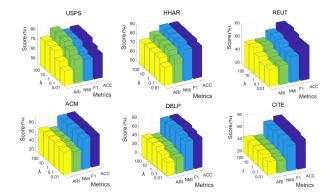


Figure 5: The sensitivity of DFCN with the variation of  $\lambda$  on six datasets.

# **Ablation Studies**

Effectiveness of IGAE We further conduct ablation studies to verify the effectiveness of IGAE and report the results in Fig. 3. GAE- $L_w$  or GAE- $L_a$  denotes the method optimized by the reconstruction loss function of weighted attribute matrix or adjacency matrix only. We can find out that GAE- $L_w$  consistently performs better than GAE- $L_a$  on six datasets. Besides, IGAE clearly improves the clustering performance over the method which constructs the adjacency matrix only. Both observations illustrate that our proposed reconstruction measure is able to exploit more comprehensive information for improving the generalization capability of the deep clustering network. By this means, the latent embedding inherits more properties from the attribute space of the original graph, preserving representative features that generate better clustering decisions.

Analysis of the SAIF Module In this part, we conduct several experiments to verify the effectiveness of the SAIF module. As summarized in Fig. 4, we observe that 1) compared with the baseline, Baseline-C method has about 0.5% to 5.0% performance improvements, indicating that exploring graph structure and node attributes in both the perspective of the local and global level is helpful to learn consensus latent representations for better clustering; 2) the performance of Baseline-C-T method is consistently better than that of Baseline-C-S method on all datasets. The reason is that our triplet self-supervised strategy successfully generates more reliable guidance for the training of AE, IGAE, and the fusion part, making them benefit from each other.

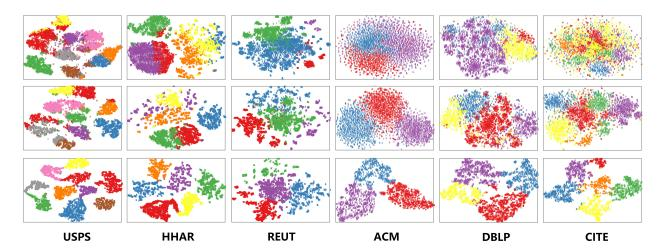


Figure 6: 2D visualization on six datasets. The first, second, and last row correspond to the distribution of raw data, baseline and DFCN (baseline + SAIF), respectively.

According to these observations, the superiority of the SAIF module has clearly been demonstrated over the baseline.

Influence of Exploiting Both-source Information We compare our method with two variants to validate the effectiveness of complementary two-modality (structure and attribute) information learning for target distribution generation. As reported in Table 4, +AE or +IGAE refers to the DFCN with only AE or IGAE part, respectively. On one hand, as +AE and +IGRE achieve better performance on different datasets, it indicates that information from either AE or IGAE cannot consistently outperform that of their counterparts, combining the both-source information can potentially improve the robustness of the hybrid method. On the other hand, DFCN encodes both DNN- and GCN-based representations and consistently outperforms the singlesource methods. This shows that 1) both-source information is equally essential for the performance improvement of DFCN; 2) DFCN can facilitate the complementary twomodality information to make the target distribution more reliable and robust for better clustering.

# Analysis of Hyper-parameter $\lambda$

As can be seen in Eq.(13), DFCN introduces a hyperparameter  $\lambda$  to make a trade-off between the reconstruction and clustering. We conduct experiments to show the effect of this parameter on all datasets. Fig. 5 illustrates the performance variation of DFCN when  $\lambda$  varies from 0.01 to 100. From these figures, we observe that 1) the hyper-parameter  $\lambda$  is effective in improving the clustering performance; 2) the performance of the method is stable in a wide range of  $\lambda$ ; 3) DFCN tends to perform well by setting  $\lambda$  to 10 across all datasets.

# **Visualization of Clustering Results**

To intuitively verify the effectiveness of DFCN, we visualize the distribution of the learned clustering embedding  $\widetilde{\mathbf{Z}}$  in two-dimensional space by employing *t*-SNE al-

gorithm (Maaten and Hinton 2008). As illustrated in Fig. 6, DFCN can better reveal the intrinsic clustering structure among data.

#### Conclusion

In this paper, we propose a novel neural network-based clustering method termed Deep Fusion Clustering Network (DFCN). In our method, the core component SAIF module leverages both graph structure and node attributes via a dynamic cross-modality fusion mechanism and a triplet selfsupervised strategy. In this way, more consensus and discriminative information from both sides is encoded to construct the robust target distribution, which effectively provides the precise network training guidance. Moreover, the proposed IGAE is able to assist in improving the generalization capability of the proposed method. Experiments on six benchmark datasets show that DFCN consistently outperforms state-of-the-art baseline methods. In the future, we plan to further improve our method to adapt it to multi-view graph clustering and incomplete multi-view graph clustering applications.

# Acknowledgments

This work is supported by the National Key R & D Program of China (Grant 2018YFB1800202, 2020AAA0107100, 2020YFC2003400), the National Natural Science Foundation of China (Grant 61762033, 62006237, 62072465), the Hainan Province Key R & D Plan Project (Grant ZDYF2020040), the Hainan Provincial Natural Science Foundation of China (Grant 2019RC041, 2019RC098), and the Opening Project of Shanghai Trusted Industrial Control Platform (Grant TICPSH202003005-ZC).

# References

- Bianchi, F. M.; Grattarola, D.; and Alippi, C. 2020. Spectral Clustering with Graph Neural Networks for Graph Pooling. In *ICML*, 2729–2738.
- Bo, D.; Wang, X.; Shi, C.; Zhu, M.; Lu, E.; and Cui, P. 2020. Structural Deep Clustering Network. In WWW, 1400–1410.
- Chen, J.; Milot, L.; Cheung, H. M. C.; and Martel, A. L. 2019. Unsupervised Clustering of Quantitative Imaging Phenotypes Using Autoencoder and Gaussian Mixture Model. In *MICCAI*, 575–582.
- Cheng, J.; Wang, Q.; Tao, Z.; Xie, D.; and Gao, Q. 2020. Multi-View Attribute Graph Convolution Networks for Clustering. In *IJCAI*, 2973–2979.
- Fan, S.; Wang, X.; Shi, C.; Lu, E.; Lin, K.; and Wang, B. 2020. One2Multi Graph Autoencoder for Multi-view Graph Clustering. In *WWW*, 3070–3076.
- Fu, J.; Liu, J.; Tian, H.; Li, Y.; Bao, Y.; Fang, Z.; and Lu, H. 2019. Dual Attention Network for Scene Segmentation. In *CVPR*, 3146–3154.
- Ghasedi, K.; Wang, X.; Deng, C.; and Huang, H. 2019. Balanced Self-Paced Learning for Generative Adversarial Clustering Network. In *CVPR*, 4391–4400.
- Guo, X.; Gao, L.; Liu, X.; and Yin, J. 2017. Improved Deep Embedded Clustering with Local Structure Preservation. In *IJCAI*, 1753–1759.
- Hartigan, J. A.; and Wong, M. A. 1979. A K-Means Clustering Algorithm. *Applied Stats* 28(1): 100–108.
- Hinton, G.; and Salakhutdinov, R. R. 2006. Reducing the Dimensionality of Data with Neural Networks. *Science* 313: 504–507.
- Hu, P.; Chan, K. C. C.; and He, T. 2017. Deep Graph Clustering in Social Network. In WWW, 1425–1426.
- Ji, P.; Zhang, T.; Li, H.; Salzmann, M.; and Reid, I. D. 2017. Deep Subspace Clustering Networks. In *NIPS*, 24–33.
- Kipf, T. N.; and Welling, M. 2016. Variational Graph Auto-Encoders. *ArXiv abs/1611.07308*.
- Kipf, T. N.; and Welling, M. 2017. Semi-Supervised Classification with Graph Convolutional Networks. In *ICLR*, 14.
- LeCun, Y.; Matan, O.; Boser, B. E.; Denker, J. S.; Henderson, D.; Howard, R. E.; Hubbard, W. E.; Jacket, L. D.; and Baird, H. S. 1990. Handwritten Zip Code Recognition with Multilayer Networks. In *ICPR*, 36–40.
- Lewis, D. D.; Yang, Y.; Rose, T. G.; and Li, F. 2004. RCV1: A New Benchmark Collection for Text Categorization Research. *Journal of Machine Learning Research* 5(2): 361–397.
- Li, Z.; Wang, Q.; Tao, Z.; Gao, Q.; and Yang, Z. 2019. Deep Adversarial Multi-view Clustering Network. In *IJCAI*, 2952–2958.
- Liu, X.; Wang, L.; Zhu, X.; Li, M.; Zhu, E.; Liu, T.; Liu, L.; Dou, Y.; and Yin, J. 2020a. Absent Multiple Kernel Learning Algorithms. *IEEE Transactions on Pattern Analysis and Machine Intelligence* 42(6): 1303–1316.

- Liu, X.; Zhu, X.; Li, M.; Wang, L.; Tang, C.; Yin, J.; Shen, D.; Wang, H.; and Gao, W. 2019. Late Fusion Incomplete Multi-View Clustering. *IEEE Transactions on Pattern Analysis and Machine Intelligence* 41(10): 2410–2423.
- Liu, X.; Zhu, X.; Li, M.; Wang, L.; Zhu, E.; Liu, T.; Kloft, M.; Shen, D.; Yin, J.; and Gao, W. 2020b. Multiple kernel k-means with incomplete kernels. *IEEE Transactions on Pattern Analysis and Machine Intelligence* 42(5): 1191–1204.
- Lovász, L.; and Plummer, M. 1986. Matching Theory .
- Maaten, L. V. D.; and Hinton, G. 2008. Visualizing Data using t-SNE. *Journal of Machine Learning Research* 9(2605): 2579–2605.
- Markovitz, A.; Sharir, G.; Friedman, I.; Zelnik-Manor, L.; and Avidan, S. 2020. Graph Embedded Pose Clustering for Anomaly Detection. In *CVPR*, 10536–10544.
- Mukherjee, S.; Asnani, H.; Lin, E.; and Kannan, S. 2019. ClusterGAN: Latent Space Clustering in Generative Adversarial Networks. In *AAAI*, 1965–1972.
- Pan, S.; Hu, R.; Fung, S.-F.; Long, G.; Jiang, J.; and Zhang, C. 2020. Learning Graph Embedding with Adversarial Training Methods. *IEEE Transactions on Cybernetics* 50(6): 2475–2487.
- Peng, X.; Feng, J.; Lu, J.; Yau, W.; and Yi, Z. 2017. Cascade Subspace Clusterings. In *AAAI*, 2478–2484.
- Ren, Y.; Hu, K.; Dai, X.; Pan, L.; Hoi, S. C. H.; and Xu, Z. 2019. Semi-supervised Deep Embedded Clustering. *Neuro-computing* 325(1): 121–130.
- Shaham, U.; Stanton, K. P.; Li, H.; Basri, R.; Nadler, B.; and Kluger, Y. 2018. SpectralNet: Spectral Clustering using Deep Neural Networks. In *ICLR*.
- Stisen, A.; Blunck, H.; Bhattacharya, S.; Prentow, T. S.; Kjærgaard, M. B.; Dey, A.; Sonne, T.; and Jensen, M. M. 2015. Smart Devices Are Different: Assessing and Mitigating Mobile Sensing Heterogeneities for Activity Recognition. In *SENSYS*, 127–140.
- Sun, K.; Lin, Z.; and Zhu, Z. 2020. Multi-Stage Self-Supervised Learning for Graph Convolutional Networks on Graphs with Few Labeled Nodes. In *AAAI*, 5892–5899.
- Tao, Z.; Liu, H.; Li, J.; Wang, Z.; and Fu, Y. 2019. Adversarial Graph Embedding for Ensemble Clustering. In *IJCAI*, 3562–3568.
- Wang, C.; Pan, S.; Hu, R.; Long, G.; Jiang, J.; and Zhang, C. 2019a. Attributed Graph Clustering: A Deep Attentional Embedding Approach. In *IJCAI*, 3670–3676.
- Wang, Z.; Zheng, L.; Li, Y.; and Wang, S. 2019b. Linkage Based Face Clustering via Graph Convolution Network. In *CVPR*, 1117–1125.
- Xie, J.; Girshick, R.; and Farhadi, A. 2016. Unsupervised Deep Embedding for Clustering Analysis. In *ICML*, 478–487
- Xu, C.; Guan, Z.; Zhao, W.; Wu, H.; Niu, Y.; and Ling, B. 2019. Adversarial Incomplete Multi-view Clustering. In *IJCAI*, 3933–3939.

- Yang, L.; Cheung, N.-M.; Li, J.; and Fang, J. 2019a. Deep Clustering by Gaussian Mixture Variational Autoencoders with Graph Embedding. In *ICCV*, 6440–6449.
- Yang, X.; Deng, C.; Zheng, F.; Yan, J.; and Liu, W. 2019b. Deep Spectral Clustering Using Dual Autoencoder Network. In *CVPR*, 4066–4075.
- Zhou, L.; Bai, X.; Wang, D.; Liu, X.; Zhou, J.; and Hancock, E. 2019a. Latent Distribution Preserving Deep Subspace Clustering. In *IJCAI*, 4440–4446.
- Zhou, S.; Liu, X.; Li, M.; Zhu, E.; Liu, L.; Zhang, C.; and Yin, J. 2019b. Multiple Kernel Clustering with Neighborkernel Subspace Segmentation. *IEEE transactions on neural networks and learning systems* 31(4): 1351–1362.
- Zhou, S.; Zhu, E.; Liu, X.; Zheng, T.; Liu, Q.; Xia, J.; and Yin, J. 2020. Subspace Segmentation-based Robust Multiple Kernel Clustering. *Information Fusion* 53: 145–154.