On Exploiting Layerwise Gradient Statistics for Effective Training of Deep Neural Networks

Guoqiang Zhang, Kenta Niwa and W. Bastiaan Kleijn

Abstract-Adam and AdaBelief compute and make use of elementwise adaptive stepsizes in training deep neural networks (DNNs) by tracking the exponential moving average (EMA) of the squared-gradient q_t^2 and the squared prediction error $(m_t - q_t)^2$, respectively, where m_t is the first momentum at iteration t and can be viewed as a prediction of g_t . In this work, we attempt to find out if layerwise gradient statistics can be expoited in Adam and AdaBelief to allow for more effective training of DNNs. We address the above research question in two steps. Firstly, we slightly modify Adam and AdaBelief by introducing layerwise adaptive stepsizes in their update procedures via either pre or post processing. Empirical study indicates that the slight modification produces comparable performance for training VGG and ResNet models over CIFAR10, suggesting that layer-wise gradient statistics plays an important role towards the success of Adam and AdaBelief for at least certain DNN tasks. In the second step, instead of manual setup of layer-wise stepsizes, we propose Aida, a new optimisation method, with the objective that the elementwise stepsizes within each layer have significantly small statistic variances. Motivated by the fact that $(m_t - g_t)^2$ in AdaBelief is conservative in comparison to g_t^2 in Adam in terms of layerwise statistic averages and variances, Aida is designed by tracking a more conservative function of m_t and g_t than $(m_t - g_t)^2$ in AdaBelief via layerwise orthogonal vector projections. Experimental results show that Aida produces either competitive or better performance with respect to a number of existing methods including Adam and AdaBelief for a set of challenging DNN tasks.

Index Terms-Adaptive gradient descent, Adam, Adabelief, Aida

I. INTRODUCTION

Iterative optimisation is one key step in machine learning (ML) that enables an ML model to gradually capture useful information or patterns embedded in a dataset via either supervise or unsupervised learning. Generally speaking, different ML models require the design of specific optimisation methods for effective learning. For instance, compressive sensing (CS) can be solved efficiently by forward-backward splitting and its variants [1]. This paper focuses on effective training of deep neural networks (DNNs) via adaptive gradient descent.

Stochastic gradient descent (SGD) and its variants have been widely applied in deep learning due to their simplicity and effectiveness [2]. In the literature, SGD with momentum (also known as heavy ball (HB) method [3], [4]) has been

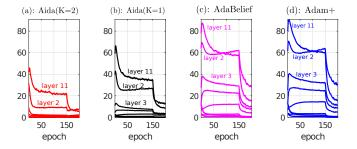


Fig. 1. Layerwise standard deviations of the elementwise stepsizes for the top 10 neural layers when training VGG11 over CIFAR10 for 200 epochs. The jumps at 150 epoch in the curves are due to the change of the common stepsize. Adam+ is obtained by replacing $(m_t - g_t)^2$ with g_t^2 in AdaBelief where the parameter ϵ are placed differently from the original Adam (see the location differences of ϵ between (5) and (6)-(7). See Fig. 6 for more a concise comparison.

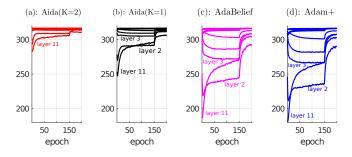


Fig. 2. Layerwise average stepsizes for the top 10 neural layers in Fig. 1. The 10 curves in (a) for Aida tend to be much more compact than those in (c) and (d). The 10 curves in (c) are slightly more compact than those in (d). See Fig. 6 for a more concise comparison.

widely used for image classification tasks [5], [6]. Suppose the objective function $f(x) : x \in \mathbb{R}^d$ is differentiable. The update expression of HB for minimising f(x) can be represented as

$$m_t = \beta_t m_{t-1} + \alpha_t g_t \tag{1}$$

$$x_t = x_{t-1} - \gamma_t m_t, \tag{2}$$

where $g(x_t) = \nabla f(x_{t-1})$ is the gradient at x_{t-1} , β_t is the averaging coefficient of the momentum, and α_t with fixed $\gamma_t = 1$ or γ_t with fixed $\alpha_t = 1$ is the common step-size for all the coordinates of x. In practice, the HB method is often combined with a certain step-size scheduling method when training DNNs.

To bring flexibility to the HB method, one active research trend in last decade is to introduce additional adaptive stepsizes for all the components of m_t in (2), referred to as *adaptive optimisation*. Duchi et. al [7], were the first to track the moment of the squared-gradient in computation of the adaptive step-sizes. The basic principle is to identify and

G. Zhang is with the School of Electrical and Data Engineering, University of Technology, Sydney, Australia. Email: guoqiang.zhang@uts.edu.au

K. Niwa is with both Communication Science Laboratories and Computer and Data Science Laboratories, Nippon Telegraph and Telephone Corporation (NTT). Email: kenta.niwa.bk@hco.ntt.co.jp

W. Bastiaan Kleijn is with School of Engineering and Computer Science, Victory University of Wellington. Email:bastiaan.kleijn@ecs.vuw.ac.nz

Algorithm 1: Adam with Postprocessing Layerwise Stepsizes (AdamL) for optimising f(x)

51205	(realize) for optimising $f(w)$
1:	Input: $\beta_1, \beta_2, \eta_t, \epsilon > 0$
2:	Init.: $x_0 \in \mathbb{R}^d, m_0 = 0, v_0 = 0 \in \mathbb{R}^d$
3:	for $t = 1, 2,, t_1$ do
4:	$g_t \leftarrow \nabla f(x_{t-1})$
	$m_t \leftarrow \beta_1 m_{t-1} + (1 - \beta_1) g_t$
6:	$v_t \leftarrow \beta_2 v_{t-1} + (1 - \beta_2) g_t ^2 + \epsilon$
7:	$ \begin{split} & \tilde{x}_{t} \leftarrow x_{t-1} - \begin{cases} \eta \frac{1}{(1-\beta_{1}^{t})^{q}} \frac{ m_{t} ^{q-1} \odot m_{t}}{(r_{t}/(1-\beta_{2}^{t}))^{q/p} + \epsilon} \\ \eta \frac{(1-\beta_{1}^{t})^{q/p}}{(1-\beta_{1}^{t})^{q}} \frac{ m_{t} ^{q-1} \odot m_{t}}{(r_{t})^{q/p} + \epsilon} \\ \eta \frac{(1-\beta_{1}^{t})^{q/p}}{(1-\beta_{1}^{t})^{q}} \frac{ m_{t} ^{q-1} \odot m_{t}}{(r_{t})^{q/p} + \epsilon} \end{cases} \end{split} $
8:	$\tilde{m}_t \leftarrow \frac{m_t}{1-\beta_1^t} \tilde{v}_t \leftarrow \frac{v_t^2}{1-\beta_2^t}$
9:	for $l = 1, \ldots, L$ do
10:	$\gamma_{l,t} = \mathrm{mean}[1/\sqrt{ ilde{v}_{l,t}}]$
11:	$x_{l,t} \leftarrow x_{l,t-1} - \eta_t \gamma_{l,t} \tilde{m}_{l,t}$
12:	end for
13:	end for
14:	Output: x_{t_1}
*	L: number of neural layers

* AdaBeliefL is obtained by replacing
$$|g_t|^2$$
 with $|m_t - g_t|^2$

multiply those coordinates of m_t that have historically small squared-gradients on average with relatively large learning rates to enhance their contributions to the updates of x_t , and vice versa. The proposed method, Adagrad, is found to considerably converge fast when the gradients are sparse. Following the work of [7], various adaptive optimisation methods have been proposed for computing more effective adaptive stepsizes (e.g., [8], [9]).

In the literature, Adam [9] is probably most popular among the existing adaptive optimisation methods (e.g., [10], [11], [12], [13]). The update expression of Adam at iteration t can be written as

$$m_t = \beta_1 m_{t-1} + (1 - \beta_1) g_t \tag{3}$$

$$v_t = \beta_2 v_{t-1} + (1 - \beta_2) |g_t|^2 \tag{4}$$

$$x_t = x_{t-1} - \eta_t \frac{1}{1 - \beta_1^t} \frac{m_t}{\sqrt{v_t / (1 - \beta_2^t)} + \epsilon}$$
(5)

where $g_t = \nabla f(x_{t-1})$, $0 < \beta_1, \beta_2 < 1$, and $\epsilon > 0$. The two quantities $1 - \beta_1^t$ and $1 - \beta_2^t$ in (5) are introduced to compensate for the estimation bias in the two exponential moving averages (EMAs) m_t and v_t , respectively. The parameter η_t is the common stepsize while $1/(\sqrt{v_t/(1 - \beta_2^t)} + \epsilon) \in \mathbb{R}^d$ represents the elementwise adaptive stepsizes.

Insightful theoretical attempts have also been made to study the convergence behaviours of Adam. The incorrectness of the convergence proof of Adam in the original paper [9] was spotted in [14], [15]. It was found in [16] that Adam does not converge for a class of stochastic convex optimisation problems. [17] studied the convergence of Adam and its variant for non-convex optimisation.

In recent years, due to the great success of Adam when training DNNs, various methods have been proposed as extensions of Adam. For instance, AdamW [18] proposes to decouple the gradient descent and the weight decay operation. NAdam [19] combines the update expressions of Adam with the techniques developed by Nesterov [20] to accelerate the

Algorithm 2: Adam with Preprocessing Layerwise Stepsizes (LAdam)

1: **Input:** $\beta_1, \beta_2, \eta_t, \epsilon > 0$ 2: **Init.:** $x_0 \in \mathbb{R}^d$, $m_0 = 0$, $\{v_{l,0} = 0 \in \mathbb{R}\}_{l=1}^L$ 3: for $t = 1, 2, \ldots, t_1$ do 4: $g_t \leftarrow \nabla f(x_{t-1})$ $m_t \leftarrow \beta_1 m_{t-1} + (1 - \beta_1) g_t$ for $l = 1, \dots, L$ do 5: 6: $v_{l,t} \leftarrow \beta_2 v_{l,t-1} + (1-\beta_2) \operatorname{mean}[|g_{l,t}|^2] + \epsilon$ 7. 8: $\widetilde{m}_{t} \leftarrow \frac{m_{t}}{1-\beta_{1}^{t}} \left\{ \widetilde{v}_{l,t} \leftarrow \frac{v_{l,t}}{1-\beta_{2}^{t}} \right\}_{l=1}^{L}$ for $l = 1, \dots, L$ do $x_{l,t} \leftarrow x_{l,t-1} - \frac{\eta_{t}}{\sqrt{\widetilde{v}_{l,t}}} \widetilde{m}_{l,t}$ 9: 10: 11: 12: end for 13: end for 14: Output: x_{t_1} * LAdaBelief is obtained by replacing $|g_{l,t}|^2$ with $|m_{l,t}-g_{l,t}|^2$

convergence speed. Yogi [21] modifies the computation of v_t of Adam for the purpose of inceasing controlability of the elementwise stepsizes. The method AdaBelief [22] proposes to track the EMA s_t of $\{(m_\tau - g_\tau)^2 | \tau \leq t\}$ and then update the model x based on s_t accordingly, which can be represented as

$$s_t = \beta_2 s_{t-1} + (1 - \beta_2)(m_t - g_t)^2 + \epsilon$$
 (6)

$$x_t = x_{t-1} - \eta_t \frac{1}{1 - \beta_1^t} \frac{m_t}{\sqrt{s_t/(1 - \beta_2^t)} + \epsilon},$$
(7)

where the vector $1/(\sqrt{s_t/(1-\beta_2^t)} + \epsilon)$ denotes the elementwise adaptive step-sizes. It is noted that in principle, the layerwise averages and variances of the subvectors in $(m_t - g_t)^2$ should be smaller than those in g_t^2 since the first momentum m_t provides a reliable prediction of g_t in general. We will use the above insight in designing our new optimisation method later on.

In this paper, we aim to find out if layer-wise gradient statistics can be used for designing more effective optimisation methods. Our motivation stems from the fact that both Adam and Adabelief produce promising performance as reported in the literature while the EMA v_t in Adam and s_t in AdaBelief track different dynamics of gradients over iterations (see also [21] for the details of Yogi). This suggests that the layer-wise gradient statistics might play an important role in Adam and AdaBelief, which remain to be exploited explicitly to improve the performance.

We consider exploiting layer-wise gradient statistics in two steps. Firstly, we make a slight modification to Adam and AdaBelief by introducing and using layerwise adaptive stepsizes instead of elementwise ones. Two approaches are proposed to serve the above purpose. The first approach takes the *mean* value per layer of the obtained individual stepsizes in Adam and AdaBelief as the layerwise stepsizes. The resulting methods are referred to as AdamL and AdaBeliefL (see Alg. 1). Denote $g_{l,t}$ and $m_{l,t}$ as the subvectors of g_t and m_t for the *l*th layer of a DNN model. In the second approach, we propose to track the EMA of the *layer-wise mean* value of $g_{l,t}^2$ or $(m_{l,t} - g_{l,t})^2$ and then use them to compute the layerwise adaptive step-sizes accordingly, which are referred to as LAdam and LAdaBelief (see Alg. 2). We point out that LAdam and LAdaBelief are considerably more memoryefficient than Adam and AdaBelief. Empirical study indicates that the four new methods produce comparable validation performance as Adam and AdaBelief for training VGG and ResNet models over CIFAR10. This suggests that layer-wise gradient statistics are indeed the key factors contributing to the success of Adam and AdaBelief for at least certian DNN tasks.

Secondly, we propose a new method, referred to as *Aida*, to avoid manual setting of layerwise stepsizes as in the first step. Aida is designed with the objective that the elementwise stepsizes within each neural layer have significantly small statistic variances. Inspired by the extension from Adam to AdaBelief, Aida tracks the EMA of a more conservative function of $m_{l,t}$ and $g_{l,t}$ for the *l*th layer. In particular, at iteration *t*, we perform a sequence of mutual orthogonal vector projections starting from the pair $(m_{l,t}, g_{l,t})$ to obtain a set of projected vectors

$$\left\{ (m_{l,t}^{(k)}, g_{l,t}^{(k)}) | k \in [K] \right\}, \text{ where } [K] = \{1, \dots, K\}.$$

The EMA of $\left(m_{l,t}^{(K)} - g_{l,t}^{(K)}\right)^2$ is tracked and used for computing the elementwise stepsizes for the *l*th layer in Aida.

The results in Fig. 1 and 2 indicate that the laywerwise standard deviations of the elementwise stepsizes in Aida are significantly smaller than those of AdaBebelief and Adam+. Furthermore, the layerwise average stepsizes of Aida tend to be much more desirably compact than those of the other two methods. This indicates that the behavior of Aida is closer to that of SGD with momentum than the other two methods in that the elementwise stepsizes of Aida are compact both layerwisely and globally. Experimental results show that Aida yields either competitive or better performance in comparison to a number of existing methods including AdaBelief and Adam for a set of challenging DNN tasks.

II. INTRODUCTION OF LAYERWISE STEPSIZES IN ADAM AND ADABELIEF

In this section, we provide two approaches to introduce layer-wise step-sizes into two representative Adam-type methods: Adam and AdaBelief. The first approach uses layerwise post-processing which leads to AdamL and AdaBeliefL while the second one uses layerwise pre-processing that leads to LAdam and LAdaBelief. It is noted that due to pre-processing, LAdam and LAdaBelief are considerably more memoryefficient than Adam and AdaBelief. After that, we conduct empirical study for training VGG and ResNet models over CIFAR10. Our main objective is to demonstrate that it is the layer-wise gradient statistics that contribute to the success of Adam and AdaBelief for the above tasks.

A. On computing layer-wise step-sizes by post-processing

We first consider modifying Adam to obtain AdamL. Suppose at iteration t, the EMA v_t is computed as

$$v_t = \beta_2 v_{t-1} + (1 - \beta_2) g_t^2 + \epsilon,$$
(8)

where $1 > \beta_2 > 0$, $\epsilon > 0$. Suppose there are, in total, *L* neural layers for a considered DNN model. We compute the mean value $\gamma_{l,t}$ of the individual stepsizes of the *l*th layer as

$$\gamma_{l,t} = \operatorname{mean}\left[\frac{1}{\sqrt{v_{l,t}/(1-\beta_2^t)}}\right] \qquad l = 1, \dots, L, \qquad (9)$$

where $v_{l,t}$ is a subvector of v_t corresponding to the *l*th layer.

Intuitively speaking, the parameters within the same neural layer in a DNN model are functionally homogeneous in that they follow the same rule in processing data from the layer below and producing output to the layer above. As a result, their gradient statistics should be similar. Since the parameter $\gamma_{l,t}$ represents the statistic average of the individual stepsizes of the *l*th layer, which, in principle, can be used to replace the corresponding individual stepsizes.

Based on the above argument, the subvector $x_{l,t}$ for the *l*th layer can be updated with $\gamma_{l,t}$ as

$$x_{l,t} = x_{l,t-1} - \eta_t / (1 - \beta_1^t) \gamma_{l,t} m_t$$
 $l = 1, \dots, L.$ (10)

See Alg. 1 for a summary of AdamL. Similarly, AdaBeliefL can be obtained by replacing g_t^2 with $(m_t - g_t)^2$ in Alg. 1.

We note that in AdamL, the parameter ϵ is placed in the update expression of v_t to be consistent with the computation of s_t in AdaBelief. Since (8) already guarantees the positiveness of v_t , there is no need to introduce ϵ again when computing the layerwise stepsize $\gamma_{l,t}$ in (9).

We are aware that AdamL and AdaBeliefL consume the same amount of memory as Adam and AdaBelief. Our objective is to find out if the introduced post-processing in the two new methods is able to lead to similar performance as the original update procedures.

B. On computing layerwise stepsizes by pre-processing

In this subsection, we introduce layerwise stepsizes in Adam and AdaBelief via pre-processing to reduce their memory consumption. Even though the memory space of modern GPUs keeps increasing over time, the sizes of advanced DNN models also tend to increase to deal with complicated learning tasks. Furthermore, for certain applications, only small memory space might be available for training DNN models (e.g., learning over smart phones).

We now consider modifying Adam to obtain LAdam. To do so, a scalar parameter $v_l \in \mathbb{R}$ is introduced for the *l*th neural layer. At iteration *t*, the EMA $v_{l,t}$ is computed as

$$v_{l,t} = \beta_2 v_{l,t-1} + (1 - \beta_2) \operatorname{mean}[g_{l,t}^2] + \epsilon \quad l = 1, \dots, L, \quad (11)$$

where again $1 > \beta_2 > 0$ and $\epsilon > 0$. In the above expression, the statistic average of $g_{l,t}^2$ is computed and used because of the functional homogeneity of the parameters within the same layer as explained earlier. With the scalar $v_{l,t}$, $x_{l,t}$ of the *l*th layer can be updated accordingly (see Alg. 2). LAdaBelief can be obtained similarly as AdaBeliefL.

In practice, the number of neural layers including bias vectors and scalar vectors of, for example, batch normalisation, is significantly smaller than the total number of parameters in a typical DNN model. As a result, the number of parameters $\{v_l\}_{l=1}^{L}$ in LAdam is much smaller than the dimensional d of

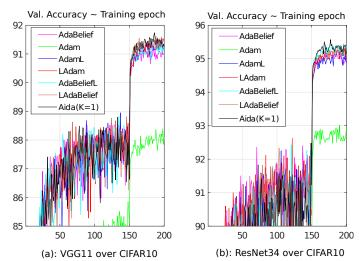


Fig. 3. Validation performance of seven methods for training VGG11 and ResNet34 over CIFAR10. The new method Aida will be explained later on.

 $v_t \in \mathbb{R}^d$ in Adam. To summarise, both LAdam and LAdaBelief save almost half of memory needed in Adam or AdaBelief which are required to store both m_t and v_t (or s_t).

C. Empirical study on training VGG and ResNet models over CIFAR10

We followed the same experimental setup as [22] to evaluate the impact of layer-wise adaptive stepsizes introduced in the four new methods in comparison to Adam and AdaBelief. The algorithmic parameters were set to be $(\beta_1, \beta_2, \eta_0, \epsilon) =$ (0.9, 0.999, 1e-3, 1e-8). The epoch and batchsize were 200 and 128, respectively. The weight decay was set to 5e-4. The common learning rate η_t was reduced from 1e-3 to 1e-4at 150 epoch.

The performance is summarised in Fig. 3, where the new method Aida will be explained in next section. It is clear that the four new methods LAdam, AdamL, LAdaBelief, and AdaBeliefL have almost the same performance as AdaBelief. The introduced layer-wise stepsizes in the four methods are indeed as effective as those element-wise stepsizes in AdaBelief. The performance of Adam is slightly worse due to the fact that the parameter ϵ is placed differently in the update expressions from those of AdaBelief. We emphasize again that LAdam and LAdaBelief saves almost half of the memory space than AdaBelief and Adam for not storing the whole vector $v_t \in \mathbb{R}^d$ (or $s_t \in \mathbb{R}^d$) in Adam and AdaBelief.

Fig. 4 displays the layerwise (average) stepsizes of five methods in Fig. 3 for layer index $l \in \{2, 6, 11\}$ of VGG11. The layerwise average stepsizes of AdaBelief at iteration tare computed as $\{\text{mean}[1/\sqrt{s_{l,t}/(1-\beta_2^t)+\epsilon}]\}_{l=1}^L$, where s_t is from (6) and $s_{l,t}$ is a subvector of s_t for the *l*th layer. On the other hand, the layerwise stepsizes for AdamL (or AdaBeliefL) at iteration t are $\{\gamma_{l,t}\}_{l=1}^L$ by following (9). And those for LAdam (or LAdaBelief) are $\{1/\sqrt{v_{l,t}/(1-\beta_2^t)}\}_{l=1}^L$, where each scalar $v_{l,t}$ is computed by (11).

It is seen from the figure that for each layer index, the layerwise (average) stepsizes of all the five methods have

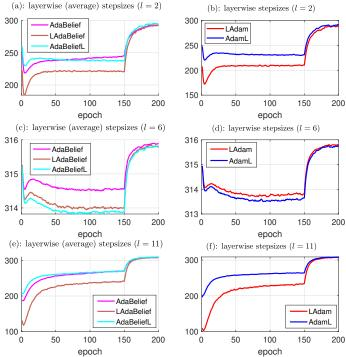


Fig. 4. Comparison of layerwise (average) stepsizes of five methods in Fig. 3. The considered layer indices in VGG11 are $\{2,6,11\}$.

similar trajectories over epochs. At epoch 200, the five curves to tend to converge to a single value for each layer index.

III. AIDA: TRACKING MORE CONSERVATIVE GRADIENT ASPECTS THAN ADABELIEF

In this section, we first explain in detail why our new method Aida is designed to track a more conservative function of $m_{l,t}$ and $g_{l,t}$ for the *l*th layer of a DNN model than $(m_{l,t} - g_{l,t})^2$ being employed in AdaBelief. After that, we present the update expressions of Aida.

A. Motivation

We would like to design a new method, of which the individual stepsizes within each neural layer have significantly small variances compared to those of Adam and AdaBelief. This is motivated by the fact that the parameters within the same neural layer are functionally homogeneous. Therefore, their individual adaptive stepsizes should be relatively close to each other. The four proposed methods in Section II follow two approaches to enforce each neural layer in a DNN model to use the same adaptive stepsize. In this section, we design the new method from a different perspective.

Now let us revisit AdaBelief. It proposes to track the EMA of $(m_t - g_t)^2$ in comparison to g_t^2 in Adam. By assuming the mini-batches of training samples are identically and independently distributed, it is reasonable to take the first momentum m_t as a reliable prediction of the current gradient g_t . Considering the *l*th layer, the prediction error $(m_{l,t} - g_{l,t})^2$ should be relatively small compared to the gradient $g_{l,t}^2$ in terms of statistic average and variance across

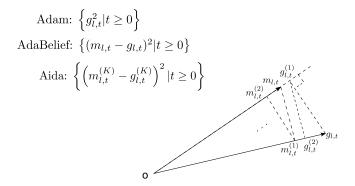


Fig. 5. Computation of $\{(m_{l,t}^{(k)}, g_{l,t}^{(k)})|k = [K]\}$ by starting from the pair $(m_{l,t}, g_{l,t})$ via sequential and alternating orthogonal vector projections in Aida.

all its coordinates. That is, the dynamics of $(m_{l,t} - g_{l,t})^2$ is more conservative than that of $g_{l,t}^2$. As a result, the layerwise standard deviations of the individual stepsizes of AdaBelief should be smaller than those of Adam while the layerwise average stepsizes should be larger than those of Adam (see Fig. 1, 2, and 6 for experimental verification).

By following the above reasoning of extending Adam to AdaBelief, we design the new method, named *Aida*, as an extension of AdaBelief by tracking the EMA of a more conservative function of $m_{l,t}$ and $g_{l,t}$ for the *l*th layer. This would likely lead to the desired property that the new method pushes the layerwise standard deviations and layerwise average stepsizes of the individual ones to be respectively smaller and larger than those of AdaBelief and Adam.

B. Update expressions of Aida

Consider the *l*th layer of a DNN model at iteration *t*. We would like to track the EMA of a function of $m_{l,t}$ and $g_{l,t}$, which tends to be more conservative than the squared prediction error $(m_{l,t} - g_{l,t})^2$ as employed in AdaBelief. We note that in principle, various functions may be constructed to achieve the above goal. In this paper, we propose to first perform a sequence of mutual orthogonal vector projections to obtain a set of projected vectors $\{(m_{l,t}^{(k)}, g_{l,t}^{(k)})|k = [K]\}$ starting from the initial pair $(m_{l,t}^{(0)}, g_{l,t}^0) = (m_{l,t}, g_{l,t})$. By using algebra, the two vectors at iteration *k* can be represented as

$$m_{l,t}^{(k)} = \frac{\langle g_{l,t}^{(k-1)}, m_{l,t}^{(k-1)} \rangle}{\|g_{l,t}^{(k-1)}\|^2 + \xi} g_{l,t}^{(k-1)}$$
(12)

$$g_{l,t}^{(k-1)} = \frac{\langle g_{l,t}^{(k-1)}, m_{l,t}^{(k-1)} \rangle}{\|m_{l,t}^{(k-1)}\|^2 + \xi} m_{l,t}^{(k-1)},$$
(13)

where $\langle \cdot, \cdot \rangle$ denotes inner product, and $\xi > 0$ is a scalar parameter to ensure the division operations are valid. See Fig. 5 for demonstration of the orthogonal vector projection.

Once $(m_{l,t}^{(K)}, g_{l,t}^{(K)})$ are obtained for the *l*th layer, Aida tracks the EMA of the squared difference $(m_{l,t}^{(K)} - g_{l,t}^{K})^2$, given by

$$v_{l,t} = \beta_2 v_{l,t-1} + (1 - \beta_2) (m_{l,t}^{(K)} - g_{l,t}^{(K)})^2 + \epsilon, \qquad (14)$$

Algorithm 3: Aida

1: Input: $\beta_1, \beta_2, \eta_t, \epsilon > 0, \xi > 0, K \ge 1$ 2: **Init.:** $x_0 \in \mathbb{R}^d$, $m_0 = 0$, $v_0 \in \mathbb{R}^d$ 3: for t = 1, 2, ..., T do 4: $g_t \leftarrow \nabla f(x_{t-1})$ $g_{t} , \qquad m_{t} \leftarrow \beta_{1} m_{t-1} + (1 - 1) +$ 5: 6: 7: 8: 9: $=\frac{\langle m_{l,t}^{(k-1)}, g_{l,t}^{(k-1)} \rangle}{\|m_{l,t}^{(k-1)}\|^2 + \xi}$ 10: end for 11: $v_{l,t} \leftarrow \beta_2 v_{l,t-1} + (1 - \beta_2) (m_{l,t}^{(K)} - g_{l,t}^{(K)})^2 + \epsilon$ 12: 13: end for $\tilde{m}_t \leftarrow \frac{\dots}{1-\beta_1^t}$ 14: 15: $x_t \leftarrow x_{t-1}$ 16: end for 17: Output: x_T

where $1 > \beta_2 > 0$ and $\epsilon > 0$. With $v_{l,t}$, the model parameters $x_{l,t}$ of the *l*th layer can be updated accordingly. See Alg. 3 for a summary of the update procedure of Aida.

Next we consider the geometrical properties of the set of projected vectors. It is not difficult to show that after projection, the obtained vectors have either smaller or equal lengths in comparison to the original ones:

$$\|m_{l,t}^{(k)}\| \le \|m_{l,t}^{k-1}\|$$
 and $\|g_{l,t}^{(k)}\| \le \|g_{l,t}^{(k-1)}\|.$ (15)

Using the fact that mutual orthogonal projections of two vectors do not change their Euclidean angles, we then have

$$\|m_{l,t}^{(k)} - g_{l,t}^{(k)}\|^2 \le \|m_{l,t}^{(k-1)} - g_{l,t}^{(k-1)}\|^2,$$
(16)

where the equality holds when $m_{l,t}$ and $g_{l,t}$ are on the same line and ξ can be ignored in (12)-(13).

For the extreme case that each neural layer has only one parameter (i.e, $g_{l,t} \in \mathbb{R}$, $\forall l \in [L]$), one can easily show that the projection operation has no effect. That is, $(g_{l,t}^{(k)} - m_{l,t}^{(k)})^2 = (g_{l,t} - m_{l,t})^2$ for all $k \in [K]$ if ξ is ignored in (12)-(13). In this case, Aida reduces to AdaBelief.

From a statistic point of view, due to the functional homogeneity of the parameters within the *l*th layer, the elements of the squared difference $(m_{l,t}^{(K)} - g_{l,t}^{(K)})^2$ should follow a single distribution. That is, those elements are statistically similar. Therefore, from (6), (14) and (16), it is reasonable to argue that the layerwise average stepsizes $\{\max[1/\sqrt{v_{l,t}/(1-\beta_2^t)}\}_{l=1}^m$ of Aida are respectively larger and smaller than those of AdaBelief if the same common stepsize η_t are used in the two methods for training a DNN model.

C. Empirical investigation

Fig. 6 provides convincing empirical evidence to support our above argument. It is clear that Aida with K = 1 indeed has significantly smaller layerwise standard deviations than those of AdaBelief and Adam+. The layerwise average stepsizes of

6

TABLE I Validation accuracies (in percentage) of nine methods for training VGG11 and ResNet34 over CIFAR10.

		DNN models	
	optimizers	VGG11	ResNet34
CIFAR10	Yogi	90.82 ± 0.08	94.96 ± 0.06
	SGD	90.03 ± 0.11	94.64 ± 0.07
	RAdam	88.88 ± 0.14	94.64 ± 0.12
	MSVAG	90.03 ± 0.13	94.53 ± 0.11
	Fromage	89.99 ± 0.11	94.79 ± 0.08
	Adam	88.28 ± 0.29	92.97 ± 0.07
	AdamW	88.73 ± 0.24	94.46 ± 0.10
	AdaBelief	91.59 ± 0.05	95.30 ± 0.06
	Aida(K=2)	91.57 ± 0.13	95.38 ± 0.16

aBelief.

We point out that since the vector projections are layerwise oriented, Aida implicitly makes use of layerwise gradient statistics in its update expressions while Adam and AdaBelief only exploit the elementwise gradient statistics.

One may wonder if proper change of the common stepsize η_t would have a similar effect as the vector projections in (12)-(13). We note that the vector projections are nonlinear in terms of $m_{l,t}$ and $g_{l,t}$ and are neural-layer dependent. It may occur that certain layers have more accurate prediction of $g_{l,t}$ via $m_{l,t}$ than others, which consequently has a nonlinear impact on the vector projection. To summarise, adaptation of the common stepsize is fundamentally different from the vector projections.

IV. EXPERIMENTS

We evaluate our new method Aida for image classification, natural language processing, and image generation. In all experiment, the additional parameter ξ in Aida in Alg. 3 was set to $\xi = 1e - 20$. It is found that Aida performs either better or competitive in comparison to a number of popular adaptive optimisation methods.

A. Training of VGG11 and ResNet34 over CIFAR10

We adopted the open source¹ for AdaBelief of [22] due to the fact that Aida built upon AdaBelief. In total, nine methods were tested (see Table I) by following a similar experimental setups in [22]. In particular, the methods Aida, AdaBelief, Adam, AdamW, and RAdam [23] share the parameters ($\eta_0, \beta_1, \beta_2, \epsilon$) = (0.001, 0.9, 0.999, 1*e* – 8). The parameters of Yogi [21] and MSVAG [24] were set to ($\eta_0, \beta_1, \beta_2, \epsilon$) = (0.001, 0.9, 0.999, 0.001) and ($\eta_0, \beta_1, \beta_2, \epsilon$) = (0.1, 0.9, 0.999, 1*e* – 8), respectively. The learning rate of Fromage [25] was set to 0.01. As for SGD, the momentum and initial stepsize were set to 0.9 and 0.1, respectively. The weight decay in all methods except AdamW was set to 5*e* – 4, where in AdamW, it was set to 0.01.

The training procedure was set as follows. The batchsize and epoch were set to 128 and 200. The common stepsize η_t is

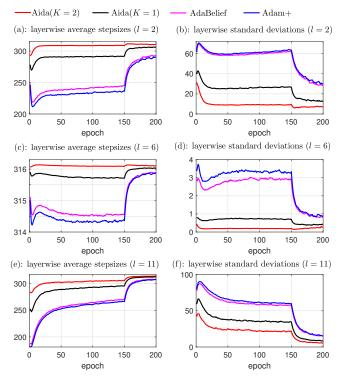


Fig. 6. Comparison of layerwise average stepsizes and standard deviations of the three methods in Fig. 1 and 2. Adam+ is obtained by replacing $(m_t - g_t)^2$ with g_t^2 in AdaBelief where the parameter ϵ are placed differently from the original Adam (see the location differences of ϵ between (5) and (6)-(7). The considered layer indices of VGG11 are {2,6,11}.

Aida with K = 1 are much larger than those of the two reference methods as expected. Furthermore, as K increases from 1 to 2 in Aida, the above properties are enhanced due to the repeated employment of vector projections.

One can observe from the figure that the gaps of the layerwise average stepsizes between Aida and AdaBelief decrease over epochs, especially at a later training stage. This might be because as the iteration increases, the gradients are less noisy. The prediction m_t for the current gradient g_t may become increasingly accurate. Therefore, the impact of vector projections in Aida is gradually mitigated, reducing the gaps.

It is seen from Fig. 2 and 6 that the layerwise average stepsizes of Aida are much more compact than those of the other two methods, which may be beneficial for training a DNN model. In general, the common stepsize η_t decreases either smoothly or following a down-stair style to control the overall learning process of a DNN. If the elementwise stepsizes are considerably smaller for some neural layers than others, the product of the common and the elementwises stepsizes would be even smaller and furthermore decreases when η_t decreases, thus making the gradient descent operations in those layers less exploited in the parameter space than other layers. If on the other hand, the layerwise average stepsizes are relatively close to each other, the impact of the gradient descent operations would be roughly the same across all neural layers, which is desirable in the learning process.

Considering AdaBelief, it is seen from Fig. 6 that the associated layerwise standard deviations and average stepsizes are respectively and slightly smaller and larger than those of Adam+, which confirms our early analysis regarding Ad-

¹https://github.com/juntang-zhuang/Adabelief-Optimizer

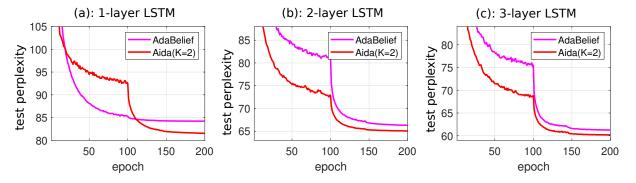


Fig. 7. Validation perplexity on Penn Treebank for 1, 2, 3-layer LSTM. Lower is better.

decreased by multiplying 0.1 at 150 epoch. Three experimental repetitions were conducted for each optimiser to alleviate the effect of the randomness.

The validation performance is summarised in Table I. It is clear that Aida and AdaBelief have comparable validation accuracies while both methods outperform others noticeably.

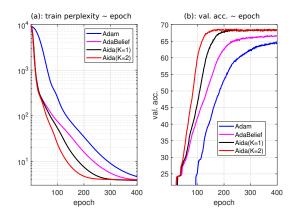


Fig. 8. Performance comparison for training the Transformer.

B. On training a Transformer

In this experiment,, we compare the performance of Aida, AdaBelief, and Adam in training a Transformer for WMT16: multimodal translation. To make a fair comparison, we adopted an existing open-source,² which produces reasonable validation performance using Adam. In the training process, we retained almost all of the default hyper-parameters provided in the open-source except the batchsize. Due to limited GPU memory, we changed the batchsize from 256 to 200. The parameters of Adam was set to $(\beta_1, \beta_2, \epsilon) = (0.9, 0.999, 1e - 9)$ while the parameters of Aida and AdaBelief were set to $(\beta_1, \beta_2, \epsilon) = (0.9, 0.999, 1e - 18)$. Three experimental repetitions were conducted for each optimiser to alleviate the effect of the randomness.

It is clear from Table II and Fig. 8 that Aida outperforms both Adam and AdaBelief noticably. When K increases from 1 to 2 in Aida, the method converges considerably faster. It is also noted that AdaBelief performs better than Adam.

TABLE II VALIDATION ACCURACIES (IN PERCENTAGE) OF THREE METHODS FOR TRAINING A TRANSFORMER

Aida(K=2)	Aida(K=1)	AdaBelief	Adam
$\textbf{68.96} \pm 0.06$	68.77 ± 0.16	66.90 ± 0.77	64.71 ± 0.57

C. On training LSTMs

In this experiment, we investigate the performance of Aida and AdaBelief for training LSTMs over the Penn TreeBank dataset [26], of which $(\beta_1, \beta_2) = (0.9, 0.999)$ and the weight decay was set to 1.2e - 6. In Aida, (η_0, ϵ) were set to (0.001, 1e - 16) while in AdaBelief, $\epsilon \in \{1e - 8, 1e - 12, 1e - 16\}$ and $\eta_0 \in \{0.01, 0.001\}$ were searched to find the optimal configuration that produces the best validation performance.

Fig. 7 displays the obtained validation perplexity (lower is better) of the two methods for training 1, 2, 3-layer LSTMs. It is clear that Aida outperforms AdaBelief considerably in all three scenarios. One observes that in plot (a), the two curves cross with each other while in plot (b) and (c), there is no crossing between the two curves. This is because the optimal configurations of (ϵ, η_0) for AdaBelief are different between (a) and (b)-(c).

D. On training WGAN-GP over CIFAR10

In this experiment, we evaluate Aida, AdaBelief, Adam, and RAdam for training WGAN-GP [27]. In all four methods, $(\eta_t, \beta_1, \beta_2) = (0.0002, 0.5, 0.999)$. The parameter ϵ in Aida and AdaBelief was set to 1e - 12 while $\epsilon \in \{1e - 4, 1e - 6, 1e - 8, 1e - 10, 1e - 12, 1e - 14\}$ were tested for Adam and RAdam. For each ϵ value, three experimental repetitions were conducted due to the relatively unstable FID results in training WGAN-GP.

Table III shows the best FIDs for each method. We emphasize that the best FID for Adam (or RAdam) is obtained over 18 values accounting for three experimental repetitions for each of six ϵ values. The result for Aida(or AdaBelief) is obtained over three values due to one tested ϵ value.

It is seen from the table that Aida produces competitive results as AdaBelief. Furthermore, both methods outperform Adam and RAdam considerably.

²https://github.com/jadore801120/attention-is-all-you-need-pytorch

TABLE III BEST FID OBTAINED FOR EACH OPTIMIZER (LOWER IS BETTER)

	Aida(K=2)	Aida(K=1)	AdaBelief	Adam	RAdam
best FIDs	55.7	55.65	56.73	66.71	69.14

V. CONCLUSIONS

In this paper, we have considered making use of the layerwise gradient statistics to help with Adam-type methods in training DNN models. To facilitate investigation, we focus on Adam and AdaBelief, which are two representative Adam-type methods. We conduct analysis in two steps. Firstly, layerwise adaptive stepsizes are introduced to Adam and AdaBelief via either pre or post processing to obtain four new methods: LAdam, LAdaBelief, AdamL, and AdaBeliefL. It is noted that the first two methods LAdam and LAdaBelief are memoryefficient in comparison to the original ones due to the fact that only a scalar parameter per neural layer is required to be stored and updated for computing the layerwise stepsizes. Empirical study shows that the four new methods produce comparable performance as the original ones in a few typical image classification tasks, indicating that layerwise gradient statistics can indeed help with effectiveness of Adam-type methods.

In the second step, we propose Aida as an extension of AdaBelief with the objective that the laywerwise standard deviations of individual stepsizes when running the new method are significantly smaller than those of AdaBelief. This is motivated by the fact that the parameters within the same neural layer are functionally homogeneous. Correspondingly, the individual adaptive stepsizes within the same layer should be not far away from each other. To achieve the above goal, Aida is designed to track the EMA of layerwise squared difference $(m_{l,t}^{(K)} - g_{l,t}^{(K)})^2$ of the Kth-order projected vectors $(m_{l,t}^{(K)}, g_{l,t}^{(K)})$ as opposed to the EMA of $(m_{l,t} - g_{l,t})^2$ in AdaBelief. Experiments show that Aida performs either better or competitive with respect to a number of popular methods from literature.

REFERENCES

- P. L. Combettes and J.-C. Pesquet, "Proximal splitting methods in signal processing. In: Fixed-Point Algorithms for Inverse Problems in Science and Engineering," *Springer*, pp. 185–212, 2011.
- [2] Y. LeCun, Y. Bengio, and G. Hinton, "Deep Learning," *Nature*, vol. 521, pp. 436–444, 2015.
- [3] H. Sutskever, J. Martens, G. Dahl, and G. Hinton, "On the importance of initialization and momentum in deep learning," in *International conference on Machine Learning (ICML)*, 2013.
- [4] B. T. Polyak, "Some methods of speeding up the convergence of iteration methods," USSR Computational Mathematics and Mathematical Physics, vol. 4, pp. 1–17, 1964.
- [5] K. He, X. Zhang, S. Ren, and J. Sun, "Deep Residual Learning for Image Recognition," in *IEEE conference on Computer Vision and Pattern Recognition (CVPR)*, 2015.
- [6] A. C. Wilson, R. Roelofs, M. Stern, N. Srebro, and B. Recht, "The Marginal Value of Adaptive Gradient Methods in Machine Learning," in 31st Conference on Neural Information Processing Systems (NIPS), 2017.
- [7] J. Duchi, E. Hazan, and Y. Singer, "Adaptive Subgradient Methods for Online Learning and Stochastic Optimization," *Journal of Machine Learning Research*, vol. 12, pp. 2121–2159, 2011.

- [8] T. Tieleman and G. Hinton, "Lecture 6.5-RMSProp: Divide The Gradient by a Running Average of Its Recent Magnitude," COURSERA: Neural networks for machine learning, pp. 26–31, 2012.
- [9] D. P. Kingma and J. L. Ba, "Adam: A Method for Stochastic Optimization," arXiv preprint arXiv:1412.6980v9, 2017.
- [10] A. Vaswani, N. Shazeer, N. Parmar, J. Uszkoreit, L. Jones, A. N. Gomez, L. Kaiser, and I. Polosukhin, "Attention is all you need," arXiv:1706.03762 [cs. CL], 2017.
- [11] Z. Liu, Y. Lin, Y. Cao, H. Hu, Y. Wei, Z. Zhang, S. Lin, and B. Guo, "Swin Transformer: Hierarchical Vision Transformer using Shifted Windows," in *International Conference on Computer Vision (ICCV)*, 2021.
- [12] A. V. S. K. S. J. R. S. K. S. S. J. Zhang, S. P. Karimireddy, "Why ADAM Beats SGD for Attention Models," in *submitted for review by ICLR*, 2019.
- [13] K. L. J. Devlin, M-W. Chang and K. Toutanova, "Bert: Pretraining of deep bidirectional transformers for language understanding," arXiv:1810.04805, 2018.
- [14] S. Bock, J. Goppold, and M. Weiß, "An improvement of the convergence proof of the ADAM-Optimizer," arXiv:1804.10587 [cs.LG], 2018.
- [15] D. M. Rubio, "Convergence Analysis of an Adaptive method of Gradient Descent," Master's thesis, University of Oxford, 2017.
- [16] S. K. S. J. Reddi and S. Kumar, "On the Convergence of Adam and Beyond," in *International conference on Learning Representations* (*ICLR*), 2018.
- [17] X. Chen, S. Liu, R. Sun, and M. Hong, "On the convergence of a class of Adam-type algorithms for non-convex optimisation," in *International conference on Learing Representations*, 2018.
- [18] I. Loshchilov and F. Hutter, "Decoupled Weight Decay Regularization," in *ICLR*, 2019.
- [19] T. Dozat, "Incorporating Nesterov Momentum into Adam," in International conference on Learning Representations (ICLR), 2016.
- [20] Y. Nesterov, "A method for solving the convex programming problem with convergence rate O(1/k2)," *Doklady Akademii Nauk SSSR*, vol. 269, no. 3, pp. 534–547, 1983.
- [21] M. Zaheer, S. Reddi, D. Sachan, S. Kale, and S. Kumar, "Adaptive methods for nonconvex optimization," in *Advances in neural information* processing systems (NeurIPS), 2018, p. 9793–9803.
- [22] J. Zhuang, T. Tang, S. T. Y. Ding, N. Dvornek, X. Papademetris, and J. S. Duncan, "AdaBelief Optimizer: Adapting Stepsizes by the Belief in Observed Gradients," in *NeurIPS*, 2020.
- [23] L. Liu, H. Jiang, P. He, W. Chen, X. Liu, J. Gao, and J. Han, "On the variance of the adaptive learning rate and beyond."
- [24] L. Balles and P. Hennig, "Dissecting adam: The sign, magnitude and variance of stochastic gradients," arXiv preprint arXiv:1705.07774, 2017.
- [25] J. Bernstein, A. Vahdat, Y. Yue, and M.-Y. Liu, "On the distance between two neural networks and the stability of learning," arXiv preprint arXiv:2002.03432, 2020.
- [26] M. Marcus, B. Santorini, and M. A. Marcinkiewicz, "Building a large annotated corpus of english: The penn treebank," 1993.
- [27] I. Gulrajani, F. Ahmed, M. Arjovsky, V. Dumoulin, and A. C. Courville, "Improved training of wasserstein gans," in *Advances in neural information processing systems*, 2017, pp. 5767–5777.

APPENDIX A AidaGrad algorithm

Algo	orithm 4: AidaGrad
1:	Input: $\beta_1, \beta_2, \eta_t, \epsilon > 0, \xi > 0$
2:	Init.: $x_0 \in \mathbb{R}^d$, $m_0 = 0$, $v_0 \in \mathbb{R}^d$
3:	for $t = 1, 2,, T$ do
4:	$g_t \leftarrow \nabla f(x_{t-1})$
5:	$m_t \leftarrow \beta_1 m_{t-1} + (1 - \beta_1) g_t$
6:	for $l = 1, \ldots, L$ do
7:	$g_{l,t}^p = rac{\langle m_{l,t}, g_{l,t} angle}{\ m_{l,t} \ ^2 + \xi} m_{l,t}$
8:	$v_{l,t} \leftarrow \beta_2 v_{l,t-1} + (1-\beta_2)(g_{l,t}^p)^2 + \epsilon$
9:	end for
10:	$ \begin{split} \tilde{m}_t &\leftarrow \frac{m_t}{1-\beta_1^t} \tilde{v}_t \leftarrow \frac{v_t}{1-\beta_2^t} \\ x_t &\leftarrow x_{t-1} - \frac{\eta_t \tilde{m}_t}{\sqrt{\tilde{v}_t}} \end{split} $
11:	$x_t \leftarrow x_{t-1} - \frac{\eta_t m_t}{\sqrt{\tilde{v}_t}}$
12:	end for
13:	Output: x_T

Algorithm 5: Aida with Preprocessing Layerwise Stepsizes
(LAida)
1: Input: $\beta_1, \beta_2, \eta_t, \epsilon > 0, \xi > 0, K \ge 1$
2: Init.: $x_0 \in \mathbb{R}^d$, $m_0 = 0$, $\{v_{l,0} \in \mathbb{R}\}_{l=1}^L$
3: for $t = 1, 2,, T$ do
4: $g_t \leftarrow \nabla f(x_{t-1})$
5: $m_t \leftarrow \beta_1 m_{t-1} + (1 - \beta_1) g_t$
6: for $l = 1,, L$ do 7: $m_{l,t}^{(0)} = m_{l,t} g_{l,t}^{(0)} = g_{l,t}$
7: $m_{l,t}^{(0)} = m_{l,t} g_{l,t}^{(0)} = g_{l,t}$
8: for $k = 1, \dots, K$ do
8: for $k = 1,, K$ do 9: $m_{l,t}^{(k)} = \frac{\langle m_{l,t}^{(k-1)}, g_{l,t}^{(k-1)} \rangle}{\ g_{l,t}^{(k-1)}\ ^2 + \xi} g_{l,t}^{(k-1)}$
10: $g_{l,t}^{(k)} = \frac{(m_{l,t}^{(k-1)}, g_{l,t}^{(k-1)})}{\ m_{l,t}^{(k-1)}\ ^2 + \xi} m_{l,t}^{(k-1)}$
11: end for
12: $v_{l,t} \leftarrow \beta_2 v_{l,t-1} + (1-\beta_2) \operatorname{mean}[(m_{l,t}^{(K)} - g_{l,t}^{(K)})^2] + \epsilon$
13: end for
14: $\tilde{m}_t \leftarrow \frac{m_t}{1-\beta_1^t}$ $\tilde{v}_{l,t} \leftarrow \frac{v_{l,t}}{1-\beta_2^t}$
15: for $l = 1,, L$ do
16: $x_{l,t} \leftarrow x_{l,t-1} - \frac{\eta_t}{\sqrt{\tilde{v}_{l,t}}} \tilde{m}_{l,t}$
17: end for $\sqrt{10}$
18: end for
19: Output: x_T