ON 4-DIMENSIONAL SMOOTH POINCARE CONJECTURE

SELMAN AKBULUT

ABSTRACT. Here we outline a proof for the 4-dimensional smooth Poincare Conjecture.

0. Introduction

It is known that homotopy equivalent simply connected closed smooth 4-manifolds differ from each other by corks [A3], [Ma], [CFHS]. Let Σ^4 be a smooth homotopy 4-sphere (closed smooth 4-manifold homotopy equivalent to S^4). Cork decomposition theorem says that we can write $S^4 = N \smile_{id} W$ and $\Sigma = N \smile_f W$, where W is contractible, and $f: \partial W \to \partial W$ is an involution. Furthermore, we can choose both pieces of this decomposition to be Stein manifolds ([AM]), which implies that they are handlebodies consisting of only 1- and 2-handles.

Existence proofs of corks goes through the initial stage of analyzing a 5-dimensional h-cobordism from S^4 to Σ^4 , consiststing of only 2- and 3-handles. This implies that the middle level of this cobordism has two families of disjointly imbedded 2-spheres (belt spheres of 2-handles, and attaching spheres of 3-handles) $\mathcal{A} = \{ \sqcup A_i \}_{i=1}^n$ and $\mathcal{B} = \{ \sqcup B_j \}_{j=1}^n$, imbedded with trivial normal bundles, and algebraic intersection numbers $A_i.B_j = \delta_{ij}$. Denote the union of the tubular beighborhoods these spheres by \mathbb{S} . Then surgering the spheres of \mathcal{A} gives S^4 , and surgering spheres \mathcal{B} gives Σ (so called "zero-dot exchange"). For the sake of simplicity, let us take n = 1 for most of the rest of the discussion.




Figure 1.

In [L] Ladu advocates using these simpler objects S, rather than corks for cork twisting, and calls them "protocorks" and calls the above described zero-dot exchange "protocork twist". He points out any two manifolds related to each other by cork twist, are also related to each other by protocork twist, since protocorks are essential parts of corks.

Hence to prove 4-dim smooth Poincare conjecture we only have to show that any protocork twisting operation performed to a protocork \mathbb{S} sitting inside of S^4 gives us back S^4 . This problem is similar to the problem which we faced in the 0-shake slice problem in [AY], where we had an object (called L_n^0) sitting in S^4 with involution on its boundary, which we had to prove that the "cork twisting" S^4 along this object gives us back S^4 . Protocorks look like many copies of the handlebodies (with many fingers) of Figure 2, put together next to each other, and protocork twisting map f is just the "zero-dot exchanging map" between \mathcal{A} and \mathbb{B} spheres, i.e. it is the map $f: \partial \mathbb{S} \to \partial \mathbb{S}$ which swaps the dual circles of 1- and 2-handles of \mathcal{A} and \mathcal{B} .

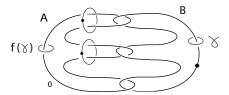


Figure 2. protocork

Denote the protocork complement by $C = S^4 - \mathbb{S}$, and let $f(\gamma_1), ... f(\gamma_n)$ be the linking circles of the 2-handles $A_1, ... A_n$ of the protocork \mathbb{S} . Clearly, carving \mathbb{S} along its 2-handles (that is carving it along the discs which $f(\gamma_i)$'s bound) will turn \mathbb{S} into disjoint union of thickened circles $\#S^1 \times B^3 \hookrightarrow S^4$, which is the first picture of Figure 4 (we took n=1 in the figure). Therefore the complement of this handlebody in S^4 is just a union of thickened 2-spheres $\#B^2 \times S^2$, which is nothing other than $C^* := C \smile (2\text{-handles})$, where the 2-handles attached along the curves $\{f(\gamma_i)\}$ (Figure 3). In order to remember the position of the protocork boundary $\partial \mathbb{S}$ (which lies strictly inside of C^*) we choose to draw C^* as in the second picture of Figure 4. Notice that, this second picture is the complement of the first picture of Figure 4 in S^4 (compare Figure 8).

Now to perform protocork twist we need glue upside down copy of $\mathbb S$ to C by the map $f:\partial C\to \partial C$. For this we only have to know where the map f takes the attaching circles of the dual 2-handles. Of course the answer is f moves the circles $\{f(\gamma_i)\}$ to $\{\gamma_i\}$. So up to 3-handles $C\smile_f\mathbb S$ will look like as C with 2-handles attached along the dual circles $\{\gamma_i\}$, which is third picture of Figure 4. This is the protocork twisting of S^4 . From this we see the identification (up the 3-handles) $S^4=C\smile_f\mathbb S$. This is because we can slide all the 2-handles over the 2-handles represented by γ_i and get the last picture. It is important to note that the protocork twisting took place on the boundary of C not on the boundary of C^* . This is what was suggested in Remark 2 of [AY], except that there we used corks rather than protocorks.

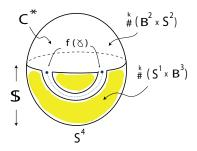


FIGURE 3. $S^4 = C \smile \mathbb{S}$

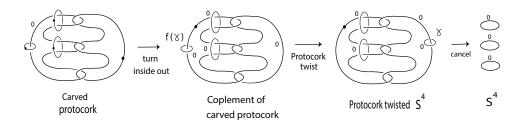


FIGURE 4. protocork twisting

In the next section we give more details of the above argument, by presenting another description of protocork handlebody, and then relating it to the solution to the "knot shake-slice problem" in [AY].

1. Another view of protocorks

Surprisingly, this protocork is just another description of the manifold called L_n^0 in [AY], which are the objects appeared in study of "Shake-slice" problem there (used as generalized corks). We suggest any patient reader to check the identification in Figure 5 (Hint: Cancel the large dotted circle with the large 0-framed circle of the protocork, along the way slide dotted circles over each other if you have to). L_n^0 , which is the right picture of Figure 5, is the manifold carved from B^4 along slice disks. Now by carving this handlebody along the obvious disk which $f(\gamma)$ bounds in L_n^0 , we get a disjoint union of thickened circles $\#S^1 \times B^3$ (check this from the picture), therefore its complement in S^4 have to be a disjoint union of thickened 2-spheres $\#B^2 \times S^2$, which we choose to draw as in the second picture of Figure 6.

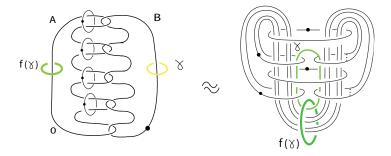


FIGURE 5. The equivalence $\mathbb{S} \approx L_n^0$

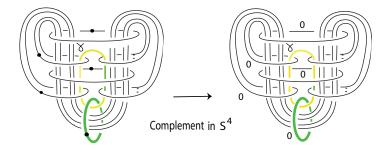


FIGURE 6. Complementing in S^4

Figure 7 describes the protocork twisting operation to S^4 . We claim that it gives S^4 back. This is because, by the isotopy discussed in Remark 4 of [AY], the two link pictures of Figure 7 are isotopic to each other in S^3 , hence attaching 2-handles to B^4 along them (with 0-framing) gives diffeomorpic 4-manifolds; and the first picture is S^4 the second one second one is the protocok twisted S^4 (see Figure 9).

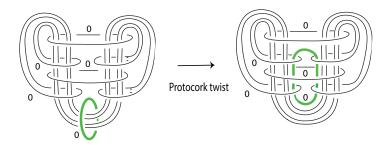


FIGURE 7. Performing protocork twist to S^4

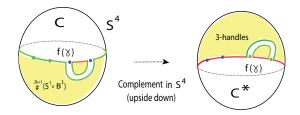


FIGURE 8. Complement of C in S^4

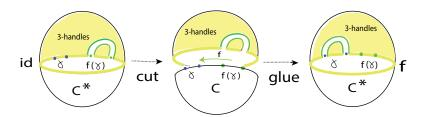


Figure 9. Protocork twisting along ∂C

REFERENCES

- [A1] S. Akbulut, 4-Manifolds, OxfordUP (2016) ISBN-13: 9780198784869
- [A2] S. Akbulut, On 2-dimensional homology classes of 4-manifolds, Math. Proc. Camb. Phil. Soc. 82 (1977), 99-106.
- [A3] S. Akbulut, A Fake compact contractible 4-manifold, Journ. of Diff. Geom. 33, (1991), 335-356.
- [AM] S. Akbulut and R. Matveyev Convex decomposition of 4-manifolds IMRN International Math Research Notices, 1998, No.7 371-381.
- [AY] S. Akbulut and Eylem Zeliha Yildiz, On shake slice knots, https://arxiv.org/pdf/2012.14144.pdf
- [CFHS] C.L. Curtis, M.H. Freedman, W.C. Hsiang and R. Stong, A decomposition theorem for h-cobordant smooth simply-connected compact 4-manifolds, Invent. Math. 123(2) (1996) 343–348.
- [L] R. Ladu, Protocorks and monopole Floer homology, https://arxiv.org/pdf/2205.13319.pdf
- [Ma] R. Matveyev, A decomposition of smooth simply-connected h-cobordant 4-manifolds, J. Differ. Geom. 44(3) (1996) 571–582.

GÖKOVA GEOMETRY TOPOLOGY INSTITUTE, MUĞLA, TURKEY $Email\ address$: akbulut.selman@gmail.com