Deep Hard X-ray Survey of the M81 Field Based on INTEGRAL Data

R. A. Krivonos^{1*}, I. A. Mereminskiy¹, S. Yu. Sazonov¹,

Received 21.11.2023

Revised November 21, 2023; Accepted November 21, 2023

Abstract — We have carried out a deep survey of the M81 field in the 25–60 keV energy band based on long-term (2003–2023) INTEGRAL observations. A record sensitivity of 0.16 mCrab at a detection significance of 4σ has been achieved in the central part of the field owing to the long accumulated exposure (19.2 Ms). The total area of the survey is 1004 deg² at a sensitivity level better than 0.72 mCrab. We have produced a catalog of sources detected at a significance level higher than 4σ . It contains 51 objects most of which are active galactic nuclei (AGNs). The median redshift of the Seyfert galaxies in the catalog is z = 0.0366. Six sources have not been detected previously in any of the X-ray surveys. According to the available indirect data, all of them and two more sources that have already been entered previously into the INTEGRAL survey catalogs can also be AGNs, including those with strong internal absorption.

Key words: sky surveys, X-ray sources, active galactic nuclei.

INTRODUCTION

The International Gamma-Ray Astrophysics Laboratory (INTEGRAL, Winkler et al., 2003) is a project of the European Space Agency in collaboration with Roskosmos and NASA. The observatory was launched on October 17, 2002, from the Baikonur Cosmodrome by a PROTON rocket. A combination of the high sensitivity in the energy range $\sim 20 - 100$ keV, the large field of view ($28^{\circ} \times 28^{\circ}$), and the relatively good angular resolution (12') of the IBIS coded-mask telescope (Ubertini et al., 2003) gives great opportunities to investigate the sky in hard X-rays. Over more than 20 years of its in-orbit operation the INTEGRAL observatory has carried out a lot of observations in many different parts of the sky (Krivonos et al., 2022).

The X-ray surveys conducted with the INTEGRAL telescopes serve as a basis for systematic studies of various classes of objects: cataclysmic variables and symbiotic stars (Lutovinov et al., 2020), low-mass and high-mass X-ray binaries (Sazonov et al., 2020; Kretschmar et al., 2019), and active galactic nuclei (AGNs, Malizia et al., 2020b).

In this paper we present the results of deep survey of the sky region around the nearby M81 group of galaxies (Karachentsev et al., 2002) constructed from the INTEGRAL data accumulated in various observations of this field in the entire time of its in-orbit operation. The central galaxy of the group, M81, is located at a distance of 3.7 Mpc (Karachentsev et al., 2018).

THE M81 FIELD

For the INTEGRAL observatory the extragalactic M81 field is unique in accumulated exposure and achieved sensitivity. Initially, this field was observed as part of the programs devoted to investigating the spectra of ultraluminous X-ray sources in nearby galaxies (M82 X-1, Hol IX X-1; Sazonov et al., 2014) and searching for radioactive ⁵⁶Co decay lines after the explosion of the type Ia supernova SN 2014J in the galaxy M82 (Churazov et al., 2014). Based on these data, Mereminskiy et al. (2016) constructed a deep survey of the M81 field. Subsequently, having added the data of later observations, Mereminskiy et al. (2023) obtained upper limits on the bolometric luminosity ($L_{\rm bol} \leq 10^{41} \, {\rm erg \, s^{-1}}$) for the nuclei of 72 nearby dwarf galaxies located in the M81 field.

Regular INTEGRAL observations of the M81 field have been carried out at the requests of our group since 2019. The main objective of this deep survey is to search for strongly absorbed AGNs based on the set of INTEGRAL observational data in hard X-rays and the all-sky survey that has been conducted by the SRG observatory (Sunyaev et al., 2021) in softer X-rays since December 2019. Owing to the so long observations within this and previous programs (the total exposure time corrected for the dead time is 19.2 Ms), by now a limiting sensitivity better than 0.2 mCrab¹ has been achieved in the M81 field with the IBIS/ISGRI instrument (Lebrun et al., 2003). This is the deepest survey

¹A flux of 1 mCrab in the 25–60 keV energy band corresponds to 9.73×10^{-12} erg s⁻¹ cm⁻² assuming the spectral model $10(E/1 \text{ keV})^{-2.1}$ phot. cm⁻² s⁻¹ keV⁻¹.

^{*}e-mail: krivonos@cosmos.ru

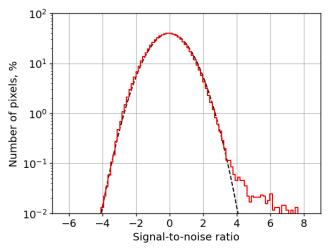


Fig. 1. The distribution of pixels for the M81 field (Fig. 2) in units of the signal-to-noise ratio (red histogram). The dashed line indicates the normal distribution with a standard deviation equal to unity.

in the INTEGRAL extragalactic sky.

DATA ANALYSIS

To construct a sky map, we used all of the available data obtained from March 2003 to August 2023 with the IBIS/ISGRI instrument within 18° of the galaxy M81. We used the software package developed at the Space Research Institute of the Russian Academy of Sciences (Krivonos et al., 2010; Churazov et al., 2014).

Because of the gradual degradation of the IBIS detectors with time and the related rise of the lower boundary of the effective sensitivity range from 17 to 25 keV, we chose the 25-60 keV energy band to construct the survey. This allows the influence of the systematic instrumental noise to be virtually eliminated but is accompanied by some loss of sensitivity (for more details, see Krivonos et al., 2022).

Next, to produce the catalog of sources, we additionally bounded the survey region by the contour within which a sensitivity better than 0.72 mCrab $(6.8 \times 10^{-12} \text{ erg s}^{-1} \text{ cm}^{-2})$ in the 25–60 keV energy band at a significance level of 4σ is achieved. The central part of the field is specified by the coordinates RA, Dec = 146.3°, 69.9° (FK5, epoch J2000), where a limiting sensitivity of 0.16 mCrab (1.5×10^{-12} erg s⁻¹ cm⁻²) is achieved. For a detection threshold of 4σ the expected number of false sources is much less than one object in the entire field. The geometric area of the survey is 1004 deg², which roughly corresponds to a circle with a radius of 18°.

As has been said above, owing to the rise of the lower boundary of the energy range, the sensitivity of the survey is not subjected to the systematic noise and is

ASTRONOMY LETTERS Vol. 50 No. 1 (2024)

determined by the photon statistics. To prove this assertion, we constructed the distribution of all pixels in units of the signal-to-noise ratio shown in Fig. 1. The properties of the distribution are well described by the Gaussian statistics, except for the wing in the positive region, where the contribution from X-ray sources is observed.

Figure 2 shows the X-ray image of the M81 field in the 25-60 keV energy band accumulated in the total exposure time of 19.2 Ms. Figure 3 shows a zoomed image of the central part of the survey.

THE CATALOG OF SOURCES

The sources were detected using the procedures described in Krivonos et al. (2022). Table 1 presents the list of 51 objects detected at a significance level higher than 4σ . The positional accuracy of the sources detected with the IBIS coded-aperture telescope depends on their detection significance (Gros et al., 2003). According to the estimates made in Krivonos et al. (2007), the 68% confidence intervals for a detection significance of 5–6, 10, and > 20 σ are 2.1', 1.5', and < 0.8', respectively.

In our previous paper (Mereminskiy et al., 2016) we detected 37 sources in the M81 field at a significance level higher than 4.5σ based on INTEGRAL Thus, owing to the virtually doubled exdata. posure (19.2 versus 9.7 Ms) and the slightly lowered detection threshold (4σ) , we managed to detect much more objects in the same field. Three sources, IGR J11030+7027, IGR J07563+5919, and IGR J10380+8435, from the catalog of Mereminskiy et al. (2016) were not detected in the current survey. This may be due to their variability. However, the possibility of a false detection of any of them must not be ruled out either. On the other hand, compared to (Mereminskiy et al., 2016), fifteen new sources were added in the current survey.

We identified and classified the sources from the new catalog of the M81 field using publicly accessible astronomical databases, such as the SIMBAD Astronomical Database (Wenger et al., 2000) and the NASA/IPAC Extragalactic Database² (NED), and astrophysical literature. For nearby extragalactic objects we used the distance estimates from the Extragalactic Distance Database (Tully et al., 2023). Our sample consists mostly of AGNs. These include 32 Seyfert galaxies, one LINER galaxy (i.e., weak activity is observed in the nucleus) – M81, six blazars, and eight AGN candidates that will be discussed in detail below. In addition, the catalog contains one ultraluminous X-ray source (M82 X-1) and three cataclysmic variables in

²Funded by NASA and maintained by the California Institute of Technology.




Fig. 2. Map of the sky region around the galaxy M81 (source no. 6) in the 25–60 keV energy band from the INTEGRAL/IBIS data accumulated in an exposure time of 19.2 Ms (corrected for the dead time). The source numbers sorted by detection significance correspond to the numbers in Table 1. The white contour bounds the survey region in which the sensitivity exceeds 0.72 mCrab. The sources were detected in this region. The total image size is $48^{\circ} \times 48^{\circ}$. The coordinate grid maps the equatorial coordinate system; the north pole is seen in the upper part of the image.




Fig. 3. The central part of the zoomed X-ray image of the M81 field with the source names.

our Galaxy.

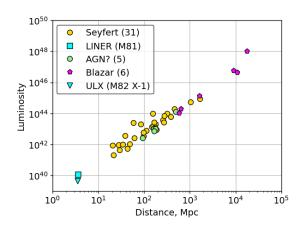


Fig. 4. The distance – luminosity (in the 25–60 keV energy band) diagram for the extragalactic objects in the M81 field. The objects are divided into five categories: (1) Seyfert galaxies (31 objects), (2) LINER galaxies (one object M81), (3) blazars (six objects), (4) AGN candidates (AGN?, five objects with known redshifts), and (5) ultraluminous X-ray sources (ULX, one object M82 X-1).

Figure 4 shows the distance – luminosity (in the 25–60 keV energy band) diagram for the extragalactic sources in the INTEGRAL survey of the M81 field. Figure 5 shows the redshift distribution of the AGNs and AGN candidates. When constructing these plots, we excluded the source IGR J11058+5852 that apparently consists of two unresolved sources, SWIFT J1105.7+5854A and SWIFT J1105.7+5854B

ASTRONOMY LETTERS Vol. 50 No. 1 (2024)

 known Seyfert galaxies located at different redshifts (see below).

The median redshift of the confirmed Seyfert galaxies and AGN candidates in the new catalog is $z_{\rm med} =$ 0.0366. Owing to the emission collimated toward us, the blazars, despite being rare in the Universe, can be detected from much greater distances and have much higher observed luminosities. For comparison, in the catalog of the 70-month Swift/BAT all-sky hard Xray survey (Ricci et al., 2017) the median redshift of 731 AGNs, except for the blazars, is $z_{\text{med}} = 0.0367$, while in the catalog of the 17-year INTEGRAL all-sky survey (Krivonos et al., 2022) $z_{\text{med}} = 0.029$ based on a sample of 331 AGNs, except for the blazars. All of the mentioned surveys, including the deep INTE-GRAL survey of the M81 field, effectively scan only the relatively nearby Universe (at distances less than several hundred Mpc). Therefore, the resulting AGN statistics is determined by a combination of the exposure map and the large-scale structure of the Universe in the region of a specific survey.

INTERSECTIONS WITH OTHER CATALOGS

Most of the objects in the new catalog of the IN-TEGRAL survey of the M81 field have already been known previously as X-ray sources. We matched the catalog with the catalogs of a number of all-sky X-ray surveys, searching for counterparts within the error circle around the sources from our catalog.

An up-to-date (based on 17 years of observations)

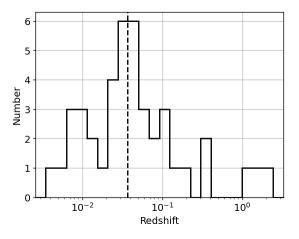


Fig. 5. The redshift distribution of the Seyfert galaxies, AGN candidates, and blazars. The vertical dashed line indicates the median z = 0.0366 for the sample of Seyfert galaxies and AGN candidates.

catalog of sources of the INTEGRAL all-sky survey detected in the 17–60 keV energy band was presented in (Krivonos et al., 2022). Thirty three sources are common to the two catalogs. Three sources from the catalog of Krivonos et al. (2022), IGR J10380+8435, IGR J11030+7027, and IGR J07563+5919, did not exceed the detection threshold in the current M81 survey, with these sources having been detected previously in this field in Mereminskiy et al. (2016), where the 17–60 keV energy band was used. These sources probably have relatively soft X-ray spectra, which did not allow them to be detected at a sufficiently high significance level after the rise of the lower boundary of the energy band from 17 to 25 keV in the current survey.

Among the X-ray surveys of other observatories, the all-sky survey with the BAT telescope (Barthelmy et al., 2005) onboard the Gehrels Swift observatory (Gehrels et al., 2004) already mentioned above is most similar in energy band. A cross-correlation with the catalog of sources detected over 105 months in the energy range 14–195 keV (Oh et al., 2018) revealed 38 intersections with the new catalog of the INTEGRAL M81 survey. The remaining 13 sources from our catalog are absent in the catalog of Oh et al. (2018).

Recently, a new catalog of sources detected with the Mikhail Pavlinsky ART-XC telescope onboard the Spectrum–RG observatory in the 4-12 keV energy band based on the sum of five all-sky surveys has been released (Sazonov et al. 2024). We found 19 intersections with this catalog in the current INTEGRAL catalog of the M81 field.

Six sources detected in the INTEGRAL survey of the M81 field have not been detected previously in any of the all-sky X-ray surveys mentioned above.

NEW SOURCES DETECTED DURING THE SURVEY

A number of sources in the new catalog (see Table 1) have previously been unknown or poorly studied. We attempted to identify the pre-classify these objects based on the information available in various astronomical catalogs. These cases are discussed below.

No. 26. IGR J08501+6630

In the position error circle of this source the IBIS instrument distinguishes the edge-on galaxy MCG+11-11-029 at redshift z = 0.0370. The radio source ILT J085033.04+662916.2 from the LOFAR survey (Shimwell et al., 2022) can be associated with it. The infrared (IR) color of the galaxy from the ALLWISE catalog (Cutri et al., 2021), $W1 - W2 \approx 0.2$, is more typical for ordinary galaxies than for AGNs. Nevertheless, it can be assumed that we are dealing with an absorbed AGN, since its nucleus may be hidden from the observer behind a thick layer of interstellar matter due to the orientation of the galaxy in the sky.

No. 30. IGR J08568+6703

This source was included in the unpublished third Palermo-BAT Catalog, 3PBC^3 (Cusumano et al., 2010). Based on Swift/XRT observations, it was identified with the soft X-ray source 2SXPS J085656.3+670255 (Evans et al., 2020) that, in turn, can be identified with the extended object WISEA J085656.49+670257.3 detected at wavelengths from the ultraviolet (GALEX, Bianchi et al., 2017) to radio (LOFAR, VLASS, Shimwell et al., 2022; Gordon et al., 2021). Its IR color $W1-W2 \approx 0.9$ clearly points to the presence of an active nucleus.

No. 32. IGR J08451+6903

In the IBIS position error circle there is the galaxy EDA 24565 at z = 0.0405 with an IR color $W1-W2 \approx 0.5$ typical for AGNs, which is also a radio source (NVSS, Condon et al., 1998, and other surveys). Thus, this is yet another AGN candidate.

No. 38. IGR J07088+7151

At this place there is the galaxy cluster Abell 565 (z = 0.1054) that manifests itself as the extended soft X-ray source RXC J0708.1+7151 (Böhringer et al., 2000) = XMMSL2 J070808.9+715150 (Saxton et al., 2008). The soft X-ray flux is comparable to the hard X-ray flux recorded by INTEGRAL. However, the cluster gas is not hot enough $(kT = 3.68 \pm 0.12 \text{ keV}, Xu \text{ et al., 2022})$ for the hard X-ray emission to be associated with the thermal gas radiation. We can

³http://bat.ifc.inaf.it/bat_catalog_web/66m_bat_ catalog.html

cautiously assume that IGR J07088+7151 is an AGN located in the cluster Abell 565.

No. 39. IGR J09022+7319

The galaxy MCG+12-09-029 (z = 0.0371) is distinguished in the IBIS position error circle. It is not remarkable from the standpoint of the IR color (W1 - W2 = 0.0) and any other photometric signatures of nuclear activity. Nevertheless, in the absence of better hypotheses we assign this source to the AGN candidates.

No. 41. IGR J11058+5852

This source is probably a superposition of two closely spaced (in the sky) hard X-ray sources, SWIFT J1105.7+5854A and SWIFT J1105.7+5854B, from the catalog of the Swift/BAT all-sky survey (Oh et al., 2018). Both these objects are Seyfert galaxies: Z 291-28 (z = 0.0476) and 2MASS J11053761+5851208 (z = 0.1910), respectively. Based on IBIS data, we failed to separate this pair of sources.

No. 45. IGR J06571+7802

In the IBIS position error circle there is the radio source NVSS J065745+780059 detected in many surveys. It is identified with the faint IR source WISEA J065745.76+780101.2 ($W1 - W2 \sim 0.5$). Thus, this is yet another AGN candidate.

No. 48. IGR J11291+7302

The galaxy UGC 6473 (z = 0.0214) is distinguished in the IBIS position error circle. Radio emission (NVSS J112857+730202) is detected from it. Its IR color $W1 - W2 \approx 0.1$ corresponds to ordinary galaxies but does not rule out the presence of an active nucleus, given the relative proximity and low luminosity of the object. Therefore, we assign this object to the AGN candidates.

No. 50. IGR J06507+6647

In the IBIS position error circle there is the bright radio source NVSS J065026+664937. The IR source WISEA J065026.72+664942.3 with $W1 - W2 \approx 0.7$ can be associated with it. These signatures point to the presence of an AGN.

No. 51. IGR J07064+6353

This source is identified with the source SRGA J070637.0+635109 from the catalog of the SRG/ART-XC all-sky survey (Pavlinsky et al., 2022, Sazonov et al. 2024). Recently, its optical spectrum has been obtained, which has allowed one to classify it as a Seyfert 1.8 galaxy and to measure its redshift: z = 0.0140 (Uskov et al., 2022).

ASTRONOMY LETTERS Vol. 50 No. 1 (2024)

CONCLUSIONS

Based on long-term INTEGRAL observations, we carried out a deep X-ray survey of the M81 field. A record sensitivity of 0.16 mCrab in the 25–60 keV energy band at a detection significance of 4σ was achieved in the central part of the field owing to the accumulated exposure of 19.2 Ms. The total area of the survey is 1004 deg² at a sensitivity level better than 0.72 mCrab (4σ).

The catalog of X-ray sources detected at a significance level higher than 4σ contains 51 objects most of which are AGNs. Six sources have not been detected previously in any of the X-ray surveys. According to the available data, all of them and two more sources that have already been entered previously into the INTEGRAL survey catalogs can be AGNs, including those with strong internal absorption. Pointed Xray observations and optical spectroscopy are required to test this assumption.

ACKNOWLEDGMENTS

This study is based on observations within the IN-TEGRAL project of the European Space Agency being implemented in cooperation with Russia and USA. The data were retrieved from the European and Russian INTEGRAL Science Data Centers. We thank E.M. Churazov who developed the IBIS/INTEGRAL data analysis methods and are grateful to the Max Planck Institute for Astrophysics (Germany) for the computational support.

No.	Name	RA	Dec	Flux	S/N	z	Type	Surveys ^{a)}	Notes, references
		(J2000)	(J2000)	nCrab					
1	4C 71.07	130.3376	70.9024	2.95 ± 0.05	63.7	2.1720	Blazar	1-4	
2	NGC 3516	166.7135	72.5649	2.13 ± 0.05	44.3	0.0088	Sy1.5	1-4	
33	Mrk 3	93.8886	71.0396	6.07 ± 0.15	39.3	0.0135	Sy2	1-4	
4	Mrk 6	103.0381	74.4317	2.35 ± 0.10	23.3	0.0195	Sy2	1-4	
5	Mrk 110	141.3090	52.2853	3.51 ± 0.16	22.2	0.0350	Sy1	1-4	
9	M81	148.8602	69.0720	0.79 ± 0.04	19.9		LINER	1-4	D=3.61 Mpc
7	NGC 3079	150.4961	55.6897	1.82 ± 0.10	17.4	0.0037	Sy2	1-3	$D{=}20.61 \text{ Mpc}$
x	IGR J09253+6929	141.4370	69.4772	0.55 ± 0.04	13.7	0.0398	Sy1.5	1-4	a.
6	PG 0804+761	122.8281	76.0597	0.78 ± 0.06	12.9	0.1000	$\mathbf{Sy1}$	1-4	
10	$1 \mathrm{ES} \ 1141 \mathrm{+} 79.9$	176.3406	79.6691	1.02 ± 0.08	12.4	0.0065	Syl.2	1-4	
11	4C 73.08	147.4671	73.2467	0.49 ± 0.04	11.8	0.0580	Sy2 (NLRG)	1-3	
12	IRAS 10405 ± 7040	161.0241	70.4123	0.51 ± 0.04	11.7	0.0336	Sy2	1-3	
13	DO Dra	175.9362	71.7171	0.63 ± 0.06	10.6		CV	1-4	
14	PBC J0929.6+6231	142.3670	62.5556	0.54 ± 0.05	10.5	0.0256	Sy2	1-3	
15	Mrk 205	185.4558	75.3079	0.84 ± 0.08	10.1	0.0709	Sy1	1-4	
16	IGR J08557 + 6420	133.8026	64.3936	0.51 ± 0.05	9.9	0.0362	Sy2	1-3	
17	Mrk 78	115.7189	65.1813	0.80 ± 0.09	9.2	0.0379	Sy2	33 S	
18	$6C \ 103912 + 811006$	161.2189	80.9152	0.64 ± 0.08	8.2	1.2600	Blazar	1-3	
19	IGR J10252+6716	156.3028	67.2989	0.32 ± 0.04	7.7	0.0386	Sy2	1-3	
20	M82 X-1	148.9556	69.6963	0.30 ± 0.04	7.6		ULX	1-4	$\mathrm{D}{=}3.53~\mathrm{Mpc}$
21	PBC J1034.2+7301	158.4465	73.0057	0.32 ± 0.04	7.3	0.0220	Sy2	1-3	
22	4C 72.16	165.4542	72.4318	0.34 ± 0.05	7.3	1.4600	Blazar	1,2	
23	RX J1136.5 $+6737$	174.1284	67.5920	0.43 ± 0.06	7.2	0.1342	Blazar	1-4	
24	MU Cam	96.4044	73.5744	0.93 ± 0.13	7.2		CV	1-4	
25	PBC J1059.9 $+6505$	165.0025	65.0632	0.35 ± 0.05	6.7	0.0836	Sy2	3,4	
26	IGR J08501+6630	132.5434	66.4836	0.32 ± 0.05	6.6	0.0370	AGN?	1,2	MCG+11-11-029
27	IGR J11079+7106	167.0707	71.1865	0.32 ± 0.05	6.6	0.0600	AGN	1-3	
28	NGC 2655	133.8822	78.2078	0.39 ± 0.06	6.6	0.0050	Sy2	1-3	
29	IRAS 09320+6134	143.9668	61.3389	0.35 ± 0.06	6.2	0.0394	Sy1	1-3	
30	IGR J08568+6703	134.2313	67.0334	0.28 ± 0.05	6.1		AGN?		PBC $J0857.3+6704$
31	SBS 1136+594	174.7757	59.1829	0.79 ± 0.13	5.9	0.0612	Sy1	3,4	
32	IGR J08451 + 6903	131.3212	69.0492	0.27 ± 0.05	5.9	0.0405	AGN?		LEDA 24565
33	NGC 3147	154.2565	73.3686	0.25 ± 0.04	5.8	0.0099	Sy2	3	
34	RX J1031.3+7442	158.1377	74.7052	0.27 ± 0.05	5.8	0.1230	Blazar	3,4	
35	IGR J12171+7047	184.3606	70.7967	0.46 ± 0.08	5	0.0067	AGN	1.2	Malizia et al. (2020a)

Table 1. The catalog of X-ray sources detected in the M81 field based on INTEGRAL/IBIS data in the 25-60 keV energy band. The sources are listed in order of decreasing detection significance (S/N).

.01	Name	\mathbf{KA}	Dec	Flux	S/N	જ	Type	Surveys ^a	Notes
		(J2000)	(J2000)	mCrab			4	2	
	QSO B0716+714	110.4952	71.3127	0.44 ± 0.08	5.5	0.3100	Blazar	1,2	
•	Mrk 18	135.4907	60.1509	0.39 ± 0.07	5.5	0.0111	Sy2	റ	
~	IGR J07088+7151	107.1802	71.8305	0.48 ± 0.09	5.5	0.1054	AGN?		In cluster Abell 565?
39	IGR J09022+7319	135.5513	73.3271	0.24 ± 0.04	5.4	0.0371	AGN?		${ m MCG}{+}12{-}09{-}029$
40	IGR J12418 $+7805$	190.5876	78.1117	0.56 ± 0.10	5.3	0.0221	Sy1.9	1,2	
_	IGR J11058 $+5852$	166.4717	58.8819	0.50 ± 0.10	5.2	0.1910	Sy1	1-3	1) SWIFT J1105.7 $+5854B$
						0.0476	Sy2		2) SWIFT J1105.7 $+5854A$
~1	${ m PG}~1100{+}772$	166.1402	76.9426	0.28 ± 0.06	4.9	0.3115	Sy1	3,4	
43	SWIFT J1145.2 $+5905$	176.3217	58.9800	0.74 ± 0.15	4.9	0.0079	Sy2	റ	
_	SWIFT J1231.3+7073	187.9397	70.7567	0.45 ± 0.09	4.8	0.2080	Sy1.2	1-3	
45	IGR J06571 + 7802	104.3319	77.9851	0.48 ± 0.10	4.6		AGN?	1,2	NVSS J065745+780059
46	Mrk 141	154.7628	63.9507	0.22 ± 0.05	4.6	0.0417	Syl	3	
47	PBC J1113.6+7942	168.8534	79.7113	0.34 ± 0.07	4.6	0.0372	Sy2	1,3	
48	IGR J11291+7302	172.2946	73.0448	0.25 ± 0.05	4.5	0.0214	AGN?		UGC 6473
_	Z Cam	126.1507	73.0603	0.22 ± 0.05	4.3		CV	റ	
50	IGR J06507 + 6647	102.6886	66.7964	0.56 ± 0.13	4.2		AGN?		NVSS $J065026 + 664937$
	IGR J07064+6353	106.6215	63.8969	0.60 ± 0.15	4.1	0.0140	Sy1.8	4	SRGA J070637.0+635109

^{a)}The source is also present in the following catalogs: 1 – the INTEGRAL M81 field survey (Mereminskiy et al., 2016), 2 – the 17-year INTEGRAL all-sky survey (Krivonos et al., 2022), 3 – the 105-month Swift/BAT all-sky survey (Oh et al., 2018), 4 – the SRG/ART-XC all-sky survey (Sazonov et al. 2024).

FUNDING

This work was supported by RSF grant no. 19-12-00396.

CONFLICT OF INTEREST

The authors of this work declare that they have no conflicts of interest.

REFERENCES

- S. D. Barthelmy, L. M. Barbier, J. R. Cummings, E. E. Fenimore, N. Gehrels, D. Hullinger, et al., Space Science Reviews, **120**, 143 (2005)
- L. Bianchi, B. Shiao, and D. Thilker, Astrophys. J. Suppl. Ser., 230, 24 (2017)
- H. Böhringer, W. Voges, J. P. Huchra, B. McLean, R. Giacconi, P. Rosati, et al., Astrophys. J. Suppl. Ser., 129, 435 (2000)
- E. Churazov, R. Sunyaev, J. Isern, J. Knödlseder, P. Jean, F. Lebrun, et al., Nature, **512**, 406 (2014)
- J. J. Condon, W. D. Cotton, E. W. Greisen, Q. F. Yin, R. A. Perley, G. B. Taylor, et al., Astron. J., 115, 1693 (1998)
- G. Cusumano, V. La Parola, A. Segreto, C. Ferrigno, A. Maselli, B. Sbarufatti, et al., Astron. Astrophys., 524, A64 (2010)
- R. M. Cutri, E. L. Wright, T. Conrow, J. W. Fowler, P. R. M. Eisenhardt, C. Grillmair, et al., VizieR Online Data Catalog, p. II/328 (2021)
- P. A. Evans, K. L. Page, J. P. Osborne, A. P. Beardmore, R. Willingale, D. N. Burrows, et al., Astrophys. J. Suppl. Ser., 247, 54 (2020)
- N. Gehrels, G. Chincarini, P. Giommi, K. O. Mason, J. A. Nousek, A. A. Wells, et al., Astrophys. J., 611, 1005 (2004)
- Y. A. Gordon, M. M. Boyce, C. P. O'Dea, L. Rudnick, H. Andernach, A. N. Vantyghem, et al., Astrophys. J. Suppl. Ser., 255, 30 (2021)
- A. Gros, A. Goldwurm, M. Cadolle-Bel, P. Goldoni, J. Rodriguez, L. Foschini, et al., Astron. Astrophys., 411, L179 (2003)
- I. D. Karachentsev, A. E. Dolphin, D. Geisler, E. K. Grebel, P. Guhathakurta, P. W. Hodge, et al., Astron. Astrophys., 383, 125 (2002)
- I. D. Karachentsev, E. I. Kaisina, and D. I. Makarov, Mon. Not. R. Astron. Soc., 479, 4136 (2018)
- P. Kretschmar, F. Fürst, L. Sidoli, E. Bozzo, J. Alfonso-Garzón, A. Bodaghee, et al., New Astron. Rev., 86, 101546 (2019)
- R. Krivonos, M. Revnivtsev, A. Lutovinov, S. Sazonov, E. Churazov, and R. Sunyaev, Astron. Astrophys., 475, 775 (2007)
- R. Krivonos, M. Revnivtsev, S. Tsygankov, S. Sazonov, A. Vikhlinin, M. Pavlinsky, et al., Astron. Astrophys., 519, A107 (2010)

- R. A. Krivonos, S. Y. Sazonov, E. A. Kuznetsova, A. A. Lutovinov, I. A. Mereminskiy, and S. S. Tsygankov, Mon. Not. R. Astron. Soc., **510**, 4796 (2022)
- F. Lebrun, J. P. Leray, P. Lavocat, J. Crétolle, M. Arquès, C. Blondel, et al., Astron. Astrophys., 411, L141 (2003)
- A. Lutovinov, V. Suleimanov, G. J. Manuel Luna, S. Sazonov, D. de Martino, L. Ducci, et al., New Astron. Rev., 91, 101547 (2020)
- A. Malizia, L. Bassani, J. B. Stephen, A. Bazzano, and P. Ubertini, Astron. Astrophys., 639, A5 (2020a)
- A. Malizia, S. Sazonov, L. Bassani, E. Pian, V. Beckmann, M. Molina, et al., New Astron. Rev., 90, 101545 (2020b)
- I. A. Mereminskiy, R. A. Krivonos, A. A. Lutovinov, S. Y. Sazonov, M. G. Revnivtsev, and R. A. Sunyaev, Mon. Not. R. Astron. Soc., 459, 140 (2016)
- I. A. Mereminskiy, S. Y. Sazonov, R. A. Krivonos, and I. D. Karachentsev, Astronomy Letters, 49, 1 (2023)
- K. Oh, M. Koss, C. B. Markwardt, K. Schawinski, W. H. Baumgartner, S. D. Barthelmy, et al., Astrophys. J. Suppl. Ser., 235, 4 (2018)
- M. Pavlinsky, S. Sazonov, R. Burenin, E. Filippova, R. Krivonos, V. Arefiev, et al., Astron. Astrophys., 661, A38 (2022)
- C. Ricci, B. Trakhtenbrot, M. J. Koss, Y. Ueda, I. Del Vecchio, E. Treister, et al., Astrophys. J. Suppl. Ser., 233, 17 (2017)
- R. D. Saxton, A. M. Read, P. Esquej, M. J. Freyberg, B. Altieri, and D. Bermejo, VizieR Online Data Catalog, pp J/A+A/480/611 (2008)
- S. Y. Sazonov, A. A. Lutovinov, and R. A. Krivonos, Astronomy Letters, 40, 65 (2014)
- S. Sazonov, A. Paizis, A. Bazzano, I. Chelovekov, I. Khabibullin, K. Postnov, et al., New Astron. Rev., 88, 101536 (2020)
- T. W. Shimwell, M. J. Hardcastle, C. Tasse, P. N. Best, H. J. A. Röttgering, W. L. Williams, et al., Astron. Astrophys., 659, A1 (2022)
- R. Sunyaev, V. Arefiev, V. Babyshkin, A. Bogomolov, K. Borisov, M. Buntov, et al., Astron. Astrophys., 656, A132 (2021)
- 32. R. B. Tully, E. Kourkchi, H. M. Courtois, G. S. Anand, J. P. Blakeslee, D. Brout, et al., Astrophys. J., 944, 94 (2023)
- 33. P. Ubertini, F. Lebrun, G. Di Cocco, A. Bazzano, A. J. Bird, K. Broenstad, et al., Astron. Astrophys., 411, L131 (2003)
- 34. G. S. Uskov, I. A. Zaznobin, S. Y. Sazonov, A. N. Semena, M. R. Gilfanov, R. A. Burenin, et al., Astronomy Letters, 48, 87 (2022)
- M. Wenger, F. Ochsenbein, D. Egret, P. Dubois, F. Bonnarel, S. Borde, et al., Astron. Astrophys. Suppl. Ser., 143, 9 (2000)

ASTRONOMY LETTERS Vol. 50 No. 1 (2024)

Krivonos et al.

- 36. C. Winkler, T. J. L. Courvoisier, G. Di Cocco, N. Gehrels, A. Giménez, S. Grebenev, et al., Astron. Astrophys., 411, L1 (2003)
- 37. W. Xu, M. E. Ramos-Ceja, F. Pacaud, T. H. Reiprich, and T. Erben, Astron. Astrophys., 658, A59 (2022)

Translated by V. Astakhov Latex style was created by R. Burenin