Non-equilibrium Quantum Monte Carlo Algorithm for Stabilizer Rényi Entropy in Spin Systems

Zejun Liu* and Bryan K. Clark[†]

The Anthony J. Leggett Institute for Condensed Matter Theory and IQUIST and NCSA Center for Artificial Intelligence Innovation and Department of Physics, University of Illinois at Urbana-Champaign, IL 61801, USA (Dated: November 14, 2024)

Quantum magic, or nonstabilizerness, provides a crucial characterization of quantum systems, regarding the classical simulability with stabilizer states. In this work, we propose a novel and efficient algorithm for computing stabilizer Rényi entropy, one of the measures for quantum magic, in spin systems with sign-problem free Hamiltonians. This algorithm is based on the quantum Monte Carlo simulation of the path integral of the work between two partition function ensembles and it applies to all spatial dimensions and temperatures. We demonstrate this algorithm on the one and two dimensional transverse field Ising model at both finite and zero temperatures and show the quantitative agreements with tensor-network based algorithms. We analyze the computational cost and provide analytical and numerical evidences for it to be polynomial in system size. This work also suggests a unifying framework for calculating various types of entropy quantities including entanglement Rényi entropy and entanglement Rényi negativity.

I. INTRODUCTION

How quantum a physical state is characterizes the potential of using that state for beyond classical behavior - e.g. using this state as a resource to solve classically intractable tasks [1, 2]. In the past decades, one such measure has been quantum entanglement which has been intensively studied in various regimes such as quantum information, condensed matter, and high energy physics [3–12]. Product states, which have zero entanglement, are essentially classical and simulations where a pure state is always weakly entangled over all bipartitions can be implemented classically. Quantum entanglement, though, is not the only measure of the "quantumness" of a state. For example, stabilizer states can be highly entangled but they can be represented in a classically efficient way [13, 14]. The nonstabilizerness of a state is called quantum magic and characterizes the deviation of a quantum state from a stabilizer state, or alternatively, how many stabilizer states are required for an accurate classical description of this state [15–21].

Like quantum entanglement, there are many different ways to quantify quantum magic, with the stabilizer Rényi entropy (SRE) [22] having a number of desirable properties including being strictly non-negative and only zero when the states are stabilizer states; invariant under transformation of any Clifford operators; and additive when the states are separable [22]. SRE quantifies the uniformity of the decomposition of a quantum state into Pauli strings. Fully uniform states, whose SRE is zero, can be classically simulated with a Clifford circuit (with measured ancilla's for mixed states) whereas highly non-uniform states need to be represented by the sum of many Clifford circuits. Because of additivity, we expect

that the SRE will mainly grow linearly with system size especially for short-ranged correlated states such as matrix product states (MPS) [23].

It is therefore important to be able to compute properties of quantum magic such as the SRE. While recent work has demonstrated an effective approach which scales well for the ground states of one-dimensional (1D) systems, the applications to 2D ground states or finite temperature states of any dimensions are far less efficient. These works require the construction of tensor network representation of the states [24–28]; currently the 2D calculations rely on representing the ground states by tree tensor networks whose entanglement structures are incompatible with 2D systems [27]. Moreover, the methods based on explicit sampling of Pauli strings have a sampling complexity which grows exponentially with quantum magic for $(n \neq 1)$ -th SRE, and direct contraction of the tensor network scales with a high polynomial of the bond-dimension, leaving the computations on states with high magic or entanglement as also inefficient [25– 27. While tensor network methods are often a powerful approach for 1D ground states, finite temperature and 2D systems are often more tractable by quantum Monte Carlo (QMC). Various QMC methods exist for calculating the entanglement entropy [29–36], which is an exponential observable suffering from exponentially vanishing signal-to-noise ratio (SNR, defined as the square of mean over the variance) in naive sampling/computation, and one needs the incremental approaches to convert its SNR back to that of common observables in QMC with polynomial complexity [37, 38]. One of these approaches works by measuring the non-equilibrium work in the partition function space [39–42] with other techniques working by directly sampling reweighted observables from equilibrium partition functions [34–38]. In this work, we propose an algorithm applying the nonequilibrium QMC framework for the calculation of SRE in spin systems, which overcomes the aforementioned limitations from tensor-network based methods and broad-

^{*} zejunliu@illinois.edu

[†] bkclark@illinois.edu

ens the range of accessible quantum systems significantly.

II. METHODS

The n-th SRE is defined as [22]:

$$M_n(\rho) = \frac{1}{1-n} \ln \sum_{\sigma \in \mathcal{P}_N} \frac{1}{2^N} \operatorname{Tr}[\rho \sigma]^{2n} - S_n(\rho)$$
 (1)

where N is number of spins, $\mathcal{P}_N = \{I, X, Y, Z\}^{\otimes N}$ is the set of all N-qubit Pauli strings, and $S_n(\rho)$ is n-th entanglement Rényi entropy (ERE), i.e., $S_n(\rho) = \ln \text{Tr}(\rho^n)/(1-n)$, which vanishes for pure states; we will consider both the finite-temperature (T>0) and zero-temperature (ground state, T=0) cases where the density matrix ρ is

$$\rho = \frac{e^{-\beta \hat{H}}}{\operatorname{Tr} e^{-\beta \hat{H}}}, \quad T > 0,$$

$$\rho = \lim_{m \to \infty} \frac{(-\hat{H})^m |\phi\rangle \langle \phi| (-\hat{H})^m}{\langle \phi| (-\hat{H})^{2m} |\phi\rangle}, \quad T = 0.$$
(2)

where \hat{H} is the Hamiltonian, $\beta = 1/T$, and $|\phi\rangle$ is a specialized trial state for projector QMC.

Essentially, SRE is the Rényi entropy of the square coefficients from the decomposition of a quantum state in terms of Pauli strings quantifying the non-uniformity of Pauli string coefficients, in spirit similar to the inverse participation ratio used in many-body localization [43]. For a mixed state, SRE is zero when its purification is a stabilizer state and therefore can be represented with a stabilizer tableau [13]. Instead, in the case when a mixed state can be decomposed as a mixture of pure stabilizer states, SRE can be nonzero because the probability distribution over each stabilizer state contributes to SRE as classical correlation. However, for mixed states, SRE is still informative regarding the classical simulability with stabilizer states, when one cares about how many classical resources using stabilizer tableau are required for an accurate description of quantum states.

While the previous sampling-based tensor-network methods evaluate Eqn. (1) by directly sampling the Pauli strings, which is responsible for the exponential sample complexity w.r.t. system size N, the algorithm presented in this work contracts the summation over the Pauli strings first, and expresses Eqn. (1) in terms of free energy difference between two partition functions instead, and finally adapts the non-equilibrium QMC framework to produce a precise evaluation, which has a polynomial sample complexity.

For example, the first term in Eqn. (1) for T > 0 states can be written as

$$M_n(\rho) = \frac{1}{1-n} \ln \frac{\mathcal{Z}_{[N]}}{\mathcal{Z}_{\varnothing}}$$
 (3)

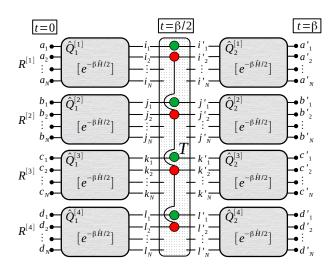


FIG. 1: Tensor-network diagram for partition function \mathcal{Z}_B (see Eqn. (4), n=2 in this figure). The tensor products of replicas $e^{-\beta \hat{H}}/2$ are represented as stacks of $e^{-\beta \hat{H}}/2$ tensors. $a, b, ..., i, j, ..., a', b', ..., i', j', ... \in \{0, 1\}^{\otimes N}$ are N-spin

 $a, b, ..., i, j, ..., a', b', ..., i', j', ... \in \{0, 1\}^{\otimes N}$ are N-spin product states labeling the legs of tensors. T(B) is represented as a 4nN tensor, where the green (red) circles denote $B_s = 0$ ($B_s = 1$) for site $s = 1, 2, \cdots, N$. For T > 0, the PBC in imaginary time direction impose the constraints $a = a', b = b', \cdots$, while for T = 0 case a, b, ..., a', b', ... have OBC but are required to be contracted with $|\phi\rangle$, e.g., $\langle a|\phi\rangle$. Regarding the QMC sampling for $\mathcal{Z}(B)$, $\hat{Q} = \{\hat{Q}_{1,2}^{[r]}, r = 1, 2, \cdots, 2n\}$ denote the operator lists sampled from $e^{-\beta \hat{H}/2}$ in each replica.

where we define \mathcal{Z}_B for any subset of spins B from the whole system as

$$\mathcal{Z}_B = \operatorname{Tr}\left[\left(e^{-\beta \hat{H}/2}\right)^{\otimes 2n} T(B) \left(e^{-\beta \hat{H}/2}\right)^{\otimes 2n}\right]$$
(4)

and

$$T(B) = \frac{1}{2^{N_B}} \otimes_{s=1}^{N} \left(\mathcal{T}^{B_s} I_{2n}^{1-B_s} \right)$$
 (5)

 $B_s = 1$ if the spin at site $s \in B$, and 0 otherwise, N_B is the total number of spins in B and we define in Eqn (6) the connection tensor \mathcal{T} , a 4n-leg tensor connecting spins of the same site indices from the 2n replicas of $\text{Tr}[e^{-\beta H}]$ and I_{2n} is the identity tensor with the same shape as \mathcal{T} .

$$\mathcal{T}_{k_{1},k_{2},\cdots,k_{2n}}^{j_{1},j_{2},\cdots,j_{2n}} = \otimes_{r=1}^{2n} I_{k_{r}}^{j_{r}} + \otimes_{r=1}^{2n} Z_{k_{r}}^{j_{r}} + \otimes_{r=1}^{2n} X_{k_{r}}^{j_{r}} + \otimes_{r=1}^{2n} Y_{k_{r}}^{j_{r}}$$

$$(6)$$

To apply the non-equilibrium QMC algorithm, which amounts to sampling the evolution from $\mathcal{Z}_{\varnothing}$ and $\mathcal{Z}_{[N]}$, we introduce a parametrized partition function interpolating these two through a weight function $g(\lambda, N_B) \equiv \lambda^{N_B} (1 - \lambda)^{N-N_B}$ [40]:

$$\mathcal{Z}(\lambda) = \sum_{B \subset [N]} \lambda^{N_B} (1 - \lambda)^{N - N_B} \mathcal{Z}_B, \quad \lambda \in [0, 1]$$
 (7)

Henceforth, we can rewrite SRE (Eqn. (3)) in an integral form:

$$M_n(\rho) = \frac{1}{1-n} \int_0^1 d\lambda \frac{\partial \ln \mathcal{Z}(\lambda)}{\partial \lambda} = -\frac{\Delta F}{1-n}$$
 (8)

where $\Delta F \equiv F(1) - F(0)$ and $F(\lambda) = -\ln \mathcal{Z}(\lambda)$. The evaluation of the free energy difference can be computed with Jarzynski's equality [44] as $\ln \langle e^{-W} \rangle$ where the work W is the path integral of the derivative of the free energy with respect to the external parameter λ ,

$$W = \int_{t_i}^{t_f} dt \frac{d\lambda}{dt} \frac{\partial F(\lambda(t))}{\partial \lambda}$$

$$= -\int_{t_i}^{t_f} dt \frac{d\lambda}{dt} \frac{\partial \ln g(\lambda(t), N_B(t))}{\partial \lambda}$$
(9)

and where $\langle ... \rangle$ denotes the average over all paths which evolve configurations from $\mathcal{Z}(0)$ to $\mathcal{Z}(1)$.

Our final step is thus to use QMC to sample these paths and evaluate the work W from each path. This is done through random walkers where we slowly increase λ from 0 to 1, and record the work W as the increment of $\Delta \ln g$. Each random walker samples configurations from an extended configuration space $\varkappa \equiv \{a,b,\cdots a',b',\hat{Q},B\}$ which labels the legs of the tensors $\exp(-\beta \hat{H}/2)$ (lowercase letters $a,b,\cdots a',b'$), the internal operator lists (\hat{Q}) needed to sample from each replica of $\exp(-\beta \hat{H}/2)$ and the set of connected sites (B) (see Fig. 1). The configurations are sampled with probability

Wt(
$$\varkappa = \{\boldsymbol{a}, \boldsymbol{b}, \cdots, \hat{Q}, B\}; \lambda$$
) = $g(\lambda, N_B) \langle \boldsymbol{a} | \hat{Q}_1^{[1]} | \boldsymbol{i} \rangle \langle \boldsymbol{b} | \hat{Q}_1^{[2]} | \boldsymbol{j} \rangle \cdot T(\boldsymbol{i}, \boldsymbol{j}, \cdots; \boldsymbol{i}', \boldsymbol{j}', \cdots | B)$
 $\langle \boldsymbol{i}' | \hat{Q}_2^{[1]} | \boldsymbol{a}' \rangle \langle \boldsymbol{j}' | \hat{Q}_2^{[2]} | \boldsymbol{b}' \rangle \cdots$
(10)

where

$$T(\boldsymbol{i}, \boldsymbol{j}, \dots; \boldsymbol{i}', \boldsymbol{j}', \dots | B) = \frac{1}{2^{N_B}} \prod_{s \in B} \mathcal{T}_{i'_s, j'_s, \dots}^{i_s, j_s, \dots} = 1 \quad (11)$$

for spin states $i, j, \dots, i', j', \dots$ corresponding to nonzero elements of \mathcal{T} , and 0 otherwise. To get the samples from $\lambda = 0$ which are the initial configurations of each random walker, we can use standard QMC on each replica $\exp(-\beta \hat{H}/2)$.

This new framework we've developed which represents the ratio of partition functions as tensor networks and then evaluates that ratio using non-equilibrium QMC can be generalized to various other quantities including other types of Rényi entropy calculations, e.g., entanglement Rényi negativity (ERN), a measure of quantum correlation within mixed states [45–50], and Shannon Rényi entropy, also known as participation Rényi entropy (PRE), a measure for the wave function localization in the computational basis [51–54]. We refer to the supplemental materials (SM) for discussion of these generalizations.

III. NUMERICAL EXPERIMENTS

We benchmark the algorithm for 2nd SRE (n = 2) of the transverse field Ising model, i.e.,

$$\hat{H} = -J\sum_{\langle i,j\rangle} Z_i Z_j - h\sum_i X_i \tag{12}$$

where SSE is applied to update the configurations [55–58].

In Fig. 2, we show the comparisons between the 2nd SRE density $m_2(\rho) \equiv M_2(\rho)/N$ from QMC and those from matrix product states (MPS) in various scenarios: (a) ground state SRE of 1D Ising ring (i.e., periodic boundary conditions, PBC); (b) ground state SRE of 2D Ising cylinder (i.e., PBC on one spatial direction and open boundary condition on the other, PBC-OBC); (c) finite-T SRE of 2D Ising cylinder. They all display quantitative agreements when comparing against with tensornetwork methods. Remarkably, in case (c), the noticeable discrepancies between the QMC and MPS data result from the errors of limited bond dimension χ and the finite Trotter splitting time interval τ for the MPS method as can be seen from the observation that the MPS data converges towards the QMC data as we increase χ and decrease τ . This suggests that to reach the same accuracy as QMC, the MPS-based methods requires more computational resources and careful extrapolation. In SM, we also compare our results with those from Ref. [27].

In Fig. 3, we report our results on larger systems, and we are able to draw the following conclusions: (1) 2nd SRE mainly grows linearly with system size for short-range correlated pure states, as indicated by the ground states on 2D transverse field Ising model. (2) At T > 0, there exist subleading terms from 2nd SRE weakly dependent on T, as evident from the crossing in Fig. 3(b). In Fig. 4, we show the 2nd SRE versus a broader range of temperature, and find two extremals at $\beta \simeq 0.36$ and 0.78 for sufficiently large systems.

IV. COMPUTATIONAL COST

In this section, we analyze the computation cost of the proposed QMC algorithm, defined as the product of the sample complexity and the time complexity for each sample.

For finite-T systems, the time complexity to evaluate a single observable W comes from doing a single update of finite temperature SSE on 2nN spin particles at all $1/\Delta\lambda$ number of λ 's. Presumably $N\Delta\lambda \sim \mathcal{O}(1)$, however, we choose a fixed large enough $1/\Delta\lambda$ for all the system sizes in our implementations. In SSE, the time $\mathcal{C}_{\mathcal{T}}$ and memory $\mathcal{C}_{\mathcal{M}}$ complexity are both linear w.r.t. the length of the operator list, such that we have $\mathcal{C}_{\mathcal{T}}(N,\beta) = \mathcal{O}(\beta N)$, $\mathcal{C}_{\mathcal{M}}(N,\beta) = \mathcal{O}(\beta N)$ [55, 56].

For T=0 or ground state SRE, we use projector QMC and the key difference for the time complexity is that the

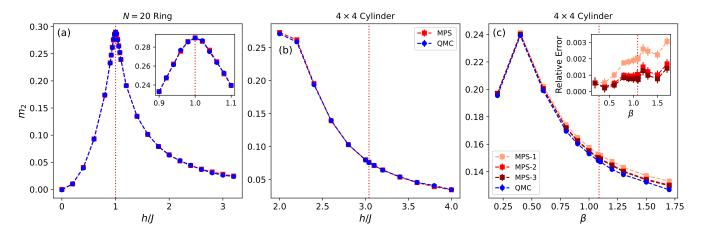


FIG. 2: Comparisons of 2nd SRE density on the transverse-field Ising model between our algorithm and MPS-based algorithms. (a) Ground state SRE of 1D Ising model (PBC) with 20 spins. Inset: the zoom-in near the phase transition. (b) Ground state SRE of 4×4 2D Ising model (PBC-OBC). (c) Finite-T SRE of 4×4 2D Ising model (PBC-OBC) at h/J=2.75, for which the phase transition happens at $\beta=1.0874(1)[45,59]$. The MPS data are produced with different bond dimensions χ and Trotter time intervals τ : MPS-1 (light red): $\chi=256$, $\tau=5\cdot10^{-3}$; MPS-2 (red): $\chi=512$, $\tau=2.5\cdot10^{-3}$; MPS-3 (dark red): $\chi=640$, $\tau=2\cdot10^{-3}$. Inset: the relative error from MPS results to the QMC results. The red vertical dotted lines in (a)-(c) mark the parameter value for phase transitions. Error bars are too small to be visible.

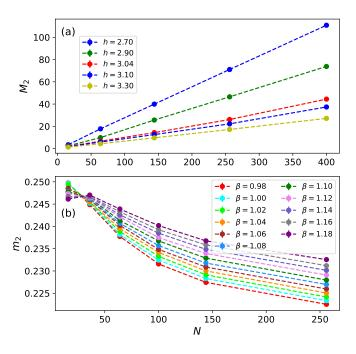


FIG. 3: 2nd SRE on 2D $N=L^2$ transverse-field Ising model (PBC, J=1). (a) Ground state SRE; (b) Finite-T SRE density at h=2.75.

length of the operator list m has to be sufficiently large to decrease the contributions from the excited states and guarantee the convergence to the ground state. We argue that the lower bound for m such that the relative bias error to the exact ground state SRE $M_n(g)$ is below δ_r

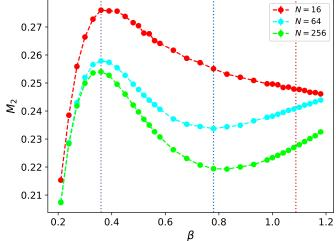


FIG. 4: 2nd SRE on 2D $N=L^2$ transverse-field Ising model (PBC, $J=1,\ h=2.75$) versus β The vertical dotted lines mark the extremals of the curves: $\beta_1\simeq 0.36$ (purple), $\beta_2\simeq 0.78$ (blue) and paramagnetic-ferromagnetic phase transition: $\beta_c\simeq 1.0874(1)$ (red).

is given by (see SM for the derivation)

$$m \gtrsim \frac{|E_g|}{2\Delta_g} \ln\left(\frac{2nr_0^2}{(n-1)\delta_r \cdot M_n(g)}\right)$$
 (13)

where E_g is the ground state energy, Δ_g is the energy gap, and $r_0 = \langle e|\phi\rangle/\langle g|\phi\rangle$ where $|g\rangle$ and $|e\rangle$ are the ground and first excited states respectively and $|\phi\rangle$ is the initial trial

state. Notice that the time complexity here primarily depends inversely with the gap which is well controlled even for gapless second-order transitions where the gap generically decreases polynomially with system size.

For the sample complexity, we empirically observe that the SNR of the samples for the evaluation of $e^{-M_2(\rho)}$ in the 2D Ising model scales as $N^{-\alpha}$ with $\alpha \simeq 1.20$, suggesting the polynomial sample complexity $\mathcal{O}(N^{\alpha})$ regardless of using either finite-T or projector QMC algorithms. Similar behavior of the SNR in the ERE computation has also been discussed and achieved in Refs. [37, 38] (see SM for more details).

V. CONCLUSION

In this work, we develop a novel algorithm to compute the SRE of finite temperature and ground state systems in all dimensions for sign-problem free Hamiltonians. To accomplish this, we show how to contract a tensor network representation of the SRE using non-equilibrium QMC. It has proven to be accurate and efficient, regardless of the spatial dimensions and temperature of the model, as observed from the numerical experiments on the transverse-field Ising model and the complexity analysis of this algorithm. We expect this algorithm would serve as a useful numerical tool to understand quantum systems from the new perspective of quantum magic. Interesting future directions include, but are not limited to, an in-depth study of phase transition features from $n(\geq 2)$ th SRE consisting of the derivatives [45], the application to models with deconfined quantum critical points [60–64] or field theory [21, 65, 66], the extension of this approach to Hamiltonians with sign problems, and the exploration of replacing the non-equilibrium QMC algorithm with other efficient algorithms for evaluating the exponential observable [35, 37, 38],.

ACKNOWLEDGMENTS

We would like to thank T.C. Lu, Z.Y. Meng, J. Zhao, J. D'Emidio, M. Dalmonte, E. Tirrito, M. Frau and P. Tarabunga for insightful discussions and valuable comments. This work made use of the Illinois Campus Cluster, a computing resource that is operated by the Illinois Campus Cluster Program (ICCP) in conjunction with the National Center for Supercomputing Applications (NCSA) and which is supported by funds from the University of Illinois at Urbana-Champaign.

- R. P. Feynman, Simulating physics with computers, in Feynman and computation (CRC Press, 2018) pp. 133– 153.
- [2] J. Preskill, Quantum computing in the nisq era and beyond, Quantum 2, 79 (2018).
- [3] P. Calabrese and J. Cardy, Entanglement entropy and quantum field theory, Journal of Statistical Mechanics: Theory and Experiment 10.1088/1742-5468/2004/06/P06002 (2004).
- [4] M. Levin and X. G. Wen, Detecting topological order in a ground state wave function, Physical Review Letters 96, 10.1103/PhysRevLett.96.110405 (2006).
- [5] A. Kitaev and J. Preskill, Topological entanglement entropy, Physical Review Letters 96, 10.1103/Phys-RevLett.96.110404 (2006).
- [6] E. Fradkin and J. E. Moore, Entanglement entropy of 2d conformal quantum critical points: Hearing the shape of a quantum drum, Physical Review Letters 97, 10.1103/PhysRevLett.97.050404 (2006).
- [7] H. Casini and M. Huerta, Universal terms for the entanglement entropy in 2 + 1 dimensions, Nuclear Physics B **764**, 10.1016/j.nuclphysb.2006.12.012 (2007).
- [8] Y. Li, X. Chen, and M. P. Fisher, Measurement-driven entanglement transition in hybrid quantum circuits, Physical Review B 100, 10.1103/PhysRevB.100.134306 (2019).
- [9] A. Chan, R. M. Nandkishore, M. Pretko, and G. Smith, Unitary-projective entanglement dynamics, Physical Review B 99, 10.1103/PhysRevB.99.224307 (2019).
- [10] B. Skinner, J. Ruhman, and A. Nahum, Measurementinduced phase transitions in the dynamics of entanglement, Physical Review X 9, 10.1103/PhysRevX.9.031009

- (2019).
- [11] T. Faulkner, T. Hartman, M. Headrick, M. Rangamani, and B. Swingle, Snowmass white paper: Quantum information in quantum field theory and quantum gravity (2022), arXiv:2203.07117 [hep-th].
- [12] M. Headrick, Lectures on entanglement entropy in field theory and holography (2019), arXiv:1907.08126 [hep-th].
- [13] S. Aaronson and D. Gottesman, Improved simulation of stabilizer circuits, Phys. Rev. A 70, 052328 (2004).
- [14] D. Gottesman, The heisenberg representation of quantum computers, arXiv preprint quant-ph/9807006 (1998).
- [15] S. Bravyi, D. Browne, P. Calpin, E. Campbell, D. Gosset, and M. Howard, Simulation of quantum circuits by lowrank stabilizer decompositions, Quantum 3, 181 (2019).
- [16] H. Pashayan, O. Reardon-Smith, K. Korzekwa, and S. D. Bartlett, Fast estimation of outcome probabilities for quantum circuits, PRX Quantum 3, 020361 (2022).
- [17] S. F. Oliviero, L. Leone, A. Hamma, and S. Lloyd, Measuring magic on a quantum processor, npj Quantum Information 8, 148 (2022).
- [18] T. Haug and M. Kim, Scalable measures of magic resource for quantum computers, PRX Quantum 4, 010301 (2023).
- [19] Z.-W. Liu and A. Winter, Many-body quantum magic, PRX Quantum 3, 020333 (2022).
- [20] T. D. Ellison, K. Kato, Z.-W. Liu, and T. H. Hsieh, Symmetry-protected sign problem and magic in quantum phases of matter, Quantum 5, 612 (2021).
- [21] J. R. Fliss, Knots, links, and long-range magic, Journal of High Energy Physics 2021, 10.1007/JHEP04(2021)090 (2021).

- [22] L. Leone, S. F. E. Oliviero, and A. Hamma, Stabilizer rényi entropy, Phys. Rev. Lett. 128, 050402 (2022).
- [23] L. Chen, R. J. Garcia, K. Bu, and A. Jaffe, Magic of random matrix product states, Phys. Rev. B 109, 174207 (2024).
- [24] S. F. E. Oliviero, L. Leone, and A. Hamma, Magic-state resource theory for the ground state of the transversefield ising model, Phys. Rev. A 106, 042426 (2022).
- [25] T. Haug and L. Piroli, Quantifying nonstabilizerness of matrix product states, Phys. Rev. B 107, 035148 (2023).
- [26] G. Lami and M. Collura, Nonstabilizerness via perfect pauli sampling of matrix product states, Phys. Rev. Lett. 131, 180401 (2023).
- [27] P. S. Tarabunga, E. Tirrito, T. Chanda, and M. Dalmonte, Many-body magic via pauli-markov chains—from criticality to gauge theories, PRX Quantum 4, 040317 (2023).
- [28] P. S. Tarabunga, E. Tirrito, M. C. Banuls, and M. Dalmonte, Nonstabilizerness via matrix product states in the pauli basis, arXiv preprint arXiv:2401.16498 (2024).
- [29] M. B. Hastings, I. González, A. B. Kallin, and R. G. Melko, Measuring renyi entanglement entropy in quantum monte carlo simulations, Phys. Rev. Lett. 104, 157201 (2010).
- [30] D. J. Luitz, X. Plat, N. Laflorencie, and F. Alet, Improving entanglement and thermodynamic rényi entropy measurements in quantum monte carlo, Phys. Rev. B 90, 125105 (2014).
- [31] S. Inglis and R. G. Melko, Wang-landau method for calculating rényi entropies in finite-temperature quantum monte carlo simulations, Phys. Rev. E 87, 013306 (2013).
- [32] S. Humeniuk and T. Roscilde, Quantum monte carlo calculation of entanglement rényi entropies for generic quantum systems, Phys. Rev. B 86, 235116 (2012).
- [33] Y. Zhang, T. Grover, and A. Vishwanath, Entanglement entropy of critical spin liquids, Phys. Rev. Lett. 107, 067202 (2011).
- [34] M. Song, T.-T. Wang, and Z. Y. Meng, Resummation-based quantum monte carlo for entanglement entropy computation (2023), arXiv:2310.01490 [cond-mat.str-el].
- [35] J. D'Emidio and A. W. Sandvik, Entanglement entropy and deconfined criticality: emergent so(5) symmetry and proper lattice bipartition (2024), arXiv:2401.14396 [cond-mat.str-el].
- [36] J. D'Emidio, R. Orús, N. Laflorencie, and F. de Juan, Universal features of entanglement entropy in the honeycomb hubbard model, Phys. Rev. Lett. 132, 076502 (2024).
- [37] X. Zhang, G. Pan, B.-B. Chen, K. Sun, and Z. Y. Meng, Integral algorithm of exponential observables for interacting fermions in quantum monte carlo simulations, Phys. Rev. B 109, 205147 (2024).
- [38] X. Zhou, Z. Y. Meng, Y. Qi, and Y. Da Liao, Incremental swap operator for entanglement entropy: Application for exponential observables in quantum monte carlo simulation, Phys. Rev. B 109, 165106 (2024).
- [39] V. Alba, Out-of-equilibrium protocol for rényi entropies via the jarzynski equality, Phys. Rev. E 95, 062132 (2017).
- [40] J. D'Emidio, Entanglement entropy from nonequilibrium work, Phys. Rev. Lett. 124, 110602 (2020).
- [41] J. Zhao, B. B. Chen, Y. C. Wang, Z. Yan, M. Cheng, and Z. Y. Meng, Measuring rényi entanglement entropy with high efficiency and precision in quantum monte carlo

- simulations, npj Quantum Materials **7**, 10.1038/s41535-022-00476-0 (2022).
- [42] G. Pan, Y. Da Liao, W. Jiang, J. D'Emidio, Y. Qi, and Z. Y. Meng, Stable computation of entanglement entropy for two-dimensional interacting fermion systems, Phys. Rev. B 108, L081123 (2023).
- [43] F. Wegner, Inverse participation ratio in 2+ ε dimensions, Zeitschrift f
 ür Physik B Condensed Matter 36, 209 (1980).
- [44] C. Jarzynski, Nonequilibrium equality for free energy differences, Phys. Rev. Lett. 78, 2690 (1997).
- [45] K.-H. Wu, T.-C. Lu, C.-M. Chung, Y.-J. Kao, and T. Grover, Entanglement renyi negativity across a finite temperature transition: A monte carlo study, Phys. Rev. Lett. 125, 140603 (2020).
- [46] T.-C. Lu, T. H. Hsieh, and T. Grover, Detecting topological order at finite temperature using entanglement negativity, Phys. Rev. Lett. 125, 116801 (2020).
- [47] P. Calabrese, J. Cardy, and E. Tonni, Entanglement negativity in quantum field theory, Phys. Rev. Lett. 109, 130502 (2012).
- [48] P. Calabrese, J. Cardy, and E. Tonni, Entanglement negativity in extended systems: A field theoretical approach, Journal of Statistical Mechanics: Theory and Experiment 2013, P02008 (2013).
- [49] V. Alba, Entanglement negativity and conformal field theory: a monte carlo study, Journal of Statistical Mechanics: Theory and Experiment 2013, P05013 (2013).
- [50] C.-M. Chung, V. Alba, L. Bonnes, P. Chen, and A. M. Läuchli, Entanglement negativity via the replica trick: A quantum monte carlo approach, Phys. Rev. B 90, 064401 (2014).
- [51] J.-M. Stéphan, S. Furukawa, G. Misguich, and V. Pasquier, Shannon and entanglement entropies of oneand two-dimensional critical wave functions, Phys. Rev. B 80, 184421 (2009).
- [52] J.-M. Stéphan, G. Misguich, and V. Pasquier, Rényi entropy of a line in two-dimensional ising models, Phys. Rev. B 82, 125455 (2010).
- [53] M. P. Zaletel, J. H. Bardarson, and J. E. Moore, Logarithmic terms in entanglement entropies of 2d quantum critical points and shannon entropies of spin chains, Phys. Rev. Lett. 107, 020402 (2011).
- [54] J.-M. Stephan, Shannon and rényi mutual information in quantum critical spin chains, Phys. Rev. B 90, 045424 (2014).
- [55] A. W. Sandvik, Computational Studies of Quantum Spin Systems, AIP Conf. Proc. 1297, 135 (2010), arXiv:1101.3281 [cond-mat.str-el].
- [56] A. W. Sandvik, Stochastic series expansion method for quantum ising models with arbitrary interactions, Phys. Rev. E 68, 056701 (2003).
- [57] R. G. Melko and A. W. Sandvik, Stochastic series expansion algorithm for the $s=1/2\ xy$ model with four-site ring exchange, Phys. Rev. E **72**, 026702 (2005).
- [58] R. H. Swendsen and J.-S. Wang, Nonuniversal critical dynamics in monte carlo simulations, Phys. Rev. Lett. 58, 86 (1987).
- [59] S. Hesselmann and S. Wessel, Thermal ising transitions in the vicinity of two-dimensional quantum critical points, Phys. Rev. B 93, 155157 (2016).
- [60] T. Senthil, A. Vishwanath, L. Balents, S. Sachdev, and M. P. Fisher, Deconfined quantum critical points, Science 303, 1490 (2004).

- [61] M. Levin and T. Senthil, Deconfined quantum criticality and néel order via dimer disorder, Phys. Rev. B 70, 220403 (2004).
- [62] T. Senthil, L. Balents, S. Sachdev, A. Vishwanath, and M. P. A. Fisher, Quantum criticality beyond the landauginzburg-wilson paradigm, Phys. Rev. B 70, 144407 (2004).
- [63] C. Wang, A. Nahum, M. A. Metlitski, C. Xu, and T. Senthil, Deconfined quantum critical points: Symmetries and dualities, Phys. Rev. X 7, 031051 (2017).
- [64] Y. Q. Qin, Y.-Y. He, Y.-Z. You, Z.-Y. Lu, A. Sen, A. W. Sandvik, C. Xu, and Z. Y. Meng, Duality between the deconfined quantum-critical point and the bosonic topological transition, Phys. Rev. X 7, 031052 (2017).
- [65] A. Bulgarelli and M. Panero, Entanglement entropy from non-equilibrium monte carlo simulations, Journal of High Energy Physics 2023, 1 (2023).
- [66] A. Bulgarelli and M. Panero, Duality transformations and the entanglement entropy of gauge theories (2024), arXiv:2404.01987 [quant-ph].
- [67] M. A. Nielsen and I. L. Chuang, Quantum computation and quantum information, Vol. 2 (Cambridge university press Cambridge, 2001).

Appendix A: Non-equilibrium QMC Algorithm

In this section, we provides some details and remarks on the non-equilibrium QMC algorithm.

Note that we have transformed the summation over exponentially many Pauli strings into a concise partition function. This transformation is transparent from the following identities:

$$\mathcal{Z}_{[N]} = \sum_{\sigma \in \mathcal{P}_N} \frac{1}{2^N} \operatorname{Tr}[e^{-\beta \hat{H}} \sigma]^{2n}
= \operatorname{Tr} \left[\left(e^{-\beta \hat{H}/2} \right)^{\otimes 2n} \left(\frac{1}{2^N} \sum_{\sigma \in \mathcal{P}_N} \sigma^{\otimes 2n} \right) \left(e^{-\beta \hat{H}/2} \right)^{\otimes 2n} \right]
= \operatorname{Tr} \left[\left(e^{-\beta \hat{H}/2} \right)^{\otimes 2n} T([N]) \left(e^{-\beta \hat{H}/2} \right)^{\otimes 2n} \right]$$
(A1)

Essentially, the summation over the exponential number of terms is greatly simplified by summing over each site individually first.

For the connection tensor, when n=2, only 16 out of the 256 elements of \mathcal{T} are non-zero (and equal to 2), such that the sampling space is well constrained and the sign problem will not occur from the presence of \mathcal{T} .

Although we have expressed the partition function with a concise tensor-network representation, as shown in Fig. 1 for \mathcal{Z}_B , such a tensor network cannot be directly contracted in an efficient way for large system size due to the presence of high-rank tensor $e^{-\beta \hat{H}/2}$.

However, one can always view this tensor network contraction as a sum over terms which can then be sampled by Monte Carlo. A naive approach to this sampling is to sample terms from $\mathcal{Z}_{\varnothing}$ and then count how many of

these terms appear in \mathcal{Z}_N [29, 33]. This can be done in the standard QMC fashion where one samples operator lists for $e^{-\beta \hat{H}/2}$ [55–57]. Unfortunately, for the natural case where the SRE grows linearly with system size, the ratio $\mathcal{Z}_{[N]}/\mathcal{Z}_\varnothing$ will get exponentially small, and one will only exponentially rarely see a term which simultaneously belongs to $\mathcal{Z}_{[N]}$ and \mathcal{Z}_\varnothing resulting in an exponential computational cost [29, 33]. This is the exponential observable problem encountered in the ERE computation and it has been solved recently by sampling reweighted observable with polynomial complexity [34–38, 40–42].

The basic implementation of the non-equilibrium QMC algorithm for finite-T systems is as follows (also see Fig. 5):

- 1. Initial thermalization: perform QMC simulation on $\operatorname{Tr} e^{-\beta \hat{H}}$;
- 2. Main walker thermalization: collect 2n configurations from Step (1) to form the initial configuration for $\mathcal{Z}(\lambda(t_i))$, update the configuration by QMC simulation on $\mathcal{Z}(\lambda(t_i))$;
- 3. Side walker non-equilibrium process: Collect one configuration from Step (2) as the start;
 - (a) Connection topology update: sweep through all the lattice sites, choose to connect (P_c) or disconnect (P_d) each spin from the replicas based on the probability:

$$P_{\rm c} = \min\left\{\frac{\lambda}{1-\lambda}, 1\right\}, \quad P_{\rm d} = \min\left\{\frac{1-\lambda}{\lambda}, 1\right\} \quad (A2)$$

if the spin states from all the replicas have correspond to the non-zero entries of the connection tensor \mathcal{T} .

- (b) Configuration update: perform QMC update on the connected replicas;
- (c) λ increment and observable: increase λ by a small amount $\lambda_{i+1} \leftarrow \lambda_i + \Delta \lambda$. Record the change of $\ln g(\lambda, N_B)$ at this *i*th step: $\Delta \ln g(\lambda_i) = \ln g(\lambda_{i+1}, N_B(\lambda_i)) \ln g(\lambda_i, N_B(\lambda_i))$.

Repeat the Step (3a)-(3c) until $\lambda = \lambda(t_f)$. The overall work done in this path is given by $W = -\sum_i \Delta \ln g(\lambda_i)$.

4. Repeat Step (3) to collect a sample set of W. Estimate SRE using Eqn. (8).

Moreover, we note two parallelization strategies to speed up this algorithm: (1) Divide the evolution of λ into K smaller intervals: $[0,1] = [0,1/K] \cup [1/K,2/K] \cup \cdots \cup [1-1/K,1]$; Apply the above algorithm to each interval independently; Then the original SRE is given by the sum from these smaller intervals [41]. (2) As each side walker from Step (3) evolves independently, one can distribute each of them to different processors and only collect the observable W from them at the end of the evolution.

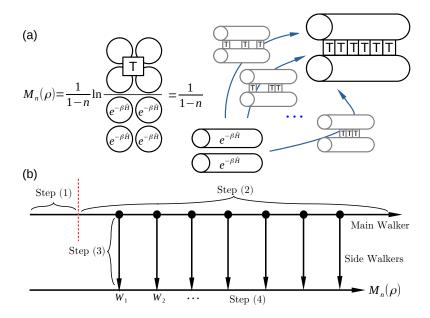


FIG. 5: Illustration of the non-equilibrium QMC algorithm. (a) SRE is viewed as the ratio between two partition functions in the partition function space, and the QMC algorithm essentially sample the paths between these two partition functions. (b) Diagram for the implementation steps of the algorithm.

Appendix B: Implementation of SSE on Ising Model - Finite Temperature

In this section, we describe how to apply our algorithm for computing the SRE using the SSE algorithm as the QMC on the transverse field Ising Model. [55–58].

The configuration space for SSE consists of an initial product state for the N spins and an operator list selected from

$$H_{0,0} = 1;$$
 $H_{k,0} = hX_k;$ $H_{k,k} = hI_k;$ $H_{k,j} = |J| + JZ_kZ_j;$ $k, j > 0$ and $k \neq j.$ (B1)

Because of the presence of the connection tensor \mathcal{T} in our algorithm, the initial product state is the spin configuration at the location of \mathcal{T} - i.e. fixing i, j, k, l, i', j', k', l'.

There are two stages of configuration updates within SSE: diagonal update and off-diagonal update. The diagonal update here is the identical to the standard one [55]. For the off-diagonal update, we use the cluster updating scheme, where we group the legs from all the operators into clusters, each of them containing the whole two-spin operators but ending at single-spin operators. After all clusters are formed, we choose to flip each cluster with 1/2 probability following the Swendsen-Wang scheme [58].

When a cluster reaches one of the 2n legs from \mathcal{T} , we use the multi-branch clustering to continue growing the cluster out of \mathcal{T} [57]. More specifically, the cluster will branch out from the n-1 legs of \mathcal{T} on the same side as the reached leg, so that the cluster enters into other replicas. This ensures that after the update, the spin configuration still corresponds to a non-zero entry of \mathcal{T} .

Appendix C: Implementation of SSE on Ising Model - Zero Temperature

To obtain the zero-temperature or the ground state SRE on the Ising model, we use projector QMC with the product state $|00\cdots0\rangle$ as the initial trial state $|\phi\rangle$ and an operator list with long enough length m. Different from the finite-T algorithm, here there are open boundary conditions on the imaginary axis, that is, the cluster growth also ends at the boundary. In the zero temperature situation, we fix the initial product state of $|00...0\rangle$ at a,b,c,d and a',b',c',d'. Note that this gives the SRE of the ground state which has overlap with the $|00...0\rangle$ sector.

We could also choose the equal superposition of all product states, i.e., $|\phi\rangle=\frac{1}{2^{N/2}}\sum_{z\in\{0,1\}^N}|z\rangle$ as the trial state, which in fact converges to the ground state SRE value faster, as indicated from Fig. 6 for the case of imaginary-time evolved MPS. However, within SSE, it will not directly give the SRE for pure states.

To illustrate this point, let us consider a simple example. At h=0, after initial thermalization, the initial product states are $|00\cdots0\rangle$ or $|11\cdots1\rangle$ with equal probabilities, and the operators that flip the spins $(H_{k,0})$ will not show up in the operator lists. Consequently, SSE only gives the configurations corresponding to the mixed states $\rho=(|00\cdots0\rangle\langle 00\cdots0|+|11\cdots1\rangle\langle 11\cdots1|)/2$, which gives $M_2(\rho)=\ln 2$, while either $|00\cdots0\rangle$ or $|11\cdots1\rangle$ gives $M_2(\rho)=0$ as pure states. Because of the ground degeneracy, for a pure state $|g\rangle=\alpha|00\cdots0\rangle+\beta|11\cdots1\rangle$, SRE varies with choice of coefficients α and β . To resolve these issues, we fix the initial product state

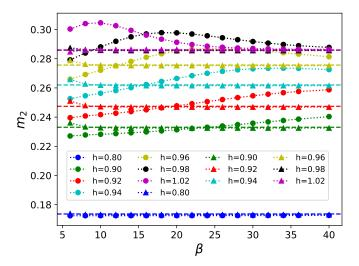


FIG. 6: Ground state 2nd SRE density on 1D N=20 Ising model (PBC, J=1). Here the data are obtained from exact contractions of MPS, see Suppl. Sec.V. The ways to obtain MPS are different: the horizontal dashed lines come from DMRG; circles come from imaginary time evolution starting from $|00\cdots0\rangle$; triangles come from imaginary time evolution starting from $\frac{1}{2N/2}\sum_{z\in\{0,1\}^N}|z\rangle$.

as $|00\cdots 0\rangle$, giving an unambiguous evaluation of SRE. Note that the above discussions also applies to the case of $h\ll 1$.

For ground state SRE, one needs to use sufficiently large length of operator list m to ensure the convergence towards the exact ground state SRE. In Fig. 7(a), we show the SRE density at the chosen $m \in \{9600/10000, 12800, 16000\}$, where we observe that the SRE are well converged, despite that for some of them (e.g., N=400 at h=3.10 and h=3.30), the SRE decrease slightly from m=10000 to m=16000.

In Fig. 7(b), we show the SRE density versus h, and observe that SRE densities intersect at different h at larger system size from that at smaller system size. In Fig. 7(c), we directly compare our results with those from Ref. [27] which are in good agreement except for at h = 2.9 at large L.

Appendix D: Connection of Lattice Spins at the End of Non-equilibrium Process

In the main text, we note that at the end of each side walker for the non-equilibrium process, all the lattice sites will be connected, falling into the configuration space of \mathcal{Z}_1 . Here we provide an argument that we anticipate that this will happen generically.

At a given site, the spins of the 2n replicas are connectable if the spin configuration at that site corresponds to a non-zero entry of \mathcal{T} . We set q as the probability for

this kind of spin configurations to show up during the QMC update. For convenience, we also set $p = \frac{1}{\lambda} - 1$, and note that $p \to 0$ as $\lambda \to 1^-$, and q should stay finite for $\forall \lambda \in [0,1]$.

Considering a single site k, there will be the following four events happening when updating the connection topology at $\lambda > 1/2$:

- 1. With probability $P_C(\lambda)$, site k is initially connected,
 - (a) site k will stay connected with probability 1 p;
 - (b) site k will be disconnected with probability p.
- 2. With probability $P_D(\lambda)$, site k is initially disconnected,
 - (a) site k will be connected with probability q;
 - (b) site k will stay disconnected with probability 1 q.

This gives the transition equation as

$$\begin{bmatrix}
P_C(\lambda_{i+1}) \\
P_D(\lambda_{i+1})
\end{bmatrix} = \begin{bmatrix}
1 - p & q \\
p & 1 - q
\end{bmatrix} \begin{bmatrix}
P_C(\lambda_i) \\
P_D(\lambda_i)
\end{bmatrix}$$
(D1)

By diagonalizing the transition matrix, which gives eigenvalues 1 and 1-p-q, we will have the (dis)connection probability at $\lambda \to 1$ (after many times of multiplication of the transition matrix) approximately as

$$\begin{bmatrix}
P_C(\lambda) \\
P_D(\lambda)
\end{bmatrix} \approx \frac{qP_C(\lambda_0) + pP_D(\lambda_0)}{q^2 + p^2} \begin{bmatrix} q \\ p \end{bmatrix}$$
(D2)

where we have assumed that p and q are independent (or at least weakly dependent) of λ after a threshold λ_0 . Since $P_C(\lambda)/P_D(\lambda) \approx q/p \to \infty$ as $\lambda \to 1$, we conclude that site k will be connected at the end of the non-equilibrium process.

In our implementation, we fix the increment of λ to be $\Delta\lambda=10^{-4}\sim10^{-3}$. We observe a small number of paths end with one spin site unconnected. In this case, we will abandon this path, as these paths will give ill-defined work involving $\ln 0$. It was showed that a protocol with finer $\Delta\lambda$ near the end points $\lambda=0$ or $\lambda=1$ helps reducing the error bars in equilibrium measurements [35]. We expect that such a protocol will help reducing the rate of paths with unconnected sites at the end of evolution.

Appendix E: Matrix Product State Based Methods

In the main text, we compare the results from the QMC algorithm to those from MPS-based algorithms. Here we will briefly explain the MPS-based algorithms constructed for the benchmark of the QMC algorithm.

Exact Tensor Network Contraction For 1D systems, where MPS can approximate the ground state of the Ising

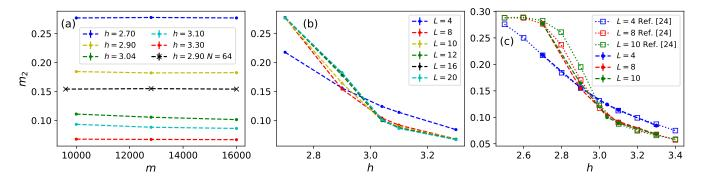


FIG. 7: (a) Convergence of 2nd SRE density on ground state of 2D transverse field Ising model (PBC, J=1, N=400 with dot markers, N=64 with cross markers), w.r.t. the length of operator list m. (b) 2nd SRE density on ground state of 2D transverse field Ising model (PBC, J=1) versus the strength of field h. (c) Comparison between the QMC data (dot markers) and the data from Ref. [27] (square markers).

model with relatively small bond dimensions, we can perform the exact tensor network contraction to compute SRE [25]. Here DMRG is used to produce the ground state MPS, and then 4n-replica of it are used together with the connection tensor \mathcal{T} to perform the contraction over the spin bonds and virtual bonds site by site. Note that this method has a memory cost $O(\chi^{4n})$, limiting the allowed bond dimension $\chi \leq 12$. Henceforth we only use it to generate data for 1D ground states.

Pauli String Sampling from Matrix Product State In 2D systems, we need larger bond dimension to represent the states. Here we use DMRG to obtain MPS for the ground state of the 2D Ising model. Then we use this MPS to sample the Pauli strings autoregressively for the evaluation of SRE [26]. Note that during sampling, the tensors from unsampled sites need to contract with \mathcal{T} instead of directly contracting the spin indices.

Pauli String Sampling from Matrix Product Density Operator At finite-T, we use MPDO to represent the finite-T state, which is obtained with imaginary time evolution on the maximally mixed states (infinite-T state). The Pauli string samples are again sampled autoregressively from the MPDO [28]. Again, during sampling, the tensors from unsampled sites need to contract with T.

Appendix F: Derivation for Eqn. (13)

In this section, we show the derivation for Eqn. (13), which implies that the time complexity for ground state SRE of non-degenerate systems is polynomial in the system size

Suppose that the state after projector QMC is given by

$$|\phi\rangle = \frac{1}{\sqrt{c_g^2 + c_e^2}} \left(c_g |g\rangle + c_e |e\rangle \right)$$
 (F1)

where $|g\rangle$ is the ground state, and $|e\rangle$ is the excited state (or the superposition of excited states, as long as $\langle e|e\rangle$ =

1, $\langle g|e\rangle=0$). Without loss of generality, assume $|\phi\rangle$ is defined with real numbers. Denote the energies as $E_g=\langle g|\hat{H}|g\rangle,\ E_e=\langle e|\hat{H}|e\rangle,\ \Delta_g=E_e-E_g$. In other words, the state $|\phi\rangle$ has some error away from the ground state, and next we will show how this error affects the calculation of SRE. From the main text, we have

$$e^{(1-n)M_n(|\phi\rangle\langle\phi|)} = \langle\phi|^{\otimes 2n} \frac{1}{2^N} \sum_{\sigma} \sigma^{\otimes 2n} |\phi\rangle^{\otimes 2n}$$
$$= \langle\phi|^{\otimes 2n} T([N]) |\phi\rangle^{\otimes 2n}$$
(F2)

By replacing $|\phi\rangle^{\otimes 2n}$ with Eqn. (F1), we will obtain a polynomial expansion of Eqn. (F2) in terms of $\langle g|^{\otimes n_l}\langle e|^{\otimes (2n-n_l)}T([N])|g\rangle^{\otimes n_r}|e\rangle^{\otimes (2n-n_r)}$. However, we conjecture that all these terms are small compared to $\langle g|^{\otimes 2n}T([N])|g\rangle^{\otimes 2n}$ and $\langle e|^{\otimes 2n}T([N])|e\rangle^{\otimes 2n}$. We heuristically examined this conjecture using exact diagonalization on small 1D Ising model. Henceforth, we end up with a simplified version of Eqn. (F2)

$$e^{(1-n)M_n(|\phi\rangle\langle\phi|)} = \frac{c_g^{4n}}{(c_g^2 + c_e^2)^{2n}} \langle g|^{\otimes 2n} T([N])|g\rangle^{\otimes 2n} + \frac{c_e^{4n}}{(c_g^2 + c_e^2)^{2n}} \langle e|^{\otimes 2n} T([N])|e\rangle^{\otimes 2n}$$
(F3)

For convenience, let us denote the relevant quantities as $S_{gg} = \langle g|^{\otimes 2n}T([N])|g\rangle^{\otimes 2n}, \ S_{ee} = \langle e|^{\otimes 2n}T([N])|e\rangle^{\otimes 2n}, \ r = c_e/c_g.$ If $r \ll 1$, we can further ignore the second term in Eqn. (F3) and obtain the bias error as

$$\delta = \frac{\ln\left(1 - 2nr^2\right)}{1 - n} \tag{F4}$$

Eqn. (F4) indicates that the bias error is always positive for sufficiently small r. In other words, the estimate from projector QMC will provide an upper bound for the exact ground state SRE $M_n(g)$; as we increase the precision of projector QMC (e.g., the length of the operator

list in SSE), the estimated SRE $M_n(|\phi\rangle\langle\phi|)$ will decrease towards $M_n(g)$, which is consistent with our observation in the numerical experiments (see Fig.7(a)).

Subsequently we have the relative bias error as

$$\delta_r \equiv \frac{|M_n(|\phi\rangle\langle\phi|) - M_n(g)|}{|M_n(g)|} = \frac{|\ln(1 - 2nr^2)|}{|(1 - n)M_n(g)|}$$
 (F5)

Note that in projector QMC, we have the approximation for r as

$$r \simeq r_0 \left(\frac{E_g + \Delta_g}{E_g}\right)^m \tag{F6}$$

such that we get

$$m \gtrsim \frac{\ln\left(\frac{1 - e^{(1-n)\delta_r M_n(g)}}{2nr_0^2}\right)}{2\ln\left(1 + \frac{\Delta_g}{E_g}\right)}$$
 (F7)

At last, assuming $\delta_r \cdot M_n(g) \ll 1$ and $\Delta/|E_g| \ll 1$, we approximate the above result as

$$m \gtrsim \frac{|E_g|}{2\Delta_g} \ln\left(\frac{2nr_0^2}{(n-1)\delta_r \cdot M_n(g)}\right)$$
 (F8)

Appendix G: Statistical Properties of the Non-equilibrium QMC Algorithm

In the main text, we have seen that the relative error on the SRE scales polynomially with system size. In this section, we will explore this scaling in various ways.

We begin by assuming that the sampled data ($\{W\}$) collected from the non-equilibrium QMC is described as

$$W = \overline{W} + \delta, \quad \delta \sim f(\delta)$$
 (G1)

where $f(\delta)=\frac{1}{\sqrt{2\pi\sigma^2}}e^{-\delta^2/2\sigma^2}$ with variance σ^2 . This assumption is consistent with the empirical distribution seen in Fig. 8. We now will estimate from this the relative variance of the observable e^{-W} . We note that

$$\mu \equiv \overline{e^{-W}} = e^{-\overline{W}} \int d\delta e^{-\delta} f(\delta) = e^{-\overline{W}} e^{\sigma^2/2}$$
 (G2)

which subsequently gives the expectation of SRE as $M_n(\rho) = \frac{1}{1-n} \left(-\overline{W} + \sigma^2/2 \right) < -\frac{1}{1-n} \overline{W}$. This is consistent with thermodynamic laws, as during this irreversible non-equilibrium process, some of the work will be dissipated into the environment, due to the increase of entropy, while the rest of the work contributes to the increase of free energy [44]. Next, we obtain the variance for e^{-W} as below:

$$\overline{e^{-2W}} = e^{-2\overline{W}} \int d\delta e^{-2\delta} f(\delta) = e^{-2\overline{W}} e^{2\sigma^2}$$
 (G3)

$$\tau^{2} \equiv \overline{\left(e^{-W} - \overline{e^{-W}}\right)^{2}} = e^{-2\overline{W}}e^{\sigma^{2}}\left(e^{\sigma^{2}} - 1\right) \qquad (G4)$$

giving the relative standard deviation as $(\exp(\sigma^2) - 1)^{1/2}$, which determines the cost for computing the free energy to a fixed error. We note that similar reasoning on the variance has also appeared in Ref. [38].

From here, we will work out the variance of W - i.e. σ^2 To do this, we turn to the numerical fitting for τ^2 , which is given by Fig. 9:

$$e^{\sigma^2} - 1 = \alpha_c N^\alpha \tag{G5}$$

Now we determine the constant factor α_c by fitting the SNR in Fig. 9. We have that

$$\sigma^2 = \ln\left(\alpha_c N^\alpha + 1\right) \tag{G6}$$

from which we expect that $\sigma^2 \propto \ln N$ in the limit $N \to \infty$. We numerically verify Eqn. (G6) in Fig. 10, where we compare the variance σ^2 directly from the sample set of W with the scaling behavior using the fitting parameters from the SNR of $\{e^W\}$. We observe that except at h=2.70 (ferromagnetic phase), other comparisons agree well with our analysis towards Eqn. (G6). We suspect the disagreement in that case results from the deviation of the distribution of W from our assumption of a Gaussian distribution on W (see Fig. 8(a)).

Furthermore, we can obtain the scaling of the mean of W - i.e. ω - w.r.t. N. In Fig. 11(a,b), we add the SNR for the sample set of W, from which we fit the scaling as

$$\frac{\omega^2}{\sigma^2} \propto N^{\gamma} \tag{G7}$$

where $\gamma \simeq 0.80$ for both T = 0 and T > 0. Therefore, combined with Eqn. (G6), we will have

$$\omega^2 \propto N^{\gamma} \ln \left(\alpha_c N^{\alpha} + 1 \right) \tag{G8}$$

and $\omega^2 \propto N^{\gamma} \ln N$ in the limit $N \to \infty$. Eqn. (G8) are examined numerically in Fig. 11(c,d), where we compare ω^2 directly from the sample set of W and the scaling with fitting parameters from SNR on W and e^{-W} .

Appendix H: A Unifying Framework for Exponential Observable Calculation

In this section, we show how our tensor network perspective applies directly to various other observables reproducing the known algorithm for using non-equilibrium QMC for the entanglement Rényi entropy (ERE) and generating a related algorithm for the entanglement Rényi negativity (ERN) and the Shannon Rényi negativity (or participation Rényi entropy, PRE). This view is related to the general approach of Ref. [37] for exponential observables, i.e., $\ln \langle e^{\hat{X}} \rangle$ with an extensive operator \hat{X} , but instead uses the language of tensor networks and applies non-equilibrium QMC to contract them.

Here we focus on the examples of ERE, ERN and PRE, which have played critical roles in characterizing

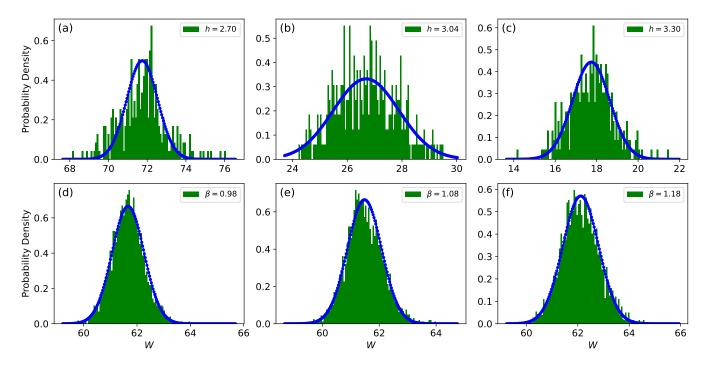


FIG. 8: Empirical probability distribution (green bars) of the measured work $\{W\}$ for (a)-(c) T=0 2nd SRE, (d)-(f) T>0 2nd SRE on 16×16 Ising model (PBC, J=1), with Gaussian distribution (blue lines) as fitting curves.

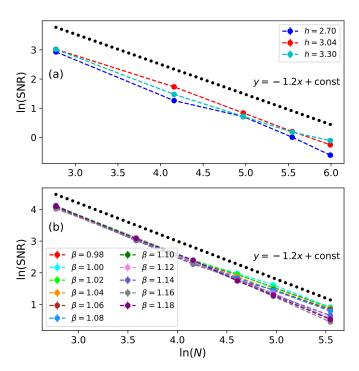


FIG. 9: Signal-to-noise ratio (SNR) versus system size N on 2D $N=L^2$ transverse-field Ising model (PBC, J=1). (a) Ground state; (b) Finite-T state at h=2.75. In both (a) and (b), straight lines $y=-1.2x+{\rm const}$ are drawn for comparisons.

the quantum correlation or localization within pure or mixed states.

The n-th ERE is defined as

$$S_n = \frac{1}{1-n} \ln \frac{\text{Tr}(\rho^n)}{(\text{Tr}\,\rho)^n} \tag{H1}$$

In general, ρ comes from the trace over a subregion from a quantum system, but here, for simplicity, we will not consider this prior process.

Now we will build up the connection to our framework by explicitly writing down the relevant tensors T(B) and \mathcal{T} for ERE. Firstly, we transform the tensor-network representation of the numerator from Eqn. (H1) into an analogous form to the one from Fig. 1, as shown in Fig. 12. From Fig. 12, we can identify the 2n-leg connection tensor \mathcal{T}_S for r replicas of ρ as

$$(\mathcal{T}_S)_{k_1, k_2, \dots, k_r}^{j_1, j_2, \dots, j_r} = \delta_{j_1, k_2} \delta_{j_2, k_3} \dots \delta_{j_{r-1}, k_r} \delta_{j_r, k_1}$$
 (H2)

where $\delta_{j,k} = 1$ for j = k and 0 otherwise. Consequently, we have

$$T_S(B) = \bigotimes_{s=1}^N \left(\mathcal{T}_S^{B_s} I_n^{1-B_s} \right) \tag{H3}$$

for the generalized partition function

$$\mathcal{Z}_B = \operatorname{Tr}\left[\left(\rho^{1/2}\right)^{\otimes n} T_S(B) \left(\rho^{1/2}\right)^{\otimes n}\right]$$
 (H4)

where $\rho^{1/2}\rho^{1/2} \equiv \rho$. Note that here the spin set B also plays the role of determining the presence of the connection tensor \mathcal{T}_S , and thus the connection topology for \mathcal{Z}_B , as done in Eqn. (5).

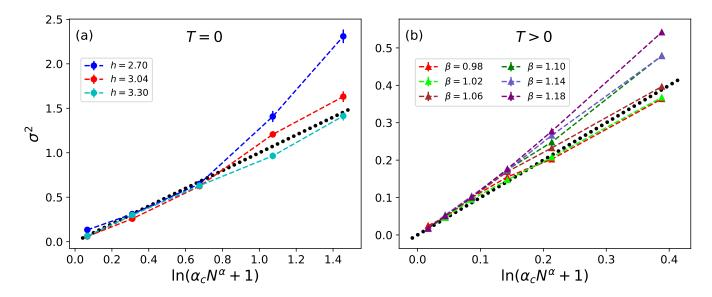


FIG. 10: Numerical examination on Eqn. G6, y-axis is the variance σ^2 directly evaluated from the sample set W, the fitting parameters α_c and α comes from the fitting on the SNR of e^{-W} (a) T=0, $\alpha \simeq 1.20$, $\alpha_c \simeq 2.48 \cdot 10^{-3}$; (b) T>0, $\alpha \simeq 1.20$, $\alpha_c \simeq 6.11 \cdot 10^{-4}$. y=x (black dotted lines) are drawn in (a) and (b) for comparisons.

We write the definition for n-th ERN as

$$G_n(A) = \frac{1}{1-n} \ln \frac{\text{Tr}\left[(\rho^{T_A})^n\right]}{\text{Tr}(\rho^n)}$$
(H5)

where ρ^{T_A} is obtained by performing the transpose on the subregion A of the density matrix ρ . Note that the denominator of ERN is identical to the numerator of ERE that we have just discussed. Next, similarly, we identify the 2n-leg connection tensor \mathcal{T}_G from Fig. 13 as

$$(\mathcal{T}_G)_{k_1,k_2,\cdots,k_r}^{j_1,j_2,\cdots,j_r} = \delta_{j_1,k_r}\delta_{j_2,k_1}\cdots\delta_{j_{r-1},k_{r-2}}\delta_{j_r,k_{r-1}} \quad (\text{H6})$$

and the 2nN-leg tensor $T_G(B)$ as

$$T_G(B) = \bigotimes_{s=1}^N \left(\mathcal{T}_G^{B_s} \mathcal{T}_S^{1-B_s} \right) \tag{H7}$$

Here we have the constraint for the spin set B as $B \subseteq A$ instead of $B \subseteq [N]$ from the SRE case.

Similarly, we define *n*-th PRE for a wave-function $|\psi\rangle$ and computational basis $\{j\}$ as

$$H_{n}(|\psi\rangle) = \frac{1}{1-n} \ln \sum_{j} (\langle \psi | j \rangle \langle j | \psi \rangle)^{n}$$

$$= \frac{1}{1-n} \ln \frac{\langle \psi |^{\otimes n} T_{H}([N]) | \psi \rangle^{\otimes n}}{\langle \psi |^{\otimes n} I^{\otimes n} | \psi \rangle^{\otimes n}}$$
(H8)

where we define the 2nN-leg tensor $T_H(B)$ as

$$T_H(B) = \bigotimes_{s=1}^N \left(\mathcal{T}_H^{B_s} I_n^{1-B_s} \right) \tag{H9}$$

and the 2n-leg tensor \mathcal{T}_H as

$$\mathcal{T}_H = (|0\rangle\langle 0|)^{\otimes n} + (|1\rangle\langle 1|)^{\otimes n} \tag{H10}$$

With these tensor forms determined, the remaining algorithm is essentially identical. Explicitly, we first thermalize the configurations for $\mathcal{Z}_{\varnothing}$ in the main random walker. Next, we take the equilibrated configurations from the main walker as the start for the side random walkers, where we gradually increase the external parameter λ from 0 to 1, and record the increments of $\Delta \ln g$ as the work W during this process. At the end, the Rényi entropy, Eqn. (H1), Eqn. (H5) or Eqn. (H8), can be estimated as $\ln \langle e^{-W} \rangle$, following the Jarzynski's equality [44].

Appendix I: SRE of Mixed States

In this work, we note that the SRE=0 states are the states generated by Clifford circuits, i.e., circuits made of Clifford gates and measurements; such a definition generalizes naturally from pure states to mixed states [13]. In this section, we will prove that the mixed states from such kind of Clifford circuits indeed have their 2nd SRE=0.

To the beginning, we define an N-qubit stabilizer pure state $|\phi\rangle$ by the set of generators $\{g_1, g_2, \ldots, g_N\}$ for its stabilizer group $S_{|\phi\rangle} = \langle g_1, g_2, \ldots, g_N \rangle$, thus we have the density matrix as

$$\rho = |\phi\rangle\langle\phi| = \frac{1}{2^N} \sum_{s \in \{0,1\}^N} \prod_{j=1}^N g_j^{s_j}$$
 (I1)

Next, by measuring part of the pure state system and disregard the measurement outcomes, we obtain a mixed state subsequently. We denote the left (measured) system part as A (\overline{A}) with qubit number N_A ($N_{\overline{A}}$). To proceed, we also rearrange the generators in such a way that the first N_g of the generators $\{g_1, g_2, \ldots, g_{N_g}\}$ only

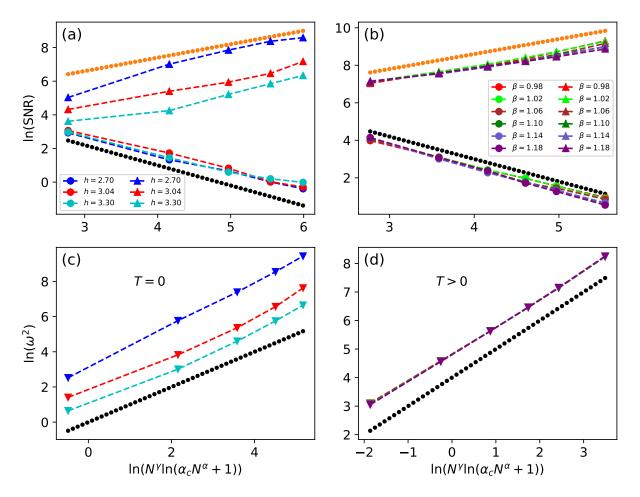


FIG. 11: Signal-to-noise ration (SNR) for $\{e^{-W}\}$ (circles) and $\{W\}$ (triangles) at (a) T=0 and (b) T>0 2D Ising model (same parameters as Fig. 8); Scaling behavior of $\{W\}$ w.r.t. system size N at (c) T=0 and (d) T>0. Straight lines (dotted lines) are drawn for comparison in (a-b) with slope $\gamma \simeq 0.80$ (orange) and in (c-d) slope=1 (black).

have identity operators on \overline{A} , while the rest have at least one non-identity operator on \overline{A} . Note that $0 \leq N_g \leq N_A$, and such rearrangements can be done by Gaussian elimination on the stabilizer tableau. Consequently, we have the density matrix for system A as

$$\rho_A = \text{Tr}_{\overline{A}} \rho = \frac{1}{2^{N_A}} \sum_{t \in \{0,1\}^{N_g}} \prod_{j=1}^{N_g} g_j^{t_j}$$
 (I2)

Observing that 2nd ERE of ρ_A is given by $S_2(\rho_A) = (N_A - N_g) \ln 2$, ρ_A is strictly a mixed state when $N_g < N_A$, but it is classically simulable with the generators $\{g_1, g_2, \ldots, g_{N_g}\}$. Note that each generator g_j has been traced over the region \overline{A} such that it is composed of N_A Pauli operators now. Finally, we will show that the 2nd SRE $M_2(\rho_A) = 0$, which is done by showing the first term of Eqn (1) is exactly equal to $S_2(\rho_A)$: for any Pauli

string σ ,

$$[\operatorname{Tr}(\rho_A \sigma)]^2 = \begin{cases} 1, & \sigma \in \langle g_1, g_2, \dots, g_{N_g} \rangle \\ 0, & \text{otherwise} \end{cases}$$
 (I3)

Henceforth,

$$-\ln \sum_{\sigma \in \mathcal{P}_{N_A}} \frac{1}{2^{N_A}} \left[\text{Tr}(\rho_A \sigma) \right]^4 = (N_A - N_g) \ln 2 = S_2(\rho_A)$$
(I4)

At last, we investigate the properties of SRE when a mixed state cannot be represented with a single stabilizer tableau but can be decomposed as a series of stabilizer states. To this end, we consider a simple example in stabilizer code space from quantum error correction (QEC) [67].

To be specific, let $\mathcal C$ be a $2^{N_A-N_g}$ -dimensional code space for N_A physical qubits, that holds $2^{N_A-N_g}$ quantum codes (mutually orthogonal stabilizer states) for N_A-N_g logical qubits. These quantum codes share

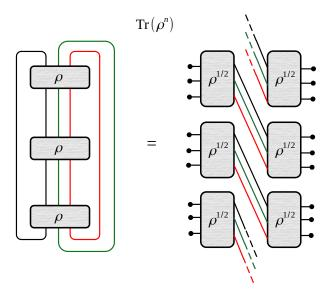


FIG. 12: Transformation of the tensor-network diagram for the numerate of ERE, i.e., $\text{Tr}(\rho^n)$ (n=3 here), into a version analogous to Fig. 1. Here we show the connections for three spin indices out of ρ , denoted with black, red, green lines, respectively.

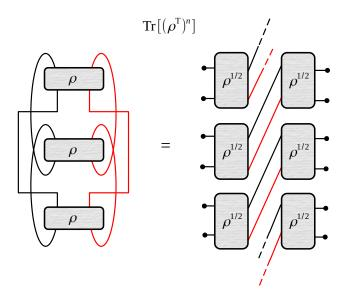


FIG. 13: Transformation of the tensor-network diagram for the numerate of ERN, i.e., $\text{Tr}\left[(\rho^{T_A})^n\right]$ (n=3 here), into a version analogous to Fig. 1. Here we only show the transpose on two spin sites, with the connections denoted by red and black lines respectively.

a common set of stabilizer generators $\langle g_1,g_2,\ldots,g_{N_g}\rangle$, and are eigenstates of the N_A-N_g logical-Z operators: $\{g_{N_g+1},g_{N_g+2},\ldots,g_{N_A}\}$ with eigenvalues $\{\pm 1\}$ (see Tab. I), so that their stabilizer tableau are completed by the addition of logical-Z operators with corresponding signs.

subspace \mathcal{C} that can be represented as

$$\rho = \sum_{k=1}^{2^{N_A - N_g}} a_k |s_k\rangle\langle s_k|, \quad \sum_k a_k = 1$$
 (I5)

Henceforth, one can consider the mixed states in this

and the Pauli coefficients will only be nonzero when the

Quantum codes	Eigenvalue for logical-Z
s_1	$1, 1, \cdots, 1$
s_2	$-1, 1, \cdots, 1$
s_3	$1,-1,\cdots,1$
• • •	• • •
$s_{2^{N_A-N_g}}$	$-1,-1,\cdots,-1$

TABLE I: Notations for the stabilizer quantum codes by the set of eigenvalues for logical-Z operators.

Pauli strings belong to the stabilizer group:

$$[\operatorname{Tr}(\rho\sigma)]^{4} = \left(\sum_{k=1}^{2^{N_{A}-N_{g}}} a_{k} \langle s_{k} | \sigma | s_{k} \rangle\right)^{4}$$

$$= \begin{cases} \left(\pm a_{1} \pm a_{2} \pm \dots \pm a_{2^{N_{A}-N_{g}}}\right)^{4}, & \sigma \in \langle g_{1}, g_{2}, \dots, g_{N_{A}} \rangle \\ 0, & \text{otherwise} \end{cases}$$
(I6)

where the \pm signs depend on the presence of logical-Z operators in σ . That is, among the nonzero Pauli coefficients, the ones without the logical-Z operators $(2^{N_g}$ such terms in total) are equal to $(a_1+a_2+\cdots+a_{2^{N_A}-N_g})^4$, while the rest (with at least one logical-Z, $2^{N_A}-2^{N_g}$ terms in total) have half of signs positive and half negative inside the parentheses. 2nd SRE=0 for the following special cases: (1) ρ is a pure stabilizer state, i.e., $a_k=1$ for a specific k, while the rest are 0; (2) ρ is an equal mixture of all the quantum codes, i.e., $a_k=\frac{1}{2^{N_A-N_g}}$ for all k's. In both cases, ρ can be represented with one stabilizer tableau.