#### To explain the muon excess phenomenon in cosmic rays based on the gluon condensation model

BINGYANG LIU,<sup>1</sup> ZHIXIANG YANG,<sup>1</sup> AND JIANHONG RUAN<sup>1</sup>

<sup>1</sup>Department of Physics, East China Normal University, 500 Dongchuan Road, Shanghai 200241, China

## ABSTRACT

Ultrahigh-energy cosmic rays are often characterized indirectly by analyzing the properties of secondary cosmic ray particles produced in the collisions with air nuclei, the particle number  $N_{\mu}$  of muon and the depth of shower maximum  $X_{\text{max}}$  after air shower cascade are mostly studied to infer the energy and mass of the incident cosmic rays. While, researches have shown that there is a significant excess comparing the observed number of muons arriving at the ground from extensive air showers (EAS) with the simulations by using the existing cosmic ray hadronic interaction model. To explain this muon excess phenomenon, a new theoretical model, the gluon condensation model (GC model), is introduced in this paper and simulated by using the AIRES engine. We asumme that the GC effect appearing mainly in the first colliding of the cascade, leads to a significant increase in the strangeness production, accordingly, the production rate of kaons is improved appearantly. The model assumes that only pions and kaons are the new prodcutions in the hadron cascades. It is found that, considering the GC effect, the value of  $n_K/n_{\pi}$  increases and more energy of the incident cosmic rays paticipate in hadron cascades, and then increase the number of mouns finally. This model provides a new theoretical possibility to explain the muon excess puzzle.

#### 1. INTRODUCTION

When high-energy cosmic rays enter the Earth's atmosphere from outer space, they interact with atmospheric nuclei (primarily nitrogen, oxygen, and argon), leading to particle cascades and the production of a series of secondary particles such as pions, kaons, and baryons. In the process of air shower cascades, the production of muons is closely related to the decay of these secondary particles, with about 90% originating from the decay of pions and kaons. Muons propagate with minimal energy loss in the atmosphere, nearly undecayed, and eventually reach the Earth's surface. Based on the highest-energy cosmic ray data observed so far, the Pierre Auger Observatory (Aab et al. 2015, 2016a,b) and Telescope Array(Aab et al. 2017) indicated a significant discrepancy in the muon number within extensive air showers (EAS) compared to the data predicted by the hadronic interaction models using in detectors like LHC (Adriani et al. 2016) and SPS (Adhikary et al. 2023a). Hadronic interaction models such as Sibyll-2.1 (Ahn et al. 2009), QGSJetII-04 (Ostapchenko 2011), and EPOS-LHC (Pierog et al. 2015) are proposed after further development and adjustment to the data. However, the observed number of muons still exceed the results simulated with these models, termed as the muon excess.

Corresponding author: JianHong Ruan jhruan@phy.ecnu.edu.cn

The number of muons  $N_{\mu}$  and depth of shower maximum  $X_{\text{max}}$  are the key parameters for studying the cosmic rays, which are sensitive to several properties of hadronic interactions. The mean  $N_{\mu}$  is mainly sensitive to the multiplicity, the energy fraction of  $\pi^0$  (which carries the proportion of the incident energy in hadronic interactions and then turns to electromagnetic interactions), and the primary mass of cosmic rays. The mean  $X_{\text{max}}$  is mainly sensitive to the cross-section, elasticity, multiplicity, and primary mass (Allen & Farrar 2013), and the measurement of  $X_{\text{max}}$  shows well agreement with the model estimates. It can be seen that only by altering the energy fraction of  $\pi^0$  which can increase  $N_{\mu}$  while without affecting the  $X_{\text{max}}$ . To address the muon excess issue, the "fireball model" proposed by Anchordoqui et al. (2017) enhances the strangeness to suppress  $\pi^0$  production. Additionally, in Anchordoqui et al. (2022), a model is proposed where swapping  $\pi$  and K particles is used to explain the muon excess, with  $f_s$ representing the swapping probability of  $\pi$  to K. The work of Baur et al. (2023) employs a simplified corecorona method to estimate the muon production when statistical hadronization is present. The core part corresponds to the normal particles produced by hadronic interactions, while the corona part corresponds to the production of "statistical" or "thermal" particles, each with its own weight summing up to 1.

The aim of this paper is to elucidate the muon excess problem in cosmic rays using the gluon condensation (GC) model. Air shower cascades are driven by collisions between ultrahigh energy primary cosmic rays

with the hadrons in atmosphere. During the collisions, the parton distribution in small x region is dominated by gluons. The evolution of gluons follows the equations of quantum chromodynamics (QCD), but in the small x region, traditional evolution equations should be modified due to the recombination among partons. The modified equation, known as the ZSR equation (Zhu & Ruan 1999; Zhu & Shen 2004), predict that gluons in hadrons may converge at a critical momentum  $k_c$  in very high energy region, which is called the gluon condensation (GC). By simulation and analysis of the gluon condensation effects in collision processes, we found that the GC effect significantly increases the production of pions and kaons, especially the production rate of  $n_K/n_{\pi}$  being much higher than that in normal collidings (Wong 1994). Simulation results based on the GC model show a substantial increase in the number of muons, the problem of muon excess may be solved.

The paper is structured as follows: In section 2 the basic principles of the gluon condensation model are introduced. Section 3 provides a detailed explanation of our work in addressing the muon excess puzzle, including the mechanism of muon production, the production of pions and kaons under different conditions of high-energy collisions, and the key parameters and data analysis of the simulation process in GC conditions. Finally, we present discussions and conclusions in section 4.

## 2. INTRODUCTION TO GLUON CONDENSATION MODEL

## 2.1. QCD dynamic evolution equation

In the infinite frame of momentum, hadrons are composed of partons, namely quarks and gluons. Partons evolve according to the evolution equations based on Quantum Chromodynamics (QCD) within the framework of the standard model. DGLAP (Dokshitzer-Gribov-Lipatov-Altarelli-Parisi) equation(Gribov & Lipatov 1972; Dokshitzer 1977; Altarelli & Parisi 1977) and BFKL (Balitsky-Fadin-Kuraev-Lipatov) equation(Fadin et al. 1975; Kuraev et al. 1976; Balitsky & Lipatov 1978) are the standard parton evolution equations. In small x region, BFKL equation is more suitable since the parton evolution in it includes the information of transverse momentum. The BFKL equation reads

$$-x\frac{\partial F(x,k_{\perp}^{2})}{\partial x} = \frac{3\alpha_{s}k_{\perp}^{2}}{\pi} \int_{k_{0}^{2}}^{\infty} \frac{dk_{\perp}^{\prime 2}}{k_{\perp}^{\prime 2}} \left\{ \frac{F(x,k_{\perp}^{\prime 2}) - F(x,k_{\perp}^{2})}{|k_{\perp}^{\prime 2} - k_{\perp}^{2}|} + \frac{F(x,k_{\perp}^{2})}{\sqrt{k_{\perp}^{4} + 4k_{\perp}^{\prime 4}}} \right\},$$
(1)

where the function  $F(x, k_{\perp}^2)$  is the unintegrated gluon distribution function. In works Zhu & Ruan (1999); Zhu & Shen (2004), W.Zhu etc., took into account the recombination effects among gluons, using the Time-Ordered Perturbative Theory (TOPT), they obtained a nonlinear dynamical evolution equation, named as the ZSR equation. The equation is

$$-x\frac{\partial F(x,k_{\perp}^{2})}{\partial x} = \frac{3\alpha_{s}k_{\perp}^{2}}{\pi} \int_{k_{0}^{2}}^{\infty} \frac{dk_{\perp}^{\prime 2}}{k_{\perp}^{\prime 2}} \left\{ \frac{F(x,k_{\perp}^{\prime 2}) - F(x,k_{\perp}^{2})}{|k_{\perp}^{\prime 2} - k_{\perp}^{2}|} + \frac{F(x,k_{\perp}^{2})}{\sqrt{k_{\perp}^{4} + 4k_{\perp}^{\prime 4}}} \right\} - \frac{81}{16} \frac{\alpha_{s}^{2}}{\pi R_{N}^{2}} \int_{k_{0}^{2}}^{\infty} \frac{dk_{\perp}^{\prime 2}}{k_{\perp}^{\prime 2}} \left\{ \frac{k_{\perp}^{2}F^{2}(x,k_{\perp}^{\prime 2}) - k_{\perp}^{\prime 2}F^{2}(x,k_{\perp}^{2})}{k_{\perp}^{\prime 2}|k_{\perp}^{\prime 2} - k_{\perp}^{2}|} + \frac{F^{2}(x,k_{\perp}^{2})}{\sqrt{k_{\perp}^{4} + 4k_{\perp}^{\prime 4}}} \right\}.$$

$$(2)$$

The last term in the equation is the additional terms which includes the gluon recombination effects. The specific nonlinear terms may couple stochastic perturbations, leading to chaotic phenomena. One criterion for the appearance of chaotic phenomena is the presence of a positive Lyapunov exponent (Wei et al. 2008; Zhu et al. 2016; Zhu & Lan 2017), indicating the system high sensitivity to small changes in initial conditions. The chaos alone cannot produce the GC solutions in the ZSR equation. The TOPT regularized nonlinear kernel plays its second important role for converting the chaotic vibration, which occurs in the evolution equation when the Bjorken variable x is less than the critical point  $x_c$ , into the strong shadowing and antishadowing effect. The GC effect results from the combined influence of chaos and antishadowing effect. Potential perturbation arises chaotic oscillations in the BFKL dynamics, generating the positive antishadowing corrections, which then convert the shadowed gluons to the gluons with the critical momentum  $(x_c, k_c)$  (Zhu et al. 2022). The gluon condensation is a natural consequence of gluons converging to the critical momentum state. The specific distribution function of gluons can be approximately represented as a delta function, as illustrated in Figure 1.

High energy collisions between hadrons can be regarded as the interactions between their internal quarks and gluons, with gluons playing dominant roles in small x region, where the ZSR equation should be used. In QCD, the yield of secondary particles in high energy proton-proton collisions are related to the number of the excited gluons participating in multiple interactions. The energy of proton-proton collisions in ultrahigh energy cosmic ray may exceed the energy threshold required to generate the gluon condensation.

### 2.2. Particle generation in GC state

To deeply understand the hadronization process in QCD, a recent research by Roberts et al. based on the Dyson-Schwinger (DS) equations showed that the effective quark mass in hadrons might be dynamically generated due to the gluon nonlinearity (Mathieu & Vento 2010; Chang et al. 2014; Roberts 2020; Rodríguez-

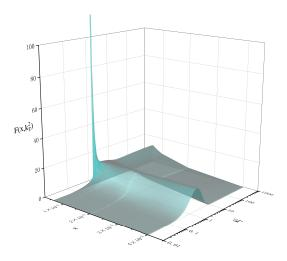


Figure 1. GC solution of the ZSR equation

Quintero et al. 2020). In this mechanism the nonperturbative gluon propagator is constructed by lots of partons (i.e., gluons and sea quarks) in the hadron infinite momentum frame. Massless quark gains a small current mass through the Higgs mechanism and then further acquires the effective mass through the nonperturbative gluon propagator. The gluon condensates, which are rich in gluons, greatly generate the number of the constituent quarks and increase the number of pions and kaons. As a limit, it is imaged that at the center-ofmass system almost all available collision energy is used to produce pions and kaons. In this paper, the gluon condensation model is exploited to calculate the number of secondary particles of proton-proton collisions in the high-energy cosmic ray. The AIRES simulation engine (Sciutto 1999), which provides full space-time particle propagation in a realistic environment, is adopted to describe the shower evolution.

The reaction process of hadronic collisions can be given by

$$p + p \to p + p + \pi + K \tag{3}$$

At the center-of-mass system, considering the relativistic invariance and energy conservation, one straightly writes

$$(2m_p^2 + 2E_pm_p)^{\frac{1}{2}} = E_{p1}^* + E_{p2}^* + n_\pi m_\pi + n_k m_k$$

$$E_p + m_p = m_p\gamma_1 + m_p\gamma_2 + n_\pi m_\pi \gamma_3 + n_k m_k \gamma_4$$
(4)

where  $E_{pi}^*$  is the energy of the leading proton at the center-of-mass system,  $\gamma_i$  is the corresponding Lorentz factor,  $n_{\pi}$  and  $n_K$  are the number of pions and kaons produced after the collision, respectively. In this work, we assume that the secondary particles resulting from the collisions between the incident protons with the proton targets, specifically including leading protons, pions, and kaons. These secondary particles ( protons, pions,

and kaons) continue to collide with protons in the atmosphere until they reach a critical energy and decay into muons. Using the inelasticity  $K \sim 0.5$  (Gaisser et al. 2016)and setting

$$E_{p1}^{*} + E_{p2}^{*} = \left(\frac{1}{K} - 1\right) \left(n_{\pi}m_{\pi} + n_{k}m_{k}\right)$$

$$m_{p}\gamma_{1} + m_{p}\gamma_{2} = \left(\frac{1}{K} - 1\right) \left(n_{\pi}m_{\pi}\gamma_{3} + n_{k}m_{k}\gamma_{4}\right).$$
(5)

Assuming that the Lorentz factors for pions and kaons are the same, then  $E_{\pi}/E_K = m_{\pi}/m_K$ . At the GeV scale, setting  $n_K = cn_{\pi}$ , one can get

$$\ln n_{\pi} = 0.5 \ln(m_p + E_p) + a' \ln n_{\pi} = \ln(cE_k + E_{\pi}) + b',$$
(6)

where

$$a' = 0.5 \ln 2m_p - \ln(cm_k + m_\pi) + \ln \frac{1}{2}$$
  

$$b' = \ln 2m_p - 2\ln(cm_k + m_\pi) + \ln \frac{1}{2}.$$
(7)

Taking Eqs.3, 4, 5 as the basis of derivation, when the primary energy of the incident proton or heavy nuclei is known, we can combine Eq.5 and Eq.6 to calculate the relationship between the number of  $\pi$ , K produced after the first collision. Then, the number and energy of pions and kaons will serve as the initial data in the AIRES simulation in the next step.

## 3. EXPLANATION OF THE MUON EXCESS PHENOMENON

### 3.1. Mechanism of muon production

Extensive air showers (EAS) develop in complex processes as combination of electromagnetic cascades and hadronic cascades. It is necessary to perform detailed numerical simulations of air showers to infer the properties of the primary cosmic rays that initiate them. Thus, Heitler presented a simple model of electromagnetic(EM) cascade development (Heitler 1984). The electromagnetic cascade involves two physical processes: the  $e^{\pm}$  pairs production by photons and the bremsstrahlung by  $e^{\pm}$ . As depicted in the top panel of Figure 2, high energy photons interact with atmospheric particles to produce  $e^{\pm}$  pairs. The  $e^{\pm}$  pairs continue to interact with nuclei during the propagation to produce bremsstrahlung, which generate photons. This cascade of photons and electrons along the shower axis is referred to as the electromagnetic cascade. Matthews generalised this concept of the Heitler model to hadronic interactions (Matthews 2005). As sketched in the bottom panel of Figure 2, the hadronic cascade in basic Heitler-Matthews model is approximated by a pure pion shower. Cosmic ray protons with an primary energy of  $E_0$  collide with nuclei in the atmosphere, producing secondary high-energy hadrons. Neutral pions, with short lifetimes, decay into photons, leading to electromagnetic cascades. Charged pions continue to interact with particles in the atmosphere, producing hadronic interactions. Through a fixed amount of slant lengths, more  $\pi^{\pm}$  and  $\pi^0$  are produced until the energy of  $\pi^{\pm}$  reach the critical energy  $E_c^{\pi^{\pm}} \sim 115 \text{GeV}$  (Thunman et al. 1996). At this point,  $\pi^{\pm}$  no longer undergo interactions, and the hadronic cascade stops. Then, all charged pions decay into muons at a 1:1 ratio. Expect pions, kaons can also decay into muons, with the critical energies  $E_c^{K^{\pm}} \sim 850 \text{GeV}, E_c^{K_L^0} \sim 210 \text{GeV}$ , and  $E_c^{K_S^0} \sim 30 \text{TeV}$  (Thunman et al. 1996). The decay processes of  $\pi$  and K are shown in Eq.8.

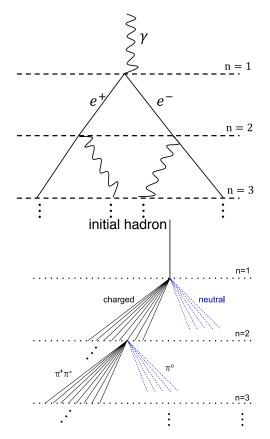


Figure 2. Electromagnetic cascade(top panel). Hadronic cascade(Ulrich et al. 2011)(bottom panel)

$$\pi^{\pm} \to \mu^{\pm} + \nu_{\mu}/\bar{\nu}_{\mu}$$

$$K^{+} \to \pi^{+}\pi^{-}, K^{+} \to \mu^{+}\nu_{\mu}$$

$$K^{0}_{S} \to \pi^{+}\pi^{-}$$

$$K^{0}_{L} \to \pi^{\pm}e^{\mp}\nu_{e}, K^{0}_{L} \to \pi^{\pm}\mu^{\mp}\nu_{\mu}.$$
(8)

Thus, the number of muons corresponds to the number of charged pions and kaons at the end of the hadronic cascade. In the basic Heitler-Matthews model, setting up in the first interaction produces a fixed number  $n_{\text{mult}}$  of pions, among which the fraction of charged pions is r = 2/3 (Albrecht et al. 2022). Thus, after undergoing  $n_c$  critical cascade interactions, the total number of charged pions  $N_{\text{ch}}$ , which is equal to the number of muons  $N_{\mu}$ , is given by  $N_{\mu} = N_{\text{ch}} = (rn_{\text{mult}})^{n_c}$ . When the energy of the charged pions equals the critical energy  $E_c$ , the cascade reaches the critical cascade generation  $n_c$ ,  $N_{\mu}$  can be caclulated as:

$$N_{\mu} = (rn_{\text{mult}})^{n_c} = (\frac{E_0}{E_c})^{\beta}, \qquad (9)$$

where  $E_0$  is the primary energy of cosmic rays, and  $\beta = \frac{\ln(rn_{\text{mult}})}{\ln n_{\text{mult}}}$ . According to the Heitler-Matthews model, each generation of particles includes  $\pi^0$  carrying one-third of the energy into the electromagnetic cascade. Taking into account the hadronic interactions and decay of kaons, as well as some other hadronic resonances, approximately 25% of the energy in each generation of particles is transferred to the electromagnetic cascade (Thunman et al. 1996). Finally, the electromagnetic cascade consumes about 90% of the primary particle energy, while the remaining 10% is carried by muons and neutrinos. This suggests a method to increase the number of muons by reducing the proportion of energy in the electromagnetic cascade and increasing the proportion in the hadronic cascade. Therefore, it is necessary to focus on reducing the production of  $\pi^0$ . Kaons (such as  $K^+$ ,  $K^-$ ,  $K^0_S$ ,  $K^0_L$ ) participate in hadronc interactions, as in Eq.8, after reaching the critical energy, their decay products include not only muons but also pions. The branching ratio of kaon decaying into  $\pi^0$  is much lower than decaying into muon, as reported in Patrignani et al. (2016). Thus, in this view, increasing the production of secondary particle kaons can increase the number of muons in the simulation after p-p collisions. Since kaons consist of a strange quark and a light quark, increasing the production of strange quarks is a key factor considered in this study.

# 3.2. Production of pions and kaons in high-energy collisions

In the earlier discussion, we analyzed the possibility of gluon condensation (GC) phenomenon occurring in ultrahigh energy collisions. In fact, it has long been speculated that a new phase of matter, known as quarkgluon plasma (QGP), might exist in systems composed of deconfined quarks and gluons at high temperatures and densities (Rafelski 2016). In high-energy collidings of two nuclei, the energy density and temperature in the central rapidity region may be high enough to potentially form quark-gluon plasma . In such condition, the ground state of matter is the quark-gluon plasma phase (QGP) rather than the hadronic phase. In ordinary nuclear matter, the content of strange quarks  $s(\bar{s})$ are much less than that of  $u\bar{u}$  and  $d\bar{d}$ . In nucleon-nucleon collisions,  $u(\bar{u})$ ,  $d(\bar{d})$  and  $s(\bar{s})$  are produced, followed by the combination of strange quarks( anti-quarks) with neighboring light anti-quarks (quarks) to form strange particles. The appearance of quark-gluon plasma leads to an increase number of strange quarks and anti-quarks. The occurrence of the GC requires a higher collision energy and we find that it leads to more strange quarks (anti-quarks) production than in the condition of QGP. Next, we will first discuss the production of strange particles in the QGP.

In the high energy collisions,  $s\bar{s}$  pairs can be produced through two processes:  $q + \bar{q} \rightarrow s + \bar{s}$  and  $g + g \rightarrow s + \bar{s}$ , where q is light quarks u or d. The scattering crosssections for these two reactions are given by Eq.10 (Glück & Reya 1978; Combridge 1979; Matsui et al. 1986) and Eq.11 (Glück & Reya 1978), respectively.

$$\sigma_{q\bar{q}}(s) = \frac{8\pi\alpha_s^2}{27s}(1+\frac{\eta}{2})\sqrt{1-\eta},$$
 (10)

$$\sigma_{gg}(s) = \frac{\pi \alpha_s^2}{3s} \left[ (1 + \eta + \frac{1}{16} \eta^2) \ln \left( \frac{1 + \sqrt{1 - \eta}}{1 - \sqrt{1 - \eta}} \right) - \left( \frac{7}{4} + \frac{31}{16} \eta \right) \sqrt{1 - \eta} \right],$$
(11)

in the two equations,  $s = (q + \bar{q})^2$  or  $s = (g + g)^2$  is the center-of-mass energy of the corresponding process.  $\eta = 4m_s^2/s$ , where  $m_s$  is the mass of the strange quark and its antiquark. The reaction will not appear if the energy  $\sqrt{s}$  is less than the threshold energy  $2m_s$ . In the QGP state, the momentum distribution functions of quarks and gluons follow the Fermi-Dirac and Bose-Einstein distributions, respectively.

$$f_q(k_1) = \frac{1}{e^{k_1 - \mu/T} + 1}$$

$$f_{\overline{q}}(k_2) = \frac{1}{e^{k_2 + \mu/T} + 1}$$

$$f_g(k) = \frac{1}{e^{k/T} - 1},$$
(12)

the four-momentum of the incident particles is denoted by  $k_i$ , and  $\mu$  is the quark chemical potential. The total yield of  $s\bar{s}$  pairs per unit space-time volume is given by:

$$A = \frac{\mathrm{d}N}{\mathrm{d}t\mathrm{d}^3x} = \frac{1}{2} \int_{4m_s^2}^{\infty} s\mathrm{d}s\sigma(s - (k_1 + k_2)^2) \\ \times \left\{ N_c^2 N_s^2 N_f \int \frac{\mathrm{d}^3 k_1 \mathrm{d}^3 k_2}{(2\pi)^6 |k_1| |k_2|} f_q(k_1) f_{\bar{q}}(k_2) \sigma_{q\bar{q}}(s) \right\} \\ + N_g^2 N_\epsilon^2 \int \frac{\mathrm{d}^3 k_1 \mathrm{d}^3 k_2}{(2\pi)^6 |k_1| |k_2|} f_g(k_1) f_g(k_2) \sigma_{gg}(s) \right\}.$$
(13)

where  $N_c = 3$  is the color number of quarks,  $N_g = 8$ is the color number of gluons,  $N_{\epsilon} = 2$  is the number of polarizations,  $N_f = 2$  is the flavor degeneracy in QGP. For the process  $q + \bar{q} \rightarrow s + \bar{s}$ , we have  $N_{q\bar{q}} = N_c^2 N_s^2 N_f = 72$ ; for the process  $g + g \rightarrow s + \bar{s}$ , we have  $N_{gg} = N_g^2 N_{\epsilon}^2 = 256$ . It can be seen that the total production rate of strangeness density is mainly dominated by gluon collisions. Many experimental collaborations, such as CERN's NA34 (Van Hecke 1991; Mazzoni et al. 1992) and BNL's E802 (Nagamiya 1992; Abbott et al. 1991; Zajc 1991), have conducted research on strangeness in high-energy heavy-ion collisions. In condition of the incident particle energy at the scale of GeV,  $n_{K^+}/n_{\pi^+}$  can reach approximately 0.24 (Wong 1994). The production of pions and kaons in condition of quark-gluon plasma reaching thermal and chemical equilibrium at T = 200 MeV,  $n_{K^+}/n_{\pi^+} \approx 0.38$ . Comparatively, with the increasing of the energy scale of the incident particles, the strangeness increase. While, it's still not rich enough to solve the problem of muon excess even in conditions of QGP.

Substituting the gluon distribution function Eq.12 in QGP state into Eq.13, one get the yield in the quarkgluon plasma state (Rafelski & Müller 1982),

$$A_{\rm QGP} = \frac{51}{3\pi^2} \alpha_s^2 m_s T^3 e^{-2m_s/T} \left(1 + \frac{51T}{14m_s} + \cdots\right). \quad (14)$$

In GC conditions, the distribution of gluons tends to be a delta function like, assuming

$$f_g(k) = C_m \delta(k - k_c) \tag{15}$$

where  $k_c = \frac{3}{2}T$  and  $C_m < 1.0$ , we take  $C_m = 0.4$  based on the QCD calculations and global fitting of gluon distributions (Gao et al. 2018). In fact, the specific value of  $C_m$  will not affect our final conclusion. Substituting Eq.15 into Eq.13, we obtain,

$$A_{\rm GC} = C_m^2 \frac{128\alpha_s^2 k_c^4}{3\pi^3} \left( \log \frac{4k_c^2}{m_s^2} - 1 \right).$$
(16)

Figure.3 shows the comparison of  $A_{\rm GC}$  and  $A_{\rm QGP}$  as functions of T. The parameters used here are  $\alpha_s = 2.2$ and  $m_s = 280$  MeV (Rafelski & Müller 1982).

It's evident that the value of  $A_{\rm GC}$  is significantly greater than  $A_{\rm QGP}$  in Figure 3.  $A_{\rm GC}/A_{\rm OGP} \approx 8.9$ . The production rates of strange quarks in both conditions are positively correlated with temperature. Although the trends of the two curves appear similar in the plot, it is noticeable that the value of  $A_{\rm GC}$  has been larger than  $A_{\rm QGP}$  at T = 300 MeV. This indicates that the production rate of strange quarks in GC condition is much richer than that in QGP condition. So, a significant enhancement in the number of kaons in the hadronization products can be expected in the gluon condensation state, which could potentially explain the muon excess phenomenon.

## 3.3. Productions of Pions and Kaons in the GC Model

In this section, we will introduce the production of pions and kaons in the gluon condensation model. In

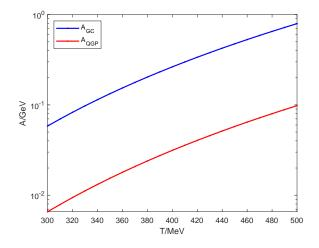


Figure 3. Comparison of the production rate of strange quark pairs per unit spacetime volume in the Gluon Condensate (GC) state and the Quark-Gluon Plasma (QGP) state.

this model, the distribution of gluons at the critical momentum  $k_c$  is shown in Eq.15. When the energy in the center of momentum system in collisions reaches the energy threshold, gluon condensation will occur. In our model, the first stage of air shower cascade, which initiated by ultrahigh-energy cosmic rays (taking  $E_0 = 10^{19}$ eV as an example), reach the energy threshold for the occurrence of gluon condensation. For simplicity, we assume that only pions and kaons are the new productions. In condition of GC state, abundant strange quarks  $(q+q \rightarrow s+\bar{s})$  are generated from the interactions between the huge number of gluons. In the subsequent hadronization processes, the number of kaons increases significantly. Kaons include  $K^+$ ,  $K^-$ ,  $K^0_L$ , and  $K^0_S$ . At the EeV energy scale, the isospin symmetry breaking in kaons can be ignored (Adhikary et al. 2023b), so the four types of kaons in this paper are assumed to be produced equally. Except for kaons, large number of pions also are produced simultaneously.

In hadron-hadron collisions, the leading particles (similar to the incident and target particles) in the fragmentation region are the fast-moving particles in the forward or backward directions, which carry a significant portion of the energy at the center-of-mass system. The degree of inelasticity of the collision is usually described by the forward light-cone variable x. For the reaction  $b + a \rightarrow c + X$ ,  $x = \frac{c_0 + c_z}{b_0 + b_z}$ , where  $c_0$  and  $b_0$  are the energies of particles c and b, and  $c_z$  and  $b_z$  are the longitudinal momenta. The measured cross-section distribution  $d\sigma/dx$  as a function of the light-cone variable x reflects the degree of energy loss in inelastic collisions. Except in the diffraction dissociation region where the light-cone  $x \sim 1$ , the distribution is nearly flat. If extrapolated to the small x region, excluding diffraction dissociation, the  $d\sigma/dx$  can be given as:

$$d\sigma/dx \approx \sigma_{\rm in}\theta(1-x)\theta(x-x_{\rm L})/(1-x_{\rm L})$$
 (17)

where  $\sigma_{in}$  is the total inelastic cross-section, and  $x_L$  is the lower limit of x. The distribution in Eq.17 indicates that after the inelastic collisions, the mean x is about 1/2, implying that about half of the initial baryons' light-cone momentum is carried away.

In this study, the theoretical framework outlined in Eq.4 to Eq.8 serves as the basis to simulate the secondary particle products resulting from showers in proton-proton collisions in various conditions. We consider three conditions seperatly, that is , the leading protons, carrying away proportions of the primary energy with 50%, 60% and 70%, which means that the total energy carried by pions and kaons are 50%, 40%, and 30% correspondingly. These simulations are compared with the traditional result derived from the SIBYLL model (Fletcher et al. 1994; Engel et al. 2017). In Figure 4, the simulated results in the GC condition for pions and kaons are shown. They illustrate the relative increases of  $N_{\mu}$  and  $X_{\rm max}$  compared to the traditional model, along with the  $n_K/n_{\pi}$ . The relative increases are quantified as  $(N_{\mu} - N_{\mu}^{\rm SIBYLL})/N_{\mu}^{\rm SIBYLL}$  and  $(X_{\rm max} - X_{\rm max}^{\rm SIBYLL})/X_{\rm max}^{\rm SIBYLL}$ . There are some typical characters of the results:

(1) The simulation results primarily based on the GC model exhibit a significant enhancement in EAS of  $N_{\mu}$ , surpassing the traditional model by more than 30%, as shown in the left part of Figure 4 . For a single figure, for example Figure 4(a), as  $n_K/n_{\pi}$  increases,  $(N_{\mu} - N_{\mu}^{\text{SIBYLL}})/N_{\mu}^{\text{SIBYLL}}$  also gradually increases, that means we can increase the muon production by increasing the  $n_K/n_{\pi}$ . On the other hand, comparing Figure 4(a), (c) and (e), we also find that the excess proportion increases with the rise in the energy fraction carried by pions and kaons. Particularly in Figure 4(a), the excess proportion can reach up to 60% within the specified range of  $n_K/n_{\pi}$ .

(2) The energy fraction carried by pions and kaons has a significant impact on the depth of shower maximum  $X_{\text{max}}$ . As shown in the right part of Figure 4, as the energy fraction decreases, the  $(X_{\text{max}} - X_{\text{max}}^{\text{SIBYLL}})/X_{\text{max}}^{\text{SIBYLL}}$ decreases. It is noteworthy that the ordinate value in Figure 4(b) is about 0.16 ~ 0.21, indicating a notable deviation between the simulated  $X_{\text{max}}$  and the experimental results under the condition where the secondary particles pions and kaons carrying about 50% of the primary energy. In Figure 4(d) and (f),  $(X_{\text{max}} - X_{\text{max}}^{\text{SIBYLL}})/X_{\text{max}}^{\text{SIBYLL}}$  is significantly decreased.

(3) Since the SIBYLL model does not indicate obvious deviation between  $X_{\text{max}}$  and the experimental data, we can conclude that the pions and kaons carring 50% of the total energy (Figure 4(b)) is not a suitable choice. In Figure 4(d) and (f), the relative deviation is within the range of 0.07 and 0.04. Considering the corresponding experimental error of  $X_{\text{max}}$ , it is acceptable to take

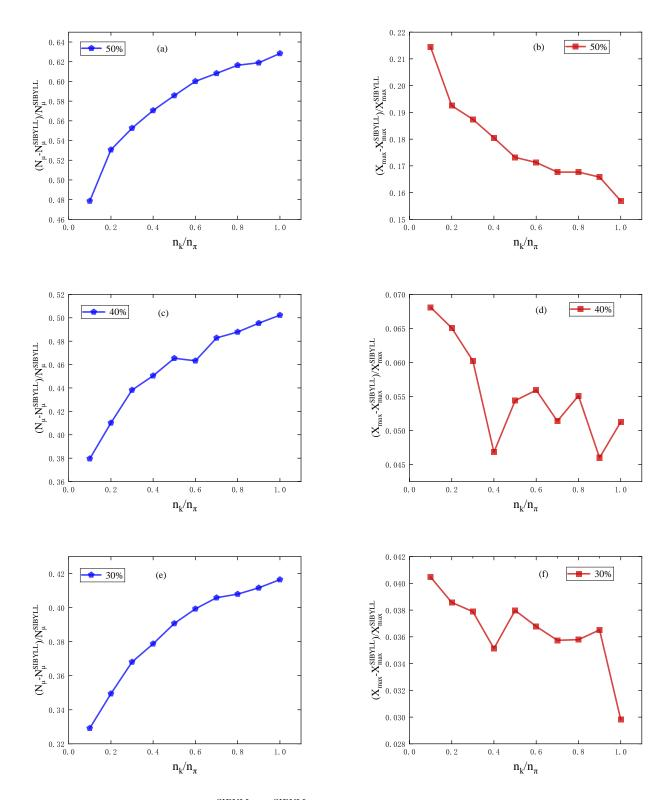
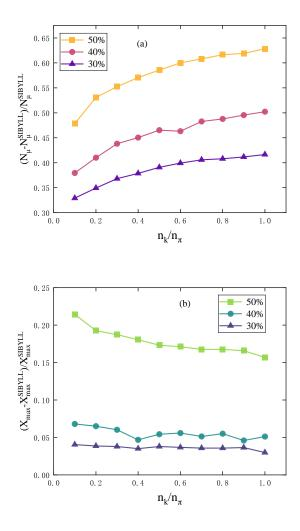


Figure 4. In the left panel,  $(N_{\mu} - N_{\mu}^{\text{SIBYLL}})/N_{\mu}^{\text{SIBYLL}}$  changing with  $n_K/n_{\pi}$  are shown, where  $n_K/n_{\pi}$  corresponding to the parameter *c* in Eq.6.  $N_{\mu}$  and  $N_{\mu}^{\text{SIBYLL}}$  are the results of our model and the hadronic model SIBYLL (Engel et al. 2017) separatly. In the right panel,  $(X_{\text{max}} - X_{\text{max}}^{\text{SIBYLL}})/X_{\text{max}}^{\text{SIBYLL}}$  are shown.  $X_{\text{max}}$  and  $X_{\text{max}}^{\text{SIBYLL}}$  are the depth of shower maximum of our model and the model SIBYLL. The parameter 50%, 40%, 30% in the figure corresponding to the energy proportion taken by pions and kaons.

the values 40% or 30% of the primary energy carried by mesons as in Figure 4(d) and (f). A better balance can be achieved between solving the problem of muon excess and maintaining the consistency with the depth of shower maximum.



**Figure 5.** (a) The relative increase in  $N_{\mu}$  with different primary energy distributions. (b) The relative increase in  $X_{\text{max}}$ .

Figure 5 merges the results of different energy ratios from Figure 4 for intuitive comparison. Drawing insights from Figure 5(a), it is evident that the occurrence of the GC effect during the collision process leads to a significant increase in the muon yield. Moreover, as the value  $n_K/n_{\pi}$  increases, the predicted muon excess becomes more pronounced. It is important to emphasize that the increase of  $N_{\mu}$  should be consistent with the experimental results of the depth of shower maximum  $X_{\text{max}}$ . Thus, by examing the results in Figure 5(b), we deduce that the energy carried by the leading protons should exceed 60% of the primary energy to provide a more comprehensive explanation for the observed muon excess phenomenon.

#### 4. DISCUSSION AND CONCLUSION

In high-energy collision experiments, the existing researches suggest that QGP may occur, but considering only the conventional QGP effect cannot solve the muon excess problem in air shower. We consider that GC may occur in extremely high energy collisions. In the GC state, the production of strange quarks will be greatly enhanced, so that the  $n_K/n_{\pi}$  can far exceed the  $n_K/n_{\pi} \approx 0.24$  in ordinary situations and  $n_K/n_{\pi} \approx 0.38$  in QGP, reaching  $n_K/n_{\pi} > 1.0$ . In figure.4 and figure.5, we simulated  $(N_{\mu} - N_{\mu}^{\text{SIBYLL}})/N_{\mu}^{\text{SIBYLL}}$  and  $(X_{\text{max}} - X_{\text{max}}^{\text{SIBYLL}})/X_{\text{max}}^{\text{SIBYLL}}$  in the  $0.1 < n_K/n_{\pi} < 1.0$  region under GC conditions and obtained reasonable results.

According to the researches in work Anchordoqui et al. (2017), when the energy of incident particle is about  $10^{19}$  eV, the measured number of muons exceeds the theoretical prediction by approximately 40%. In this study, considering only the gluon condensation effect in the proton-proton collisions, the results in figure.4 indicate a significant enhancement in  $N_{\mu}$  in air showers. For  $n_K/n_{\pi} = 0.4$ , the muon number in the GC model reaches the expected enhancement 40% when the mesons taken about  $30\% \sim 40\%$  of the incident energy. However, as pointed out by Albrecht et al. (2022), the muon excess phenomenon becomes more pronounced with the increasing primary energy. In GC model, considering that  $n_K/n_{\pi}$  will increase as the energy of incident cosmic rays increase, it will be naturally obtained.

Although we cannot determine how much energy the leading particle takes away, roughly speaking, as the energy of the incident particle increases, the proportion of the energy carried by the leading particle will increase. Therefore, in the case of GC, it is possible for the energy of the leading particle to exceed 60%. In this way, while explaining the muon excess problem, the impact on the depth of the maximum shower  $X_{\text{max}}$  is minimal, and there will be no contradiction with this experimental measurements. Our work provides a possible explanation to the muon excess problem.

## REFERENCES

Aab, A., et al. 2015, Phys. Rev. D, 91, 032003, doi: 10.1103/PhysRevD.91.032003 Aab, A., Abreu, P., Aglietta, M., et al. 2016a, Physical review letters, 117, 192001

- —. 2017, Journal of Cosmology and Astroparticle Physics, 2017, 038
- Abbott, T., Akiba, Y., Beavis, D., et al. 1991, Physical review letters, 66, 1567
- Adhikary, H., et al. 2023a, Phys. Rev. D, 107, 062004, doi: 10.1103/PhysRevD.107.062004
- —. 2023b. https://arxiv.org/abs/2312.06572
- Adriani, O., Berti, E., Bonechi, L., et al. 2016, Phys. Rev. D, 94, 032007, doi: 10.1103/PhysRevD.94.032007
- Ahn, E.-J., Engel, R., Gaisser, T. K., Lipari, P., & Stanev, T. 2009, Physical Review D, 80, 094003
- Albrecht, J., Cazon, L., Dembinski, H., et al. 2022, Astrophysics and Space Science, 367, 27
- Allen, J., & Farrar, G. 2013, arXiv preprint arXiv:1307.7131
- Altarelli, G., & Parisi, G. 1977, Nuclear Physics B, 126, 298
- Anchordoqui, L. A., Canal, C. G., Kling, F., Sciutto, S. J., & Soriano, J. F. 2022, Journal of High Energy Astrophysics, 34, 19
- Anchordoqui, L. A., Goldberg, H., & Weiler, T. J. 2017, Physical Review D, 95, 063005
- Balitsky, Y. Y., & Lipatov, L. 1978, Yad. Fiz., 28, 1597
- Baur, S., Dembinski, H., Perlin, M., et al. 2023, Physical Review D, 107, 094031
- Chang, L., Mezrag, C., Moutarde, H., et al. 2014, Physics Letters B, 737, 23
- Combridge, B. 1979, Nuclear Physics B, 151, 429
- Dokshitzer, Y. L. 1977, Zh. Eksp. Teor. Fiz, 73, 1216
- Engel, R., Riehn, F., Fedynitch, A., Gaisser, T. K., & Stanev, T. 2017, in EPJ Web of Conferences, Vol. 145, EDP Sciences, 08001
- Fadin, V. S., Kuraev, E., & Lipatov, L. 1975, Physics Letters B, 60, 50
- Fletcher, R., Gaisser, T., Lipari, P., & Stanev, T. 1994, Physical Review D, 50, 5710
- Gaisser, T. K., Engel, R., & Resconi, E. 2016, Cosmic rays and particle physics (Cambridge University Press)
- Gao, J., Harland-Lang, L., & Rojo, J. 2018, Physics Reports, 742, 1
- Glück, M., & Reya, E. 1978, Physics Letters B, 79, 453
- Gribov, V. N., & Lipatov, L. N. 1972, DEEP INELASTIC ep-SCATTERING IN A PERTURBATION THEORY., Tech. rep., Inst. of Nuclear Physics, Leningrad
- Heitler, W. 1984, The quantum theory of radiation (Courier Corporation)

- Kuraev, E. A., Lipatov, L., & Fadin, V. S. 1976, Zhurnal Ehksperimental'noj i Teoreticheskoj Fiziki, 71, 840
- Mathieu, V., & Vento, V. 2010
- Matsui, T., Svetitsky, B., & McLerran, L. D. 1986, Physical Review D, 34, 783
- Matthews, J. 2005, Astroparticle Physics, 22, 387
- Mazzoni, M., Collaboration, H., et al. 1992, Nuclear Physics A, 544, 623
- Nagamiya, S. 1992, Nuclear Physics. A, 544, 5c
- Ostapchenko, S. 2011, Physical Review D, 83, 014018
- Patrignani, C., Agashe, K., Aielli, G., et al. 2016
- Pierog, T., Karpenko, I., Katzy, J. M., Yatsenko, E., & Werner, K. 2015, Physical Review C, 92, 034906
- Rafelski, J. 2016, Melting hadrons, boiling quarks: from Hagedorn temperature to ultra-relativistic heavy-ion collisions at CERN: with a tribute to Rolf Hagedorn (Springer Nature)
- Rafelski, J., & Müller, B. 1982, Physical Review Letters, 48, 1066
- Roberts, C. D. 2020in , IOP Publishing, 012194
- Rodríguez-Quintero, J., Chang, L., Raya, K., & Roberts, C. D. 2020in , IOP Publishing, 012177
- Sciutto, S. 1999, arXiv preprint astro-ph/9911331
- Thunman, M., Ingelman, G., & Gondolo, P. 1996, Astroparticle Physics, 5, 309
- Ulrich, R., Engel, R., & Unger, M. 2011, Physical Review D, 83, 054026
- Van Hecke, H. 1991, Nucl. Phys. A, 525, 227
- Wei, Z., Zhen-Qi, S., & Jian-Hong, R. 2008, Chinese Physics Letters, 25, 3605
- Wong, C.-Y. 1994, Introduction to high-energy heavy-ion collisions (World Scientific)
- Zajc, W. 1991, Recent results from E802 and E859, Tech. rep., Brookhaven National Lab., Upton, NY (United States)
- Zhu, W., Chen, Q., Cui, Z., & Ruan, J. 2022, Nuclear Physics B, 984, 115961
- Zhu, W., & Lan, J. 2017, Nuclear Physics B, 916, 647
- Zhu, W., & Ruan, J. 1999, Nuclear Physics B, 559, 378
- Zhu, W., & Shen, Z. 2004, arXiv preprint hep-ph/0406213
- Zhu, W., Shen, Z., & Ruan, J. 2016, Nuclear Physics B, 911, 1