Numerical simulation of common envelope stage in close binary systems: comparison between Newtonian and modified gravity

A.V. Astashenok⁺, A.S. Baigashov, A.S. Tepliakov, K.P. Gusev, E.R. Shamardina

Immanuel Kant Baltic Federal University, Department of Physics, Technology and IT, 236041 Kaliningrad, Nevskogo str. 14, Russia

E-mail: +artyom.art@gmail.com

Abstract. We consider the important stage in evolution of close binary system namely common envelope phase in framework of various models of modified gravity. The comparison of results between calculations in Newtonian gravity and modified gravity allows to estimate possible observational imprints of modified gravity. Although declination from Newtonian gravity should be negligible we can propose that due to the long times some new effects can appear. We use the moving-mesh code AREPO for numerical simulation of binary system consisting of $\sim M_{\odot}$ white dwarf and a red giant with mass $\sim 2M_{\odot}$. For implementing modified gravity into AREPO code we apply the method of (pseudo)potential, assuming that modified gravity can be described by small corrections to usual Newtonian gravitational potential. As in Newtonian case initial orbit has to shrink due to the energy transfer to the envelope of a giant. We investigated evolution of common envelope in a case of simple model of modified gravity with various values of parameters and compared results with simulation in frames of Newtonian gravity.

Contents

1	Introduction	1
2	The stable model of red giant in simulations and binary system setup	3
	2.1 Red giant in MESA	3
	2.2 Relaxation of red giant model	4
	2.3 Binary system of a red giant and a white dwarf	5
	2.4 Modified gravity implementation in AREPO	8
3	Pseudo-newtonian potential in general relativity and modified gravity	9
4	Results	12
5	Conclusion	14

1 Introduction

The common envelope (CE) phase is believed to play a key role in the evolution of many close binary stars, yet a firm theoretical understanding of this phase remains elusive. In a typical CE scenario, the initially more massive star (the primary) is a giant and the less massive star (the secondary) is a low-mass main sequence star or a white dwarf. Either as a result of tidal capture or unstable mass transfer due to Roche lobe overflow, the secondary star becomes engulfed in the envelope of the primary. The orbit of the secondary decays due to frictional drag and the secondary spirals in toward the core of the primary. There are two possible outcomes as a result of this: merging of the components or ejecting of the envelope.

Detailed description of evolution of common envelope is very important for understanding the appearance of the progenitors of Type Ia supernovae, X-ray binaries, double neutron stars and potential sources of gravitational waves.

The results of various hydro-dynamical calculations of common envelope evolution have been presented in literature. Authors of [1] compared the results of hydrodynamic simulations from different groups and discussed the potential effect of initial conditions on the differences in the outcomes. The main result is that the problem is very complex for both numerical calculations and analytic treatment. A relatively common problem would be one in which a neutron star or white dwarf spirals into the envelope of a giant. Simulations of such a CE event might need to cover a range in time scale of 10^{10} (i.e. from 1 s, which is already three orders of magnitude longer than the dynamical time scale of the NS, to 1000 yr, the thermal time of the envelope and plausible duration of the common envelope phase). The corresponding range of spatial scales could be $\sim 10^8$ (i.e. from 10 km, the size of the NS, to $\sim 1000 \ R_{\odot}$).

In [2] almost all existing 3D hydrodynamic simulations and observations of single degenerate, post-CE binaries are considered. Also authors investigated the proposition that final separation between components is defined by fraction of released orbital energy that is used to do work and unbind the envelope gas. There is no clarity about the effects of the spatial resolution and the softening length on the results.

The simulation of low mass binary $(1.05M_{\odot} \text{ red giant and } 0.6M_{\odot} \text{ companion})$ is described in [3]. After a fast inspiral phase one quarter of envelope is ejected from the system and mass continues to be lost. The initial orbital separation decreases sevenfold due to loss of angular momentum and energy.

Comprehensive simulations with SPH particles and uniform grid codes were performed in [4]. The mass of red giant branch star was $0.88M_{\odot}$ and the mass of companion star varied from $0.9M_{\odot}$ to $0.1M_{\odot}$. It is interesting to note that in these simulations envelope was not able to be ejected and the final orbital separations were much larger than observed in post-CE systems.

Authors of [5] used AREPO code with moving mesh for studying evolution of common envelope for $\sim 2 M_{\odot}$ red giant (possessing $0.4 M_{\odot}$) with white dwarf $1 M_{\odot}$. AREPO combines advantages of smoothed particle hydrodynamic and traditional grid-based hydrodynamic codes. After some time a new phenomenon is observed. Large-scale flow instabilities are triggered by shear flows between adjacent shock layers. These indicate the onset of turbulent convection in the envelope, thus altering the transfer of energy on longer timescales. However at the end of our simulation, only 8% of the envelope mass is ejected from system.

The same result takes place also for AGB star, although the envelope of an AGB star is less tightly bound than that of a red giant (see [6]). Only one fifth of envelope mass is ejected. As the authors proposed, taking into account ionization energy can lead to complete envelope ejection.

It is interesting to consider evolution of common envelope assuming non-Newtonian gravity and pose the question about various imprints of modified gravity in evolution. In principle we can propose that near a compact object (white dwarf or neutron star) gravitational field differs from Newtonian potential.

Initially, models of extended gravity are motivated by cosmology. Accelerated expansion of universe ([7], [8], [9]) is usually explained in frames of Λ CDM model. According to this model, dark energy is constant vacuum energy with density consisting of around 70% of all energy density in the universe. Usual baryon matter provides only 4 %. The rest is so-called dark matter. Although this model describes observational data, some unresolved issues remain. Firstly, the value of cosmological constant is very small in comparison to one predicted by quantum field theory. Another problem is the nature of dark matter, which constitutes of nearly 25% of universe.

The possible explanation of accelerated cosmological expansion can be given in various models of extended gravity (see [10], [11]). Modified gravity theories also can provide a unified description of cosmological evolution including early inflation, matter and radiation dominance era in f(R) theory [12], [13].

Deviation of gravity from General Relativity can lead to some consequences at the astrophysical level. The gravitational field near the compact stars is extremely strong and therefore the question about possible deviations from General Relativity arises. Compact stars (especially neutron stars) in simple models of modified gravity have been extensively investigated in multiple works (for a comprehensive review of compact star models in modified theories of gravity see [14] and references therein). In particular some interesting results were obtained for self-consistent models of neutron stars. Scalar curvature quickly drops outside the surface and from some distance one can assume that R=0 and therefore we have a solution corresponding to Schwarzschild solution with some mass M_s , where M_s is not equal to mass confined by star surface. From the viewpoint of a distant observer, mass M_s is gravitational mass of a neutron star and this mass is larger than the gravitational mass

enclosed within star surface.

In this paper, we consider evolution of red giant envelope in close binary system consist of a red giant and a compact white dwarf. We assume that the field of the white dwarf contains some corrections due to modified gravity. In the next section, we provide a brief description of the red giant model, which was used in our calculations. Then, we consider a simple model of modified gravity and the corresponding spherical symmetry solution for gravitational field outside the compact star. In order to implement these solutions into AREPO code we use formalism of pseudopotential, i.e. we add some correction to Newtonian gravitational force. The fourth section is devoted to the results of the numerical calculations of common envelope evolution within the framework of Newtonian gravity, as well as the consideration of the model of modified gravity for some values of parameters.

2 The stable model of red giant in simulations and binary system setup

2.1 Red giant in MESA

As part of our study, in order to model the structure of the red giant we applied the MESA (Modules for Experiments in Stellar Astrophysics) toolbox, which is a comprehensive open-source library covering a wide range of astrophysical calculations [15], [16], [17], [18]. MESA integrates numerous specialized modules, each designed to solve a specific class of problems, including equations of state, material opacity, nuclear reaction rates, element diffusion parameters, and conditions at the boundary of a star's atmosphere.

We start from a main-sequence star with mass $2M_{\odot}$ and with metallicity z=0.02, evolving up to the AGB stage. Figure 1 shows the evolutionary trajectory according to the Hertzsprung–Russell diagram, which also shows the initial stage of the star's development, the red giant stage selected for subsequent analysis, and the final stage of evolution.

In astrophysical research, when modeling complex processes such as the dynamic behavior of stars, their interactions, mergers and convective motions, one-dimensional codes are insufficient to achieve realistic representation. These processes require a more complex approach, which can be implemented via 3D modeling. This approach allows us to take into account multiple factors and interactions that cannot be adequately reproduced within one-dimensional models.

One-dimensional density profile obtained using MESA can serve as a basis for creating the initial conditions in three-dimensional hydrodynamic models of red giants ([19]). This is achieved by projecting a one-dimensional spherically symmetrical profile derived from the stellar evolution code onto a three-dimensional grid used in hydrodynamic calculations. However, the central density of a star can significantly exceed the density of the outerlayers, which leads to complications when modeling density gradients using particles of the same mass. To accurately represent these gradients requires a colossal number of particles, rendering the task nearly impossible. The inner layers of the star can be represented by a single particle, called the "core", whose mass is equal to the difference between the total mass of the star and the mass represented in the particle distribution. This approach can significantly reduce the number of particles needed for the simulation while maintaining an accurate representation of the outer layers of the star.

For conversion of one-dimensional profile to 3D model of star we used ^{1D}MESA2-HYDRO^{3D} [20], a Python-based open source tool. Key physical parameters required for ^{1D}MESA2HYDRO^{3D} include mass, density, pressure and internal energy, expressed as a function of radius. The transformation of one-dimensional data into three-dimensional space

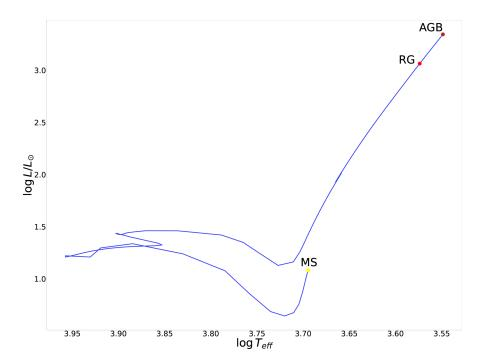


Figure 1. Hertzsprung–Russell diagram for the evolution of a $2M_{\odot}$ star using MESA. Three stages of star development are identified: main sequence (MS), red giant (RG) and asymptotic giant branch star (AGB).

is accomplished by translating discrete values of radius r and density ρ into a set of mass and radial coordinates, which are interpreted as a distribution of particles. These coordinates are denoted as N and R, where N is the "number" of particles and R is the "radius". The radial coordinate R is defined as the average value between the inner and outer boundaries of the spherical shell containing the mass, and used to create a distribution of particles covering the surface of a sphere. The coordinate N corresponds to the integer used by the Hierarchical Equal Area isoLatitude Pixelization (HEALPix) spherical tessellation algorithm [21], which is used to calculate the total number of particles n_p uniformly distributed over the spherical shell. This surface distribution is coupled with stacking technique proposed in [22]. The strength of this distribution method is that it provides both smooth and random ICs and thus minimizes the occurrence of nonphysical artifacts during system evolution.

For our of red giant model we use the radial cut-off as 0.05 from initial radius ($\sim 46R_{\odot}$). This part of the star is replaced by point mass ($\sim 0.395M_{\odot}$). The remaining part of mass ($\sim 1.605M_{\odot}$) consists of $\sim 1.1 \times 10^6$ particles.

2.2 Relaxation of red giant model

Due to the differences in discretization of pressure and gravity in the numerical schemes matching spherically symmetric stellar models with multidimensional hydrodynamic grids often leads to disruption of hydrostatic equilibrium. Pressure is taken into account in the flow calculations within a finite volume scheme, while gravity is calculated pointwise using a tree method. Additional errors arise when interpolating a high-resolution star profile onto a coarser hydrodynamic grid, which leads to a violation of hydrostatic equilibrium and the appearance of false velocities.

To eliminate these velocities, a relaxation procedure is applied, which allows obtaining stable models in hydrodynamic simulations on several dynamic time scales. We used a scheme based on [22], [23], [19], which has being proven to be effective in creating stable models. To damp out velocity fluctuations, we add to dynamical equations the friction-like term

$$\dot{\vec{v}} = -\frac{1}{\tau}\vec{v}$$

At the start of the modeling process, the parameter τ is chosen to be small $(0.1t_{dyn})$, where for the dynamic time scale t_{dyn} we used the sound transit time. Then τ increases to t_{dyn} , which corresponds to a decrease in attenuation, according to the following formulas:

$$\tau(t) = \begin{cases} \tau_1, & t < 2t_{\text{dyn}} \\ \tau_1 \left(\frac{\tau_2}{\tau_1}\right)^{\frac{t - 2t_{\text{dyn}}}{3t_{\text{dyn}}}}, & 2t_{\text{dyn}} < t < 5t_{\text{dyn}} \\ \infty, & t > 5t_{\text{dyn}} \end{cases}$$
(2.1)

The core of the giant is replaced by a point mass that only gravitationally interacts with the envelope. For gravitation-only particles gravitational acceleration in AREPO is given by a spline function [24]

$$g_{c}(r) = -Gm_{c}\frac{r}{h^{3}} \begin{cases} -\frac{32}{3} + u^{2} \left(\frac{192}{5} - 32u\right), & 0 \leq u < \frac{1}{2}, \\ \frac{1}{15u^{3}} - \frac{64}{3} + 48u \\ -\frac{192}{5}u^{2} + \frac{32}{3}u^{3}, & \frac{1}{2} \leq u < 1, \\ -\frac{1}{u^{3}}, & u \geq 1, \end{cases}$$

$$(2.2)$$

where u = r/h, h is the softening length of the interaction, and m_c is the mass of the particle representing the core.

After $t = 5t_{dyn}$, we get in the result of numerical simulations we obtained a stable 3D model of the star with an envelope mass of 1.575 M_{\odot} , giving a total stellar mass of 1.97 M_{\odot} . The Mach numbers in the outer layers of the star are around $10^{-3} - 10^{-2}$, (see Fig. 2), which is consistent with expectations based on the original MESA model. We have also checked the stability of density and pressure profiles over the course of the simulation, and these profiles remain stable after completion of the relaxation procedure, when damping term is turning off (Fig. 3). Thus, the use of the relaxation procedure makes it possible to minimize sampling errors and obtain reliable hydrodynamic models of stars, which is a significant step in the field of modeling stellar dynamics and evolution.

2.3 Binary system of a red giant and a white dwarf

We model the phase of the common envelope of a binary system consisting of a red giant (RG) and a white dwarf (WD). This stage of evolution takes place when the outer layers of the RG begin to fall on the second component, during which the core of the RG and the WD enter a fast inspiral (see [5]). In this process, part of the gas of the RG shell ejects into space, and the rest of it forms a common spherical envelope with a core in the form of a close binary system of two white dwarfs. Thanks to the finite volume hydrodynamics moving-mesh code AREPO, this numerical experiment can be carried out with great accuracy, which will not only determine the GR deviations from the Newtonian gravity, but will also result in more precise testing of the parameters of modified gravity considered below.

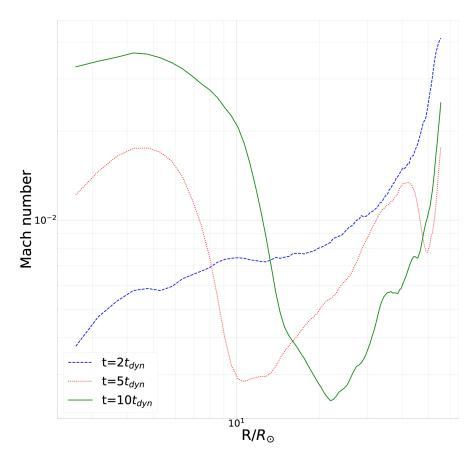


Figure 2. Dependence of radially binned and averaged Mach number from the radial coordinate for red giant at different times of relaxation run $(t = 2t_{dyn}, 5t_{dyn}, 10t_{dyn})$.

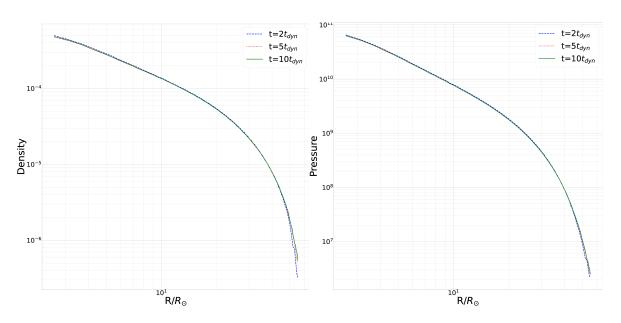


Figure 3. Dependence of energy density and pressure on the radial coordinate for red giant at different times of relaxation run $(2t_{dyn}, 5t_{dyn}, 10t_{dyn})$.

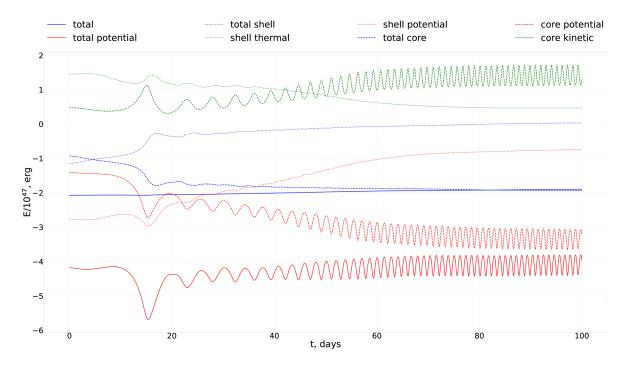


Figure 4. Energy balance for a common envelope phase in Newtonian gravity.

Since the core of the RG is at a relatively large distance from a WD, equal to about $55 \cdot R_{\odot}$, there is no sense to take into account the GR or modified gravity in the core. In such conditions, we consider the evolution of the phase of the CE of the binary system, there a large contribution to the accretion of the substance of the RG to the WD is made by the GR and MG, near the WD. The core of the RG is a gravitation-only particle similar to a companion - a WD. As a result, the model consists of two gravitation-only particles (a WD and a RG nucleus - "core cells"), a gas atmosphere of a RG and a background gas ("gas cells") that fills the entire space.

We place the white dwarf in the center of the coordinate system and we place the red giant so that the white dwarf is close to surface of the red giant (this corresponds to the initial distance between RG core and WD $\sim 57.5R_{\odot}$). Initial x-coordinate of RG is positive and y-coordinate is zero; the components of the binary system rotate in (x,y)-plane clockwise. Velocities are taken as corresponding to the circular orbits of the components. For the Voronoi mesh, we utilize the exact (hydrodynamics) Riemann solver, and for self-gravity of the gas envelope we utilize the standard tree-based algorithm. To prevent the loss of the scattering gas mass, the box size is specified as approximately 100 times larger than the initial radius of the binary system, with periodic boundary conditions.

Our test calculations show that the accuracy of calculations for RG consisting of 5×10^5 particles is insufficient. On a scale of 100 days, the relative loss of initial total energy, which should be conserved, reaches up to 16 %. We use the model with $\sim 1.1 \times 10^6$ particles because this allows to reduce the energy loss to 6%. The energy balance for the cores and the shell is depicted on Fig. 4. From these dependencies one can see that, in the process of evolution, thermal energy of the shell converts to kinetic energy of the cores.

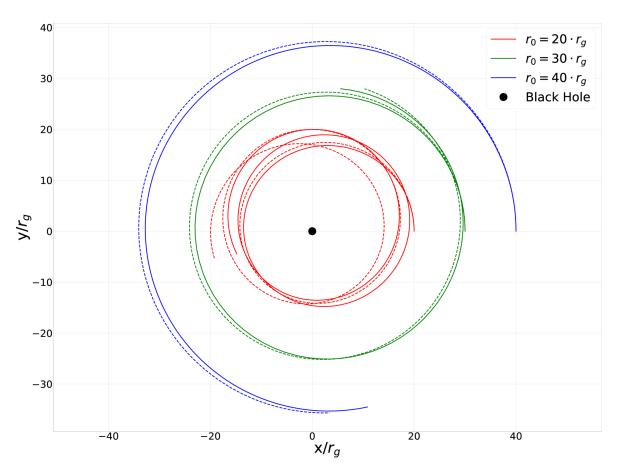


Figure 5. The trajectories of the probe mass moving in the vicinity of the compact point mass (black hole) with corrections from General Relativity implemented into AREPO code (dotted lines) taken into account, in comparison with the exact solution (solid lines). For the initial conditions we assumed $r_0 = 20, 30, 40r_g$ and velocity which corresponds to stable circle orbit in Newtonian gravity for each of these radii. The mass of the compact object is M_{\odot} and $r_g = GM_{\odot}/c^2$. The time of motion is $1000r_g/c$.

2.4 Modified gravity implementation in AREPO

For our numerical calculations in modified gravity, we implemented "modified gravity" into AREPO code [24], [25], [26]. This amendment allows to simulate hydrodynamic processes taking into account the corrections from the GR or theories of modified gravity. Since the AREPO code models both the N-bodies problem and hydrodynamic processes based on SPH simulations using the determination of massive particles of various types, we carry out the accounting of corrections to the gravitational field solely through the massive particles, adjusting the gravitational potential that they create, therefore, it being enough to determine the local area in which relativistic effects are significant, while the rest of the global space is modeled within the framework of the Newton's law of universal gravitation. This approach is justified by the fact that deviations from Newtonian gravity contribute only in vicinity of compact and massive gravitational objects. As a result, the corrections due to modification of gravity should be taken into account while modeling gas accretion on compact objects, and while modeling dynamics of material particles near compact objects.

As a test, we utilize AREPO code to calculate trajectories of the probe mass in vicinity

of the point mass (black hole) with corrections from simple Schwarzschild solution for field. The results are compared with exact solutions and shown on the Fig. 5. We see that accuracy of numerical calculations depends on distance between the point mass and the probe mass. For distances around tens and hundreds of gravitational radii, the difference between the exact solution for General Relativity and the solution with corrections is negligible. In our calculations for common envelope phase, the radius of white dwarf with mass $1M_{\odot}$ is assumed to be 7000 km and, therefore, for gas particles moving around the white dwarf condition $r >> r_g$ is satisfied. Thus, one can hope that approximation of pseudo-newtonian potential is valid for the considered task.

3 Pseudo-newtonian potential in general relativity and modified gravity

Typically, in astrophysics and astronomy numerical simulations of various processes are performed using Newtonian potential. General relativistic equations are complex but some relativistic effects can be reproduced by including the corresponding (pseudo)potential. With this potential we can get the solutions of the hydrodynamical equations.

For example, Paczynski and Wiita (1980) proposed a pseudo-Newtonian potential for Schwarzschild geometry which can define the properties of the inner disk in equatorial plane around a black hole without using relativistic fluid equations. This potential can be read as

$$\mathcal{U} = -\frac{GM}{r - 2r_q},\tag{3.1}$$

where M is the mass of central object and r_g is one half of gravitational radius, $r_g = GM/c^2$. Then, we use a system of units in which G = c = 1. Considering two first terms in Taylor expansion on $r/r_g \ll 1$, we obtain

$$\mathcal{U} = -\frac{M}{r} - \frac{2Mr_g}{r^2} = \mathcal{U}_N - \frac{2Mr_g}{r^2},\tag{3.2}$$

where \mathcal{U}_N is the usual Newtonian potential. Now consider the simple approach to obtain the (pseudo)potential in a general relativistic case. We propose that static spacetime around a compact star possesses spherical symmetry. Therefore, spacetime interval has the form

$$ds^{2} = g_{tt}dt^{2} + g_{rr}dr^{2} + g_{\theta\theta}d\theta^{2} + g_{\varphi\varphi}d\varphi^{2}.$$
(3.3)

We consider the test particle with mass m which moves in the equatorial plane, therefore $d\theta=0, \theta=\frac{\pi}{2}$. Due to the spherical symmetry, metric functions depend only on radial coordinate $g_{\alpha\beta}=g_{\alpha\beta}(r)$. The Lagrangian density for a particle in the spacetime at the equatorial plane can be written as

$$\mathcal{L} = \frac{m}{2} \left(\frac{ds}{d\tau} \right)^2 = \frac{m}{2} \left(g_{tt} \dot{t}^2 + g_{rr} \dot{r}^2 + g_{\varphi\varphi} \dot{\varphi}^2 \right), \qquad \left(\dot{f} = \frac{df}{d\tau} \right), \tag{3.4}$$

where τ is the proper time. Let us write the Euler-Lagrange equation $\frac{\partial \mathcal{L}}{\partial q} = \frac{d}{d\tau} \left(\frac{\partial \mathcal{L}}{\partial \dot{q}} \right)$ where q are coordinates $(q = t, r, \theta, \varphi)$.

Note that t or φ do not appear in (3.4). These variables correspond to two integrals of motion, namely energy and momentum:

$$-E = \frac{\partial \mathcal{L}}{\partial \dot{t}} = mg_{tt}\dot{t}, \qquad \lambda = \frac{\partial \mathcal{L}}{\partial \dot{\varphi}} = mg_{\varphi\varphi}\dot{\varphi}. \tag{3.5}$$

Let us express r in terms of τ : $r = r(\tau)$. This can be done directly through (3.5), or it could also be done differently – through the square of the momentum \mathbf{p} (we use signature (-,+,+,+)):

$$p^2 = \mathbf{p} \cdot \mathbf{p} = g_{\mu\nu} p^{\mu} p^{\nu} = -m^2 c^4$$

where

$$p_{r} = \frac{\partial \mathcal{L}}{\partial \dot{r}} = mg_{rr}\dot{r}, \qquad p_{\varphi} = \frac{\partial \mathcal{L}}{\partial \dot{\varphi}} = mg_{\varphi\varphi}\dot{\varphi}, \qquad p_{t} = \frac{\partial \mathcal{L}}{\partial \dot{t}} = mg_{tt}\dot{t},$$

$$p^{r} = g^{r\alpha}p_{\alpha} = m\dot{r}, \qquad p^{\varphi} = g^{\varphi\alpha}p_{\alpha} = m\dot{\varphi}, \qquad p^{t} = g^{t\alpha}p_{\alpha} = m\dot{t}.$$

Therefore,

$$p^{2} = g_{tt}(p^{t})^{2} + g_{rr}(p^{r})^{2} + g_{\varphi\varphi}(p^{\varphi})^{2} = g_{tt}\dot{t}^{2} + g_{rr}\dot{r}^{2} + g_{\varphi\varphi}\dot{\varphi}^{2} = -m^{2}.$$

Then,

$$\dot{r}^2 = -\frac{c^2}{g_{rr}} - \frac{g_{tt}}{g_{rr}} \dot{t}^2 - \frac{g_{\varphi\varphi}}{g_{rr}} \dot{\varphi}^2.$$

Further on we express \dot{t} and $\dot{\varphi}$ in terms of E and λ from (3.5):

$$\dot{t} = -\frac{E}{mq_{tt}}, \quad \dot{\varphi} = \frac{\lambda}{mq_{\varphi\varphi}}.$$

Then,

$$\dot{r}^2 = -\frac{c^2}{g_{rr}} - \frac{g_{tt}}{g_{rr}} \left(\frac{\tilde{E}}{g_{tt}}\right)^2 - \frac{g_{\varphi\varphi}}{g_{rr}} \left(\frac{\tilde{\lambda}}{g_{\varphi\varphi}}\right)^2 = -\frac{c^2}{g_{rr}} - \frac{\tilde{E}^2}{g_{tt}g_{rr}} - \frac{\tilde{\lambda}^2}{g_{\varphi\varphi}g_{rr}} = \Phi(r, \tilde{E}, \tilde{\lambda}).$$

If the orbits are stable circles, then $\dot{r} = 0$, and

$$\Phi(r, E, \lambda) = 0, \quad \frac{d\Phi}{dr} = 0. \tag{3.6}$$

From (3.6) one can find E and λ . In the case of spherical symmetric metric, one can choose the coordinates such that the angular part of the metric can be written as $r^2d\Omega^2$. So, we can assume that $g_{\varphi\varphi}=r^2$, thus

$$ds^{2} = g_{tt}dt^{2} + g_{rr}dr^{2} + r^{2}d\varphi^{2}.$$
(3.7)

Therefore, from (3.6) we obtain

$$\frac{\tilde{E}^2}{g_{tt}} + \frac{\tilde{\lambda}^2}{r^2} = -1\tag{3.8}$$

We differentiate (3.8) by r

$$\frac{d\Phi}{dr} \equiv \frac{1}{g_{rr}^2} g_{rr,r} + \frac{\tilde{E}^2}{g_{rr}^2 g_{tt}^2} (g_{rr} g_{tt,r} + g_{rr,r} g_{tt}) + \frac{\tilde{\lambda}^2}{g_{rr}^2 r^4} (2r g_{rr} + g_{rr,r} r^2) = 0.$$

The obtained equation can be simplified:

$$g_{rr,r} + \frac{\tilde{E}^2}{g_{tt}^2} (g_{rr}g_{tt,r} + g_{rr,r}g_{tt}) + \frac{\tilde{\lambda}^2}{r^4} (2rg_{rr} + g_{rr,r}r^2) = 0.$$
 (3.9)

We solve the system (3.8), (3.9) with respect to E and λ :

$$\tilde{\lambda}^2 = \frac{r^3 g_{tt,r}}{2g_{tt} - r g_{tt,r}},$$

$$\tilde{E}^2 = -\frac{2g_{tt}^2}{2g_{tt} - rg_{tt,r}}.$$

Let us introduce

$$\lambda_K^2 = \frac{\tilde{\lambda}^2}{\tilde{E}^2} = -\frac{r^3 g_{tt,r}}{2g_{tt}^2}.$$

Notice that $-\frac{\lambda_K^2}{r^3}$ is the centrifugal acceleration of a particle in the gravitational field. Thus, we obtain

$$F_c = \frac{g_{tt,r}}{2g_{tt}^2}.$$

For example, in the case of the Schwarzschild metric we have

$$g_{tt} = -\left(1 - \frac{2r_g}{r}\right),\,$$

Then $g_{tt,r} = -\frac{2r_g}{r^2}$, and

$$F_c = -\frac{2r_g}{2r^2(1 - 2r_g/r)^2} = -\frac{M}{(r - 2r_g)^2}.$$

Therefore, the potential is

$$\mathcal{U} = -\int F_c dr = -\frac{M}{r - 2r_g}.$$

In general, the (pseudo)potential can be expressed explicitly up to a constant

$$\mathcal{U} = -\int F_c dr = -\int \frac{g_{tt,r}}{2g_{tt}^2} dr = -\frac{1}{2} \int g_{tt}^{-2} dg_{tt} = \frac{1}{2g_{tt}} + C.$$
 (3.10)

For gravitational field equation, in the case of some F(R) gravity, where R is scalar curvature, we start from gravitational field action:

$$S_g = \frac{1}{16\pi} \int d^4x \sqrt{-g} F(R),$$
 (3.11)

For solution describing the spherically symmetric field around the star (in a space without matter), one can assume the metric in form (3.7). Varying the action with respect to the metric tensor elements gives the following equation for metric functions:

$$F'(R)G_{\mu\nu} - \frac{1}{2}(F(R) - F'(R)R)g_{\mu\nu} - (\nabla_{\mu}\nabla_{\nu} - g_{\mu\nu}\Box)F'(R) = 0.$$
 (3.12)

Here $G_{\mu\nu} = R_{\mu\nu} - \frac{1}{2}Rg_{\mu\nu}$ is the Einstein tensor, F'(R) = dF(R)/dR. For some F(R) function g_{tt} can be written in an explicit form. We consider the model with the following g_{tt} :

$$g_{tt} = -1 + \frac{2M}{r} - \frac{\beta}{3} \left(1 - e^{-\gamma r^2} \right).$$

Where β is dimensionless constant and γ is constant with dimension of inverse square root of length. The corresponding (pseudo)potential is equal to

$$\mathcal{U} = \frac{3}{2\beta + 6} - \frac{3re^{\gamma r^2}}{(2\beta r + 6r - 12M)e^{\gamma r^2} - 2r\beta}, \quad \gamma > 0.$$
 (3.13)

For r >> 2M $g_{tt} \to -1 - \beta/3$ and therefore we have flat spacetime on large distances. For $r << \gamma^{-1/2}$ we have usual Schwarzschild geometry around compact star. Therefore possible effects from modification of gravity can take place on intermediate distances from compact star.

4 Results

We considered the evolution of the binary system described above in Newtonian gravity and modified gravity. For our model of modified gravity we redefine parameter γ as

$$\gamma = 1/L_0^2$$
,

where L_0 is some scale. Parameter β can be written as follows:

$$\beta = \beta_0 r_a / L_0$$
.

The following parameters have been considered (L_0 is given in 10^6 km): $L_0 = 0.02$, $\beta_0 = 1$ (Model 1), $L_0 = 0.07$, $\beta_0 = 0.2$ (Model 2), $L_0 = 0.07$, $\beta_0 = 1$ (Model 3), $L_0 = 0.14$, $\beta_0 = 1$ (Model 4). Therefore we consider scales L_0 which are comparable with radius of white dwarf ($r_s = 0.007$ in given units). Parameter β is very small, because $r_g = 1.43$ km for white dwarf with $M = M_{\odot}$ and for considered parameters $\beta < 10^{-4}$.

We simulated the movement of system components over the course of 100 days. As expected, the first stage, namely rapid spiral-in (up to $t \approx 20$ days) is very similar for Newtonian and modified gravity. To illustrate that on Fig. 6 we show the dependence of distance between the RG core and the white dwarf on time for Newtonian gravity and corrections due to the Schwarzschild solution. This difference is negligible. Then, we can see the difference between Newtonian gravity and modified gravity (see Fig. 7). This difference reflects some repulsion effect depending on the additional terms in (pseudo)potential. After several orbits, the distance between the red giant core and the white dwarf decreases much slower in comparison to the beginning of the simulation. For modified gravity, at certain parameters the mean distance between the components at the end of the simulation is larger than it would have been for usual gravity. The major axis and eccentricity of orbit depend strongly on parameter L_0 for fixed β_0 : for $\beta_0 = 1$, $L_0 = 0.02$ $a \approx 5.2 R_{\odot}$, $e \approx 0.095$ as for Newtonian gravity, if $L_0 = 0.07$ - $a \approx 6.7R_{\odot}$, $e \approx 0.15$ and, finally, for $L_0 = 0.14$ - $a \approx 7.5R_{\odot}$ and $e \approx 0.16$ at the end of the simulation. The corresponding number of orbits decreases. While for Newtonian gravity the components revolved around each other approximately 50 times, for modified gravity with $\beta_0 = 1$ these numbers are 30 - 35 revolutions for 100 days in a the case of $L_0 = 0.07$ and $L_0 = 0.14$.

The evolution of RG envelope and accretion stream were also investigated. We illustrated this process using the slices of gas density in x-y plane (see Figs. 8 and 9). On the initial stage the picture is similar for Newtonian and modified gravity, which can be described as follows. The accreting gas during the first revolution creates spiral shock waves and the orbit shrinks rapidly. Then, a layered structure appears due to the shock waves. On the late

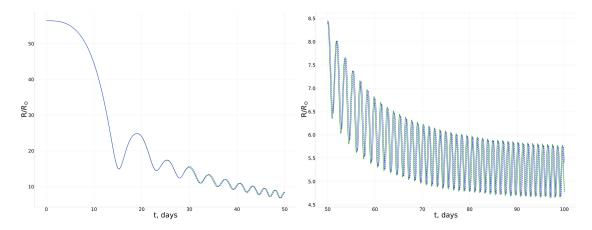


Figure 6. Distance between RG core and WD in solar radii as function of time in Newtonian gravity (solid lines) and gravity with correction from Schwarzschild solution for field around white dwarf (dotted lines) in interval between days 0 and 50 (left panel) and between days 50 and 100.

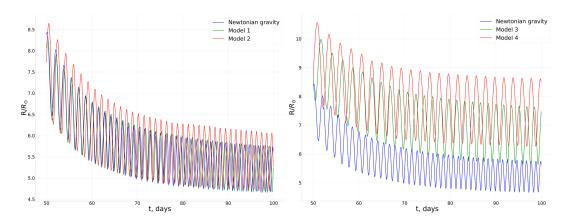


Figure 7. The same as on Fig. 6 but for models of gravity 3.13 with various parameters β and γ in interval between days 50 and 100.

stage the shear flows between close shock waves lead to the emergence of Kelvin–Helmholtz instabilities.

It is important to note that the accretion stream is asymmetric due to tidal forces, and center of mass of the red giant core and the white dwarf shifts from the initial position (for the considered modification of gravity this shifting is smaller in comparison to Newtonian gravity). The envelope is ejected in the opposite direction.

On Fig. 9 we demonstrate the structure of the envelope in the plane of rotation at the end of the simulation for modified gravity after 100 days. Having compared this plot with the last snapshot of Fig. 8 one can conclude, that Kelvin–Helmholtz instabilities are intensifying for modified gravity. On such a scale the layered structure becomes weak and the gas flow is governed by these instabilities.

As for density, we depicted the field of velocity for four moments in time in a case of Newtonian gravity (Fig. 10) and last snapshots for modified gravity with various parameters (Fig. 11). Again, we see some interesting features in a case of modified gravity. For some parameters instabilities grow faster than for Newtonian gravity. Analysis of radial velocity in the orbital plane shows that some areas with center-bound inflow streams emerge in the

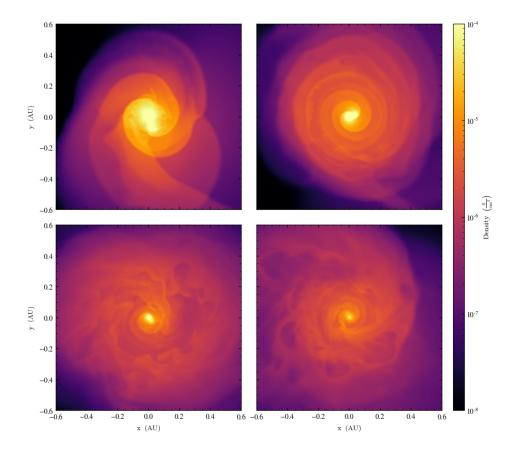


Figure 8. Density slices in (x, y)-plane (z = 0) for different moments in time in a case of Newtonian gravity: t = 25 days (left upper panel), t = 50 days (right upper panel), t = 75 days (left down panel), t = 100 days (right down panel). Plots are centered on the point in which gas density is maximal.

process of evolution (Fig. 12). For modified gravity at some parameters (for example, down left panel on Fig. 13) this process is slower and after 100 days an outflow stream from the center dominates. This can be explained by a presence of a strong rebound after the initial sharp shrinking of the distance between the red giant core and the white dwarf.

We also considered the structure of the stream in the direction perpendicular to the orbital plane (Fig. 14). The center-bound stream of mass is concentrated mostly in area x > 0 for Newtonian gravity. For some parameters in modified gravity the picture is more complex. In every case we have whirls corresponding to the instabilities in the flow.

This complex structure makes it difficult to predict the further evolution of energy transfer in this plane, although the velocity is rather small in the region of the instability. Especially in the inner part, adjacent layers can be found with differing velocities, resulting in shear flows.

5 Conclusion

We investigated the structure and the evolution of common envelope forming during the inspiral of components in the binary system with using moving-mesh AREPO code. Our

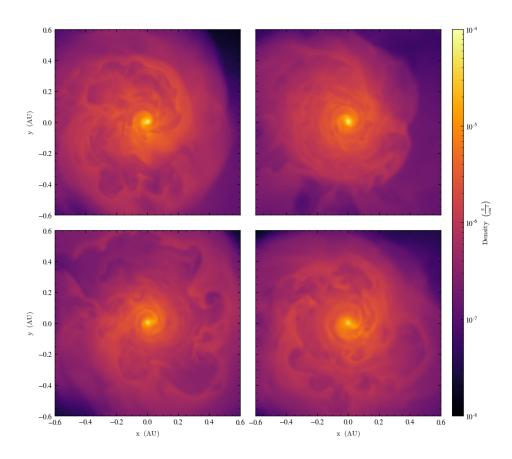


Figure 9. Density slices in (x, y)-plane (z = 0) for the last moment of simulation t = 100 days in a case of modified gravity with various parameters for Model 1 (left upper panel), Model 2 (right upper panel), Model 3 (left down panel) and Model 4 (right down panel).

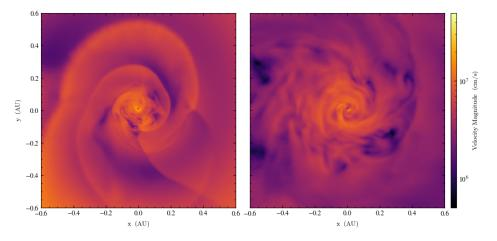


Figure 10. Velocity slices in (x, y) plane (z = 0) in a case of Newtonian gravity: t = 25 days (left panel), t = 100 days (right panel). Plots are centered on the point in which gas density is maximal.

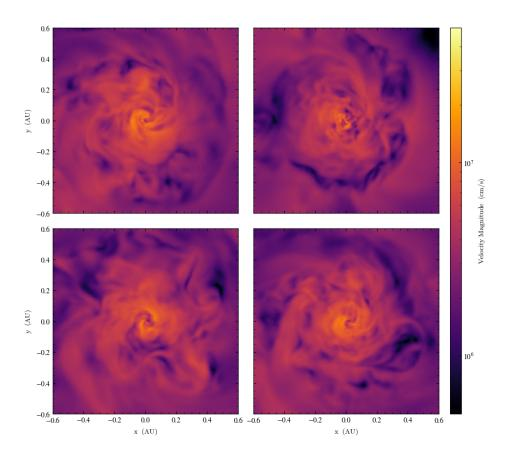


Figure 11. Velocity slices in (x, y) plane (z = 0) for the last moment of simulation t = 100 days in a case of modified gravity with various parameters for Model 1 (left upper panel), Model 2 (right upper panel), Model 3 (left down panel) and Model 4 (right down panel).

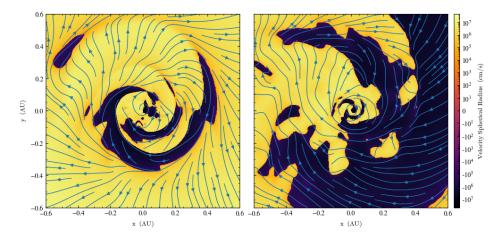


Figure 12. The same as on Fig. 10 but for radial velocity in (x, y)-plane (z = 0) with corresponding streamlines.

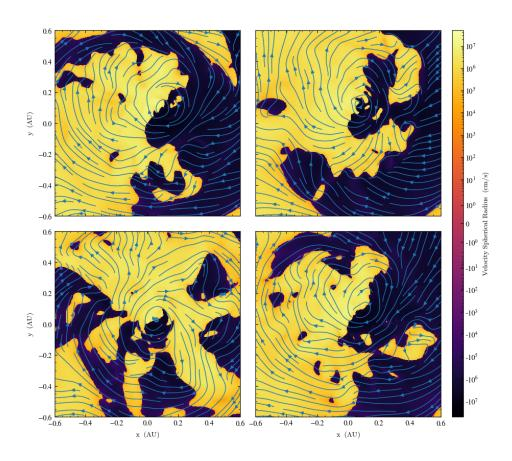


Figure 13. The same as on Fig. 11 but for radial velocity in (x, y)-plane (z = 0) with corresponding streamlines.

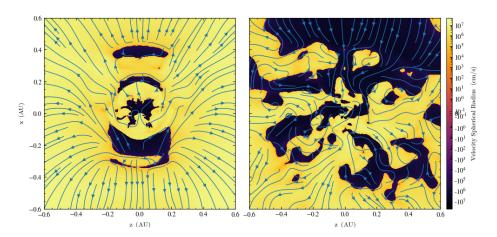


Figure 14. Radial velocity slices in (x, z)-plane (y = 0) in a case of Newtonian gravity: t = 25 days (left panel), t = 100 days (right panel).

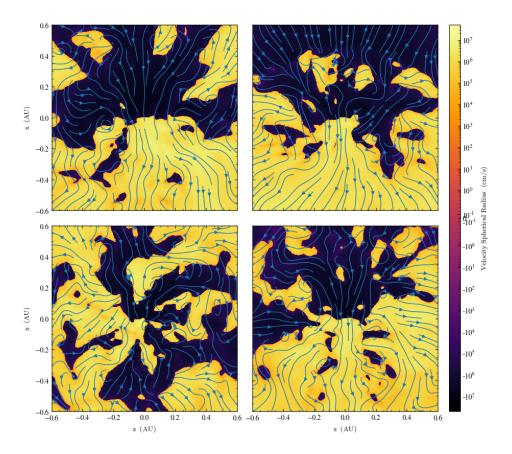


Figure 15. Radial velocity slices in (x, z)-plane (y = 0) for the last moment of simulation t = 100 days in a case of modified gravity with various parameters for Model 1 (left upper panel), Model 2 (right upper panel), Model 3 (left down panel) and Model 4 (right down panel).

numerical simulations were performed for a case of Newtonian gravity and simple model of modified gravity with exponential term on scalar curvature. The main purpose of our investigation was to find possible imprints of modified gravity in accretion flow.

As for Newtonian gravity in modified model, we see that shock waves emerge during the first revolution and the orbit shrinks rapidly. Also, the layered structure appears due to spiral shock waves. Then, we observed some features in a case of modified gravity. First, repulsion effect from additional terms in (pseudo)potential takes place. Second, the companions of the system approach more slowly, the major axis of the orbit is larger and the orbit is more elongated. Due to this, the number of revolutions for the same time period as for Newtonian gravity decreases.

However, it is interesting note that large-scale instabilities due to shear between close layers for some parameters of modified gravity may appear more clearly in comparison to Newtonian gravity. Although the considered model of modified gravity looks hypothetical, our calculations may be of interest because we showed that sufficiently small deviations from Newtonian gravity can lead to large consequences for further evolution of closed binary and envelope, because instabilities in hydrodynamical flow lead to turbulence in the future.

As the next step of our work, we plan to explore the further evolution of closed binary

system in a case of modified gravity and consider systems with various parameters, such as mass and radius of giant, and consider another model of modified gravity.

Acknowledgments

This work is supported by Program "Priority 2030", № 421-L-23 (Immanuel Kant Baltic Federal University, Russia). The authors wish to express gratitude to Sergey Borohov, Lev Oganisyan, Pavel Vasilev, Maksim Tsarkov and Vladimir Bashkirov for installing AREPO code, for providing the necessary technical support for working with the code, as well as for supplying the servers for calculations. A.A. thanks to Rainer Weinberger for answering some questions concerning AREPO code.

Software: AREPO code [26], yt project [27], matplotlib [28].

Declaration of competing interest. The authors declare that they have no known competing financial interests or personal relationships that could have appeared to influence the work reported in this paper.

Data availability. No new data were generated or analysed in support of this research.

References

- [1] N. Ivanova, S. Justham, X. Chen, O. De Marco, C.L. Fryer, E. Gaburov et al., Common envelope evolution: where we stand and how we can move forward, Astron. Astrophys. Rev. 21 (2013) 59.
- [2] R. Iaconi and O. De Marco, Speaking with one voice: simulations and observations discuss the common envelope α parameter, MNRAS 490 (2019) 2550.
- [3] P. Ricker and R. Taam, An amr study of the common-envelope phase of binary evolution, Astrophys. J. **746** (2012) 74.
- [4] J.-C. Passy, O. De Marco, C. Fryer, F. Herwig, S. Diehl, J. Oishi et al., Simulating the common envelope phase of a red giant using smoothed-particle hydrodynamics and uniform-grid codes, Astrophys. J. 744 (2011) 52.
- [5] S. Ohlmann, F. Röpke, R. Pakmor and V. Springel, Hydrodynamic Moving-mesh Simulations of the Common Envelope Phase in Binary Stellar Systems, Astrophys. J. 816 (2016) L9.
- [6] C. Sand, S. Ohlmann, F. Schneider, R. Pakmor and F. Röpke, Common-envelope evolution with an asymptotic giant branch star, Astron. Astrophys. 644 (2020) A60.
- [7] A. Riess, Filippenko, A.V., Challis, P., Clocchiatti, A., Diercks, A., Garnavich, P.M. et al., Observational evidence from supernovae for an accelerating universe and a cosmological constant, Astron. J. 116 (1998) 1009.
- [8] S. Perlmutter, Aldering, G., Goldhaber, G., Knop, R. A., Nugent, P., Castro, P. G. et al., Measurements of Ω and Λ from 42 high-redshift supernovae, Astrophys. J. **517** (1999) 565.
- [9] A. Riess, Strolger, L.-G., Tonry, J., Casertano, S., Ferguson, H.C., Mobasher, B. et al., Type ia supernova discoveries at z \(\delta\) 1 from the hubble space telescope: Evidence for past deceleration and constraints on dark energy evolution, Astrophys. J. 607 (2004) 665.
- [10] S. Nojiri and S. Odintsov, Unifying inflation with Λ cdm epoch in modified f(r) gravity consistent with solar system tests, Phys. Lett. B 657 (2007) 238.
- [11] S.M. Carroll, V. Duvvuri, M. Trodden and M. Turner, Is cosmic speed-up due to new gravitational physics?, Phys. Rev. D 70 (2004) 043528.

- [12] S. Nojiri and S. Odintsov, Unified cosmic history in modified gravity: From f(r) theory to lorentz non-invariant models, Phys. Rep. **505** (2011) 59.
- [13] S. Nojiri, S. Odintsov and V. Oikonomou, Modified gravity theories on a nutshell: Inflation, bounce and late-time evolution, Phys. Rep. 692 (2017) 1.
- [14] G. Olmo, D. Rubiera-Garcia and A. Wojnar, Stellar structure models in modified theories of gravity: Lessons and challenges, Phys. Rep. 876 (2020) 1.
- [15] B. Paxton, L. Bildsten, A. Dotter, F. Herwig, P. Lesaffre and F. Timmes, Modules for experiments in stellar astrophysics (mesa), Astrophys. J. Suppl. 192 (2011) 3.
- [16] B. Paxton, Cantiello, M., Arras, P., Bildsten, L., Brown, E.F., Dotter, A. et al., Modules for experiments in stellar astrophysics (mesa): Planets, oscillations, rotation, and massive stars, Astrophys. J. Suppl. 208 (2013) 4.
- [17] B. Paxton, Marchant, P., Schwab, J., Bauer, E.B., Bildsten, L., Cantiello, M. et al., Modules for experiments in stellar astrophysics (mesa): Binaries, pulsations, and explosions, Astrophys. J. Suppl. 220 (2015) 15.
- [18] B. Paxton, Schwab, J., Bauer, E.B., Bildsten, L., Blinnikov, S., Duffell, P. et al., Modules for experiments in stellar astrophysics (mesa): Convective boundaries, element diffusion, and massive star explosions, Astrophys. J. Suppl. 234 (2018) 34.
- [19] S. Ohlmann, F. Röpke, R. Pakmor and V. Springel, Constructing stable 3d hydrodynamical models of giant stars, Astron. Astrophys. 599 (2017) A5.
- [20] M. Joyce, L. Lairmore, D.J. Price, S. Mohamed and T. Reichardt, *Density conversion between* 1d and 3d stellar models with ^{1D} mesa2hydro^{3D}, Astrophys. J. 882 (2019) 63.
- [21] K.M. Górski, E. Hivon, A.J. Banday, B.D. Wandelt, F.K. Hansen, M. Reinecke et al., *Healpix: A framework for high-resolution discretization and fast analysis of data distributed on the sphere*, *Astrophys. J.* **622** (2005) 759.
- [22] R. Pakmor, P. Edelmann, F.K. Röpke and W. Hillebrandt, Stellar gadget: a smoothed particle hydrodynamics code for stellar astrophysics and its application to type ia supernovae from white dwarf mergers, MNRAS 424 (2012) 2222.
- [23] S. Rosswog, R. Speith and G. Wynn, Accretion dynamics in neutron star-black hole binaries, MNRAS 351 (2004) 1121.
- [24] V. Springel, E pur si muove: Galilean-invariant cosmological hydrodynamical simulations on a moving mesh, MNRAS 401 (2010) 791.
- [25] S. Ohlmann, F. Röpke, R. Pakmor, V. Springel and E. Müller, Magnetic field amplification during the common envelope phase, MNRAS 462 (2016) L121.
- [26] R. Weinberger, V. Springel and R. Pakmor, The arepo public code release, Astrophys. J. Suppl. 248 (2020) 32.
- [27] M. Turk, B. Smith, J. Oishi, S. Skory, S. Skillman, T. Abel et al., yt: A multi-code analysis toolkit for astrophysical simulation data, Astrophys. J. Suppl. 192 (2010) 9.
- [28] J.D. Hunter, Matplotlib: A 2d graphics environment, Computing in Science & Engineering 9 (2007) 90.