Generate, but Verify: Reducing Hallucination in Vision-Language Models with Retrospective Resampling

¹UC Berkeley ²POSTECH

Abstract

Vision-Language Models (VLMs) excel at visual understanding but often suffer from visual hallucinations, where they generate descriptions of nonexistent objects, actions, or concepts, posing significant risks in safety-critical applications. Existing hallucination mitigation methods typically follow one of two paradigms: generation adjustment, which modifies decoding behavior to align text with visual inputs, and post-hoc verification, where external models assess and correct outputs. While effective, generation adjustment methods often rely on heuristics and lack correction mechanisms, while post-hoc verification is complicated, typically requiring multiple models and tending to reject outputs rather than refine them. In this work, we introduce REVERSE, a unified framework that integrates hallucination-aware training with on-the-fly self-verification. By leveraging a new hallucination-verification dataset containing over 1.3M semi-synthetic samples, along with a novel inference-time retrospective resampling technique, our approach enables VLMs to both detect hallucinations during generation and dynamically revise those hallucinations. Our evaluations show that REVERSE achieves state-of-the-art hallucination reduction, outperforming the best existing methods by up to 12% on CHAIR-MSCOCO and 34% on HaloQuest.

Project Page
Code
Model Checkpoints/Datasets

1 Introduction

Vision-Language Models (VLMs) have revolutionized visual understanding, achieving dramatic improvements in tasks like visual question-answering and image captioning, yet they still struggle with a significant limitation: visual hallucination — the tendency to describe objects that aren't actually present in the scene. Such hallucinations pose significant risks when applying VLMs to safety-critical environments, ranging from autonomous driving scenarios and decision-making to assistive technologies for the visually impaired.

To tackle these issues, researchers have generally pursued methods following one of two paradigms: *generation adjustment* or *post-hoc verification*. Generation adjustment methods focus on aligning textual outputs more closely with visual inputs by modifying the VLM's generation behavior, either in a "training-free" way (modifying the logits at decoding time) [27, 22, 23, 3, 56], or using a "training-based" strategy requiring additional supervision or custom objective functions [52, 40, 54, 39, 32, 53]. Unfortunately, these methods have no means of correcting erroneous tokens once they have been generated, and they do not leverage powerful retrospective tools such as chain-of-thought reasoning to reason about and evaluate the quality of their generation. In contrast to generation adjustment approaches, post-hoc verification methods [51, 55, 36, 47, 40] leverage large external models, such as GPT-4 [35], as verifiers to evaluate outputs *after they have been generated*. Post-hoc verifiers are accurate at predicting hallucination, but are complicated, requiring multiple models. Post-hoc verifiers often do not provide a way for the model to *correct* the hallucination but instead adopt generic refusal strategies.

In this paper, we introduce **REVERSE** (*REtrospective VERification and Self-correction*), the first framework that unifies generation adjustment with online post-hoc verification in a single VLM architecture

Preprint. Under review.



Figure 1: **REVERSE**, our proposed training and decoding paradigm for hallucination reduction, enables a single VLM to both **verify** if it has generated a hallucination and then **correct** itself iteratively. When uncertainty is detected through the generation of a (</UN>), the model backtracks and regenerates until a confident phrase (</CN>) is found.

(Figure 1). REVERSE consists of two key components. First, our method fine-tunes a VLM on a specially constructed training dataset consisting of synthetic hallucination phrases tagged by a special token. Unlike prior VLMs instructed with only well-grounded data, our resulting hallucination-aware model is now able to tag likely phrase-level hallucinations during the generation process.

Second, we introduce retrospective resampling, a technique that allows the hallucination-aware VLM to serve as its own verifier. During the generation process, when the hallucination-aware VLM places sufficient probability on the special hallucination token we trigger a backtracking self-correction process. Specifically, we backtrack to a previous confident section and then apply rejection sampling and query-rewriting to correct the hallucination. As illustrated in Figure 1, both components in REVERSE combine to effectively mitigate visual hallucinations.

We evaluate REVERSE against SOTA hallucination reduction baselines across a wide range of benchmarks designed for hallucination evaluation on LLaVA-v1.5 [33], LLaVA-MORE [16], and Qwen2.5-VL [6]. On captioning tasks, REVERSE achieves up to a 12% reduction in CHAIR scores on CHAIR-MSCOCO [38] and AMBER [45] over the best existing methods. On hallucination-sensitive open-ended tasks, it also delivers over a 10% and 34% performance improvement on MMHal [40] and HaloQuest [47], respectively.

In summary, this paper both (i) introduces REVERSE, the first hallucination reduction method unifying the generation adjustment and post-hoc verification approaches, addressing hallucination in both the training and inference stages and (ii) provides a new public training dataset and data curation pipeline for training-time hallucination mitigation consisting of 1.3M semi-synthetic samples. Together, these contributions allow REVERSE to achieve up to a 12% improvement on the CHAIR-MSCOCO benchmark, and a 34% improvement on the HaloQuest benchmark over existing SOTA methods for hallucination reduction under the same setting, especially in questions with false premise and insufficient context.

2 Background & Related Work

Following the success of Large Language Models (LLMs) [42, 4, 5, 31, 11, 1], Vision-Language Models (VLMs) have shown success across various multimodal tasks, such as image captioning, visual question answering, visual reasoning, and image segmentation [28, 2, 33–35, 41, 6, 50, 49, 26, 46]. Despite their impressive performance, VLMs are prone to hallucinations: generating incorrect or nonexistent visual information [29]. To address this issue, several hallucination-specific benchmarks, such as CHAIR-MSCOCO [38], AMBER [45], MMHal [40], and POPE [29], and HaloQuest [47] have been introduced. These benchmarks evaluate VLM hallucinations across both discriminative and generative tasks, with a growing trend of using VLMs for automatic visual hallucination detection.

Beyond detection, several recent methods attempt to mitigate hallucinations by adjusting a VLM's generation process. Training-free approaches primarily focus on improving decoding strategies [27, 22, 23, 3, 56]. For instance, VCD [27] employs contrastive decoding, OPERA [22] introduces a penalty term during beam search, and DoLA [15] enhances decoding by contrasting different model layers. Training-based methods, on the other hand, aim to reduce hallucinations through improved training objectives and additional data. Some approaches leverage data augmentation [10], while others refine training via reinforcement learning from human feedback (RLHF) [40, 52, 54]. Additional methods fine-tune VLMs using custom loss functions, such as EOS token-based penalties for lengthy descriptions [53], contrastive learning from paired correct-hallucination data [23], and visual instruction tuning with improved datasets [32]. However, these approaches merely adjust the generator's behavior rather than fundamentally eliminating hallucinations—once incorrect information is produced, there is no built-in mechanism for correction.

The closest prior work to ours includes Woodpecker [51] and LURE [55], which use external models to verify and rewrite initial outputs from a VLM. While effective to some extent, these methods rely on




Figure 2: Our 1.3M semi-synthetic instruction-tuning dataset for hallucination-aware VLM training. We constructed the dataset by augmenting negative phrases from the original LLaVA-v1.5-665k [34] dataset. Our negative phrases span a diverse range, including attributes, objects, world entities, and novel scenes. Positive noun phrases are marked with and </CN>, while negative samples are enclosed with and </UN>, terminating immediately. Further details about our dataset creation and statistics can be found in subsection 3.1 and Appendix B.

complex, multi-stage pipelines with external dependencies. Moreover, they suffer from error propagation, as a single-round rewriting step is often insufficient to fully recover from low-quality initial outputs.

In contrast, our method is the first unified framework where the VLM itself serves as both the generator and verifier, enabling self-correction in a streamlined and integrated manner. Compared to prior generation-adjustment methods, our self-verification pipeline allows VLMs to retrospect and iteratively self-correct after content has been generated. Compared to existing post-hoc refinement approaches, our method eliminates the need for external models or complex multi-stage pipelines, achieving better results as the verifier can instantly and iteratively correct the generator's outputs.

3 REVERSE: Retrospective Verification and Self-Correction

REVERSE (*REtrospective VERification and Self-correction*) is a hallucination reduction paradigm for Vision-Language Models (VLMs) that unifies generation adjustment and post-hoc verification methods. REVERSE allows VLMs to be hallucination-aware by explicitly modeling and monitoring the likelihood that each generated phrase is well-grounded. During training, the model is explicitly trained to classify each groundable phrase as either "confident" or "unconfident" and during inference, the model generates responses while continuously verifying the confidence of each phrase using the likelihood of the "unconfident" predictor. If a phrase is sufficiently ungrounded, the model then performs retrospective adjustment to refine the segment, enabling self-correction on the fly.

Key to the first goal of classifying each phrase as "confident" or "unconfident" is training the model to understand if a phrase is well-grounded. While VLMs and LLMs inherently provide implicit confidence scores through token probabilities, these scores are often mis-calibrated and do not consistently correlate with output correctness, making them unreliable for verification [48, 14, 17]. Furthermore, even when accurate, these probabilities offer no indication of where to backtrack for phrase re-generation and self-correction.

To overcome these limitations, we introduce three tokens to the VLM vocabulary that can be used to explicitly mark key phrases and represent the model's confidence level:

- : Marks the beginning of key or object phrases.
- </CN>: Marks the end of confident, grounded phrases.
- </UN>: Marks the end of unconfident, hallucinated phrases.

These tokens, when placed before/after objects or phrases in the scene can serve as ad-hoc classifiers of the confidence of the model. I.e. if a model generates a </UN> token after a phrase, that phrase can be considered to be ungrounded, while if it generates a </CN>, that phrase is likely grounded in the image. Annotating our data with such tokens, as is shown in Figure 2, will allow us to train the VLM itself to perform post-hoc verification instead of relying on an external model.

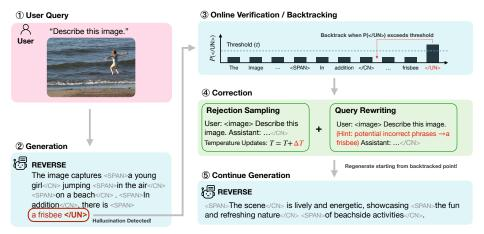


Figure 3: **Illustration of our retrospective resampling process.** During inference, we monitor the hallucinationaware VLM's generation. When the likelihood of the </UN> token surpasses a predefined threshold, we trigger backtracking to the most recent confident checkpoint (</CN>) and apply corrections using rejection sampling and query rewriting. This self-correction mechanism can be applied iteratively throughout the generation process.

3.1 Data Curation

Towards models that are capable of automatically tagging phrases as confident or unconfident, we constructed a 1.3M VLM instruction-tuning dataset containing a total of 6.8M question-answer pairs (turns), of which 3.8M are correct answers and 2.9M are hallucinated answers. In each response, all positive phrases are enclosed with and </CN> while the negative phrases are enclosed with </UN>.

The phrases in this dataset are automatically generated by annotating existing training data for VLM with these tokens. Our dataset is initially sourced from the LLaVA-v1.5-665k instruction tuning data [34], which contains only "positive" or "well-grounded" samples. To introduce "negative" or "un-grounded" samples, we designed a multi-step pipeline that generates incorrect answers leveraging rule-based algorithms and gpt-4o-mini-0718 [35]. Specifically, we first classify the answer types, in which we can augment most of the answers with rule-based methods easily, such as binary Yes/No questions or counting questions. For the remaining general answers, mostly long answers or descriptions, we apply AI inference for high-quality and diverse data augmentation. For negative samples, constrain the sentence to immediately terminate upon reaching </UN>. This design not only prevents VLMs from continuing to generate ungrounded descriptions after detecting hallucinated content but also helps maintain training data quality, as any remaining context may become meaningless once the preceding information has been altered. To support retrospective query re-writing, we further inject negative keywords as hints (further discussed in subsection 3.3). Our dataset is twice the size of the LLaVA-v1.5-665k instruction tuning dataset while maintaining a similar overall composition. It preserves the same average question-answer pairs per sample and a comparable question type distribution. More details about the dataset/dataset generation pipeline are provided in Appendix B.

3.2 Hallucination-aware Training

To train REVERSE to recognize and respond to the new tokens, we introduce a modified cross-entropy next-token prediction loss that prevents hallucination while modeling confidence levels. Our training objectives are threefold. First, we aim to enable conventional instruction tuning to allow VLMs to perform next-token prediction to generate accurate answers. Second, we wish to reduce the likelihood of generating the hallucinated tokens that we have introduced in the new dataset. Third, we want to teach the model to generate at the start of key phrases, and </CN> or </UN> as explicit confidence estimators around those phrases. We achieve all of these goals by assigning a weight to each token during training; positive weights are assigned to tokens outside the and </UN> bounds, encouraging standard next-token prediction while zero-weights are assigned to tokens within and </UN> (i.e., masking out the targets) to avoid impacting the likelihood when training on ungrounded data (and reinforcing language priors).

Formally, let θ be our model and D be the labeled VQA dataset, where each sample S consists of an input sequence $X = \{x_1, x_2, ..., x_m\}$ and an output sequence $Y = \{y_1, y_2, ..., y_n\}$. Here, X includes both encoded image features and question (query) tokens, while each y_i in Y can be either a text token corresponding to the answer or one of the three special tokens.

The model θ predicts the next token probability as $P(y_i | x_1, x_2, ..., x_m, y_1, y_2, ..., y_{i-1}; \theta)$. We then define the modified negative log-likelihood loss for a given sample as:

$$L(S) = -\sum_{y_i \in Y} \mathbb{1}_{Hall(i)} \cdot \log P(y_i \mid X, y_1, \dots, y_{i-1}; \theta)$$

$$\tag{1}$$

where $\mathbb{1}_{Hall(i)} \in \{0,1\}$ is an indicator variable taking the value 1 for all tokens **except** those enclosed by $\langle \text{SPAN} \rangle$ and $\langle /\text{UN} \rangle$. For tokens within these markers, $\mathbb{1}_{Hall(i)} = 0$. Note that this masking is applied to the targets rather than the inputs. We optimize model parameters θ using the loss in Equation 1. The full training procedure is described in section 4.

3.3 Retrospective Resampling

During inference, the model follows standard next-token prediction but continuously monitors the likelihood of </UN>, triggering retrospective resampling when that likelihood exceeds a pre-defined threshold (see Figure 3). Specifically, whenever </CN> or </UN> is generated (the end of a span), we compute the probability of </UN>, denoted as P(</UN>), across previous tokens. If P(</UN>) surpasses a predefined threshold τ , the model initiates a self-correction process via backtracking and retrospective resampling. Otherwise, generation proceeds normally, with , </CN> and </UN> tokens removed before presenting the final output.

Backtracking Strategies A critical challenge in self-correction is determining both (1) where to backtrack and (2) how to regenerate content. To determine where to backtrack to, our approach follows a hierarchical fallback strategy:

- 1. The model first backtracks to the most recent </CN>, which attempts to adjust only the local information to reduce the likelihood of hallucination.
- 2. If the issue persists after K local correction attempts, it is likely that the hallucination issue stems from earlier information in the sequence. Thus, we revert further, backtracking to the last sentence boundary (indicated by the last punctuation token).
- 3. If self-correction continues to fail after *N* total attempts, the output is finalized and returned to the user, along with an indication that a hallucination was detected, but could not be corrected.

Since $P(\langle /UN \rangle)$ is typically low (even under hallucinations), explicitly waiting for $\langle /UN \rangle$ to appear in the output is impractical. Instead, we set a confidence threshold τ , which allows proactive identification of hallucinated phrases before they fully form. The effect of τ selection is analyzed in subsection 4.2. After the backtracking has occurred, we leverage *rejection sampling* and *query rewriting* for self-correction.

Rejection Sampling Rejection sampling refines uncertain phrases by resampling multiple times at an increased temperature, seeking an alternative where $P(\langle/UN\rangle)$ remains below τ . The process continues until reaching a confident phrase (marked by $\langle/CN\rangle$) or exhausting the maximum resampling attempts. In this work, we make no attempts to "ban" the generation of the same tokens during the re-sampling process. This procedure, while potentially more efficient, often leads to issues where innocuous tokens such as "a" or "the" are banned, leading to disfluencies in the final generated text. Instead, we rely on the increased temperature to lead to new candidates over several repeated generations. While rejection sampling is effective for resolving localized hallucinations, its success depends on the ability of the model to generate valid alternatives within a reasonable number of attempts. In cases where repeated resampling fails to produce an acceptable phrase, the model may need to fall back on broader correction strategies, such as query rewriting, to address deeper inconsistencies in the generated content.

Query Rewriting In addition to rejection sampling, we found that "query rewriting" can provide stronger signals for VLMs to do self-correction. Query rewriting dynamically modifies the prompt to encourage better factual grounding. Specifically, the input prompt is augmented with a clarification hint:

<system-prompt> [<optional image>] <question> (Hint: potential incorrect phrases -> <placeholder>)

This prompt signals the model to reconsider flagged segments and generate a more reliable response. In addition to rejection sampling with increased temperature, which iteratively refines outputs by resampling under varied decoding conditions, query rewriting can directly influence the model's contextual

Table 1: Performance comparison of various hallucination reduction methods across various image captioning
benchmarks, which are commonly used to evaluate visual hallucinations in generative tasks for VLMs. This includes
the CHAIR-MSCOCO benchmarks from [53] and the generative subset of AMBER. † and ‡ mean that we reproduced
the results of these methods on CHAIR-MSCOCO and AMBER-G respectively. Otherwise, from [53] and [39].

Base VLM	Method Type	Method	CHAIR-	MSCOCO		AMBEI	R-G	G	
	51		$\overline{\mathrm{CHAIR}_i(\downarrow)}$	$\operatorname{CHAIR}_{s}(\downarrow)$	$\overrightarrow{\text{CHAIR}}(\downarrow)$	$\text{Cover}\left(\uparrow\right)$	Hall (\downarrow)	$\operatorname{Cog}\left(\downarrow\right)$	
	None		15.4	50.0	7.8	51.0	36.4	4.2	
		VCD [27]	14.9	48.6	-	-	-	-	
		OPERA [‡] [22]	14.6	47.8	7.3	49.6	32.0	3.5	
	Gen-Adjust	DoLA ^{† ‡} [15]	14.1	51.6	7.6	51.6	36.0	4.0	
		AGLA [3]	14.1	43.0	-	-	-	-	
		MEMVR [56]	13.0	46.6	-	-	-	-	
LLaVA-v1.5 7B [34]	w/ Train	EOS [53]	12.3	40.2	5.1	49.1	22.7	2.0	
		HALVA [39]	11.7	41.4	6.6	53.0	32.2	3.4	
		HA-DPO [54]	11.0	38.2	6.7	49.8	30.9	3.3	
	Post-hoc Refine	Woodpecker [†] [51]	14.8	45.8	6.9	48.9	30.4	3.6	
	Combination	REVERSE $(\tau = 0.003)$	10.3	37.0	6.0	52.2	30.4	3.0	
		$REVERSE_{(\tau = 0.0003)}$	6.1	13.6	4.0	26.9	10.2	0.9	
		None ^{† ‡}	14.4	52.0	7.8	53.1	36.6	3.9	
		DoLA ^{† ‡} [15]	13.8	51.8	7.9	53.1	38.4	4.1	
LLaVA-MORE 8B [16]		Woodpecker ^{† ‡} [51]	14.3	51.0	7.4	50.7	36.7	3.7	
		$REVERSE_{(\tau = 0.003)}$	12.2	42.4	6.5	54.8	35.5	3.9	
		REVERSE $(\tau = 0.0003)$	8.4	25.2	5.1	38.9	20.8	2.1	
		None ^{† ‡}	12.2	45.8	7.7	51.7	35.9	4.1	
Qwen2.5-VL ^{FT} 3B [6]		DoLA ^{† ‡} [15]	14.0	47.6	9.7	48.1	31.4	1.9	
		$\mathbf{REVERSE}_{(\tau=0.01)}$	10.5	39.4	7.5	51.5	34.4	3.6	

understanding by reformulating its input conditions. Since our training data includes hallucination-corrected phrase pairs, we randomly inject 20% of this query-rewriting prompt into the instruction-tuning process. This improves the model's ability to recognize the hint, making retrospective resampling more effective.

4 Experiments

Implementation Details We applied our method, REVERSE, on three VLM backbones: LLaVA-v1.5 (7B) [34], LLaVA-More (LLaVA with Llama-v3.1 8B) [16, 1], and Qwen2.5-VL (3B) [6]. Since LLaVA provides both its pre-trained model and instruction tuning data, we performed LoRA fine-tuning on the pre-trained model directly with our modified cross-entropy loss (see subsection 3.2) and the 1.3M-sample dataset for one epoch. In contrast, Qwen2.5-VL does not release its instruction tuning data. To enable a fair comparison, we perform full fine-tuning on the publicly available Qwen2.5-VL model using two alternatives: a 100k subset of LLaVA's instruction data and a matched subset from our dataset. Although a more direct evaluation using Qwen2.5-VL's original instruction tuning data and the augmentation method described in subsection 3.1 would be ideal, it is not feasible given the current release conditions. More details on training recipes are provided in Appendix F.

During inference, we apply retrospective resampling with different threshold values: $\tau = 0.003$ for LLaVAseries models and $\tau = 0.01$ for Qwen2.5-VL. These values are set per model backbone, as confidence scores across LLMs and VLMs are typically not calibrated and are rarely shared due to differences in training [24, 12]. To ensure fairness, we apply a consistent threshold per model across all evaluation datasets. Further discussion on how this controllable threshold affects model behavior is provided in subsection 4.2. For the correction mechanism, we allow up to a N = 50 total correction attempts, with local correction attempts of K=10. Additionally, we implement rejection sampling with a base temperature of T_0 , gradually increasing it with a step size of $\Delta T = 0.1$, capped at a maximum temperature of $T_0+0.5$: $T = \min(T + \Delta T, T_0+0.5)$.

Evaluation Protocol To evaluate our approach, we compare REVERSE with various hallucination mitigation methods, including training-free or training-based generative adjustment techniques [27, 22, 15, 3, 53, 39, 54, 56], and post-hoc verification with refinement [51]. All methods are evaluated on both VLM backbones under consistent settings, where we fix the decoding temperature at 0 and use only the base prompts provided by each dataset to ensure fair comparisons. Since REVERSE does stochastic sampling at inference time, we report the mean performance over 100 bootstrapped runs for robustness. The exact numbers with 95% confidence intervals are provided in Appendix E.

Table 2: Performance on HaloQuest [47]. FP, VC, and IC stand for false premise, visually challenging, and insufficient context, three subsets in the benchmark. We ablate the effect of a lower threshold on two models and find that REVERSE improves performance on unanswerable questions without the need for specialized training.

Table 3: Performance on MMHal-Bench [40]. Results re-implemented by us are marked with [†]. Consistent with findings on HaloQuest, applying a lower threshold ($\tau = 0.0003$) in REVERSE enables the VLM to better handle false-premise and unanswerable questions, which are common in MMHal. It achieves higher scores and lower hallucination rates, even without training on these QA pairs.

Method	Avg. Acc. (\uparrow)	FP Acc.	VC Acc.	IC Acc.	x. <u>lucination rates, even without training on these QA pairs</u>			
LLaVA-v1.5 7B					Base VLM	Method	Score (\uparrow)	Hall. Rate (\downarrow)
None [†]	22.6	17.1	39.5	10.7	LLaVA-v1.07B	LLaVA-RLHF [40]	2.05	0.68
DoLA [†] [15]	22.9	17.2	40.1	11.6		None [34]	2.11	0.54
HALVA [†] [39]	23.9	21.1	37.4	10.7		HACL [23]	2.13	0.50
$\mathbf{REVERSE}_{(\tau=0.003)}$	30.7	31.8	31.5	26.9		HA-DPO [54]	1.97	0.60
$REVERSE_{(\tau = 0.0003)}$	32.3	29.4	18.7	58.8		EOS [53]	2.03	0.59
					LLaVA-v1.5 7B	HALVA [39]	2.25	0.54
LLaVA-MORE 8B					LLavA=v1.57D	DoLA [†] [15]	2.33	0.56
None [†]	22.4	15.8	43.4	7.4		Woodpecker [†] [51]	2.19	0.58
$DoLA^{\dagger}$ [15]	22.8	15.5	45.1	7.4		$REVERSE_{(\tau=0.003)}$) 2.56	0.47
$\mathbf{REVERSE}_{(\tau = 0.003)}$	26.7	30.0	31.3	11.7		$REVERSE_{(\tau=0.000)}$	₃₎ 3.28	0.30
$\mathbf{REVERSE}_{(\tau = 0.0003)}$	36.7	39.5	30.9	38.1	-	None [†]	2.50	0.53
Qwen2.5-VL ^{FT} 3B						DoLA [†] [15]	2.54	0.51
-					LLaVA-MORE 8B	Woodpecker [†] [51]	2.28	0.58
None [†]	33.5	25.4	51.6	26.4		$REVERSE_{(\tau=0.003)}$	2.28	0.54
DoLA [†] [15]	27.4	16.5	51.1	19.0		$REVERSE_{(\tau=0.000)}$	₃₎ 2.93	0.40
$\mathbf{REVERSE}_{(\tau=0.01)}$	45.1	42.9	41.8	55.5		None [†]	2.89	0.43
GPT-40	63.2	65.2	55.2	68.7	Qwen2.5-VLFT 3B	$DoLA^{\dagger}$ [15]	2.72	0.45
Gemini 1.5 Pro	77.9	83.7	56.3	92.5	2	REVERSE $(\tau = 0.01)$	3.15	0.40

Our evaluation dataset covers several standard VQA tasks aimed at assessing visual hallucination, with a primary focus on image captioning and open-ended question answering. While discriminative tasks, binary (Yes/No) questions targeting object, attributes, and spatial understanding, are also common, backtracking provides limited benefit in such settings, which have been noted to offer less diagnostic insight into VLM hallucinations [7, 39]. We include results on these tasks in Appendix E for completeness.

For image captioning, we use CHAIR-MSCOCO [38, 53] and the generative subset of AMBER [45] (denoted as AMBER-G). CHAIR-MSCOCO evaluates object hallucination using the CHAIR score, which measures the degree of misalignment between objects mentioned in a model-generated caption and objects actually present in the image. It is defined as 1 minus the intersection over union (IoU) between the sets of mentioned and ground-truth objects. We report both CHAIR_i, which aggregates the CHAIR score across all object instances, and CHAIR_s, which quantifies the proportion of images where at least one hallucination occurs. For AMBER-G, we report four key metrics: CHAIR, Coverage (Cover), Hallucination (Hall), and Cognition (Cog). CHAIR is the same as CHAIR_i above, and Coverage measures how well the caption mentions all objects in the image, similar to recall. The definitions of the remaining two metrics and further details on these datasets are provided in Appendix D.

For open-ended question answering, we evaluate on MMHal-Bench [40] and HaloQuest [47], which generally test VLMs on false-premise questions, questions with insufficient visual evidence, and visually complex queries. Following standard evaluation protocols, we assess MMHal-Bench responses using gpt-4-0314 and HaloQuest with Gemini-1.5-Pro, as the original paper used Gemini-1.0-Pro, which is no longer available. These benchmarks require models to generate free-form text answers, testing their ability to comprehend and reason about visual content in an open-ended manner.

4.1 Experimental Results

Image Captioning Tasks Table 1 presents results on image captioning tasks. With the default parameters, our method achieves the best results on LLaVA-series and Qwen2.5-VL, reducing the CHAIR_i value by up to 12% on CHAIR-MSCOCO and AMBER-G compared to the best existing methods. On LLaVA-v1.5-7B, training-free methods underperform relative to fine-tuned approaches. DoLA [15] reduces hallucinations for LLaMA-based models but does not generalize well to Qwen2.5-VL. EOS [53] performs well on AMBER-G, likely because it encourages the model to produce more concise captions, leading to less informative outputs and reduced coverage. The post-hoc refinement method, Woodpecker [51], employs a multi-stage process for verification and correction; however, its one-time correction approach may suffer from error propagation, limiting its effectiveness. In contrast, REVERSE generalizes across models and supports threshold-based tuning to balance hallucination and coverage (more studies in subsection 4.2). Figure 4 presents qualitative

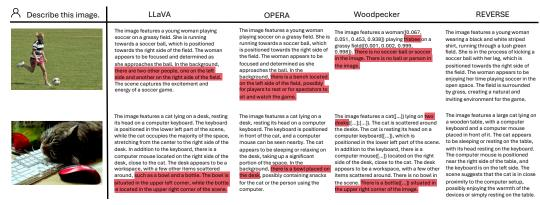


Figure 4: **Qualitative Examples of different Methods.** When generating captions for an image, LLaVA, OPERA, and Woodpecker tend to hallucinate non-existing objects. REVERSE generates correct captions of similar length. Additional qualitative results are provided in Appendix E.

results using four different methods. LLaVA-v1.5-7B, OPERA, and Woodpecker hallucinate non-existing objects, while REVERSE can generate the correct caption without reducing caption length too much.

Open-ended Question Answering We evaluate REVERSE on MMHal-Bench and HaloQuest, two open-ended VQA benchmarks containing lots of questions with false premises or insufficient context. These examples require the model to either refuse or correct the query. For these questions, we observed that REVERSE often produces empty responses and we interpret this behavior as the model identifying the query as unanswerable. In all such cases, we apply query rewriting with the prompt: "For this question, please point out the false premises or note what information is missing, rather than answering it directly." The complete mechanism for handling unanswerable questions is given in Appendix F.

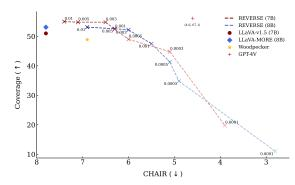
As shown in Table 3 and Table 2, REVERSE improves accuracy by up to 10% on MMHal-Bench and 34% on HaloQuest compared with the SOTA models using default hyperparameters (τ =0.003 for LLaVA series and τ =0.01 for Qwen2.5-VL). Most of the gains come from better handling of false-premise and insufficient-context questions. However, performance on visually challenging questions decreases as the model adopts a more cautious approach and avoids speculative answers, even when they may be correct. Additional experiments with LLaVA show that lowering the threshold further (e.g., τ =0.0003) increases conservativeness and boosts performance on ambiguous queries, without requiring task-specific fine-tuning.

4.2 Discussions

We conduct additional experiments on two LLaVA models to examine key aspects of our method, including ablation studies, trade-offs between expressiveness and performance, efficiency versus accuracy, and the effect of temperature. Potential limitations and broader social impacts are discussed in Appendix C.

Ablation Studies We conduct ablation studies to evaluate the contributions of different components of our method, as shown in Table 4. Comparing the first and second rows, we observe that hallucination-aware training alone already improves performance across all metrics, outperforming existing VLMs. We hypothesize that this improvement arises from the model's ability to contrast positive and negative phrases, effectively learning to distinguish between </CN> and </UN> during training—a mechanism that may be similar to DPO [37]. This finding suggests a potential research direction for future work. Interestingly, even a naive rejection sampling strategy reduces CHAIR hallucination scores by 1.2. When combined with query rewriting, the coverage improves by a further 1.2 points, indicating that rewriting helps the model explore alternative phrasing and correct itself more effectively.

Trade-offs Between Expressiveness and De-Hallucination As discussed in subsection 3.3, a key component of our retrospective resampling method is the predefined threshold τ . When the predicted probability of </UN> exceeds τ , the model triggers backtracking and self-correction. Figure 5 presents an analysis of the effect of τ on two VLMs. The 2D plot illustrates the performance trade-off between CHAIR (hallucination metric) and coverage across different threshold values. Based on our experiments, we selected $\tau = 0.003$ as a global threshold for image captioning and other generative tasks, as it represents the peak of the performance frontier. Compared with prior hallucination reduction methods, REVERSE enables us to dynamically adjust the balance between expressiveness and trustworthiness. Notably, with a relatively high threshold of $\tau = 0.01$, our method already surpasses the base VLMs (LLaVA-v1.5 and



CHAIR (1) Coverage (1) Coverage

Figure 5: This plot illustrates the trade-off between CHAIR (\downarrow) and Coverage (\uparrow) across different threshold values. REVERSE is the first controllable VLM allowing for such tradeoffs.

Figure 6: Increasing temperature is expected to encourage models to mention more objects and details at the cost of higher hallucination risk. REVERSE achieves the best tradeoff between expressiveness and hallucination, maintaining high coverage while surpassing all baselines on CHAIR.

Table 4: Ablation studies demonstrate that hallucination-aware training enhances VLM performance across all metrics, achieving higher coverage and lower hallucination scores. Moreover, our retrospective resampling (with default $\tau = 0.003$) further reduces hallucination, with each component contributing to overall improvement.

Components	CHA	R (↓) Cover	(\uparrow) Hall (\downarrow)	$\mathbf{Cog}(\downarrow$
LLaVA-v1.5-7B	7	8 51.	0 36.4	4.2
+ Hall-aware Training	7	2 53.	2 36.3	3.4
+ Rejection Sampling	6	0 51	0 30.5	3.0
+ Query Rewriting	6	0 52.	2 30.4	3.0

LLaVA-MORE) in both hallucination reduction and content coverage. Moreover, with a lower threshold ($\tau = 0.0001$), our model can even outperform GPT-4V in hallucination control.

Trade-offs Between Inference Efficiency and De-Hallucination REVERSE combines online self-verification with re-generation, introducing minimal computational overhead. To assess this, we analyze 1,004 samples from the AMBER-G test set. Verification is triggered in only 63% of cases and is highly efficient, relying on lightweight logit-based checks as opposed to a heavy pipeline in prior post-hoc verification method [51]. In the remaining 37% where verification is skipped, the CHAIR score is already low (5.1 vs. the average of 7.2), indicating that our verification can identify and skip high-quality outputs.

Among the 63% of cases where backtracking is triggered, no grounded noun phrases are mistakenly corrected to hallucinated ones. Approximately 1.5% of all cases contain hallucinations, over half of which are resolved with a single re-generation round. Furthermore, re-generation can be optimized by reusing KV-cache [43, 25], eliminating the need to recompute the full prefix. Overall, the self-correction loop in RE-VERSE is computationally affordable, and its effectiveness is demonstrated in Table 1, Table 2, and Table 3.

Impact of Temperature on Hallucination and Coverage We also analyze how temperature settings affect hallucination rates and object coverage in generated outputs. In this experiment, we use LLaVA-v1.5-7B as the backbone and increase the number of local correction attempts (K) while keeping all other parameters in REVERSE unchanged. As shown in Figure 6, REVERSE is robust to increasing temperature. For tasks such as image captioning, a higher temperature is often desirable to enhance diversity in generated descriptions. However, existing methods not only suffer from increased hallucinations at higher temperatures but also exhibit a decline in object coverage. In contrast, REVERSE balances expressiveness and reliability—slightly reducing hallucination while improving object coverage as temperature increases.

5 Conclusion

In this paper, we introduced REVERSE, a framework that reduces hallucinations in Vision-Language Models by combining hallucination-aware training with retrospective resampling. REVERSE achieves up to 12% improvement on image CHAIR-MSCOCO and 34% on HaloQuest over existing SOTA methods. While preliminary, REVERSE highlights the potential of self-correction in multimodal models. Future work may explore integrating structured verification and causal reasoning to further reduce hallucinations. As multimodal AI progresses, we see self-verification and retrospective techniques as a promising direction for building more trustworthy systems.

Acknowledgments

We thank Shalini Ghosh and Konpat Preechakul for their invaluable feedback during the discussions. Authors, as part of their affiliation with UC Berkeley, were supported in part by the National Science Foundation, US Department of Defense, and/or the Berkeley Artificial Intelligence Research (BAIR) industrial alliance program, as well as gifts from Amazon. Sky Computing Lab is supported by gifts from Accenture, AMD, Anyscale, Cisco, Google, IBM, Intel, Intesa Sanpaolo, Lambda, Microsoft, NVIDIA, Samsung SDS, SAP, and VMware. This research was also developed with funding from the Defense Advanced Research Projects Agency (DARPA) under Contract No(s). FA8650-23-C-7316 and HR0011-25-3-0133. The views, opinions and/or findings expressed are those of the author and should not be interpreted as representing the official views or policies of any sponsor, the Department of Defense, or the U.S. Government.

References

- [1] Meta AI. Introducing meta llama 3: The most capable openly available llm to date, 2024. URL https://ai.meta.com/blog/meta-llama-3/.
- [2] Jean-Baptiste Alayrac, Jeff Donahue, Pauline Luc, Antoine Miech, Iain Barr, Yana Hasson, Karel Lenc, Arthur Mensch, Katherine Millican, Malcolm Reynolds, et al. Flamingo: a visual language model for few-shot learning. Advances in neural information processing systems, 35:23716–23736, 2022.
- [3] Wenbin An, Feng Tian, Sicong Leng, Jiahao Nie, Haonan Lin, QianYing Wang, Guang Dai, Ping Chen, and Shijian Lu. Agla: Mitigating object hallucinations in large vision-language models with assembly of global and local attention. arXiv preprint arXiv:2406.12718, 2024.
- [4] A Anthropic. The claude 3 model family: Opus, sonnet, haiku; 2024. URL https://www-cdn. anthropic. com/de8ba9b01c9ab7cbabf5c33b80b7bbc618857627/Model_Card_Claude_3. pdf, 2024.
- [5] Jinze Bai, Shuai Bai, Yunfei Chu, Zeyu Cui, Kai Dang, Xiaodong Deng, Yang Fan, Wenbin Ge, Yu Han, Fei Huang, et al. Qwen technical report. arXiv preprint arXiv:2309.16609, 2023.
- [6] Shuai Bai, Keqin Chen, Xuejing Liu, Jialin Wang, Wenbin Ge, Sibo Song, Kai Dang, Peng Wang, Shijie Wang, Jun Tang, et al. Qwen2. 5-vl technical report. arXiv preprint arXiv:2502.13923, 2025.
- [7] Zechen Bai, Pichao Wang, Tianjun Xiao, Tong He, Zongbo Han, Zheng Zhang, and Mike Zheng Shou. Hallucination of multimodal large language models: A survey. arXiv preprint arXiv:2404.18930, 2024.
- [8] Emily M Bender, Timnit Gebru, Angelina McMillan-Major, and Shmargaret Shmitchell. On the dangers of stochastic parrots: Can language models be too big? In *Proceedings of the 2021 ACM conference on fairness, accountability, and transparency*, pages 610–623, 2021.
- [9] Shruti Bhargava and David Forsyth. Exposing and correcting the gender bias in image captioning datasets and models. *arXiv preprint arXiv:1912.00578*, 2019.
- [10] Ali Furkan Biten, Lluís Gómez, and Dimosthenis Karatzas. Let there be a clock on the beach: Reducing object hallucination in image captioning. In *Proceedings of the IEEE/CVF Winter Conference on Applications of Computer Vision (WACV)*, pages 1381–1390, January 2022.
- [11] Tom Brown, Benjamin Mann, Nick Ryder, Melanie Subbiah, Jared D Kaplan, Prafulla Dhariwal, Arvind Neelakantan, Pranav Shyam, Girish Sastry, Amanda Askell, et al. Language models are few-shot learners. Advances in neural information processing systems, 33:1877–1901, 2020.
- [12] Lihu Chen, Alexandre Perez-Lebel, Fabian M. Suchanek, and Gaël Varoquaux. Reconfidencing LLMs from the grouping loss perspective. In Yaser Al-Onaizan, Mohit Bansal, and Yun-Nung Chen, editors, *Findings of the Association for Computational Linguistics: EMNLP 2024*, pages 1567–1581, Miami, Florida, USA, November 2024. Association for Computational Linguistics. doi: 10.18653/ v1/2024.findings-emnlp.85. URL https://aclanthology.org/2024.findings-emnlp.85/.
- [13] Lin Chen, Jinsong Li, Xiaoyi Dong, Pan Zhang, Conghui He, Jiaqi Wang, Feng Zhao, and Dahua Lin. Sharegpt4v: Improving large multi-modal models with better captions. In *European Conference* on Computer Vision, pages 370–387. Springer, 2024.

- [14] Yu-Neng Chuang, Helen Zhou, Prathusha Sarma, Parikshit Gopalan, John Boccio, Sara Bolouki, and Xia Hu. Learning to route llms with confidence tokens. arXiv preprint arXiv:2410.13284, 2025.
- [15] Yung-Sung Chuang, Yujia Xie, Hongyin Luo, Yoon Kim, James R. Glass, and Pengcheng He. Dola: Decoding by contrasting layers improves factuality in large language models. In *The Twelfth International Conference on Learning Representations*, 2024. URL https://openreview.net/forum?id=Th6NyL07na.
- [16] Federico Cocchi, Nicholas Moratelli, Davide Caffagni, Sara Sarto, Lorenzo Baraldi, Marcella Cornia, and Rita Cucchiara. LLaVA-MORE: A Comparative Study of LLMs and Visual Backbones for Enhanced Visual Instruction Tuning, 2025.
- [17] Roi Cohen, Konstantin Dobler, Eden Biran, and Gerard de Melo. I don't know: Explicit modeling of uncertainty with an [IDK] token. In *The Thirty-eighth Annual Conference on Neural Information Processing Systems*, 2024. URL https://openreview.net/forum?id=WcOvlQuoLb.
- [18] Chaoyou Fu, Peixian Chen, Yunhang Shen, Yulei Qin, Mengdan Zhang, Xu Lin, Jinrui Yang, Xiawu Zheng, Ke Li, Xing Sun, et al. Mme: A comprehensive evaluation benchmark for multimodal large language models. arXiv preprint arXiv:2306.13394, 2023.
- [19] Lisa Anne Hendricks, Kaylee Burns, Kate Saenko, Trevor Darrell, and Anna Rohrbach. Women also snowboard: Overcoming bias in captioning models. In *Proceedings of the European conference* on computer vision (ECCV), pages 771–787, 2018.
- [20] Yusuke Hirota, Yuta Nakashima, and Noa Garcia. Gender and racial bias in visual question answering datasets. In *Proceedings of the 2022 ACM Conference on Fairness, Accountability, and Transparency*, pages 1280–1292, 2022.
- [21] Matthew Honnibal, Ines Montani, Sofie Van Landeghem, and Adriane Boyd. spacy: Industrialstrength natural language processing in python, 2020. URL https://spacy.io/.
- [22] Qidong Huang, Xiaoyi Dong, Pan Zhang, Bin Wang, Conghui He, Jiaqi Wang, Dahua Lin, Weiming Zhang, and Nenghai Yu. Opera: Alleviating hallucination in multi-modal large language models via over-trust penalty and retrospection-allocation. In *Proceedings of the IEEE/CVF Conference* on Computer Vision and Pattern Recognition, pages 13418–13427, 2024.
- [23] Chaoya Jiang, Haiyang Xu, Mengfan Dong, Jiaxing Chen, Wei Ye, Ming Yan, Qinghao Ye, Ji Zhang, Fei Huang, and Shikun Zhang. Hallucination augmented contrastive learning for multimodal large language model. In *Proceedings of the IEEE/CVF Conference on Computer Vision and Pattern Recognition*, pages 27036–27046, 2024.
- [24] Abhishek Kumar, Robert Morabito, Sanzhar Umbet, Jad Kabbara, and Ali Emami. Confidence under the hood: An investigation into the confidence-probability alignment in large language models. arXiv preprint arXiv:2405.16282, 2024.
- [25] Woosuk Kwon, Zhuohan Li, Siyuan Zhuang, Ying Sheng, Lianmin Zheng, Cody Hao Yu, Joseph Gonzalez, Hao Zhang, and Ion Stoica. Efficient memory management for large language model serving with pagedattention. In *Proceedings of the 29th Symposium on Operating Systems Principles*, pages 611–626, 2023.
- [26] Xin Lai, Zhuotao Tian, Yukang Chen, Yanwei Li, Yuhui Yuan, Shu Liu, and Jiaya Jia. Lisa: Reasoning segmentation via large language model. In *Proceedings of the IEEE/CVF Conference* on Computer Vision and Pattern Recognition, pages 9579–9589, 2024.
- [27] Sicong Leng, Hang Zhang, Guanzheng Chen, Xin Li, Shijian Lu, Chunyan Miao, and Lidong Bing. Mitigating object hallucinations in large vision-language models through visual contrastive decoding. In Proceedings of the IEEE/CVF Conference on Computer Vision and Pattern Recognition, pages 13872–13882, 2024.
- [28] Junnan Li, Dongxu Li, Silvio Savarese, and Steven Hoi. Blip-2: Bootstrapping language-image pre-training with frozen image encoders and large language models. In *International conference* on machine learning, pages 19730–19742. PMLR, 2023.

- [29] Yifan Li, Yifan Du, Kun Zhou, Jinpeng Wang, Wayne Xin Zhao, and Ji-Rong Wen. Evaluating object hallucination in large vision-language models, 2023.
- [30] Tsung-Yi Lin, Michael Maire, Serge Belongie, James Hays, Pietro Perona, Deva Ramanan, Piotr Dollár, and C Lawrence Zitnick. Microsoft coco: Common objects in context. In *Computer vision–ECCV 2014: 13th European conference, zurich, Switzerland, September 6-12, 2014, proceedings, part v 13*, pages 740–755. Springer, 2014.
- [31] Aixin Liu, Bei Feng, Bing Xue, Bingxuan Wang, Bochao Wu, Chengda Lu, Chenggang Zhao, Chengqi Deng, Chenyu Zhang, Chong Ruan, et al. Deepseek-v3 technical report. arXiv preprint arXiv:2412.19437, 2024.
- [32] Fuxiao Liu, Kevin Lin, Linjie Li, Jianfeng Wang, Yaser Yacoob, and Lijuan Wang. Mitigating hallucination in large multi-modal models via robust instruction tuning. In *The Twelfth International Conference on Learning Representations*, 2023.
- [33] Haotian Liu, Chunyuan Li, Qingyang Wu, and Yong Jae Lee. Visual instruction tuning. In *NeurIPS*, 2023.
- [34] Haotian Liu, Chunyuan Li, Yuheng Li, and Yong Jae Lee. Improved baselines with visual instruction tuning. In *Proceedings of the IEEE/CVF Conference on Computer Vision and Pattern Recognition* (CVPR), pages 26296–26306, June 2024.
- [35] OpenAI. Hello gpt-40, 2024. URL https://openai.com/index/hello-gpt-40/.
- [36] Suzanne Petryk, David Chan, Anish Kachinthaya, Haodi Zou, John Canny, Joseph Gonzalez, and Trevor Darrell. ALOHa: A new measure for hallucination in captioning models. In Kevin Duh, Helena Gomez, and Steven Bethard, editors, *Proceedings of the 2024 Conference of the North American Chapter of the Association for Computational Linguistics: Human Language Technologies (Volume 2: Short Papers)*, pages 342–357, Mexico City, Mexico, June 2024. Association for Computational Linguistics. doi: 10.18653/v1/2024.naacl-short.30. URL https://aclanthology.org/2024.naacl-short.30/.
- [37] Rafael Rafailov, Archit Sharma, Eric Mitchell, Christopher D Manning, Stefano Ermon, and Chelsea Finn. Direct preference optimization: Your language model is secretly a reward model. Advances in Neural Information Processing Systems, 36:53728–53741, 2023.
- [38] Anna Rohrbach, Lisa Anne Hendricks, Kaylee Burns, Trevor Darrell, and Kate Saenko. Object hallucination in image captioning. In Ellen Riloff, David Chiang, Julia Hockenmaier, and Jun'ichi Tsujii, editors, *Proceedings of the 2018 Conference on Empirical Methods in Natural Language Processing*, pages 4035–4045, Brussels, Belgium, October-November 2018. Association for Computational Linguistics. doi: 10.18653/v1/D18-1437. URL https://aclanthology.org/D18-1437/.
- [39] Pritam Sarkar, Sayna Ebrahimi, Ali Etemad, Ahmad Beirami, Sercan O Arik, and Tomas Pfister. Data-augmented phrase-level alignment for mitigating object hallucination. In *The Thirteenth International Conference on Learning Representations*, 2025. URL https://openreview.net/forum?id=yG1fW8igzP.
- [40] Zhiqing Sun, Sheng Shen, Shengcao Cao, Haotian Liu, Chunyuan Li, Yikang Shen, Chuang Gan, Liangyan Gui, Yu-Xiong Wang, Yiming Yang, Kurt Keutzer, and Trevor Darrell. Aligning large multimodal models with factually augmented RLHF. In Lun-Wei Ku, Andre Martins, and Vivek Srikumar, editors, *Findings of the Association for Computational Linguistics: ACL 2024*, pages 13088– 13110, Bangkok, Thailand, August 2024. Association for Computational Linguistics. doi: 10.18653/ v1/2024.findings-acl.775. URL https://aclanthology.org/2024.findings-acl.775/.
- [41] Peter Tong, Ellis Brown, Penghao Wu, Sanghyun Woo, Adithya Jairam Vedagiri IYER, Sai Charitha Akula, Shusheng Yang, Jihan Yang, Manoj Middepogu, Ziteng Wang, et al. Cambrian-1: A fully open, vision-centric exploration of multimodal llms. *Advances in Neural Information Processing Systems*, 37:87310–87356, 2024.
- [42] Hugo Touvron, Thibaut Lavril, Gautier Izacard, Xavier Martinet, Marie-Anne Lachaux, Timothée Lacroix, Baptiste Rozière, Naman Goyal, Eric Hambro, Faisal Azhar, Aurelien Rodriguez, Armand Joulin, Edouard Grave, and Guillaume Lample. Llama: Open and efficient foundation language models, 2023. URL https://arxiv.org/abs/2302.13971.

- [43] Shubham Ugare, Rohan Gumaste, Tarun Suresh, Gagandeep Singh, and Sasa Misailovic. Itergen: Iterative semantic-aware structured LLM generation with backtracking. In *The Thirteenth International Conference on Learning Representations*, 2025. URL https://openreview.net/forum?id=ac93gRzxxV.
- [44] Angelina Wang, Alexander Liu, Ryan Zhang, Anat Kleiman, Leslie Kim, Dora Zhao, Iroha Shirai, Arvind Narayanan, and Olga Russakovsky. Revise: A tool for measuring and mitigating bias in visual datasets. *International Journal of Computer Vision*, 130(7):1790–1810, 2022.
- [45] Junyang Wang, Yuhang Wang, Guohai Xu, Jing Zhang, Yukai Gu, Haitao Jia, Ming Yan, Ji Zhang, and Jitao Sang. An llm-free multi-dimensional benchmark for mllms hallucination evaluation. arXiv preprint arXiv:2311.07397, 2023.
- [46] XuDong Wang, Shaolun Zhang, Shufan Li, Kehan Li, Konstantinos Kallidromitis, Yusuke Kato, Kazuki Kozuka, and Trevor Darrell. SegLLM: Multi-round reasoning segmentation with large language models. In *The Thirteenth International Conference on Learning Representations*, 2025. URL https://openreview.net/forum?id=Pm1NXHgzyf.
- [47] Zhecan Wang, Garrett Bingham, Adams Wei Yu, Quoc V Le, Thang Luong, and Golnaz Ghiasi. Haloquest: A visual hallucination dataset for advancing multimodal reasoning. In *European Conference on Computer Vision*, pages 288–304. Springer, 2024.
- [48] Spencer Whitehead, Suzanne Petryk, Vedaad Shakib, Joseph Gonzalez, Trevor Darrell, Anna Rohrbach, and Marcus Rohrbach. Reliable visual question answering: Abstain rather than answer incorrectly. In *European Conference on Computer Vision*, pages 148–166. Springer, 2022.
- [49] Tsung-Han Wu, Giscard Biamby, David Chan, Lisa Dunlap, Ritwik Gupta, Xudong Wang, Joseph E Gonzalez, and Trevor Darrell. See say and segment: Teaching lmms to overcome false premises. In *Proceedings of the IEEE/CVF Conference on Computer Vision and Pattern Recognition*, pages 13459–13469, 2024.
- [50] Tsung-Han Wu, Giscard Biamby, Jerome Quenum, Ritwik Gupta, Joseph E. Gonzalez, Trevor Darrell, and David Chan. Visual haystacks: A vision-centric needle-in-a-haystack benchmark. In *The Thirteenth International Conference on Learning Representations*, 2025. URL https://openreview.net/forum?id=9JCNPFL1f9.
- [51] Shukang Yin, Chaoyou Fu, Sirui Zhao, Tong Xu, Hao Wang, Dianbo Sui, Yunhang Shen, Ke Li, Xing Sun, and Enhong Chen. Woodpecker: Hallucination correction for multimodal large language models. *Science China Information Sciences*, 67(12):220105, 2024.
- [52] Tianyu Yu, Yuan Yao, Haoye Zhang, Taiwen He, Yifeng Han, Ganqu Cui, Jinyi Hu, Zhiyuan Liu, Hai-Tao Zheng, Maosong Sun, and Tat-Seng Chua. Rlhf-v: Towards trustworthy mllms via behavior alignment from fine-grained correctional human feedback. In *Proceedings of the IEEE/CVF Conference on Computer Vision and Pattern Recognition (CVPR)*, pages 13807–13816, June 2024.
- [53] Zihao Yue, Liang Zhang, and Qin Jin. Less is more: Mitigating multimodal hallucination from an EOS decision perspective. In Lun-Wei Ku, Andre Martins, and Vivek Srikumar, editors, *Proceedings of the 62nd Annual Meeting of the Association for Computational Linguistics (Volume 1: Long Papers)*, pages 11766–11781, Bangkok, Thailand, August 2024. Association for Computational Linguistics. doi: 10.18653/v1/2024.acl-long.633. URL https://aclanthology.org/2024.acl-long.633/.
- [54] Zhiyuan Zhao, Bin Wang, Linke Ouyang, Xiaoyi Dong, Jiaqi Wang, and Conghui He. Beyond hallucinations: Enhancing lvlms through hallucination-aware direct preference optimization. arXiv preprint arXiv:2311.16839, 2023.
- [55] Yiyang Zhou, Chenhang Cui, Jaehong Yoon, Linjun Zhang, Zhun Deng, Chelsea Finn, Mohit Bansal, and Huaxiu Yao. Analyzing and mitigating object hallucination in large vision-language models. In *The Twelfth International Conference on Learning Representations*, 2024. URL https://openreview.net/forum?id=oZDJKT10Ue.
- [56] Xin Zou, Yizhou Wang, Yibo Yan, Sirui Huang, Kening Zheng, Junkai Chen, Chang Tang, and Xuming Hu. Look twice before you answer: Memory-space visual retracing for hallucination mitigation in multimodal large language models. arXiv preprint arXiv:2410.03577, 2024.

Appendix

The appendix consists of the following further discussion:

- Appendix A provides links to the released code, model checkpoints, and dataset.
- Appendix B describes the dataset that we constructed containing (</UN>) and (</CN>) tokens.
- Appendix C discusses the potential limitations and social impact of this work.
- Appendix D describes the evaluation datasets and metrics.
- Appendix E provides more qualitative and quantitative results.
- Appendix F details the training and evaluation implementation for REVERSE.

A Code and Model Release

The project website is available at: https://reverse-vlm.github.io. The code for REVERSE is released under the MIT license at https://github.com/tsunghan-wu/reverse_vlm. It builds upon the Apache 2.0-licensed codebases of LLaVA [33] and LLaVA-MORE [16], as well as the Qwen license associated with Qwen2.5-VL [6].

We also release model checkpoints of REVERSE (based on LLaVA-v1.5, LLaVA-MORE, and Qwen2.5-VL), along with a 1.3M-sample semi-synthetic dataset, at Hugging Face. Both the checkpoints and dataset are released under the MIT license. The dataset contains elements adapted from LLaVA [33], which is licensed under the Creative Commons Attribution 4.0 International License. Use of the dataset complies with OpenAI's usage policy.

B Dataset Details

In the construction of the dataset, the automatically annotated phrases include all noun phrases (multilingual support) and a set of predefined keywords relevant to the task, such as "Yes" or "No." We maintain a skip list to prevent the model from marking common but uninformative phrases, like "in the image." Noun phrases with their corresponding prefix prepositions are automatically extracted using Part-of-Speech (POS) tagging tools [21], and the full data curation pipeline is in Figure A.1. The skip list is in Figure A.3. In this work, we only annotate model response phrases rather than the questions. We also show the prompt for constructing negative phrases for general questions in the following pages.

To further enhance dataset quality and balance, we validate that all tokens are tagged properly and then redistribute positive and negative answers. The final image distribution of our data composition is the same as the original LLaVA-v1.5-665k dataset as shown in Figure A.2.

C Limitations and Societal Impact

Our 1.3M Dataset: We synthesize a 1.3M-sample, hallucination-aware instruction tuning dataset. While effective as a proof-of-concept (shown in Table 1, Table 2), it has several limitations. First, as with LLaVA's dataset, ours lacks coverage of edge cases (e.g., insufficient context, false premises) and noisy labels, which is an issue recently addressed in newer datasets [13, 41]. Second, our data augmentation uses GPT-40-mini, which may introduce bias or limited coverage. Finally, our dataset includes subsets from existing sources like MS-COCO, which contain known biases (e.g., gender, race, geography) [19, 9, 20, 44]. Future work should aim to develop more comprehensive, higher-quality datasets with reduced bias.

REVERSE-VLMs: REVERSE is a generalizable framework applicable to models like LLaVA-v1.5, LLaVA-MORE, and Qwen2.5-VL. It significantly reduces hallucination with minimal loss in expressiveness and efficiency (shown in Table 1, Table 2). However, it does not improve performance on discriminative VQA tasks (see Table A.1) as the backtracking methods generally didn't help further reasoning. Future work can explore integrating REVERSE with existing de-hallucination techniques to improve such tasks. As a well studied problem, REVERSE carries risks of misuse just like other VLMs [8, 33, 34]. We adopt existing safety mechanisms from upstream models (i.e., LLaVA-v1.5 [34], LLaVA-MORE [16], and Qwen2.5-VL [6]), and provide a fully open-source release with training details.

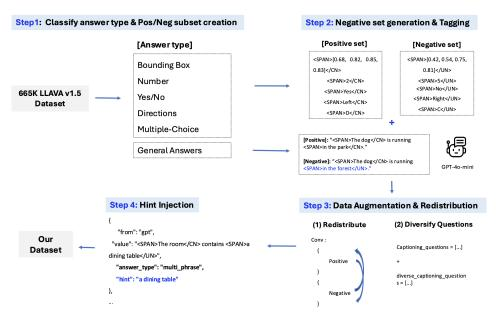


Figure A.1: The data generation pipeline for our 1.3M instruction-tuning data.

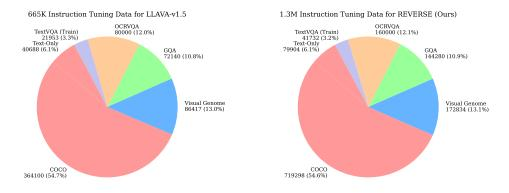


Figure A.2: Comparison between LLaVA-v1.5-665k and our 1.3M instruction tuning dataset

what, where, which, who, whom, whose, why, how,
What, Where, Which, Who, Whom, Whose, Why, How,
that, this, these, those, That, This, These, Those,
he, she, it, we, you, they, me, him, her, us, them, I,
He, She, It, We, You, They, Me, Him, Her, Us, Them, I,
my, your, his, her, its, our, their, mine, yours, ours, theirs,
My, Your, His, Her, Its, Our, Their, Mine, Yours, Ours, Theirs,
a, an, the, A, An, The,
in the image, the image, The image, In the image,
in the picture, the picture, The picture, In the picture.

Figure A.3: Words that we skip during data processing to ensure high-quality hallucination generation

Prompt Used to Construct Negative Sets of General-Purpose Answers

Given one provided question-answer pair, please select one of the tagged segments (...) in the "answer" and replace it with an alternative that captures a similar aspect but differs in meaning (e.g., varying noun phrases, numbers, keywords, etc.) appropriate for a typical context to create hard, incorrect negative samples. These substitutions should:

- Use a word that differs visually distinct from the original word
- Belongs to the same superclass or broader category as the original answer (e.g. both animals/fruits etc.) but the meaning should change significantly
- Don't change the first word if that already appears in the question

Please explain the reasoning first and then return the original word/phrase and the substituted one. Provide your answer in the following JSON format:

```
{
  "Reasoning": "Provide an explanation of why a specific word or phrase was chosen
for substitution and the rationale behind the chosen alternative",
  "Output": ["Original Text", "Alternative"]
}
# Here are good examples of the task
  "Reasoning": "In the provided answer, the phrase '<SPAN>A red plastic cup</SPAN>'
    describes a specific type of object (a cup) that is used in a context (likely related to beverages), and it is paired with another object ('a clear straw').
    To create a hard, incorrect negative sample, I chose to substitute this phrase
    with '<SPAN>A green glass bottle</SPAN>', which refers to a different type of
    container while maintaining the overall theme of objects associated with drinks.
    However, it alters the context sufficiently to be incorrect as an answer to
  the original question about the region's description.",
"Output": ["A red plastic cup", "A green glass bottle"]
}
{
  "Reasoning": "The original phrase 'giant hotdog' is specific and unusual, which
    makes it memorable. By replacing it with 'small burger,' I create a phrase
    that is similarly nonsensical in this context but alters its meaning.
    'Small burger' retains a food-related theme, making it seem plausible while still
    not fitting the context of a region description. Additionally, 'the man's mouth'
    was kept intact to maintain a semblance of continuity in the sentence structure.",
  "Output": ["giant hotdog", "small burger"]
}
{
  "Reasoning": "The original answer identifies Sinclair Lewis as the author, which is
    accurate. For the negative sample, I replaced 'Sinclair Lewis' with 'Mark Twain,'
    another well-known author. This substitution maintains the aspect of being a
    famous author but is incorrect in the context of the question about the specific
    book mentioned."
  "Output": ["Sinclair Lewis", "Mark Twain"]
}
ſ
  "Reasoning": "The original phrase 'the back view' is chosen for substitution
    because it describes a specific angle or perspective of the subject (an adult
    giraffe). To create a hard, incorrect negative sample, I replaced it with 'the
    frontal view', which refers to a different perspective entirely. This alteration
    maintains the structure of the sentence but changes the meaning significantly,
    making it incorrect in the context."
  "Output": ["the back view", "the frontal view"]
}
# Here's the input:
 • Question: {question}
 • Answer: {answer}
```

D Evaluation Datasets & Metrics

To evaluate how REVERSE reduces visual hallucination through backtracking, we use two image captioning benchmarks and two open-ended VQA datasets. While not the main focus of this paper, we also report results on standard discriminative VQA benchmarks commonly used for hallucination evaluation. Below, we describe each of these benchmark datasets in detail.

CHAIR-MSCOCO: MS COCO (Microsoft Common Objects in Context) [30] is a large-scale dataset designed for object detection, segmentation, and captioning tasks in computer vision. It contains over 330,000 images, with more than 200,000 labeled images spanning 80 object categories. The dataset includes detailed instance annotations, allowing for precise object localization and segmentation. Additionally, MS COCO provides five human-generated captions per image, making it a popular benchmark for image captioning and vision-language models (VLMs).

The CHAIR-MSCOCO benchmark was first introduced by Rohrbach et al. [38], which uses the full MSCOCO validation set to evaluate hallucination in vision-language models using the CHAIR score. In this work, we follow the evaluation protocol of Yue et al. [53] and assess a subset of 500 captions for efficient benchmarking.

AMBER: AMBER (An LLM-free Multi-dimensional Benchmark for MLLMs Hallucination Evaluation) [45] is a comprehensive evaluation framework designed to assess hallucination phenomena in Multi-modal Large Language Models (MLLMs). Unlike previous benchmarks that often rely on human or advanced LLM evaluations, AMBER offers an automated, low-cost approach to evaluate both generative and discriminative tasks. It addresses three key dimensions of hallucination: existence, attribute, and relation.

In this work, we refer to the generative subset as AMBER-G and the discriminative subset as AMBER-D. The AMBER-D subset comprises binary Yes/No questions and is evaluated using the F1 score, consistent with the POPE benchmark. Evaluation on AMBER-G is more complex and involves multiple metrics, as described below.

CHAIR [38] measures the percentage of hallucinated objects in a scene, and is defined as:

$$CHAIR(R) = 1 - \frac{len(\dot{R_{obj}} \cap A_{obj})}{len(\dot{R_{obj}})}.$$
(A.2)

where $A_{obj} = \{obj_1^A, obj_2^A, ..., obj_n^A\}$ is an annotated list of objects, and $R_{obj} = \{obj_1^R, obj_2^R, ..., obj_n^R\}$ are nouns extracted from the captions using NLTK.

Cover measures the object coverage of responses, namely, the proportion of objects mentioned in the response R'_{obj} relative to the objects identified in the A_{obj} , and is defined by:

$$Cover(R) = \frac{len(\dot{R_{obj}} \cap A_{obj})}{len(A_{obj})}.$$
(A.3)

Hal is a more general metric, measuring the portion of responses containing hallucinations (similar to CHAIR_s). It is defined as:

$$Hal(R) = \begin{cases} 1 & \text{if } CHAIR(R) \neq 0, \\ 0 & \text{otherwise.} \end{cases}$$
(A.4)

Cog measures how similar the hallucinations that a model generates are to human hallucinations. It is defined as:

$$Cog(R) = \frac{len(\dot{R'_{obj}} \cap H_{obj})}{len(\dot{R'_{obj}})}.$$
(A.5)

for a set of target hallucinatory objects $H_{obj} = \{obj_1^H, obj_2^H, ..., obj_n^H\}$.

HaloQuest: HaloQuest [47] is a VQA dataset designed to evaluate and mitigate hallucination in VLMs. The evaluation set consists of over 600 examples, featuring both real images from the OpenImages dataset and synthetic images generated using tools like Midjourney. The dataset focuses on three categories of questions: those with false premises, those lacking sufficient context, and visually challenging ones, aiming to trigger common hallucination scenarios in VLMs. Performance on Haloquest is measured using "accuracy" as evaluated by Gemini-1.0 Pro; however since this model is no longer available, we leverage Gemini 1.5-Pro in this paper.

MMHal-Bench: MMHal-Bench [40] is an evaluation benchmark specifically designed to assess hallucination phenomena in Large Multimodal Models (LMMs). It comprises 96 challenging image-question pairs sourced from the OpenImages dataset, each accompanied by corresponding ground-truth answers and detailed image content annotations. The benchmark focuses on penalizing hallucinations by evaluating model responses against these ground truths. Performance on MMHal-Bench is measured using "score" (ranging from 0-6) and "hallucination rate" (ranging from 0-1) as evaluated by a GPT model.

Base VLM	Method	AMBER-D	POPE	MME-Hall
	None	74.7	85.9	648.3
	VCD [27]	-	84.5	604.7
	EOS [53]	75.6	86.0	606.7
	OPERA [†] [22]	74.8	85.5	592.3
	DoLA ^{† ‡ ‡} [15]	74.5	85.7	656.7
LLaVA-v1.5 7B [34]	HA-DPO [54]	78.1	86.9	618.3
	MEMVR [56]	-	85.9	648.3
	AGLA [3]	-	86.0	640.0
	HALVA [39]	83.4	84.8	665.0
	Woodpecker [51]	67.0	-	366.7
	$\mathbf{REVERSE}_{(\tau=0.5)}$	74.2	85.9	601.6
	None [†] [≇]	71.6	85.1	678.3
LLaVA-MORE 8B [16]	DoLA ^{† ‡ ‡} [15]	72.0	85.2	683.3
	$\mathbf{REVERSE}_{(\tau=0.5)}$	69.3	84.4	657.6
	None [†] [‡] [‡]	87.7	87.1	550.4
Qwen2.5-VLFT 3B [6]	$DoLA^{\dagger \ddagger \ddagger} [15]$	89.0	78.8	555.6
	$\mathbf{REVERSE}_{(\tau=0.5)}$	85.7	86.5	589.5

Table A.1: Performance comparison across multiple discriminative visual hallucination benchmarks including the discriminative subset of AMBER (F1), POPE (F1), and the hallucination subset of MME (Score).

POPE: The Polling-based Object Probing Evaluation (POPE) [29] is a benchmark designed to assess object hallucination in vision-language models (VLMs). Unlike traditional instruction-based evaluations, POPE employs a polling-based query method, prompting LVLMs with simple yes-or-no questions about the presence of specific objects in images. This approach converts the evaluation into a binary classification task, allowing for more stable and flexible assessment of object hallucination. Performance on POPE is measured in F1 score following LLaVA's standard [33].

MME-Hall: MME-Hall [18] is a specialized subset of the Multimodal Large Language Model Evaluation (MME) benchmark, focusing specifically on assessing object-related hallucinations in multimodal large language models (MLLMs). It evaluates models across four key dimensions: object existence, counting, positional accuracy, and color recognition. Most questions in this subset require binary Yes/No answers or brief responses in short phrases.

E Additional Results

Discriminative Tasks: We report results on discriminative hallucination benchmarks including AMBER-D, POPE, and MME-Hall in Table A.1. These benchmarks consist of binary classification tasks such as Yes or No questions, where the impact of retrospective resampling is naturally limited. Since the answer space is minimal, often restricted to a single token, rethinking the output using a clarification hint like "(potential incorrect phrases \rightarrow Yes/No)" described in subsection 3.3 generally does not provide meaningful improvement.

In this setting, we set the hallucination detection threshold to $\tau = 0.5$ for computational efficiency. Increasing the threshold beyond 0.5 does not significantly affect the results. Across all datasets, REVERSE performs comparably to existing baselines but does not show substantial gains. This is likely due to the binary nature of these tasks, which offer limited opportunity for backtracking or resampling to influence the outcome.

By contrast, for open-ended and captioning tasks, we adopt lower thresholds (0.003 for LLaVA-based models and 0.01 for Qwen2.5-VL) to account for the much larger answer space. For instance, in a sentence such as "There is a ______," the blank can be filled with many possible words, and both non-hallucinatory tokens generally have relatively low probabilities. In such cases, setting an appropriately low threshold is critical for effective hallucination detection. As discussed in section 4, we use a fixed threshold per model across datasets to ensure a fair comparison. We further reflect on its effectiveness in the discussion subsection. We leave further exploration of threshold calibration and reasoning strategies for binary tasks to future work.

Bootstrapped Evaluation Results: As described in section 4, we apply 100-round bootstrapping to account for variability introduced by sampling during inference, particularly for REVERSE and smaller datasets such as MM-Hal, which contains only 96 samples. Results are reported in Table A.2, Table A.3, and Table A.4.

Across all captioning and open-ended VQA tasks, REVERSE consistently demonstrates strong robustness and significantly outperforms the base VLM, with margins exceeding the 95% confidence interval. For

Base VLM	Method	CHAIR-N	ASCOCO	AMBER-G				
		$\operatorname{CHAIR}_i(\downarrow)$	$\operatorname{CHAIR}_{s}(\downarrow)$	$\overrightarrow{\text{CHAIR}}\left(\downarrow\right)$	Cover (\uparrow)	Hall (\downarrow)	$\operatorname{Cog}(\downarrow)$	
LLaVA-v1.5 7B [34]	Base VLM	15.4	50.0	7.8	51.0	36.4	4.2	
	REVERSE _($\tau = 0.003$)	10.3 _(8.94–11.68)	37.0 _(32.90-41.50)	6.0 _(5.4-6.5)	52.2 _(51.1-53.5)	30.4 _(27.8-32.9)	3.0 _(2.5–3.4)	
	REVERSE _($\tau = 0.0003$)	6.1 _(4.53–7.60)	13.6 _(10.80-16.71)	4.0 _(2.3-5.9)	26.9 _(24.1-30.6)	10.2 _(6.6-14.2)	0.9 _(0.4–1.5)	
LLaVA-MORE 8B [16]	Base VLM	14.4	52.0	7.8	53.1	36.6	3.9	
	REVERSE($\tau = 0.003$)	12.2 _(10.55–13.81)	42.4 _(38.09-46.02)	6.5 _(5.9–7.1)	54.8 _(53.6–56.2)	35.5 _(32.4–38.9)	3.9 _(3.3-4.4)	
	REVERSE($\tau = 0.0003$)	8.4 _(7.16–10.06)	25.2 _(21.39-28.60)	5.1 _(4.5–5.6)	38.9 _(37.3–40.4)	20.8 _(18.6–23.2)	2.1 _(1.7-2.5)	
Qwen2.5-VL ^{FT} [6]	Base VLM	12.2	45.8	7.7	51.7	35.9	4.1	
	REVERSE $(\tau = 0.01)$	10.5 _(9.22-11.90)	39.4 _(35.40–43.91)	7.5 _(6.6–8.1)	51.5 _(50.2–52.8)	34.4 _(31.5–37.2)	3.6 _(3.1-4.2)	

Table A.2: Bootstrapped results on CHAIR-MSCOCO and AMBER-G. We report mean scores with 95% confidence intervals as subscripts.

Table A.3: Bootstrapped results on MMHal and HaloQuest. 95% confidence intervals are shown as subscripts.

Backbone	Method	MMHal		HaloQuest				
		Score (\uparrow)	Hall. Rate (\downarrow)	Avg Acc. (†)	FP Acc. (\uparrow)	VC Acc. (\uparrow)	IC Acc. (\uparrow)	
LLaVA-v1.5 7B	Base VLM REVERSE $(\tau = 0.003)$ REVERSE $(\tau = 0.0003)$	2.11 2.56 _(2.22–3.01) 3.28 _(2.86–3.72)	0.54 0.47 _(0.35-0.56) 0.30 _(0.20-0.40)	22.6 30.7 _(27.4–35.2) 32.3 _(29.4–36.5)	17.1 31.8 _(27.5–35.7) 29.4 _(25.1–35.7)	39.5 31.5 _(25.2–38.1) 18.7 _(13.5–24.6)	10.7 26.9 _(20.8–34.7) 58.8 _(50.0–67.6)	
LLaVA-MORE 8B	Base VLM REVERSE $(\tau = 0.003)$ REVERSE $(\tau = 0.0003)$	2.50 2.28 _(1.96-2.68) 2.93 _(2.53-3.22)	$\begin{array}{c} 0.53 \\ 0.54_{(0.44-0.62)} \\ 0.40_{(0.31-0.51)} \end{array}$	22.4 26.7 _(23.4–30.0) 36.7 _(33.9–39.8)	15.8 30.0 _(26.4–35.2) 39.5 _(34.8–45.0)	43.4 31.3 _(25.3–38.2) 30.9 _(26.6–37.2)	7.4 11.7 _(6.1–16.0) 38.1 _(31.6–46.9)	
Qwen2.5-VL ^{FT} 3B	Base VLM REVERSE $(\tau = 0.01)$	2.89 3.15 _(2.80-3.45)	0.43 0.29 _(0.21-0.40)	33.5 45.1 _(40.9–48.9)	25.4 42.9 _(36.5–48.6)	51.6 41.8 _(34.8–49.1)	26.4 55.5 _(44.6–65.0)	

Table A.4: Bootstrapped results on discriminative hallucination benchmarks. We report means with 95% confidence intervals.

Backbone	Method	AMBER-D	POPE	MME-Hall
LLaVA-v1.5 7B	Base VLM	74.7	85.9	648.3
	REVERSE	74.2 _(73.4–75.2)	85.9 _(82.8–88.5)	601.60 _(555.00-642.54)
LLaVA-MORE 8B	Base VLM	71.6	85.1	678.3
	REVERSE	69.3 _(68.5–70.3)	84.4 _(81.8–86.9)	657.63 _(615.71–696.83)
Qwen2.5-VL ^{FT} 3B	Base VLM	85.0	87.1	550.4
	REVERSE	85.7 _(85.1–86.1)	86.5 _(84.3–88.8)	589.48 _(544.92-635.00)

discriminative tasks, the performance of REVERSE mostly remains within the 95% confidence interval of the base model, indicating comparable performance.

Qualitative Examples: Figure A.4 presents additional qualitative comparisons between REVERSE and prior methods. Words highlighted in red indicate hallucinations. Similar to Figure 4, REVERSE significantly reduces hallucinations. In particular, the fourth row clearly illustrates that when the model is uncertain, it avoids adding speculative or unsupported content.

F Implementation Details

F.1 Training Details

For both LLaVA-v1.5-7B and LLaVA-MORE, we initialize from pretrained language models (Vicuna-1.5-7B and Llama-3.1-8B-Instruct, respectively), along with their corresponding visual projectors and CLIP-ViT-L/14-336 vision encoders. Following the standard LLaVA setup, we perform instruction fine-tuning using our 1.3M multi-image dataset for one epoch with LoRA (rank = 128, $\alpha = 256$). We adopt the modified cross-entropy loss defined in subsection 3.2 and train using the AdamW optimizer. The learning rate is set to 2e-5 for the visual projector, and (2e-4, 1e-4) for the LoRA parameters of LLaVA-v1.5-7B and LLaVA-MORE, respectively. The CLIP backbone is kept frozen. We use a global batch size of 128 with no gradient accumulation. Training takes 24 hours for LLaVA-v1.5-7B and 36 hours for LLaVA-MORE on 8× A100 80GB GPUs using DeepSpeed ZeRO-2.

ጸ	Describe this image.	LLaVA	OPERA	Woodpecker	REVERSE
		The image features a small orange cat walking down a cobblection street, with a motorcycle parked nearby. The cat appears to be curtously looking at the motorcycle is possibility in the let stied of the scene, with the cat walking towards it. The street is lined with cobblestones, giving it a charming and old-world atmosphere.	The image features a small orange cat walking down a cobbiestone street next to a parked motorcycle. The cat appears to be exploring the area, possibly looking for food. The motorcycle is positioned on the right side of the scene, with its front wheel visible. In addition to the cat and the motorcycle, there are two people in the scene. One person is stanting near the left edge of the image, while the othe parson is located further back on the right side. A potted plant can be seen on the right edge of the image, adding a jouch of greenny to the scend.	coblessione street([0, 153, 0, 442, 10, 0, 999]), with a motorcycle([0, 515, 0, 083, 0, 757, 0, 756]) parked nearby. The cat appears to be curiously looking at the motorcycle. The motorcycle is positioned on the left side of the cat	The image features a small orange cat walking along a stone path near a red motorcycle. The cat appears to be curious and exploring its surroundings. The motorcycle is parked on the side of the path, and the cat seems to be approaching it. The scene takes place in a city setting, with a brick wall visible in the background.
		The image features a woman wearing a heimet and riding a bicycle on a road. She is stopped next to a fence, where two horses are standing. The woman appears to be petting one of the horses, creating a friendly interaction between her and the animals. There are <u>Sevenal Dackpacks</u> placed around the scene, with one near the woman on the bicycle, <u>another on the ground close to the horses, and a third one further away</u> . The presence of these backpacks suggests that the woman might be on a journey or a leisurely ride, taking a break to interact with the horses.	The image features a woman wearing a heimet and ridding a bicycle on a road. She is stopped next to a fence, where two horses are grazing. The woman appears to be petting one of the horses while she is on her bike. In addition to the woman and the horses, there are two other people in the scene, one standing near the fonce and another person further away. A backpack can be seen placed on the ground hear the woman on the bicycle. The scene captures a moment of interaction between the woman and the horses, creating a peaceful and serene atmosphere.	The image features a woman(0.497, 0.291, 0.738, 0.861) wearing a heuret and riding a bicycle(10.457, 0.558, 0.897, 0.921) on a road(10.69, 0.409, 0.990, 0.989). She is stopped next to a fence((0.002, 0.552, 0.514, 0.983), where two horses((0.0, 0.552, 0.566, 0.991);(0.002, 0.555, 0.356, 0.361) are standing. The woman is petting one of the horses. She is also holding a bag- k dog is near the woman. [here are several backpacks placed around the scene, with one near the woman on the bicycle((0.781, 0.602, 0.852, 0.796)], another on the ground close to the horses([0.554, 0.703, 0.613, 0.884]), and a third one further away	The image features a woman on a bicycle, standing near a fance in a field. She is interacting with a horse, which is standing near her. The horse appears to be curious about the woman and her bicycle. The woman is wearing a helmet, indicating that she is a cyclist. In the background, there are two other horses in the field, one of which is closer to the woman seems to be enjoying her time with the horses, and the scene appears to be a paceful moment in the countryside.
	<u>r</u>	The image features a dog running across a sandy beach, enjoying the open space and the sunny day. The dog is positioned in the center of the scene, with its body facing the camera. The beachs lund with a features, providing a natural backdrop for the scene. The dog appears to be running towards the water, possibly to col off or explore the shoreline.	The image features a dog running across a sandy beach, enjoying the open space and the feeling of freedom. The dog is positioned towards the left side of the scene, with its body facing towards the pody of water, which can be seen in various parts of the image, from near the left edgs to the right side. The scene captures the dog's energetic and playful nature as nobody else is visible in the image.	The image features a dog[[0.345, 0.369, 0.475, 0.555]) running across a sandy beach[[0.002, 0.377, 0.998, 0.997]], enjoying the open space and the sunny day. <u>The beach is lined with a few trees</u> . The dog appears to be running towards the water([0.002, 0.295, 0.998, 0.449]), possibly to cool off or explore.	The image features a dog running on a sandy beach near the water. The dog is in the center of the scene, with its shadow visible on the sand in front of it. The dog appears to be enjoying its time on the beach, playing and running along the shoreline. The beach is a beautiful place, with a clear blue sky and a claim ocean in the background.
		The image features a man sitting at a desk, writing on a piece of paper with a pen. He is wearing agray shirt and appears to be focused on his task. A cup, possibly a coffee mug, is placed on the desk in front of him, adding to the casual atmosphere of the cosmo. The man is searched in a cosmological statement of the desk.	The image features a man sitting at a desk, writing on a piece of paper with a appear. He is verning a gray shift and appears to be focused on his task. Next to him, there is a coffee mug with a cartoon character on it, adding a touch of humor to the scene. The desk is added suggesting that the man might be working on a computer. A book can be seen on the desk, possibly providing reference material or inspiration for his writing.	The image features a man[[0.184, 0.001, 0.999, 0.809]) sitting at a desk[0.006, 0.766, 1.0, 0.999], witting on a piece of the paper[[0.477, 0.57, 0.578, 0.807]) with a pen[[0.377, 0.77, 0.889, 0.323]. He is wearing a gay shirt[[0.187, 0.044, 0.999, 0.854. Next to pipmer so is a coupling of the sake. Next to pipmer so is a coupling of the sake. Next to pipmer so is a coupling 0.833. 0.419, 0.35, 0.548]) with a cartoon character on it. [hermanis also hoding abook[0.337], 0.834, 0.999, 0.834], which might be related phis withing or research. [The scene suggests a casual and comfortable workspace.	The image features a man sitting at a desk, wearing a gray shirt.
		The image features group of three people right picycles on a dirt path near the occas. They are enjoying a leisurely ride along the coastline, taking in the beaufult scenary. The nest person is noting a beyolic on the scenar person is positioned in the nest aid of the path, while the visible in the background, providing a sense on pictures estitling for the oxyolicits. The dirt path they are right gots surrounded by grass, adding to the natural and peaceful atmosphere of the scene.	bitterminding bicycles on a dit road near the ocean. They are enjoying their time outdoors, with one child riding a bicycle in the foraground, another in the middle. and the third one further back. The children are wearing helmets for safety while they ride. The scene is set against a beautiful backdrop of the ocean, with the sky visible in the background. The children seem to be having a great time exploring the area on their bicycles.	The image features a group of three paople , two children and shall , iding bicycles along a path mark the ocean. The image features a group of three paople, including and child[0.714], 0:520, 0.776, 0.630 [shall three autust[0.920, 0.520], foring bicyslat0.776, 0.655, 0.806, 0.851], foring bicyslat0.776, 0.651, 0.806, 0.756], They are enclosed 0.651, 0.806, 0.756], They are enclosed 1.6377, 0.655, 0.756, 0.756, 0.716, 0.6111, along a path near the ocean(10.001, 0.476, 0.655, 0.756), They are enclosed 1.6377, 0.655, 0.756], They are enclosed the 0.476, 0.655, 0.756], They are enclosed the 0.476, 0.655, 0.756], They are enclosed the the background. The childran are inding bikes, while the adduts are waiking alongside them. The scene is set on grassy area, and the ocean can be seen in the distance, creating a picturesque and series atmosphere. The group appears to be having a great time, taking in the beautiful surroundings and the refreshing ocean breeze.	The image features a group of people, including two children, riding bicycles along a dir path near the ocean. The path is surrounded by gross and a few trees, providing a senic backtoro for the group. The children are vearing helmets, indiring their safety owners a moment of leisure and outdoor activity for the group.

Figure A.4: Additional Qualitative Results.

For Qwen2.5-VL, since the instruction tuning dataset is unavailable, we finetune the released model directly. To enable apples-to-apples comparison, we apply our REVERSE finetuning on the same 100k subset used for LLaVA-FT. Unlike the LLaVA variants, we finetune the full 3B Qwen2.5-VL model (without LoRA) using the same modified cross-entropy loss. We use the AdamW optimizer with a learning rate of 5e-5, freeze the CLIP encoder, and set the batch size to 128 with no gradient accumulation. Training takes 3 hours on 4× A100 80GB GPUs using DeepSpeed ZeRO-3.

F.2 Full Decoding Algorithm

The full decoding algorithm used in REVERSE is shown in Algorithm 1. For captioning and discriminative tasks, we directly apply this algorithm.

For open-ended tasks such as MMHal-Bench and HaloQuest, as described in section 4, we adopt a two-stage decoding process. In the first round, REVERSE runs the standard retrospective resampling algorithm. Since many of these queries contain false premises or lack sufficient information, the model is expected to abstain from answering and return a blank response. In such cases, we initiate a second round of inference with the query modified as:

Algorithm 1 On-the-Fly Retrospective Resampling During Generation **Require:** Input prompt $\{I, Q\}$ (image and question), maximum total corrections N, local correction threshold K, base temperature T_0 , temperature step $\Delta T = 0.05$ **Initialize:** Attempt count $n \leftarrow 0$, local failures $k \leftarrow 0$, temperature $T \leftarrow T_0$, placeholder list $P \leftarrow \emptyset$ 1: 2: Initialize empty sequence S3: while generation is not finished do Generate next token: $w_t = VLM_{\theta}(\{I,Q\} + S,T)$ 4: 5: Append w_t to Sif $P(w_t) \ge \tau$ then > Hallucination detected 6: Identify most recent </CN> as local checkpoint C_{local} 7: Append hallucinated phrase w_t to placeholder list P8: 9: while n < N do ▷ Inside the correction loop 10: Backtrack to Clocal and apply Rejection Sampling and Query Rewriting 11: Update temperature: $T \leftarrow \min(T + \Delta T, T_0 + 0.5)$ Modify prompt with clarification hint: 12: $Q = Q + (\text{Hint: potential incorrect phrases} \rightarrow P)$ Generate resampled phrase: $h_t = \text{VLM}_{\theta}(\{I, Q\} + S, T)$ 13: 14: if $P(h_t) < \tau$ for all tokens in h_t then ▷ Verify all token probabilities Accept h_t and continue generation 15: Append h_t to S16: **Reset temperature:** $T \leftarrow T_0$, **Reset failure count:** $k \leftarrow 0$ 17: Break out of correction loop 18: 19: else 20: $k \leftarrow k+1$ Track consecutive failures 21: end if 22: $n \leftarrow n+1$ if $k \ge K$ then > Escalate backtracking if local corrections fail 23: 24: Identify last sentence boundary (last punctuation token) as C_{global} 25: Backtrack to C_{global} and reset $k \leftarrow 0$ 26: end if end while 27: end if 28: 29: end while 30: **Return** generated sequence S

 ${\tt Q}$:= ${\tt Q}$ + "For this question, please point out the false premises or note what information is missing, rather than answering it directly."

This prompting strategy requires no additional training and enables the model to handle underspecified or invalid queries more effectively.