Neutrino mass ordering obscured by non-standard interactions

Francesco Capozzi, 1, * Sabya Sachi Chatterjee, 2, † and Antonio Palazzo 3, 4, ‡

¹ Max-Planck-Institut für Physik (Werner-Heisenberg-Institut), Föhringer Ring 6, 80805 München, Germany
 ² Institute for Particle Physics Phenomenology, Department of Physics, Durham University, Durham, DH1 3LE, UK
 ³ Dipartimento Interateneo di Fisica "Michelangelo Merlin," Via Amendola 173, 70126 Bari, Italy
 ⁴ Istituto Nazionale di Fisica Nucleare, Sezione di Bari, Via Orabona 4, 70126 Bari, Italy

One of the major open questions in particle physics is the issue of the neutrino mass ordering (NMO). The current data of the two long-baseline experiments NO ν A and T2K, interpreted in the standard 3-flavor scenario, provide a $\sim 2.4\sigma$ indication in favor of the normal neutrino mass ordering. We show that such an indication is completely washed out if one assumes the existence of neutral-current non-standard interactions (NSI) of the flavor changing type involving the $e-\tau$ flavors. This implies that the claim for a discovery of the NMO will require a careful consideration of the impact of hypothetical NSI.

Introduction. The neutrino mass ordering (NMO) is one of the most important unknown properties in particle physics. Its determination is crucial for flavor model building and has direct implications for the efforts to determine the nature of the neutrino (Dirac vs Majorana) with neutrinoless double-beta decay searches. We recall that in the 3-flavor scheme there are three mass eigenstates ν_i with masses m_i (i = 1, 2, 3), three mixing angles $\theta_{12}, \theta_{13}, \theta_{13}$, and one CP-phase δ . The mass ordering is defined to be normal (NO) if $m_3 > m_{1,2}$ or inverted (IO) if $m_3 < m_{1,2}$. A rich dedicated program of experiments is underway to nailing down the NMO with accelerator, atmospheric and reactor neutrinos. Quite interestingly the two running long-baseline experiments (LBL) $NO\nu A$ and T2K, in combination with the reactor data sensitive to θ_{13} , already provide a $\sim 2\sigma$ indication in favor of NO [1]. This trend is independently corroborated by the Super-Kamiokande atmospheric data [2]. As a consequence the most recent global fits display a preference for NO at the remarkable $\sim 3\sigma$ level [3–5].

It is important to underline that such and indication is established within the standard 3-flavor scheme, and its validity in scenarios involving physics beyond the Standard Model is unknown. In this work we focus on neutral current non-standard neutrino interactions (NSI) and analyze their impact on the determination of the NMO in NO ν A and T2K. We find that NSI make the current indication in favor of NO evanescent, and therefore very fragile. More specifically, we find that the present indication is completely erased in the presence of NSI of the flavor changing type involving the $e-\tau$ flavors [6].

Theoretical framework. NSI may represent the low-energy manifestation of high-energy physics involving new heavy states (for a review see [7–11]) or, alternatively, they can be connected to new light mediators [12, 13]. As first recognized in [14], NSI can modify the dynamics [14–16] of the neutrino flavor conversion

in matter. For prospective studies of NSI at LBL experiments see [17-39]. The NSI can be described by a dimension-six operator [14]

$$\mathcal{L}_{\text{NC-NSI}} = -2\sqrt{2}G_F \varepsilon_{\alpha\beta}^{fC} (\overline{\nu_{\alpha}}\gamma^{\mu} P_L \nu_{\beta}) (\overline{f}\gamma_{\mu} P_C f) , \quad (1)$$

where $\alpha, \beta = e, \mu, \tau$ refer to the neutrino flavor, f = e, u, d indicates the matter fermions, superscript C = L, R denotes the chirality of the ff current, and $\varepsilon_{\alpha\beta}^{fC}$ are the strengths of the NSI. The hermiticity of the interaction requires

$$\varepsilon_{\beta\alpha}^{fC} = (\varepsilon_{\alpha\beta}^{fC})^* \,. \tag{2}$$

For neutrino propagation in Earth matter, the relevant combinations are

$$\varepsilon_{\alpha\beta} \equiv \sum_{f=e,u,d} \varepsilon_{\alpha\beta}^f \frac{N_f}{N_e} \equiv \sum_{f=e,u,d} \left(\varepsilon_{\alpha\beta}^{fL} + \varepsilon_{\alpha\beta}^{fR} \right) \frac{N_f}{N_e} , (3)$$

where N_f is the number density of fermion f. For the Earth, we can assume neutral and isoscalar matter, implying $N_n \simeq N_p = N_e$, in which case $N_u \simeq N_d \simeq 3N_e$. Therefore,

$$\varepsilon_{\alpha\beta} \simeq \varepsilon_{\alpha\beta}^e + 3\varepsilon_{\alpha\beta}^u + 3\varepsilon_{\alpha\beta}^d$$
 (4)

The NSI affect the effective Hamiltonian for neutrino propagation in matter, which in the flavor basis becomes

$$H = U \begin{bmatrix} 0 & 0 & 0 \\ 0 & k_{21} & 0 \\ 0 & 0 & k_{31} \end{bmatrix} U^{\dagger} + V_{\text{CC}} \begin{bmatrix} 1 + \varepsilon_{ee} & \varepsilon_{e\mu} & \varepsilon_{e\tau} \\ \varepsilon_{e\mu}^* & \varepsilon_{\mu\mu} & \varepsilon_{\mu\tau} \\ \varepsilon_{e\tau}^* & \varepsilon_{\mu\tau}^* & \varepsilon_{\tau\tau} \end{bmatrix},$$
(5

where U is the Pontecorvo-Maki-Nakagawa-Sakata (PMNS) matrix, which, in its standard parameterization, depends on three mixing angles $(\theta_{12}, \theta_{13}, \theta_{23})$ and the CP-phase δ . The quantities $k_{21} \equiv \Delta m_{21}^2/2E$ and $k_{31} \equiv \Delta m_{31}^2/2E$ represent the solar and atmospheric wavenumbers, having defined $\Delta m_{ij}^2 \equiv m_i^2 - m_j^2$, while $V_{\rm CC}$ is the charged-current matter potential

$$V_{\rm CC} = \sqrt{2}G_F N_e \simeq 7.6 Y_e \times 10^{-14} \left[\frac{\rho}{\rm g/cm^3}\right] \text{eV}, \quad (6)$$

^{*} capozzi@mpp.mpg.de

 $^{^{\}dagger}$ sabya.s.chatterjee@durham.ac.uk

[‡] palazzo@ba.infn.it

where $Y_e = N_e/(N_p + N_n) \simeq 0.5$ is the relative electron number density in the Earth crust. For convenience we introduce the dimensionless quantity $v = V_{\rm CC}/k_{31}$, which gauges the sensitivity to matter effects. Its absolute value

$$|v| = \left| \frac{V_{\rm CC}}{k_{31}} \right| \simeq 8.8 \times 10^{-2} \left[\frac{E}{\text{GeV}} \right],$$
 (7)

will appear in the analytical expressions of the $\nu_{\mu} \rightarrow \nu_{e}$ transition probability. We here note that in T2K and NO ν A the first oscillation maximum is achieved respectively for $E \simeq 0.6\,\mathrm{GeV}$ ($E \simeq 1.6\,\mathrm{GeV}$). This implies that matter effects are a factor of three bigger in NO ν A ($v \simeq 0.14$) than in T2K ($v \simeq 0.05$).

In the present work, we consider flavor non-diagonal NSI, that is $\varepsilon_{\alpha\beta}$'s with $\alpha \neq \beta$. In particular, we focus on the couplings $\varepsilon_{e\mu}$ and $\varepsilon_{e\tau}$, which, as will we discuss in detail, lead to a dependency on their associated CP-phase in the appearance $\nu_{\mu} \rightarrow \nu_{e}$ probability [40]. We show the results only for $\varepsilon_{e\tau}$, while we will comment about the results obtained for $\varepsilon_{e\mu}$. We recall that the current upper bounds (at 90% C.L.) on the two NSI under consideration are: $|\varepsilon_{e\mu}| \lesssim 0.12$ and $|\varepsilon_{e\tau}| \lesssim 0.36$ as reported in the review [7], which refers to the global analysis [41]. These limits are basically corroborated by the more recent analysis [39]. Here an important caveat is in order. One should note that the upper bound on $|\varepsilon_{e\tau}|$ found in the global analysis performed in [39] depends on the dataset used for the experiments T2K and NO ν A, which is very sensitive to such parameter. In [39] an older dataset is used compared with that adopted in the present analysis. As we will see below, the new dataset leads (in IO) to a significant preference for a non-zero value of $|\varepsilon_{e\tau}|$. As a consequence its inclusion in the global analysis would imply a sensible relaxation of the upper bound on such a parameter.

Let us consider the transition probability relevant for the LBL experiments T2K and NO ν A. In the presence of NSI, the probability can be approximated as the sum of three terms [42]

$$P_{\mu e} \simeq P_0 + P_1 + P_2$$
, (8)

which, adopting a notation similar to [23], take the following expressions [43]

$$P_0 \simeq 4s_{13}^2 s_{23}^2 f^2 \,, \tag{9}$$

$$P_1 \simeq 8s_{13}s_{12}c_{12}s_{23}c_{23}\alpha fg\cos(\Delta + \delta),$$
 (10)

$$P_2 \simeq 8s_{13}s_{23}v|\varepsilon|[af^2\cos(\delta+\phi) + bfg\cos(\Delta+\delta+\phi)],$$
(11)

where $\Delta \equiv \Delta m_{31}^2 L/4E$ is the atmospheric oscillating frequency, L being the baseline and E the neutrino energy, and $\alpha \equiv \Delta m_{21}^2/\Delta m_{31}^2$. For compactness, we have used the notation $(s_{ij} \equiv \sin \theta_{ij}, c_{ij} \equiv \cos \theta_{ij})$, and following [44], we have introduced

$$f \equiv \frac{\sin[(1-v)\Delta]}{1-v}, \qquad g \equiv \frac{\sin v\Delta}{v}.$$
 (12)

In Eq. (11) we have assumed for the NSI coupling the general complex form

$$\varepsilon = |\varepsilon|e^{i\phi} \,. \tag{13}$$

The expression of P_2 is slightly different for $\varepsilon_{e\mu}$ and $\varepsilon_{e\tau}$ and, in Eq. (11), one has to make the substitutions

$$a = s_{23}^2$$
, $b = c_{23}^2$ if $\varepsilon = |\varepsilon_{e\mu}| e^{i\phi_{e\mu}}$, (14)

$$a = s_{23}c_{23}, \quad b = -s_{23}c_{23} \quad \text{if} \quad \varepsilon = |\varepsilon_{e\tau}|e^{i\phi_{e\tau}}.$$
 (15)

In the expressions given in Eqs. (9)-(11) for P_0 , P_1 and P_2 , the sign of Δ , α and v is positive (negative) for NO (IO). Finally, we stress that the expressions of the transition probability provided above are valid for neutrinos and that the corresponding expressions for antineutrinos are obtained by flipping in Eqs. (9)-(11) the sign of all the CP-phases and of the matter parameter v.

From the explicit expression of P_0 and P_1 one can recognize that their sum returns the standard 3-flavor probability while the third term P_2 is driven by NSI. Now, we can note that the mixing angle θ_{13} , the parameter v and the coupling $|\varepsilon|$ are small and have similar size $[45] \sim 0.2$, and therefore they can be considered approximately of the same order of magnitude $\mathcal{O}(\epsilon)$, while $\alpha \equiv \Delta m_{21}^2/\Delta m_{31}^2 = \pm 0.03$ is $\mathcal{O}(\epsilon^2)$. We observe that P_0 is positive-definite and independent of the CP-phases, and being $\mathcal{O}(\epsilon^2)$, it provides the leading contribution to the probability. The two terms P_1 and P_2 are $\mathcal{O}(\epsilon^3)$ and are subleading. In P_1 one recognizes the standard 3-flavor interference term among the atmospheric and the solar frequencies. The third term P_2 brings the dependency on the (complex) NSI coupling and it is different from zero only in matter (i.e. if $v \neq 0$). This last term is driven by the interference of the matter potential $\varepsilon_{e\tau}V_{CC}$ with the atmospheric wavenumber k_{31} (see the discussion in [17]).

Data used in the analysis. We extracted the datasets of T2K and NO ν A from the latest data releases provided in [46] and [47]. The disappearance channel of T2K consists of 243 ν_{μ} -like (140 $\bar{\nu}_{\mu}$ -like) events divided into 28 (19) energy bins. The appearance channel contains three event samples: 75 ν_e -like events and 15 $\bar{\nu}_e$ -like events without pions, and 15 ν_e -like events with one pion in the final state. The first two samples consist of 23 bins, whereas the last one is divided into 16 bins. The dataset for the disappearance channel of $NO\nu A$ is divided into four quartiles for both the neutrino and antineutrino running mode. Each quartile is divided into 19 bins. In total NO ν A has observed 113 ν_{μ} - and 102 $\bar{\nu}_{\mu}$ -like events. The dataset for the appearance channel is divided into three samples. Two of them are based on the particle identification variable (so called low-PID and high-PID) [48, 49]. The third one is the "peripheral" sample. Each of the first two samples is further divided into 6 bins. In total NO ν A collected 58 ν_e - and $27 \ \bar{\nu}_e$ -like events. In our analysis we use the software GLoBES [50, 51] and its additional public tool [52], which can implement NSI.

Discussion at the level of the bievents plots. Before presenting the results of the analysis we deem it use-

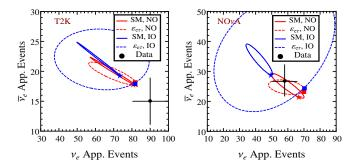


FIG. 1. Bievents plot for the T2K (left panel) and NO ν A setup (right panel). The continuos (dashed) ellipse represents the parametric curve corresponding the SM (SM+NSI) case with running parameter δ in the range $[0,2\pi]$. The ellipses and the best fit points located on them are determined by fitting the *combination* of the two experiments.

ful to discuss the interplay of the two experiments T2K and $NO\nu A$ at the level of the bievents plots, in which the x(y) axis reports the number of electron neutrino (antineutrino) events measured in the experiment under consideration. Such plots are particularly useful as they provide a bird eve view of the situation for each experiment and evidence possible tensions between different experiments. We recall that in the 3-flavor framework the theoretical prediction, for a fixed value of the three mixing angles $\theta_{12}, \theta_{13}, \theta_{23}$ and of the two squared-mass splittings Δm_{31}^2 and Δm_{21}^2 , lies on an ellipse which has as running parameter the CP-phase δ in the range $[0, 2\pi]$. In the plots presented below we fix the solar parameters [53] θ_{12} and Δm_{21}^2 at the best fit point of the global analysis [3], while the reactor angle θ_{13} is basically fixed at the best fit value from the reactor experiments [54]. The values of the atmospheric parameters θ_{23} and Δm_{31}^2 are taken at the best fit of our own analysis.

In Fig. 1 we display the ellipses and best fit points, obtained when one combines together the two experiments T2K and $NO\nu A$. The continuous (dashed) curves correspond to SM (SM + NSI). Let us first comment about the SM results. One should note that each of the two experiments constrains the fit of the other one by forcing the parameters δ , θ_{23} and Δm_{31}^2 to assume a common best fit value. In particular, in the combination the CPphase δ is forced (essentially driven by T2K) to remain close to $\sim 3/2 \pi$. From the left plot we see that in T2K the NO best fit (red star) is closer to the data point with respect to the IO best fit (blue star). In the right panel we see that, once the CP-phase δ is forced to lie close to $\sim 3/2\pi$, in NO ν A there is basically no preference for any of the two hierarchies. As a result, in the overall fit, a moderate global preference for NO is obtained. We find $\chi^2_{\rm SM, NO} - \chi^2_{\rm SM, IO} \simeq -5.6$, corresponding to 2.4σ in favor of NO (see also the upper panels of Fig. 3).

In the presence of NSI the additional interference term in the transition probability provides much more freedom in the fit. In this case each pair of the NSI pa-

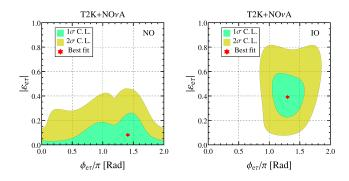


FIG. 2. Allowed regions determined by the combination of T2K and NO ν A for NO (left panel) and IO (right panel). The contours are drawn at the 1σ and 2σ level for 1 d.o.f..

rameters $(|\epsilon_{e\tau}|, \phi_{e\tau})$ corresponds to a different ellipse in the bievents plot. The amplitude $|\epsilon_{e\tau}|$ influences mostly the size of the ellipse, while the phase $\phi_{e\tau}$ determines the relative length of the two axes as well as the orientation of the ellipse. The fit of the combination of T2K and NO ν A selects the points (marked as squares) on those ellipses that provide the best compromise between the two experiments. In NO the best fit points in the SM+NSI have basically the same distance from the experimental data points with respect to the SM case. So we expect only a marginal improvement of the fit when including the NSI. The numerical analysis described in the next section will confirm that in NO there is indeed only a 0.7σ preference for non-zero NSI. In contrast, for IO in T2K the best fit point is much closer to the experimental point with respect to the SM case, while in $NO\nu A$ the distance between best fit and data remains basically unchanged. So in IO we expect a more marked preference for NSI. The numerical analysis in the next section will confirm that in IO there is indeed a $\sim 2.5\sigma$ preference for non-zero NSI. We can also appreciate that in the SM+NSI case the distance of the best fit points (squares) from the data is basically the same in NO and IO in both experiments, so we expect a similar goodness of fit of the two mass orderings in the presence of NSI. We find $\chi^2_{\rm SM+NSI, NO} - \chi^2_{\rm SM+NSI, IO} \simeq 0.5$, corresponding to 0.7σ in favor of IO (see also the lower panels of Fig. 3). Therefore, in the presence of NSI the indication in favor of NO found in the standard case gets lost.

Numerical Results. Figure 2 reports the results of the analysis of the combination of T2K and NO ν A for NO (left panel) and IO (right panel). Each panel displays the allowed region in the plane spanned by $|\epsilon_{e\tau}|$ and $\phi_{e\tau}$. The CP-phase δ , the mixing angles θ_{23} and θ_{13} , and the squared-mass Δm_{31}^2 are marginalized away. We show the contours at the 1σ and 2σ level for 1 d.o.f. and indicate with a star the best fit point. From the left panel we can appreciate that in NO there is only a weak preference ($\simeq 0.7\sigma$) level for a non-zero value of the coupling $|\epsilon_{e\tau}|$, with best fit $|\epsilon_{e\tau}| \simeq 0.09$. In the right panel we see that the preference for non-zero NSI is stronger, reaching the 2.5σ significance with a best fit value $|\epsilon_{e\tau}| \simeq 0.39$. In NO

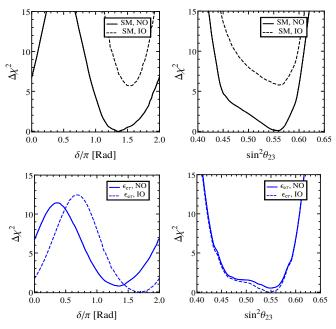


FIG. 3. Estimates of δ and θ_{23} for SM (upper panels) and SM+NSI (lower panels) determined by the combination of T2K and NO ν A. The continuous (dashed) curves refer to NO (IO).

(IO) the CP-phase $\phi_{e\tau}$ has best fit value 1.42π (1.30 π).

In Fig. 3 we show the estimates of the two parameters δ and θ_{23} . The two upper (lower) panels report the χ^2 expanded around the minimum value obtained when the SM (SM+NSI) hypothesis is accepted as true. In each panel we display the results obtained by the combination of T2K and NO ν A in NO (continuous lines) and IO (dashed lines). The undisplayed parameters are marginalized away. We observe that in the SM case there is a preference for NO at the $\sim 2.4\sigma$ level. This preference is completely washed out in the presence of NSI (lower panels), in which case there is even a mild preference for IO (at $\sim 0.7\sigma$). Therefore, we conclude that the current indication in favor of NO is fragile with respect to the perturbations induced by the NSI under study. From the left panels we can observe that the reconstruction of δ deteriorates in the presence of NSI. Notably, the values of δ close to $\pi/2$ are rejected at a much lower statistical level with respect to the SM case ($\sim 3\sigma$ instead of $\sim 5\sigma$). In addition, in the presence of NSI the CP conserving values $\delta = (0, \pi)$ are rejected at a lower confidence level. Concerning θ_{23} we see that in the SM case (right upper panel) there is a moderate preference for non-maximal mixing $(\Delta \chi^2 \simeq 2.1)$ and for the higher octant, the symmetric value of the best fit point in the lower octant ($\sin^2 \theta_{23} \simeq 0.45$) being markedly disfavored $(\Delta \chi^2 \simeq 4.5)$. In the presence of NSI both the preference for a non-maximal mixing and that for the higher octant found in the SM sensibly decrease. In this case maximal mixing is disfavored only at $\Delta\chi^2 \simeq 1.3$ and the lower octant at $\Delta \chi^2 \simeq 2.9$.

It is worthwhile to make some comments on the results of the analysis obtained considering the interaction in the $e-\mu$ sector. Differently from the $e-\tau$ sector we find a significant preference for non-zero values of $|\varepsilon_{e\mu}|$ both in NO and IO. We obtain best fit value $|\varepsilon_{e\mu}|=0.15$ ($|\varepsilon_{e\mu}|=0.10$) for NO (IO) with statistical significance of 1.6σ (1.5σ). The corresponding best fit value of the CP-phase $\phi_{e\mu}$ is 1.78π (1.82π) for NO (IO). Since there is approximately the same improvement of the fit in NO and IO, the indication in favor of NO remains almost unaltered with respect to the SM case. In fact, we find that NO is preferred over IO at the 2.5σ level similar to the SM case. Therefore, the fragility of the indication in favor of the NO appears only when considering the non-standard interactions in the $e-\tau$ sector.

In this letter we have focused on the real data provided by $NO\nu A$ and T2K. Needless to say, it is interesting to consider the impact of the degeneracy problem we have found in real data on the future LBL experiments, which are expected to have a higher sensitivity to the NMO. In the Supplemental Material (which includes Refs. [50–52, 55–59]), we show explicitly what may be expected from DUNE. Here, we limit ourselves to summarize the basic result, by stating that the degeneracy issue under consideration can be resolved by DUNE only if δ will be confirmed to lie sufficiently close to its current best fit value $\delta \sim 1.5\pi$. Also we have checked that ESS ν SB, T2HK and T2HKK will have less chances to resolve the issue with respect to DUNE.

Conclusions. In this letter we have investigated the impact of NSI on the interpretation of T2K and NO ν A data. Our main result is that the indication in favor of NO valid in the standard 3-flavor scheme does not hold anymore if one assumes the existence of neutral-current non-standard interactions (NSI) of the flavor changing type involving the $e-\tau$ ($\varepsilon_{e\tau}$) flavors. We have also investigated the potential role of the future LBL experiment DUNE in resolving the degeneracy issue that plagues the present data. An unambiguous determination of the NMO in the presence of NSI will be possible only if the CP-phase δ will be confirmed to lie not too far from the present best fit value around $\delta \sim 1.5\pi$. We conclude this letter by underlining that, apart from the LBL accelerator data, it would be very interesting to complement our study considering the existing and future atmospheric neutrino data, which may help to resolve the NMO ambiguity. Finally, our work clearly evidences the importance of investigating the NMO exploiting different types of experiments, such as JUNO, which are less sensitive to (standard and non-standard) matter effects.

ACKNOWLEDGMENTS

The work of F.C. is supported partially by the Deutsche Forschungsgemeinschaft through Grant No. EXC 153

(Excellence Cluster "Universe") and Grant No. SFB 1258 (Collaborative Research Center "Neutrinos, Dark Matter, Messengers") as well as by the European Union through Grant No. H2020-MSCA-ITN-2015/674896 (Innovative Training Network "Elusives". S.S.C. acknowledges funding support from the European Union's Horizon 2020 research and innovation programme under the Marie Sklodowska-Curie grant agreement No. 690575 during his InvisiblesPlus secondment in Fermilab where

substantial part of this work was completed. A.P. acknowledges partial support by the research grant number 2017W4HA7S "NAT-NET: Neutrino and Astroparticle Theory Network" under the program PRIN 2017 funded by the Italian Ministero dell'Istruzione, dell'Università e della Ricerca (MIUR) and by the research project TAsP funded by the Instituto Nazionale di Fisica Nucleare (INFN).

- [1] In our present analysis, which makes use of the latest T2K [46] and NO ν A [47] data releases, we find that the indication in favor of NO is now at the $\sim 2.4\sigma$ level.
- [2] Super-Kamiokande, K. Abe et al., Phys. Rev. D97, 072001 (2018), [1710.09126].
- [3] F. Capozzi, E. Lisi, A. Marrone and A. Palazzo, Prog. Part. Nucl. Phys. 102, 48 (2018), [1804.09678].
- [4] P. F. de Salas, D. V. Forero, C. A. Ternes, M. Tortola and J. W. F. Valle, Phys. Lett. B782, 633 (2018), [1708.01186].
- [5] I. Esteban, M. C. Gonzalez-Garcia, A. Hernandez-Cabezudo, M. Maltoni and T. Schwetz, JHEP 01, 106 (2019), [1811.05487].
- [6] We stress that the confusion problem we are pointing out is not related to the so-called generalized mass ordering degeneracy recently identified in [60] (see also [61]), which arises for the very large values of the NSI couplings (specifically $\epsilon_{ee} \sim -2$) needed to accommodate the dark LMA solution [62] to the solar neutrino problem.
- [7] Y. Farzan and M. Tortola, Front.in Phys. 6, 10 (2018), [1710.09360].
- [8] C. Biggio, M. Blennow and E. Fernandez-Martinez, JHEP 0908, 090 (2009), [0907.0097].
- [9] T. Ohlsson, Rept. Prog. Phys. 76, 044201 (2013), [1209.2710].
- [10] O. G. Miranda and H. Nunokawa, New J. Phys. 17, 095002 (2015), [1505.06254].
- [11] P. S. Bhupal Dev et al., Neutrino Non-Standard Interactions: A Status Report, in NTN Workshop on Neutrino Non-Standard Interactions St Louis, MO, USA, May 29-31, 2019, 2019, [1907.00991].
- [12] Y. Farzan, Phys. Lett. **B748**, 311 (2015), [1505.06906].
- [13] Y. Farzan and I. M. Shoemaker, JHEP 07, 033 (2016), [1512.09147].
- [14] L. Wolfenstein, Phys.Rev. D17, 2369 (1978).
- [15] S. Mikheev and A. Y. Smirnov, Sov.J.Nucl.Phys. 42, 913 (1985).
- [16] S. Mikheev and A. Y. Smirnov, Nuovo Cim. C9, 17 (1986).
- [17] A. Friedland and I. M. Shoemaker, 1207.6642.
- [18] J. A. B. Coelho, T. Kafka, W. A. Mann, J. Schneps and O. Altinok, Phys. Rev. D86, 113015 (2012), [1209.3757].
- [19] Z. Rahman, A. Dasgupta and R. Adhikari, J. Phys. G42, 065001 (2015), [1503.03248].
- [20] P. Coloma, JHEP **03**, 016 (2016), [1511.06357].
- [21] A. de Gouvêa and K. J. Kelly, Nucl. Phys. B908, 318 (2016), [1511.05562].
- [22] S. K. Agarwalla, S. S. Chatterjee and A. Palazzo, Phys. Lett. B762, 64 (2016), [1607.01745].
- [23] J. Liao, D. Marfatia and K. Whisnant, Phys. Rev. D93,

- 093016 (2016), [1601.00927].
- [24] D. V. Forero and P. Huber, Phys. Rev. Lett. 117, 031801 (2016), [1601.03736].
- [25] K. Huitu, T. J. Kärkkäinen, J. Maalampi and S. Vihonen, Phys. Rev. **D93**, 053016 (2016), [1601.07730].
- [26] P. Bakhti and Y. Farzan, JHEP 07, 109 (2016), [1602.07099].
- [27] M. Masud and P. Mehta, Phys. Rev. **D94**, 013014 (2016), [1603.01380].
- [28] S. C and R. Mohanta, Phys. Rev. **D94**, 053008 (2016), [1603.02184].
- [29] M. Masud and P. Mehta, 1606.05662.
- [30] A. de Gouvêa and K. J. Kelly, 1605.09376.
- [31] S. Fukasawa, M. Ghosh and O. Yasuda, Phys. Rev. D95, 055005 (2017), [1611.06141].
- [32] J. Liao, D. Marfatia and K. Whisnant, JHEP 01, 071 (2017), [1612.01443].
- [33] J. Liao, D. Marfatia and K. Whisnant, Phys. Lett. B767, 350 (2017), [1609.01786].
- [34] M. Blennow, S. Choubey, T. Ohlsson, D. Pramanik and S. K. Raut, JHEP 08, 090 (2016), [1606.08851].
- [35] K. N. Deepthi, S. Goswami and N. Nath, Nucl. Phys. B936, 91 (2018), [1711.04840].
- [36] L. J. Flores, E. A. Garces and O. G. Miranda, Phys. Rev. D98, 035030 (2018), [1806.07951].
- [37] J. M. Hyde, 1806.09221.
- [38] M. Masud, S. Roy and P. Mehta, 1812.10290.
- [39] I. Esteban, M. C. Gonzalez-Garcia and M. Maltoni, JHEP 06, 055 (2019), [1905.05203].
- [40] The $\nu_{\mu} \rightarrow \nu_{\mu}$ disappearance channel is sensitive to the $\mu \tau$ coupling but this can be safely ignored because of the very strong upper bound coming from the atmospheric neutrinos $|\epsilon_{\mu\tau}| < 8.0 \times 10^{-3}$ [63] (see also [64]).
- [41] M. C. Gonzalez-Garcia and M. Maltoni, JHEP 09, 152 (2013), [1307.3092].
- [42] T. Kikuchi, H. Minakata and S. Uchinami, JHEP 0903, 114 (2009), [0809.3312].
- [43] Interestingly, a similar decomposition of the conversion probability holds in the presence of a light sterile neutrino [65]. In that case, however, the nature of the new interference term P₂ is kinematical, and it is operative also in vacuum. In fact, the new term is due to the interference of the atmospheric oscillations with those induced by the new large squared-mass splitting related to the sterile state.
- [44] V. Barger, D. Marfatia and K. Whisnant, Phys. Rev. D65, 073023 (2002), [hep-ph/0112119].
- [45] Here we are anticipating that the numerical analysis presented below points toward best fit values in the range $|\varepsilon| \sim 0.1 0.4$.

- [46] G. Żarnecki, Talk at Les Rencontres de Physique de la Valle d'Aoste, 10-16 March 2019, La Thuile, Italy (2019).
- [47] NOvA, M. A. Acero et al., 1906.04907.
- [48] A. Aurisano *et al.*, JINST **11**, P09001 (2016), [1604.01444].
- [49] F. Psihas et al., 1906.00713.
- [50] P. Huber, M. Lindner and W. Winter, Comput.Phys.Commun. 167, 195 (2005), [hep-ph/0407333].
- [51] P. Huber, J. Kopp, M. Lindner, M. Rolinec and W. Winter, Comput. Phys. Commun. 177, 432 (2007), [hep-ph/0701187].
- [52] J. Kopp, https://www.mpi-hd.mpg.de/personalhomes/globes/tools/snu-1.0.pdf (2010).
- [53] We recall that θ_{12} and Δm_{21}^2 are determined by the combination of solar and Kamland data.
- [54] Technically we treat θ_{13} as a free parameter taking into account the strong prior coming from the reactor experiments (dominated by Daya Bay).
- [55] DUNE, R. Acciarri et al., 1512.06148.
- [56] Hyper-Kamiokande Proto-Collaboration, K. Abe et al., PTEP 2015, 053C02 (2015), [1502.05199].
- [57] Hyper-Kamiokande, K. Abe et al., PTEP 2018, 063C01 (2018), [1611.06118].
- [58] ESSnuSB, E. Baussan et al., Nucl. Phys. B885, 127 (2014), [1309.7022].
- [59] DUNE, T. Alion et al., 1606.09550.
- [60] P. Coloma and T. Schwetz, 1604.05772.
- [61] P. Bakhti and Y. Farzan, JHEP 07, 064 (2014), [1403.0744].
- [62] O. G. Miranda, M. A. Tortola and J. W. F. Valle, JHEP 10, 008 (2006), [hep-ph/0406280].
- [63] IceCube, M. G. Aartsen et al., Phys. Rev. D97, 072009 (2018), [1709.07079].
- [64] Super-Kamiokande, G. Mitsuka et al., Phys. Rev. D84, 113008 (2011), [1109.1889].
- [65] N. Klop and A. Palazzo, Phys. Rev. **D91**, 073017 (2015), [1412.7524].

Supplemental Material

Here we consider the future implications of the degeneracy problem we have found in the current data of NO ν A and T2K. New LBL facilities (DUNE [55], T2HK [56], T2HKK [57], and ESS ν SB [58]) are under consideration, which are expected to improve the identification of the NMO. With this purpose, we consider DUNE as a case study, since such an experiment is the most sensitive to the NMO and to the NSI. This occurs because the impact of matter effects is larger in this setup compared with the other ones. In addition, making use of a broad-band neutrino flux, DUNE is expected to acquire some extra sensitivity from the shape information of the energy spectrum. To simulate the DUNE setup, we consider the reference design as mentioned in the Conceptual Design Report [55], and use the necessary simulation files [59] for the GLoBES software [50, 51] and its new tool [52], which can include the effect of NSI. We have marginalized over θ_{13} in DUNE simulation with the same prior taken for the real data analysis. We have also marginalized over Δm_{31}^2 in the test, where we have taken the true value equal to 2.49×10^{-3} eV² obtained from real data analysis. Solar parameters have been kept fixed.

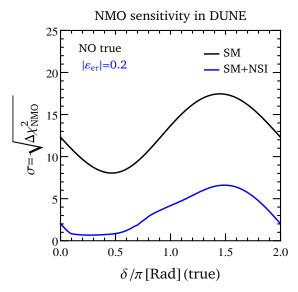


FIG. S1. Sensitivity of DUNE to the NMO. The black curve represents the standard 3-flavor case. The blue curve is obtained in the presence of NSI.

In Fig. S1, we show the discovery potential of DUNE of the NMO as a function of δ assuming the NO as the true case. The black curve represents the sensitivity in the standard 3-flavor scheme. It is very high, varying between a minimum of 8σ (reached for $\delta \sim 0.5\pi$) and a maximum of 17σ (assumed for $\delta \sim 1.5\pi$). The blue curve is obtained adding a NSI in the $e-\tau$ sector. More specifically, we have taken the true value $|\varepsilon_{e\tau}| = 0.2$, which is intermediate between the values we find as best fits in the analysis of T2K and NO ν A data, respectively for NO and IO. We have marginalized over the test value of $|\varepsilon_{e\tau}|$ assuming a gaussian prior with uncertainty of 20%. We have fixed the true value of θ_{23} (sin² $\theta_{23} = 0.55$) and marginalized over its test value. We have marginalized over the test value of δ and over both the true and test values of the CP-phase $\phi_{e\tau}$. The blue curve shows a drastic deterioration of the sensitivity for all values of δ . In the range of $[0,0.7\pi]$, the sensitivity drops below the 2σ level. Around $\delta \sim 1.5\pi$, which is close to the value preferred by current data, the sensitivity reaches the maximum value of $\sim 6.5\sigma$ level. Hence, we can state that the degeneracy issue we have found can be resolved by DUNE only if δ will be confirmed to lie sufficiently close to its current best fit value $\delta \sim 1.5\pi$. For completeness, we have performed analogous simulations for T2HK and T2HKK. In both cases, we find that the sensitivity to NMO in the presence of NSI is very low and below the 2σ level for almost all values of δ . Therefore, we conclude that, among the future LBL experiments, DUNE will have the best chances to remove the NMO confusion issue plaguing the present data. Finally, we mention that if no prior on the test value of $|\varepsilon_{e\tau}|$ is assumed, the sensitivity of DUNE to the NMO further deteriorates, never reaching the 3σ level.