## Discovery and identification of the very high redshift afterglow of GRB 050904

- J. B. Haislip<sup>1</sup>, M. C. Nysewander<sup>1</sup>, D. E. Reichart<sup>1</sup>, A. Levan<sup>2</sup>, N. Tanvir<sup>2</sup>,
- S. B. Cenko<sup>3</sup>, D. B. Fox<sup>4</sup>, P. A. Price<sup>5</sup>, A. J. Castro-Tirado<sup>6</sup>, J. Gorosabel<sup>6</sup>
- C. R. Evans<sup>1</sup>, E. Figueredo<sup>7</sup>, C. MacLeod<sup>1</sup>, J. Kirschbrown<sup>1</sup>, M. Jelinek<sup>6</sup>,
- S. Guziy<sup>6</sup>, A. de Ugarte Postigo<sup>6</sup>, E. S. Cypriano<sup>7</sup>, A. LaCluyze<sup>1</sup>,
- J. Graham<sup>8</sup>, R. Priddey<sup>2</sup>, R. Chapman<sup>2</sup>, J. Rhoads<sup>9</sup>, A. S. Fruchter<sup>9</sup>,
- D. Q. Lamb<sup>10</sup>, C. Kouveliotou<sup>11</sup>, R. A. M. J. Wijers<sup>12</sup>, B. P. Schmidt<sup>13</sup>,
- A. M. Soderberg<sup>3</sup>, S. R. Kulkarni<sup>3</sup>, F. A. Harrison<sup>14</sup>, D. S. Moon<sup>3</sup>, A. Gal-
- Yam<sup>3</sup>, M. M. Kasliwal<sup>3</sup>, R. Hudec<sup>15</sup>, S. Vitek<sup>16</sup>, P. Kubanek<sup>17</sup>, J. A. Crain<sup>1</sup>,
- A. C. Foster<sup>1</sup>, M. B. Bayliss<sup>1,10</sup>, J. C. Clemens<sup>1</sup>, J. W. Bartelme<sup>1</sup>,
- R. Canterna  $^{18}$ , D. H. Hartmann  $^{19}$ , A. A. Henden  $^{20}$ , S. Klose  $^{21}$ , H.-
- S. Park<sup>22</sup>, G. G. Williams<sup>23</sup>, E. Rol<sup>24</sup>, P. O'Brien<sup>9</sup>, D. Bersier<sup>9</sup>, F. Prada<sup>6</sup>,
- S. Pizarro<sup>7</sup>, D. Maturana<sup>7</sup>, P. Ugarte<sup>7</sup>, A. Alvarez<sup>7</sup>, A. J. M. Fernandez<sup>6</sup>,
- M. J. Jarvis<sup>25</sup>, M. Moles<sup>6</sup>, E. Alfaro<sup>6</sup>, N. D. Kumar<sup>1</sup>, C. Mack<sup>1</sup>,
- N. Gehrels<sup>26</sup>, S. Barthelmy<sup>26</sup>, D. N. Burrows<sup>4</sup>

<sup>&</sup>lt;sup>1</sup> Department of Physics and Astronomy, University of North Carolina at Chapel Hill, Campus Box 3255, Chapel Hill, NC 27599, USA

<sup>&</sup>lt;sup>2</sup> Centre for Astrophysics Research, University of Hertfordshire, College Lane, Hatfield, AL10 9AB, United Kingdom

<sup>&</sup>lt;sup>3</sup> Department of Astronomy, California Institute of Technology, Pasadena, CA 91125, USA

<sup>&</sup>lt;sup>4</sup> Department of Astronomy and Astrophysics, 525 Davey Laboratory, Pennsylvania State University, University Park, PA 16802, USA

 $<sup>^5</sup>$ Institute for Astronomy, University of Hawaii, 2680 Woodlawn Drive, Honolulu, HI 96822, USA

<sup>&</sup>lt;sup>6</sup> Instituto de Astrofisica de Andalucia, PO Box 3.004, 18.080 Granada, Spain

<sup>&</sup>lt;sup>7</sup> Southern Observatory for Astrophysical Research, Casilla 603, La Serena, Chile

 $<sup>^8\,\</sup>mathrm{Department}$  of Astronomy, 601 Campbell Hall, University of California, Berkeley, CA 94720, USA

 $<sup>^9\,\</sup>mathrm{Space}$  Telescope Science Institute, 3700 San Martin Drive, Baltimore, MD 21218, USA

 $<sup>^{10}</sup>$  Department of Astronomy and Astrophysics, University of Chicago, Chicago, IL 60637, USA

<sup>&</sup>lt;sup>11</sup> NASA Marshall Space Flight Center, National Space Science Technology Center, 320 Sparkman Drive, Huntsville, AL 35805, USA

 $<sup>^{12}</sup>$  Astronomical Institute "Anton Pannekoek", University of Amsterdam and Center for High-

Energy Astrophysics, Kruislaan 403, 1098 SJ Amsterdam, Netherlands

- <sup>13</sup> Mount Stromlo and Siding Spring Observatories, Private Bag, Weston Creek P.O., Canberra ACT 2611, Australia
- $^{14}\,\mathrm{Space}$ Radiation Laboratory, California Institute of Technology, MC 220-47, Pasadena, CA 91125, USA
- $^{15}\,\mathrm{Astronomical}$  Institute, Academy of Sciences of the Czech Republic, 25165 Ondrejov, Czech Republic
- <sup>16</sup> Faculty of Electrotechnics, Czech Technical University, 121 35 Praha, Czech Republic
- <sup>17</sup> Integral Science Data Center, Chemin d'Ecogia 16, CH-1290 Versoix, Switzerland
- <sup>18</sup> Department of Physics and Astronomy, University of Wyoming, P.O. Box 3905, Laramie, WY 82072, USA
- <sup>19</sup> Clemson University, Department of Physics and Astronomy, Clemson, SC 29634, USA
- $^{20}$  American Association of Variable Star Observers, 25 Birch Street, Cambridge, MA 02138 USA
- <sup>21</sup> Thueringer Landessternwarte Tautenburg, Sternwarte 5, D-07778 Tautenburg, Germany
- <sup>22</sup> Lawrence Livermore National Laboratory, 7000 East Avenue, Livermore, CA 94550, USA
- <sup>23</sup> Multiple Mirror Telescope Observatory, University of Arizona, Tucson, AZ 85721, USA
- <sup>24</sup> Department of Physics and Astronomy, University of Leicester, Leicester LE1 7RH, United Kingdom
- <sup>25</sup> Astrophysics, Department of Physics, University of Oxford, Keble Road, Oxford OX1 3RH, United Kingdom
- <sup>26</sup> NASA/Goddard Space Flight Center, Greenbelt, MD 20771, USA

In 2000, Lamb and Reichart<sup>1</sup> predicted that  $\gamma$ -ray bursts (GRBs) and their afterglows occur in sufficient numbers and at sufficient brightnesses at very high redshifts (z > 5) to eventually replace quasars as the preferred probe of element formation and reionization in the early universe and to be used to characterize the star-formation history of the early universe, perhaps back to when the first stars formed (see also Refs. <sup>2,3</sup>). Here we report the discovery of the afterglow of GRB 050904 and the identification of GRB 050904 as the first very high redshift GRB.<sup>4-7</sup> We measure its redshift to be  $6.39^{+0.11}_{-0.12}$ , which is consistent with the reported spectroscopic redshift ( $6.29\pm0.01$ ).<sup>8</sup> Furthermore, just redward of Ly $\alpha$  the flux is suppressed by a factor of three on the first night, but returns to expected levels by the fourth night. We propose that this is due to absorption by molecular hydrogen that was excited to rovibrational states by the GRB's prompt emission, but was then overtaken by the jet. Now that very high redshift GRBs have been shown to exist, and at least in this case the afterglow was very bright, observing programs that are designed

to capitalize on this science will likely drive a new era of study of the early universe, using GRBs as probes.

At 01:51:44 UT on September 4, 2005, Swift's Burst Alert Telescope (BAT) detected GRB 050904 and 81 seconds later a 4'-radius localization was distributed to observers on the ground. Swift's X-Ray Telescope (XRT) automatically slewed to the BAT localization and 76 minutes after the burst a 6"-radius XRT localization was distributed. We began remote observations with the 4.1-m Southern Observatory for Astrophysical Research (SOAR) telescope atop Cerro Pachon in Chile beginning 3.0 hours after the burst. Using the Ohio State InfraRed Imager/Spectrometer (OSIRIS) in imaging mode, we discovered a relatively bright (J  $\approx$  17.4 mag) and fading near-infrared (NIR) source within the XRT localization (Fig. 1).4

Simultaneously, we also observed the XRT localization at visible wavelengths with three telescopes: one of the six 0.41-m Panchromatic Robotic Optical Monitoring and Polarimetry Telescopes (PROMPT) that we are building atop Cerro Tololo, which is only 10 km away from Cerro Pachon; the 60-inch telescope at Palomar Observatory in California; and the 3.5-m telescope at Calar Alto Observatory in Spain. None of these telescopes detected the afterglow to relatively deep limiting magnitudes<sup>4,10</sup> (Fig. 1), nor did the 0.30-m Burst Observer and Optical Transient Exploring System (BOOTES) 1B telescope in El Arenosillo, Spain, which began imaging the field only 2.1 minutes after the burst.<sup>11</sup> This implied that the GRB either occurred at a very high redshift or that it was very heavily extinguished by dust.<sup>4</sup>

We then ruled out the extinction hypothesis by obtaining longer-wavelength NIR observations with SOAR that same night: In the NIR, the spectral index of the afterglow is  $-1.25^{+0.15}_{-0.14}$ ; however, the spectral index between NIR and visible wavelengths is steeper than -5.9 (Fig. 2). This is too sharp of a transition to be explained by dust extinction.<sup>12</sup> Consequently, we identified GRB 050904 as a very high redshift GRB and constrained its redshift to be  $6 \lesssim z \lesssim 8.^{5.6}$  We then obtained shorter-wavelength NIR detections with SOAR the following night, from which we narrowed this range to its lower end:  $z \approx 6.7$ 

Our photometric redshift was later confirmed by two other groups: a photometric redshift that was obtained with one of the 8.2-m Very Large Telescopes<sup>13</sup> and a spectroscopic redshift of  $6.29 \pm 0.01$  that was obtained with the 8.2-m Subaru telescope.<sup>8</sup>

Our global monitoring campaign spanned four nights and also included the 8.1-m Gemini South (Fig. 1), 3.8-m UKIRT, and 3.0-m IRTF telescopes (Tab. 1). Between  $\approx 3$  hours and  $\approx 0.5$  days after the burst, the fading of the afterglow appears to be well described by a power law of index  $-1.36^{+0.07}_{-0.06}^{+0.07}$  However, after this time the fading appears to have slowed to a temporal index of  $-0.82^{+0.21}_{-0.08}^{+0.21}$ . A single power law description is ruled out at the  $3.7\sigma$  credible level. One possible explanation is that our initial SOAR observations caught the tail end of a reverse shock that had been stretched out in time by a factor of 7.29 due to cosmological time dilation. Another possibility is that we are undersampling a light curve that is undergoing temporal variations, such as in the afterglows of GRBs 021004 and 030329.

Using all of our photometry except for a Z-band (0.84 – 0.93  $\mu$ m) measurement from the first night (see below), we refine our earlier measurement of the redshift, again by assuming negligible emission blueward of Ly $\alpha$  (Fig. 2): We measure  $z = 6.39^{+0.11}_{-0.12}$ , which is consistent with the reported spectroscopic redshift. For  $H_0 = 71$  km s<sup>-1</sup> Mpc<sup>-1</sup>,  $\Omega_m = 0.27$ , and  $\Omega_{\Lambda} = 0.73$ , <sup>16</sup> this corresponds to about 900 million years after the Big Bang, when the universe was about 6% of its current age. The next most distant GRB that has been identified occurred at z = 4.50, <sup>17</sup> which was about 500 million years later when the universe was about 10% of its current age.

The Z-band measurement, which was obtained with UKIRT 11 hours after the burst, is a factor of three below the fitted model (Fig. 3). We have carefully modeled the spectral responses of the filter and of the detector and have checked the magnitudes of other sources in the field against similar z'-band measurements that we obtained with Gemini South 3.2 days after the burst (Tab. 1). This appears to be real and corresponds to a factor-of-three suppression of the flux between source-frame 1270 Å and Ly $\alpha \approx 0.5$  days after the burst. However, there was negligible suppression of the flux redward of source-frame 1600 Å, which is again too sharp of a transition to be explained by dust extinction.<sup>12</sup> Furthermore, by  $\approx 3$  days after the burst this signature had disappeared completely. We propose that this is due to absorption by molecular hydrogen that was

excited to rovibrational states by the GRB's prompt emission,<sup>18</sup> but then overtaken by the jet. This implies a column density of molecular hydrogen along the line of sight of  $>10^{18}-10^{19}$  cm<sup>-2 18</sup> and a density of  $\sim$ 200 cm<sup>-3</sup> (Fig. 3), which is consistent with a molecular cloud environment.<sup>19</sup>

One of the most exciting aspects of this discovery is the brightness of the afterglow: Extrapolating back to a few minutes after the burst, the afterglow must have been exceptionally bright redward of Ly $\alpha$  for the robotic 0.25-m TAROT telescope to detect it in unfiltered visible-light observations.<sup>20</sup> Extrapolating our J-band light curve back to these times yields J  $\sim 11-12$  mag. This suggests that by pairing visible-light robotic telescopes with NIR robotic telescopes, and these with larger telescopes that are capable of quick-response NIR spectroscopy, all preferably at the same site, at least some very high redshift afterglows will be discovered, identified, and their NIR spectrum taken while still sufficiently bright to serve as an effective probe of the conditions of the early universe.<sup>21</sup>

Received 3 July 2021; Accepted draft.

- 1. Lamb, D. Q. & Reichart, D. E. Gamma-Ray Bursts as a Probe of the Very High Redshift Universe. *Astrophys. J.* **536**, 1–18 (2000).
- 2. Ciardi, B. & Loeb, A. Expected Number and Flux Distribution of Gamma-Ray Burst Afterglows with High Redshifts. *Astrophys. J.* **540**, 687–696 (2005).
- 3. Bromm, V. & Loeb, A. The Expected Redshift Distribution of Gamma-Ray Bursts. *Astro-* phys. J. **575**, 111–116 (2002).
- 4. Haislip, J., Reichart, D., Cypriano, E., Pizarro, S., LaCluyze, A. et al. GRB 050904: SOAR/PROMPT Observations. GCN Circular 3913 (2005).
- Haislip, J., Reichart, D., Cypriano, E., Pizarro, S., LaCluyze, A. et al. GRB 050904: Possible High-Redshift GRB. GCN Circular 3914 (2005).
- 6. Reichart, D. GRB 050904: Environmental Constraints. GCN Circular 3915 (2005).
- Haislip, J., Nysewander, M., Reichart, D., Cypriano, E., Maturana, D. et al. GRB 050904: SOAR YJ and PROMPT Ic Observations. GCN Circular 3919 (2005).
- 8. Kawai, N., Yamada, T., Kosugi, G., Hattori, T. & Aoki, K. GRB 050904: Subaru Optical Spectroscopy. GCN Circular 3937 (2005).

- Cummings, J., Angelini, L., Barthelmy, S., Cucchiara, A., Gehrels, N. et al. GRB050904: Swift-BAT Detection of a Probable Burst. GCN Circular 3910 (2005).
- 10. Fox, D. B. & Cenko, S. B. GRB050904: P60 Observations. GCN Circular 3912 (2005).
- 11. Jelinek, M., Castro-Tirado, A. J., de Ugarte Postigo, A., Kubanek, P., Vitek, S. *et al.* GRB 050904: Bootes Early R-Band Detection. *GCN Circular* **3929** (2005).
- Reichart, D. E. Dust Extinction Curves and Lyα Forest Flux Deficits for Use in Modeling Gamma-Ray Burst Afterglows and All Other Extragalactic Point Sources. Astrophys. J. 553, 235–253 (2001).
- Antonelli, L. A., Grazian, A., D'Avanzo, P., Testa, V., Covino, S. et al. GRB 050904: Photometric Redshift. GCN Circular 3924 (2005).
- D'Avanzo, P., Antonelli, L. A., Covino, S., Malesani, D., Tagliaferri, G. et al. GRB 050904:
  NIR Object Inside the XRT Error Box. GCN Circular 3921 (2005).
- D'Avanzo, P., Antonelli, L. A., Covino, S., Grazian, A., Testa, V. et al. GRB 050904: More VLT NIR Observations. GCN Circular 3930 (2005).
- Spergel, D. N., Verde, L., Peiris, H. V., Komatsu, E., Nolta, M. R. et al. First-Year Wilkinson Microwave Anisotropy Probe (WMAP) Observations: Determination of Cosmological Parameters. Astrophys. J. Supp. Series 148, 175–194 September 2003.
- 17. Andersen, M. I., Hjorth, J., Pendersen, H., Hunt, L. K., Gorosabel, J. et al. VLT Identification of the Optical Afterglow of the Gamma-Ray Burst GRB 000131 at z=4.50. Astr. Astrophys. **364**, L54–L61 (2000).
- Draine, B. T. Gamma-Ray Bursts in Molecular Clouds: H<sub>2</sub> Absorption and Fluorescence.
  Astrophys. J. 532, 273–280 (2000).
- Reichart, D. E. & Price, P. A. Evidence for a Molecular Cloud Origin of Gamma-Ray Bursts: Implications for the Nature of Star Formation in the Universe. Astrophys. J. 565, 174–181 (2002).
- Klotz, A., Boer, M. & Atteia, J. L. GRB 050904: TAROT Optical Measurements. GCN Circular 3917 (2005).
- 21. Reichart, D., Nysewander, M., Moran, J., Bartelme, J., Bayliss, M. et al. PROMPT: Panchromatic Robotic Optical Monitoring and Polarimetry Telescopes. Il Nuovo Cimento 28, in press (2005).

- Schlegel, D. J., Finkbeiner, D. P. & Davis, M. Maps of Dust Infrared Emission for Use in Estimation of Reddening and Cosmic Microwave Background Radiation Foregrounds. Astrophys. J. 500, 525 (1998).
- 23. Frail, D. A., Kulkarni, S. R., Sari, R., Djorgovski, S. G., Bloom, J. S. et al. Beaming in Gamma-Ray Bursts: Evidence for a Standard Energy Reservoir. Astrophys. J. 562, L55– L58 (2001).
- Sakamoto, T., Barbier, L., Barthelmy, S., Cummings, J., Hullinger, D. et al. GRB 050904
  BAT Refined Analysis of Complete Data Set. GCN Circular 3938 (2005).
- 25. Sari, R., Piran, T. & Narayan, R. Spectra and Light Curves of Gamma-Ray Burst Afterglows. *Astrophys. J.* **497**, L17 (1998).
- Reichart, D. E., Lamb, D. Q., Metzger, M. R., Quashnock, J. M., Cole, D. M. et al. Optical and Near-infrared Observations of the Afterglow of GRB 980329 from 15 Hours to 10 Days. Astrophys. J. 517, 692–699 (1999).
- 27. Fruchter, A. S. Was GRB 980329 at  $z \sim 5$ ?. Astrophys. J. **512**, L1–L4 (1999).

## Acknowledgments

D.E.R very gratefully acknowledges support from NSF's MRI, CAREER, PREST, and REU programs, NASA's APRA, Swift GI and IDEAS programs, and especially Leonard Goodman and Henry Cox. DER also very gratefully acknowledges Wayne Christiansen, Bruce Carney, and everyone who has worked to make SOAR a reality over the past 19 years. A.L. and N.T. thank Brad Cavanagh and Andy Adamson of the JAC for their speedy assistance in acquiring and reducing the UKIRT WFCAM data.

## **Author Information**

Correspondence and requests for materials should be addressed to D.E.R (reichart@physics.unc.edu).

Date (UT)	Mean $\Delta t$	Filter	$Magnitude^a$	Telescope
Sep 4.0795	2.80 min	R	>18.2	0.30-m BOOTES-1B
Sep 4.0821	$6.46 \min$	R	>18.3	0.30-m BOOTES-1B
Sep 4.0868	$13.22 \min$	R	> 19.2	0.30-m BOOTES-1B
Sep 4.0956	$25.95 \min$	$\mathbf{R}$	> 19.5	0.30-m BOOTES-1B
Sep 4.1151	$53.96 \min$	$\mathbf{R}$	>19.9	0.30-m BOOTES-1B
Sep 4.1535	$109.30 \min$	$\mathbf{R}$	>21.0	3.5-m Calar Alto
Sep 4.206	$3.07~\mathrm{hr}$	J	$17.36 \pm 0.04$	4.1-m SOAR
Sep 4.213	3.25  hr	J	$17.35 \pm 0.04$	4.1-m SOAR
Sep 4.220	$3.42~\mathrm{hr}$	J	$17.61 \pm 0.04$	4.1-m SOAR
Sep 4.248	$4.08 \ \mathrm{hr}$	${f z}$	>18.8	60-inch Palomar
Sep 4.355	$6.66~\mathrm{hr}$	$\mathbf{R}$	> 22.3	60-inch Palomar
Sep 4.366	$6.91~\mathrm{hr}$	b	>20.1	0.41-m PROMPT-5
Sep 4.390	$7.49~\mathrm{hr}$	J	$18.66 \pm 0.15$	4.1-m SOAR
Sep 4.402	$7.78~\mathrm{hr}$	$K_{\mathrm{s}}$	$16.77 \pm 0.07$	4.1-m SOAR
Sep 4.416	8.12  hr	i	>21.1	60-inch Palomar
Sep 4.486	$9.79~\mathrm{hr}$	Н	$18.17 \pm 0.06$	3.8-m UKIRT
Sep 4.488	$9.86~\mathrm{hr}$	J	$19.02 \pm 0.06$	3.8-m UKIRT
Sep 4.502	$10.18~\mathrm{hr}$	K	$17.38 \pm 0.06$	3.8-m UKIRT
Sep 4.518	10.57  hr	K'	$17.55 \pm 0.03$	3.0-m IRTF
Sep 4.551	11.35  hr	$\mathbf{Z}$	$22.08 \pm 0.16$	3.8-m UKIRT
Sep $4.565$	11.69  hr	J	$19.25 \pm 0.07$	3.8-m UKIRT
Sep 5.198	26.90  hr	Y	$20.42\pm0.26$	4.1-m SOAR
Sep 5.246	28.03  hr	J	$20.16 \pm 0.17$	4.1-m SOAR
Sep 5.322	$29.87~\mathrm{hr}$	$I_{c}$	> 20.2	0.41-m PROMPT-3
				+ 0.41-m PROMPT-5
Sep 6.30	$2.22  \mathrm{day}$	J	$20.60 \pm 0.23$	4.1-m SOAR
Sep 6.35	$2.27  \mathrm{day}$	Y	$20.98 \pm 0.34$	4.1-m SOAR
Sep 7.21	$3.13  \mathrm{day}$	$\mathrm{i}'$	> 25.4	8.1-m Gemini South
Sep 7.23	$3.15  \mathrm{day}$	$\mathbf{r'}$	> 26.5	8.1-m Gemini South
Sep 7.24	$3.16  \mathrm{day}$	$\mathbf{z'}$	$23.36 \pm 0.14$	8.1-m Gemini South

<sup>&</sup>lt;sup>a</sup> Upper limits are  $3\sigma$ .

Table 1. Observations of the afterglow of GRB 050904. We calibrated the i'r'z' measurements using stellar SDSS sources and derived  $R_cI_c$  field calibrations from the SDSS field calibrations. We obtained YJHK<sub>s</sub>K field calibrations using SOAR and ZJHK field calibrations using UKIRT. The JHK field calibrations are in agreement with each other and with 2MASS. The UKIRT WFCAM Z bandpass was designed to match the effective wavelength of the SDSS z' bandpass (0.876 vs. 0.887  $\mu$ m), but with a rectangular profile. The standard deviation of the magnitude differences for all stellar SDSS sources in the UKIRT Z and Gemini South z' fields is only 0.064 mag. When converting from magnitudes to spectral fluxes, we used the correct zero points for Z and z', respectively. When fitting to these spectral fluxes, we used the actual UKIRT WFCAM Z and Gemini South GMOS-S z' bandpasses. Consequently, we conclude that the factor of three deficit that we measure in the Z band relative to the fitted model 11 hours after the burst is real.

<sup>&</sup>lt;sup>b</sup> Unfiltered, calibrated to R<sub>c</sub>.




Figure 1. Left panel: NIR discovery image of the bright ( $J=17.36\pm0.04$  mag) afterglow of GRB 050904 from 4.1-m SOAR atop Cerro Pachon, Chile. Middle panel: Near-simultaneous non-detection of the afterglow at visible wavelengths (unfiltered, calibrated to  $R_c>20.1$  mag) from one of the six 0.41-m PROMPT telescopes that we are building atop Cerro Tololo, which is only 10 km away from Cerro Pachon. Right panel: Color composite (riz) image of the afterglow 3.2 days after the burst from 8.1-m Gemini South, which is also atop Cerro Pachon.

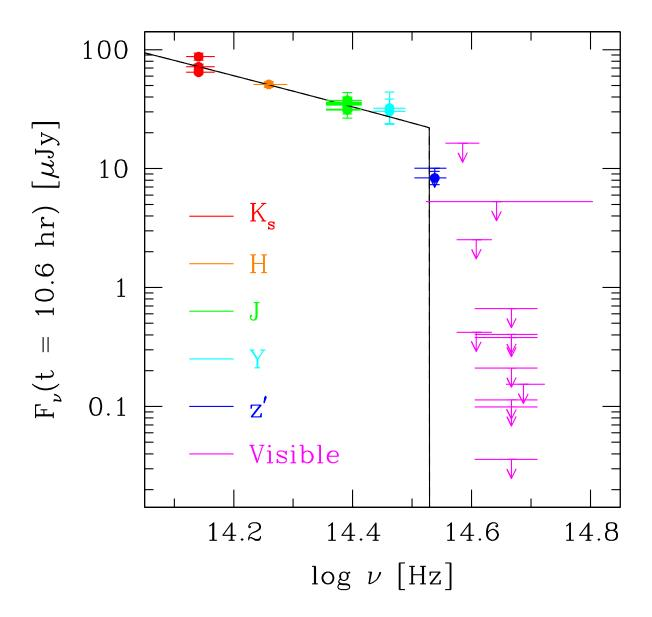


Figure 2. Spectral flux distribution of the afterglow of GRB 050904 scaled to 10.6 hours after the burst and our best-fit model: a power-law spectrum with negligible emission blueward of Ly $\alpha$ . Shallower power-law spectra can be obtained with the addition of source-frame dust, but this alone cannot explain the sharp drop in and blueward of the z' band. We take Galactic E(B-V) = 0.060 mag. 22

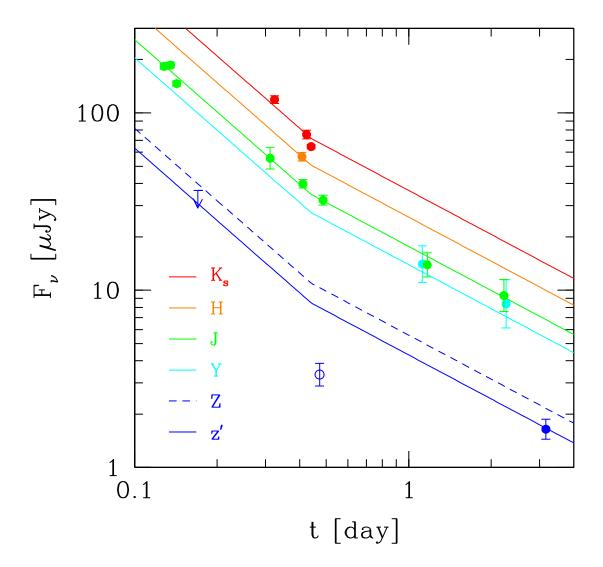


Figure 3. NIR and z'-band light curves of the afterglow of GRB 050904 and our best-fit model. A single power law description is ruled out at the  $3.7\sigma$  credible level. Following the formalism of Frail et al., 23 given GRB 050904's redshift and fluence 24 the non-detection of a jet break in the light curve prior to 3.2 days after the burst implies that the opening/viewing angle of the jet is  $\gtrsim 2.6^{\circ}$  and that the total energy that was released in  $\gamma$  rays is  $\gtrsim 4.0 \times 10^{50}$  erg. Finally, the Z-band measurement (unfilled circle) is a factor of three below the fitted model, but this appears to be real. If due to absorption by excited molecular hydrogen as we propose, in this wavelength range a factor-of-three supression of the flux implies that the column density of excited molecular hydrogen in front of the jet at  $\approx 11$  hours after the burst in the observer frame is  $N(H_2) \sim 3 \times 10^{18} {\rm cm}^{-2.18}$  Consequently, this absorption signature should disappear by the time that the jet travels an additional distance  $N(H_2)/n(H_2)$ . The distance that the jet travels as a function of observer-frame time  $t_{obs}$  is given by  $2\gamma^2(t_{obs})ct_{obs}/(1+z)$ , where for GRB 050904  $\gamma(t_{obs}) \approx 30 n^{-1/8} (t_{obs}/11 \,\text{hr})^{-3/8} \,^{25,24}$  and n is the overall density of the medium. Consequently, the jet should overtake the region of excited molecular hydrogen at  $t_{obs} \sim 11[1 + 10n^{1/4}/n(H_2)]^4$  hours. For  $n^{4/3}(H_2)/n^{1/3} \sim 200$ ,  $t_{obs} \sim 1$  day after the burst. Absorption by excited molecular hydrogen might also have been seen in the afterglow of GRB  $980329.^{26,27,18}$