Frequency spectrum of gravitational radiation from global hydromagnetic oscillations of a magnetically confined mountain on an accreting neutron star

D. J. B. Payne and A. Melatos

School of Physics, University of Melbourne, Parkville, VIC 3010, Australia.

dpayne@physics.unimelb.edu.au

ABSTRACT

Recent time-dependent, ideal-magnetohydrodynamic (ideal-MHD) simulations of polar magnetic burial in accreting neutron stars have demonstrated that stable, magnetically confined mountains form at the magnetic poles, emitting gravitational waves at f_* (stellar spin frequency) and $2f_*$. Global MHD oscillations of the mountain, whether natural or stochastically driven, act to modulate the gravitational wave signal, creating broad sidebands (full-width half-maximum $\sim 0.2f_*$) in the frequency spectrum around f_* and $2f_*$. The oscillations can enhance the signal-to-noise ratio achieved by a long-baseline interferometer with coherent matched filtering by up to 15 per cent, depending on where f_* lies relative to the noise curve minimum. Coherent, multi-detector searches for continuous waves from nonaxisymmetric pulsars should be tailored accordingly.

Subject headings: gravitation — gravitational waves — stars: magnetic fields — stars: neutron — stars: rotation

1. Introduction

Nonaxisymmetric mountains on accreting neutron stars with millisecond spin periods are promising gravitational wave sources for long-baseline interferometers like the Laser Interferometer Gravitational Wave Observatory (LIGO). Such sources can be detected by coherent matched filtering without a computationally expensive hierarchical Fourier search (Brady et al. 1998), as they emit continuously at periods and sky positions that are known a priori from X-ray timing, at least in principle. Nonaxisymmetric mountains have been invoked to explain why the spin frequencies f_* of accreting millisecond pulsars, measured from X-ray pulses and/or thermonuclear burst oscillations (Chakrabarty et al. 2003; Wijnands

et al. 2003), have a distribution that cuts off sharply above $f_* \approx 0.7$ kHz. This is well below the centrifugal break-up frequency for most nuclear equations of state (Cook et al. 1994), suggesting that a gravitational wave torque balances the accretion torque, provided that the stellar ellipticity satisfies $\epsilon \sim 10^{-8}$ (Bildsten 1998). Already, the S2 science run on LIGO I has set upper limits on ϵ for 28 isolated radio pulsars, reaching as low as $\epsilon \leq 4.5 \times 10^{-6}$ for J2124–3358, following a coherent, multi-detector search synchronized to radio timing ephemerides (The LIGO Scientific Collaboration: B. Abbott et al. 2004a). Temperature gradients (Bildsten 1998; Ushomirsky et al. 2000), large toroidal magnetic fields in the stellar interior (Cutler 2002), and polar magnetic burial, in which accreted material accumulates in a polar mountain confined by the compressed, equatorial magnetic field (Melatos & Phinney 2001; Payne & Melatos 2004; Melatos & Payne 2005), have been invoked to account for ellipticities as large as $\epsilon \sim 10^{-8}$. The latter mechanism is the focus of this paper.

A magnetically confined mountain is not disrupted by ideal-magnetohydrodynamic (ideal-MHD) instabilities, like the Parker instability, despite the stressed configuration of the magnetic field (Payne & Melatos 2005). However, magnetospheric disturbances (driven by accretion rate fluctuations) and magnetic footpoint motions (driven by stellar tremors) induce the mountain to oscillate around its equilibrium position (Melatos & Payne 2005). In this paper, we calculate the Fourier spectrum of the gravitational radiation emitted by the oscillating mountain. In §2, we compute ϵ as a function of time by simulating the global oscillation of the mountain numerically with the ideal-MHD code ZEUS-3D. In §3, we calculate the gravitational wave spectrum as a function of wave polarization and accreted mass. The signal-to-noise ratio (SNR) in the LIGO I and II interferometers is predicted in §4 as a function of M_a , for situations where the mountain does and does not oscillate, and for individual and multiple sources.

2. Magnetically confined mountain

2.1. Grad-Shafranov equilibria

During magnetic burial, material accreting onto a neutron star accumulates in a column at the magnetic polar cap, until the hydrostatic pressure at the base of the column overcomes the magnetic tension and the column spreads equatorward, compressing the frozen-in magnetic field into an equatorial magnetic belt or 'tutu' (Melatos & Phinney 2001; Payne & Melatos 2004). Figure 1 illustrates the equilibrium achieved for $M_{\rm a}=10^{-5}M_{\odot}$, where $M_{\rm a}$ is the total accreted mass. As $M_{\rm a}$ increases, the equatorial magnetic belt is compressed further while maintaining its overall shape.

In the steady state, the equations of ideal MHD reduce to the force balance equation (CGS units)

$$\nabla p + \rho \nabla \Phi - (4\pi)^{-1} (\nabla \times \mathbf{B}) \times \mathbf{B} = 0, \tag{1}$$

where \mathbf{B} , ρ , $p = c_{\rm s}^2 \rho$, and $\Phi(r) = G M_* r / R_*^2$ denote the magnetic field, fluid density, pressure, and gravitational potential respectively, $c_{\rm s}$ is the isothermal sound speed, M_* is the mass of the star, and R_* is the stellar radius. In spherical polar coordinates (r, θ, ϕ) , for an axisymmetric field $\mathbf{B} = \nabla \psi(r, \theta) / (r \sin \theta) \times \hat{\mathbf{e}}_{\phi}$, (1) reduces to the Grad-Shafranov equation

$$\Delta^2 \psi = F'(\psi) \exp[-(\Phi - \Phi_0)/c_s^2], \tag{2}$$

where Δ^2 is the spherical polar Grad-Shafranov operator, $F(\psi)$ is an arbitrary function of the magnetic flux ψ , and we set $\Phi_0 = \Phi(R_*)$. In this paper, as in Payne & Melatos (2004), we fix $F(\psi)$ uniquely by connecting the initial and final states via the integral form of the flux-freezing condition, viz.

$$\frac{dM}{d\psi} = 2\pi \int_C \frac{ds \,\rho}{|\mathbf{B}|},\tag{3}$$

where C is any magnetic field line, and the mass-flux distribution is chosen to be of the form $dM/d\psi \propto \exp(-\psi/\psi_a)$, where ψ_a is the polar flux, to mimic magnetospheric accretion (matter funneled onto the pole). We also assume north-south symmetry and adopt the boundary conditions $\psi = \text{dipole at } r = R_*$ (line tying), $\psi = 0$ at $\theta = 0$, and $\partial \psi/\partial r = 0$ at large r. Equations (2) and (3) are solved numerically using an iterative relaxation scheme and analytically by Green functions, yielding equilibria like the one in Figure 1.

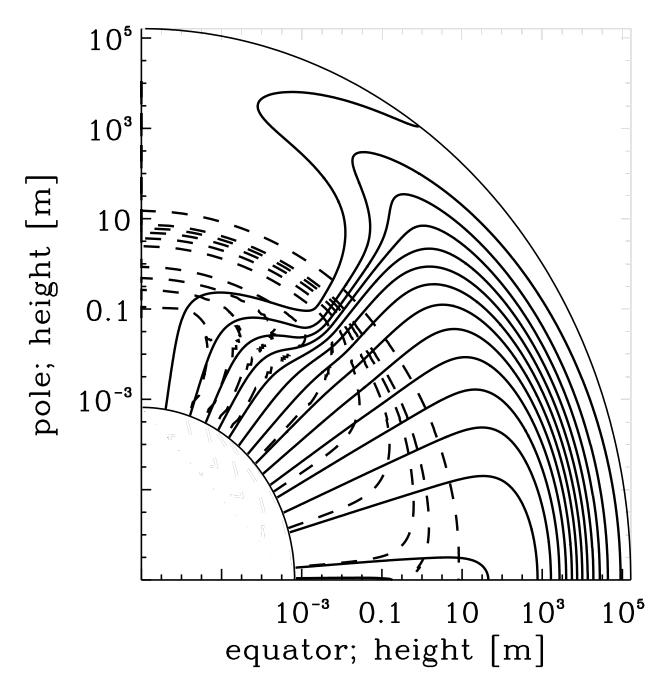


Fig. 1.— Equilibrium magnetic field lines (solid curves) and density contours (dashed curves) for $M_{\rm a}=10^{-5}M_{\odot}$ and $\psi_{\rm a}=0.1\psi_{*}$. Altitude is marked on the axes (log scale). [From Payne & Melatos (2004).]

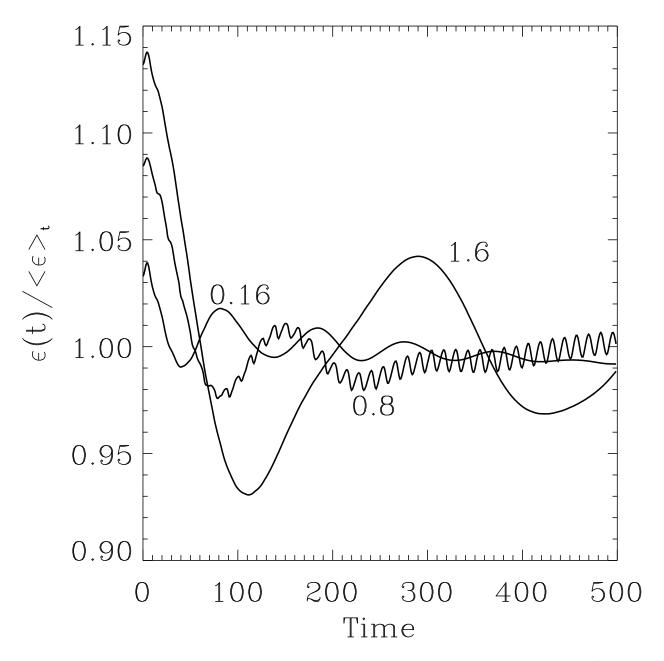


Fig. 2.— Normalized ellipticity $\epsilon(t)/\bar{\epsilon}$ for $M_{\rm a}/M_{\rm c}=0.16,0.80,1.6$, with $\bar{\epsilon}=8.0\times 10^{-7},1.2\times 10^{-6},1.3\times 10^{-6}$ respectively for b=10. Time is measured in units of the Alfvén crossing time, $\tau_{\rm A}$.

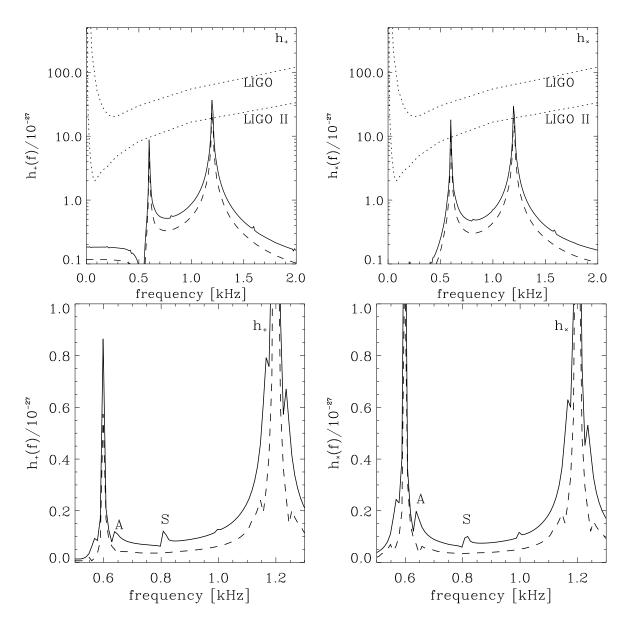


Fig. 3.— (*Top*) Fourier transforms of the wave strain polarization amplitudes $h_+(f)$ (*left*) and $h_\times(f)$ (*right*) for $M_{\rm a}/M_{\rm c}=0.16$ (*dashed*) and 0.8 (*solid*), compared with the LIGO I and II noise curves $h_{\rm 3/yr}$ (see §4) (*dotted*). The signals for $M_{\rm a}/M_{\rm c}=0.16$ and 0.8 yield SNR = 2.9 and 4.4 respectively after 10^7 s. (*Bottom*). Zoomed-in view after reducing $h_{+,\times}(f_*)$ and $h_{+,\times}(2f_*)$ artificially by 90 per cent to bring out the sidebands. 'S' and 'A' label the signals induced by sound- and Alfvén-wave wobbles respectively. All curves are for $\alpha=\pi/3$, $i=\pi/3$, $\psi_*/\psi_a=10$, and d=10 kpc.

2.2. Global MHD oscillations

The magnetic mountain is hydromagnetically stable, even though the confining magnetic field is heavily distorted. Numerical simulations using ZEUS-3D, a multipurpose, time-dependent, ideal-MHD code for astrophysical fluid dynamics which uses staggered-mesh finite differencing and operator splitting in three dimensions (Stone & Norman 1992), show that the equilibria from §2.1 are not disrupted by growing Parker or interchange modes over a wide range of accreted mass $(10^{-7}M_{\odot} \lesssim M_a \lesssim 10^{-3}M_{\odot})$ and intervals as long as 10^4 Alfvén crossing times (Payne & Melatos 2005).

The numerical experiments leading to this conclusion are performed by loading the output (ρ and B) of the Grad-Shafranov code described in Payne & Melatos (2004) into ZEUS-3D, with the time-step determined by the Courant condition satisfied by the fast magnetosonic mode. The code was verified (Payne & Melatos 2005) by reproducing the classical Parker instability of a plane-parallel magnetic field (Mouschovias 1974) and the analytic profile of a static, spherical, isothermal atmosphere. Coordinates are rescaled in ZEUS-3D to handle the disparate radial ($c_s^2 R_*^2/GM_*$) and latitudinal (R_*) length scales. The stability is confirmed by plotting the kinetic, gravitational potential, and magnetic energies as functions of time and observing that the total energy decreases back to its equilibrium value monotonically i.e. the Grad-Shafranov equilibria are (local) energy minima. Note that increasing ρ uniformly (e.g. five-fold) does lead to a transient Parker instability (localized near the pole) in which $\lesssim 1\%$ of the magnetic flux in the 'tutu' escapes through the outer boundary, leaving the magnetic dipole and mass ellipticity essentially unaffected.

Although the mountain is stable, it does wobble when perturbed, as sound and Alfvén waves propagate through it (Payne & Melatos 2005). Consequently, the ellipticity ϵ of the star oscillates about its mean value $\bar{\epsilon}$. The frequency of the oscillation decreases with $M_{\rm a}$, as described below. The mean value $\bar{\epsilon}$ increases with $M_{\rm a}$ up to a critical mass $M_{\rm c}$ and increases with $\psi_{\rm a}/\psi_{*}$, as described in §3.1.

In ideal MHD, there is no dissipation and the oscillations persist for a long time even if undriven, decaying on the Alfvén radiation time-scale (which is much longer than our longest simulation run). In reality, the oscillations are also damped by ohmic dissipation, which is mimicked (imprecisely) by grid-related losses in our work.

To investigate the oscillations quantitatively, we load slightly perturbed versions of the Grad-Shafranov equilibria in §2.1 into ZEUS-3D and calculate ϵ as a function of time t. Figure 2 shows the results of these numerical experiments. Grad-Shafranov equilibria are difficult to compute directly from (2) and (3) for $M_{\rm a} \gtrsim 1.6 M_{\rm c}$, because the magnetic topology changes and bubbles form, so instead we employ a bootstrapping algorithm in ZEUS-3D

(Payne & Melatos 2005), whereby mass is added quasistatically through the outer boundary and the magnetic field at the outer boundary is freed to allow the mountain to equilibrate. The experiment is performed for $r_0/R_* = c_{\rm s}^2 R_*/GM_* = 2 \times 10^{-2}$ (to make it computationally tractable) and is then scaled up to neutron star parameters $(r_0/R_* = 5 \times 10^{-5})$ according to $\epsilon \propto (R_*/r_0)^2$ and $\tau_{\rm A} \propto R_*/r_0$, where $\tau_{\rm A}$ is the Alfvén crossing time over the hydrostatic scale height r_0 (Payne & Melatos 2005).

The long-period wiggles in Figure 2 represent an Alfvén mode with phase speed $v_{\rm A} \propto M_{\rm a}^{-1/2}$; their period roughly triples from $100\tau_{\rm A}$ for $M_{\rm a}/M_{\rm c}=0.16$ to $300\tau_{\rm A}$ for $M_{\rm a}/M_{\rm c}=1.6$. Superposed is a shorter-period sound mode, whose phase speed $c_{\rm s}$ is fixed for all $M_{\rm a}$. Its amplitude is smaller than the Alfvén mode; it appears in all three curves in Figure 2 as a series of small kinks for $t \lesssim 50\tau_{\rm A}$, and is plainly seen at all t for $M_{\rm a}/M_{\rm c}=0.8$. As $M_{\rm a}$ increases, the amplitude of the Alfvén component at frequency $f_{\rm A} \sim 17(M_{\rm a}/M_{\rm c})^{-1/2}$ Hz is enhanced. By contrast, the sound mode stays fixed at a frequency $f_{\rm S} \sim 0.4$ kHz, while its amplitude peaks at $M_{\rm a} \sim M_{\rm c}$ (Payne & Melatos 2005).

3. Frequency spectrum of the gravitational radiation

In this section, we predict the frequency spectrum of the gravitational-wave signal emitted by freely oscillating and stochastically perturbed magnetic mountains in the standard orthogonal polarizations.

3.1. Polarization amplitudes

The metric perturbation for a biaxial rotator can be written in the transverse-traceless gauge as $h_{ij}^{\rm TT} = h_+ e_{ij}^+ + h_\times e_{ij}^\times$, where e_{ij}^+ and e_{ij}^\times are the basis tensors for the + and × polarizations and the wave strains h_+ and h_\times are given by (Zimmermann & Szedenits 1979; Bonazzola & Gourgoulhon 1996)

$$h_{+} = h_{0} \sin \alpha [\cos \alpha \sin i \cos i \cos(\Omega t) - \sin \alpha (1 + \cos^{2} i) \cos(2\Omega t)], \qquad (4)$$

$$h_{\times} = h_{0} \sin \alpha [\cos \alpha \sin i \sin(\Omega t) -2 \sin \alpha \cos i \sin(2\Omega t)], \qquad (5)$$

$$with^1$$

$$h_0 = 2GI_{zz}\epsilon\Omega^2/dc^4. (6)$$

Here, $\Omega = 2\pi f_*$ is the stellar angular velocity, i is the angle between the rotation axis \mathbf{e}_z and the line of sight, α is the angle between \mathbf{e}_z and the magnetic axis of symmetry, and d is the distance of the source from Earth.

The ellipticity is given by $\epsilon = |I_{zz} - I_{yy}|/I_0$, where I_{ij} denotes the moment-of-inertia tensor and $I_0 = \frac{2}{5}M_*R_*^2$. In general, ϵ is a function of t; it oscillates about a mean value $\bar{\epsilon}$, as in Figure 2. Interestingly, the oscillation frequency can approach Ω for certain values of M_a (see §3.2), affecting the detectability of the source and complicating the design of matched filters. The mean ellipticity is given by (Melatos & Payne 2005)

$$\bar{\epsilon} = \left\{ 1.4 \times 10^{-6} \left(\frac{M_{\rm a}}{10^{-2} M_{\rm c}} \right) \left(\frac{B_*}{10^{12} \,\mathrm{G}} \right)^2 \quad M_{\rm a} \ll M_{\rm c} \frac{5M_{\rm a}}{2M_*} \left(1 - \frac{3}{2b} \right) \left(1 + \frac{M_{\rm a} b^2}{8M_{\rm c}} \right)^{-1} \qquad M_{\rm a} \gtrsim M_{\rm c}$$

$$(7)$$

where $M_{\rm c}=GM_*B_*^2R_*^2/(8c_{\rm s}^4)$ is the critical mass beyond which the accreted matter bends the field lines appreciably, $b=\psi_*/\psi_{\rm a}$ is the hemispheric to polar flux ratio, and B_* is the polar magnetic field strength prior to accretion. For $R_*=10^6$ cm, $c_{\rm s}=10^8$ cm s⁻¹, and $B_*=10^{12}$ G, we find $M_{\rm c}=1.2\times10^{-4}M_{\odot}$. The maximum ellipticity, $\bar{\epsilon}\to 20M_{\rm c}/(M_*b^2)\sim 10^{-5}(b/10)^{-2}$ as $M_{\rm a}\to\infty$, greatly exceeds previous estimates, e.g. $\bar{\epsilon}\sim 10^{-12}$ for an undistorted dipole (Katz 1989; Bonazzola & Gourgoulhon 1996), due to the heightened Maxwell stress exerted by the compressed equatorial magnetic belt. Note that $\epsilon(t)$ is computed using ZEUS-3D for b=3 (to minimize numerical errors) and scaled to larger b using (7).

3.2. Natural oscillations

We begin by studying the undamped, undriven oscillations of the magnetic mountain when it is "plucked", e.g. when a perturbation is introduced via numerical errors when the equilibrium is translated from the Grad-Shafranov grid to the ZEUS-3D grid (Payne & Melatos 2005). We calculate $h_{\times}(t)$ and $h_{+}(t)$ for $f_{*}=0.6$ kHz from (4) and (5) and display the Fourier transforms $h_{\times}(f)$ and $h_{+}(f)$ in Figure 3 for two values of M_{a} . The lower two panels provide an enlarged view of the spectrum around the peaks; the amplitudes at f_{*} and $2f_{*}$ are divided by ten to help bring out the sidebands.

In the enlarged panels, we see that the principal carrier frequencies $f = f_*$, $2f_*$ are flanked by two lower frequency peaks arising from the Alfvén mode of the oscillating moun-

¹Our h_0 is half that given by Eq. (22) of Bonazzola & Gourgoulhon (1996).

tain (the rightmost of which is labelled 'A'). Also, there is a peak (labelled 'S') displaced by $\Delta f \sim 0.4$ kHz from the principal carriers which arises from the sound mode; it is clearly visible for $M_{\rm a}/M_{\rm c}=0.8$ and present, albeit imperceptible without magnification, for $M_{\rm a}/M_{\rm c}=0.16$. Moreover, ϵ diminishes gradually over many $\tau_{\rm A}$ (e.g. in Figure 2, for $M_{\rm a}/M_{\rm c}=0.16$, ϵ drifts from $1.02\bar{\epsilon}$ to $0.99\bar{\epsilon}$ over $500\tau_{\rm A}$), causing the peaks at $f=f_*$, $2f_*$ to broaden. As $M_{\rm a}$ increases, this broadening increases; the frequency of the Alfvén component scales as $f_{\rm A} \propto M_{\rm a}^{-1/2}$ and its amplitude increases $\propto M_{\rm a}^{1/2}$ (see §2.2); and the frequency of the sound mode stays fixed at $f_{\rm S} \sim 0.4$ kHz (Payne & Melatos 2005). Note that these frequencies must be scaled to convert from the numerical model $(r_0/R_*=2\times 10^{-2})$ to a realistic star $(r_0/R_*=5\times 10^{-5})$; it takes proportionally longer for the signal to cross the mountain (Payne & Melatos 2005).

3.3. Stochastically driven oscillations

We now study the response of the mountain to a more complex initial perturbation. In reality, oscillations may be excited stochastically by incoming blobs of accreted matter (Wynn & King 1995) or starquakes that perturb the magnetic footpoints (Link et al. 1998). To test this, we perturb the Grad-Shafranov equilibrium ψ_{GS} with a truncated series of spatial modes such that

$$\psi = \psi_{GS} \{ 1 + \Sigma_n \delta_n \sin[m\pi(r - R_*)/(r_{\text{max}} - R_*)] \sin(m\theta) \}$$
 (8)

at t=0, with mode amplitudes scaling according to a power law $\delta_n=0.25m^{-1}$, m=2n+1, $0 \le n \le 3$, as one might expect for a noisy process. We place the outer grid boundary at $r_{\rm max}=R_*+10r_0$. Figure 4 compares the resulting spectrum to that of the free oscillations in §3.2 for $M_{\rm a}/M_{\rm c}=0.8$. The stochastic oscillations increase the overall signal strength at and away from the carrier frequencies f_* and $2f_*$. The emitted power also spreads further in frequency, with the full-width half-maximum of the principal carrier peaks measuring $\Delta f \approx 0.25$ kHz (c.f. $\Delta f \approx 0.2$ kHz in Figure 3). However, the overall shape of the spectrum remains unchanged. The Alfvén and sound peaks are partially washed out by the stochastic noise but remain perceptible upon magnification. The signal remains above the LIGO II noise curves in Figure 4; in fact, its detectability can (surprisingly) be enhanced, as we show below in §4.

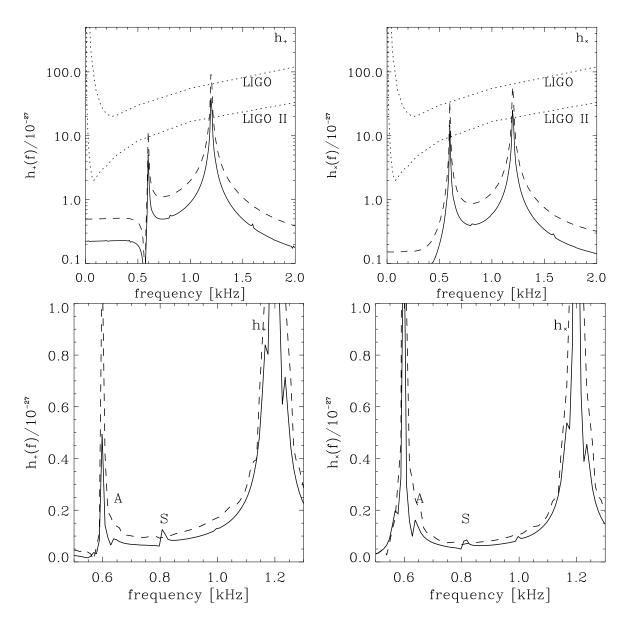


Fig. 4.— (*Top*) Fourier transforms of the wave strain polarization amplitudes $h_+(f)$ (*left*) and $h_\times(f)$ (*right*) for $M_{\rm a}/M_{\rm c}=0.8$ with stochastic (*dashed*) and natural (*solid*), oscillations. compared with the LIGO I and II noise curves $h_{3/{\rm yr}}$ (see §4) (*dotted*) corresponding to 99% confidence after 10^7 s. (*Bottom*) Zoomed in view with $h_{+,\times}(f_*)$ and $h_{+,\times}(2f_*)$ artificially reduced by 90 per cent to bring out the sidebands. 'S' and 'A' label the signal induced by sound- and Alfvén-wave wobbles respectively. All curves are for $\alpha=\pi/3$, $i=\pi/3$, $\psi_*/\psi_a=10$, and d=10 kpc.

4. Signal-to-noise ratio

In this section, we investigate how oscillations of the mountain affect the SNR of such sources, and how the SNR varies with $M_{\rm a}$. In doing so, we generalize expressions for the SNR and characteristic wave strain $h_{\rm c}$ in the literature to apply to nonaxisymmetric neutron stars oriented with arbitrary α and i.

4.1. Individual versus multiple sources

The signal received at Earth from an individual source can be written as $h(t) = F_{+}(t)h_{+}(t)+F_{\times}(t)h_{\times}(t)$, where F_{+} and F_{\times} are detector beam-pattern functions ($0 \le |F_{+,\times}| \le 1$) which depend on the sky position of the source as well as α and i (Thorne 1987). The squared SNR is then (Creighton 2003)²

$$\frac{S^2}{N^2} = 4 \int_0^\infty df \, \frac{|h(f)|^2}{S_h(f)} \,, \tag{9}$$

where $S_h(f) = |h_{3/yr}(f)|^2$ is the one-sided spectral density sensitivity function of the detector (Figures 3 and 4), corresponding to the weakest source detectable with 99 per cent confidence in 10^7 s of integration time, if the frequency and phase of the signal at the detector are known in advance (Brady et al. 1998).

A characteristic amplitude h_c and frequency f_c can also be defined in the context of periodic sources. For an individual source, where we know α , i, F_+ and F_\times in principle, the definitions take the form

$$f_{c} = \left[\int_{0}^{\infty} df \, \frac{|h(f)|^{2}}{S_{h}(f)} \right]^{-1} \, \left[\int_{0}^{\infty} df \, f \frac{|h(f)|^{2}}{S_{h}(f)} \right] \,, \tag{10}$$

and

$$h_{\rm c} = \frac{S}{N} [S_h(f_{\rm c})]^{1/2} \,.$$
 (11)

These definitions are valid not only in the special case of an individual source with $\alpha = \pi/2$ (emission at $2f_*$ only) but also more generally for arbitrary α (emission at f_* and $2f_*$). Using (4), (5), (10) and (11), and assuming for the moment that ϵ is constant (i.e. the mountain does not oscillate), we obtain

$$f_c = f_*(\chi A_1 + 2A_2)/(\chi A_1 + A_2),$$
 (12)

²This is twice the SNR defined in Eq. (29) of Thorne (1987).

$$\frac{S}{N} = h_0 [S_h(2f_*)]^{-1/2} (\chi A_1 + A_2)^{1/2} \sin \alpha$$
 (13)

with $A_1 = \cos^2 \alpha \sin^2 i (F_+ \cos i + F_\times)^2$, $A_2 = \sin^2 \alpha [F_+ (1 + \cos^2 i) + 2F_\times \cos i]^2$, $\chi = S_h (2f_*)/S_h (f_*)$, and $\eta = S_h (f_c)/S_h (f_*)$. In the frequency range $0.2 \le f \le 3$ kHz, the LIGO II noise curve is fitted well by $h_{3/\text{yr}}(f) = 10^{-26} (f/0.6\text{kHz}) \text{ Hz}^{-1/2}$ (Brady et al. 1998), implying $\chi = 4$. As an example, for $(\alpha, i) = (\pi/3, \pi/3)$, we obtain $f_c = 1.67f_*$, $h_c = 1.22h_0$ and $S/N = 2.78(f_*/0.6\text{kHz})(\epsilon/10^{-6})(d/10\text{kpc})^{-1}$. In the absence of specific knowledge of the source position, we take $F_\times = F_+ = 1/\sqrt{5}$ (for motivation, see below).

If the sky position and orientation of individual sources are unknown, it is sometimes useful to calculate the orientation- and polarization-averaged amplitude \bar{h}_c and frequency \bar{f}_c . To do this, one cannot assume $\alpha = \pi/2$, as many authors do (Thorne 1987; Bildsten 1998; Brady et al. 1998); sources in an ensemble generally emit at f_* and $2f_*$. Instead, we replace $|h(f)|^2$ by $\langle |h(f)|^2 \rangle$ in (9), (10) and (11), defining the average as $\langle Q \rangle = \int_0^1 \int_0^1 Q \, d(\cos \alpha) \, d(\cos i)$. This definition is not biased towards sources with small α ; we prefer it to the average $\langle Q \rangle_2 = \pi^{-1} \int_0^1 \int_0^\pi Q \, d\alpha \, d(\cos i)$, introduced in Eq. (87) of Jaranowski et al. (1998). Therefore, given an ensemble of neutron stars with mountains which are not oscillating, we take $\langle F_+^2 \rangle = \langle F_\times^2 \rangle = 1/5$ and $\langle F_+ F_\times \rangle = 0$ [Eq. (110) of Thorne (1987), c.f. Bonazzola & Gourgoulhon (1996); Jaranowski et al. (1998)], average over α and i to get $\langle A_1 \sin^2 \alpha \rangle = 8/75$ and $\langle A_2 \sin^2 \alpha \rangle = 128/75$, and hence arrive at $\bar{f}_c = 1.80 f_*$, $\bar{h}_c = 1.31 h_0$ and $\langle S^2/N^2 \rangle^{1/2} = 2.78 (f_*/0.6 \text{kHz}) (\epsilon/10^{-6}) (d/10 \text{kpc})^{-1}$. This ensemble-averaged SNR is similar to the non-averaged value for $(\alpha, i) = (\pi/3, \pi/3)$, a coincidence of the particular choice.

Our predicted SNR, averaged rigorously over α and i as above, is $(2/3)^{1/2}$ times smaller than it would be for $\alpha = \pi/2$, because the (real) extra power at f_* does not make up for the (artificial) extra power that comes from assuming that all sources are maximal ($\alpha = \pi/2$) emitters. Our value of \bar{h}_c is 9/10 of the value of h_c quoted widely in the literature (Thorne 1987; Bildsten 1998; Brady et al. 1998). The latter authors, among others, assume $\alpha = \pi/2$ and average over i, whereas we average over α and i to account for signals at both f_* and $2f_*$; they follow Eq. (55) of Thorne (1987), who, in the context of bursting rather than continuous-wave sources, multiplies h_c by $(2/3)^{1/2}$ to reflect a statistical preference for sources with directions and polarizations that give larger SNRs (because they can be seen out to greater distances); and they assume $f_c = 2f_*$ instead of $f_c = 9f_*/5$ as required by (10).

4.2. Oscillations versus static mountain

We now compare a star with an oscillating mountain against a star whose mountain is in equilibrium. We compute (10) and (11) directly from $\epsilon(t)$ as generated by ZEUS-3D (see §2 and 3.1), i.e. without assuming that $h_+(f)$ and $h_\times(f)$ are pure δ functions at $f = f_*$, $2f_*$.

Table 1 lists the SNR and associated characteristic quantities for three $M_{\rm a}$ values (and b=10) for both the static and oscillating mountains. The case of a particular α and i ($\alpha=i=\pi/3$) is shown along with the average over α and i (Thorne 1987; Bildsten 1998; Brady et al. 1998). We see that the oscillations increase the SNR by up to ~ 15 per cent; the peaks at $f=f_*$, $2f_*$ are the same amplitude as for a static mountain, but additional signal is contained in the sidebands. At least one peak exceeds the LIGO II noise curve in Figure 3 in each polarization.

4.3. Detectability versus $M_{\rm a}$

The SNR increases with $M_{\rm a}$, primarily because $\bar{\epsilon}$ increases. The effect of the oscillations is more complicated: although the Alfvén sidebands increase in amplitude as $M_{\rm a}$ increases, their frequency displacement from $f=f_*$ and $f=2f_*$ decreases, as discussed in §3.2, so that the extra power is confined in a narrower range of f. However, ϵ and hence the SNR plateau when $M_{\rm a}$ increases above $M_{\rm c}$ (see §3.1). The net result is that increasing $M_{\rm a}$ by a factor of 10 raises the SNR by less than a factor of two. The SNR saturates at ~ 3.5 when averaged over α and i (multiple sources), but can reach ~ 6 for a particular source whose orientation is favorable. For our parameters, an accreting neutron star typically becomes detectable with LIGO II once it has accreted $M_{\rm a} \gtrsim 0.1 M_{\rm c}$. The base of the mountain may be at a depth where the ions are crystallized, but an analysis of the crystallization properties is beyond the scope of this paper.

Table 1: Signal-to-<u>noise ratio</u>

- <u>noise ratio</u>				
f_* [kHz]	$M_{\rm a}/10^{-4}M_{\odot}$	$f_{ m c}[{ m kHz}]$	$h_{\rm c}/10^{-25}$	SNR
	Static	$\alpha = \pi/3$	$i = \pi/3$	
0.6	0.16	1.003	0.83	2.22
0.6	0.8	1.003	1.24	3.34
0.6	1.6	1.003	1.35	3.61
	Static	$\langle \ \rangle_{\alpha}$	$\langle \rangle_i$	
0.6	0.16	1.08	0.89	2.22
0.6	0.8	1.08	1.33	3.34
0.6	1.6	1.08	1.44	3.61
	Oscillating	$\alpha = \pi/3$	$i = \pi/3$	
0.6	0.16	1.008	1.40	2.63
0.6	0.8	1.003	2.15	4.02
0.6	1.6	1.004	2.27	4.25
	Oscillating	$\langle \ \rangle_{\alpha}$	$\langle angle_i$	
0.6	0.16	1.056	1.40	2.45
0.6	0.8	1.048	2.14	3.74
0.6	1.6	1.048	2.26	3.95

5. DISCUSSION

A magnetically confined mountain forms at the magnetic poles of an accreting neutron star during the process of magnetic burial. The mountain, which is generally offset from the spin axis, generates gravitational waves at f_* and $2f_*$. Sidebands in the gravitational-wave spectrum appear around f_* and $2f_*$ due to global MHD oscillations of the mountain which may be excited by stochastic variations in accretion rate (e.g. disk instability) or magnetic footpoint motions (e.g. starquake). The spectral peaks at f_* and $2f_*$ are broadened, with full-widths half-maximum $\Delta f \approx 0.2$ kHz. We find that the SNR increases as a result of these oscillations by up to 15 per cent due to additional signal from around the peaks.

Our results suggest that sources such as SAX J1808.4–3658 may be detectable by next generation long-baseline interferometers like LIGO II. Note that, for a neutron star accreting matter at the rate $\dot{M}_{\rm a} \approx 10^{-11} M_{\odot} \, {\rm yr}^{-1}$ (like SAX J1808.4–3658), it takes only 10^7 yr to reach $S/N > 3.^3$ The characteristic wave strain $h_{\rm c} \sim 4 \times 10^{-25}$ is also comparable to that invoked by Bildsten (1998) to explain the observed range of f_* in low-mass X-ray binaries. An observationally testable scaling between $h_{\rm c}$ and the magnetic dipole moment $|\mu|$ has been predicted (Melatos & Payne 2005).

The analysis in §3 and §4 applies to a biaxial star whose principal axis of inertia coincides with the magnetic axis of symmetry and is therefore inclined with respect to the angular momentum axis J in general (for $\alpha \neq 0$). Such a star precesses (Cutler & Jones 2001), a fact neglected in our analysis up to this point in order to maintain consistency with Bonazzola & Gourgoulhon (1996). The latter authors explicitly disregarded precession, arguing that most of the stellar interior is a fluid (crystalline crust $\leq 0.02M_*$), so that the precession frequency is reduced by $\sim 10^5$ relative to a rigid star (Pines & Shaham 1974). Equations (4) and (5) display this clearly. They are structurally identical to the equations in both Bonazzola & Gourgoulhon (1996) and Zimmermann & Szedenits (1979), but these papers solve different physical problems. In Zimmermann & Szedenits (1979), Ω differs from the pulsar spin frequency by the body-frame precession frequency, as expected for a precessing, rigid, Newtonian star, whereas in Bonazzola & Gourgoulhon (1996), Ω exactly equals the pulsar spin frequency, as expected for a (magnetically) distorted (but nonprecessing) fluid star. Moreover, θ (which replaces α) in Zimmermann & Szedenits (1979) is the angle between the angular momentum vector J (fixed in inertial space) and the principal axis of inertia

 $^{^3}$ On the other hand, EOS 0748–676, whose accretion rate is estimated to be at least ten times greater, at $\dot{M}_{\rm a} \gtrsim 10^{10} M_{\odot} {\rm yr}^{-1}$, has $f_* = 45$ Hz (from burst oscillations) and does not pulsate, perhaps because hydromagnetic spreading has already proceeded further ($\mu \lesssim 5 \times 10^{27} {\rm G\,cm}^{-3}$) (Villarreal & Strohmayer 2004).

 \mathbf{e}_3 , whereas α in Bonazzola & Gourgoulhon (1996) is the angle between the rotation axis $\mathbf{\Omega}$ and axis of symmetry $\boldsymbol{\mu}$ of the (magnetic) distortion. Both interpretations match on time-scales that are short compared to the free precession time-scale $\tau_{\rm p} \approx (f_* \epsilon)^{-1}$, but the quadrupole moments computed in this paper ($\epsilon \sim 10^{-7}$) and invoked by Bildsten (1998) to explain the spin frequencies of low-mass X-ray binaries ($10^{-8} \le \epsilon \le 10^{-7}$) predict $\tau_{\rm p}$ of order hours to days. The effect is therefore likely to be observable, unless internal damping proceeds rapidly. Best estimates (Jones & Andersson 2002) of the dissipation time-scale give $\approx 3.2\,\mathrm{yr}\,(Q/10^4)(0.1\mathrm{kHz}/f_*)\,(I_0/10^{44}\mathrm{g\,cm^2})\,(10^{38}\mathrm{g\,cm^2}/I_\mathrm{d})$, where I_d is the piece of the moment of inertia that "follows" \mathbf{e}_3 (not $\mathbf{\Omega}$), and $400 \lesssim Q \lesssim 10^4$ is the quality factor of the internal damping [e.g. from electrons scattering off superfluid vortices (Alpar & Sauls 1988)].⁴

 $^{^4}$ Precession has been detected in the isolated radio pulsar PSR B1828-11 (Stairs et al. 2000; Link & Epstein 2001). Ambiguous evidence also exists for long-period (\sim days) precession in the Crab (Lyne et al. 1988), Vela (Deshpande & McCulloch 1996), and PSR B1642-03 (Shabanova et al. 2001). Of greater relevance here, it may be that Her X-1 precesses (e.g. Shakura et al. 1998). This object is an accreting neutron star whose precession may be continuously driven.

Table 2: Precession scenarios and associated gravitational wave signals

	sepsion securities and appointed Stavitational wave signals				
	biaxial, $\mathbf{e}_3 \ \Omega$	triaxial, $\mathbf{e}_3 \ \Omega$	$\mathbf{e}_3 \nparallel \mathbf{\Omega}$		
$\mathbf{e}_3 \parallel \boldsymbol{\mu}$	zero GW	GW at $2f_*$	GW near f_* and $2f_*$		
	no precession	no precession	precession		
	no pulses	no pulses	pulses		
$e_3 \not\mid \mu$	zero GW	GW at $2f_*$	GW near f_* and $2f_*$		
	no precession	no precession	precession		
	pulses	pulses	pulses		

Note. — Here, \mathbf{e}_3 is the principal axis of inertia, $\boldsymbol{\mu}$ is the axis of the magnetic dipole, $\boldsymbol{\Omega}$ is the spin axis, and f_* is the spin frequency. Entries containing f_* and/or $2f_*$ indicate gravitational wave emission at (or near, in the case of precession) those frequencies; entries labelled 'zero GW' indicate no gravitational wave emission. We also specify whether or not each scenario admits X-ray pulsations.

Some possible precession scenarios are summarized in Table 2. If we attribute persistent X-ray pulsations to magnetic funnelling onto a polar hot spot, or to a magnetically anisotropic atmospheric opacity, then the angle between μ and Ω must be large, leading to precession with a large wobble angle, which would presumably be damped on short timescales unless it is driven (cf. Chandler wobble). Such a pulsar emits gravitational waves at a frequency near f_* (offset by the body-frame precession frequency) and $2f_*$. However, the relative orientations of μ , Ω , and \mathbf{e}_3 are determined when the crust of the newly born neutron star crystallizes after birth and subsequently by accretion torques. This is discussed in detail by Melatos (2000). If viscous dissipation in the fluid star forces Ω to align with μ before crystallization, and if the symmetry axis of the crust when it crystallizes is along Ω , then \mathbf{e}_3 (of the crystalline crust plus the subsequently accreted mountain), μ , and Ω are all parallel and there is no precession (nor, indeed, pulsation). But if the crust crystallizes before Ω has time to align with μ , then \mathbf{e}_3 and Ω are not necessarily aligned (depending on the relative size of the crystalline and pre-accretion magnetic deformation) and the star does precess. Moreover, this conclusion does not change when a mountain is subsequently accreted along μ ; the new \mathbf{e}_3 (nearly, but not exactly, parallel to μ) is still misaligned with Ω in general. Gravitational waves are emitted at f_* and $2f_*$. Of course, internal dissipation after crystallization (and, indeed, during accretion) may force Ω to align with \mathbf{e}_3 (cf. Earth). 5,6 If this occurs, the precession stops and the gravitational wave signal at f_* disappears. The smaller signal at $2f_*$ persists if the star is triaxial (almost certainly true for any realistic magnetic mountain, even though we do not calculate the triaxiality explicitly in this paper) but disappears if the star is biaxial (which is unlikely). To compute the polarization waveforms with precession included, one may employ the small-wobble-angle expansion for a nearly spherical star derived by Zimmermann (1980) and extended to quadratic order by Van Den Broeck (2005). This calculation lies outside the scope of this paper but constitutes important future work.

Recent coherent, multi-interferometer searches for continuous gravitational waves from nonaxisymmetric pulsars appear to have focused on the signal at $2f_*$, to the exclusion of the signal at f_* . Examples include the S1 science run of the LIGO and GEO 600 detectors, which was used to place an upper limit $\epsilon \leq 2.9 \times 10^{-4}$ on the ellipticity of the radio millisecond pulsar J1939+2134 (The LIGO Scientific Collaboration: B. Abbott et al. 2004b), and the S2 science run of the three LIGO I detectors (two 4-km arms and one 2-km arm), which was used to place upper limits on ϵ for 28 isolated pulsars with $f_* > 25$ Hz (The LIGO

⁵Accreting millisecond pulsars like SAX J1808.4–3658 do not show evidence of precession in their pulse shapes, but it is not clear how stringent the limits are (Galloway, private communication).

⁶We do not consider the magnetospheric accretion torque here (Lai 1999).

Scientific Collaboration: B. Abbott et al. 2004a). Our results indicate that these (time-and frequency-domain) search strategies must be revised to include the signal at f_* (if the mountain is static) and even to collect signal within a bandwidth Δf centered at f_* and $2f_*$ (if the mountain oscillates). This remains true under several of the evolutionary scenarios outlined above when precession is included, depending on the (unknown) competitive balance between driving and damping.

The analysis in this paper disregards the fact that LIGO II will be tunable. It is important to redo the SNR calculations with realistic tunable noise curves, to investigate whether the likelihood of detection is maximized by observing near f_* or $2f_*$. We also do not consider several physical processes that affect magnetic burial, such as sinking of accreted material, Ohmic dissipation, or Hall currents; their importance is estimated roughly by Melatos & Payne (2005). Finally, Doppler shifts due to the Earth's orbit and rotation (e.g. Bonazzola & Gourgoulhon 1996) are neglected, as are slow secular drifts in sensitivity during a coherent integration.

This research was supported by an Australian Postgraduate Award.

REFERENCES

Abramowitz, M. & Stegun, I. A. 1972, Handbook of Mathematical Functions (Handbook of Mathematical Functions, New York: Dover, 1972)

Alpar, M. A. & Sauls, J. A. 1988, ApJ, 327, 723

Bildsten, L. 1998, ApJ, 501, L89

Bonazzola, S. & Gourgoulhon, E. 1996, A&A, 312, 675

Brady, P. R., Creighton, T., Cutler, C., & Schutz, B. F. 1998, Phys. Rev. D, 57, 2101

Chakrabarty, D., Morgan, E. H., Muno, M. P., Galloway, D. K., Wijnands, R., van der Klis, M., & Markwardt, C. B. 2003, Nat, 424, 42

Cook, G. B., Shapiro, S. L., & Teukolsky, S. A. 1994, ApJ, 424, 823

Creighton, T. 2003, Classical and Quantum Gravity, 20, 853

Cutler, C. 2002, Phys. Rev. D, 66, 084025

Cutler, C. & Jones, D. I. 2001, Phys. Rev. D, 63, 024002

Deshpande, A. A. & McCulloch, P. M. 1996, in ASP Conf. Ser. 105: IAU Colloq. 160: Pulsars: Problems and Progress, 101

Jaranowski, P., Królak, A., & Schutz, B. F. 1998, Phys. Rev. D, 58, 063001

Jones, D. I. & Andersson, N. 2002, MNRAS, 331, 203

Katz, J. I. 1989, MNRAS, 239, 751

Lai, D. 1999, ApJ, 524, 1030

Link, B. & Epstein, R. I. 2001, ApJ, 556, 392

Link, B., Franco, L. M., & Epstein, R. I. 1998, ApJ, 508, 838

Lyne, A. G., Pritchard, R. S., & Smith, F. G. 1988, MNRAS, 233, 667

Melatos, A. 2000, MNRAS, 313, 217

Melatos, A. & Payne, D. J. B. 2005, ApJ, 623, 1044

Melatos, A. & Phinney, E. S. 2001, PASA, 18, 421

Mouschovias, T. 1974, ApJ, 192, 37

Payne, D. J. B. & Melatos, A. 2004, MNRAS, 351, 569

—. 2005, MNRAS, submitted

Pines, D. & Shaham, J. 1974, Comments on Astrophysics and Space Physics, 6, 37

Shabanova, T. V., Lyne, A. G., & Urama, J. O. 2001, ApJ, 552, 321

Shakura, N. I., Postnov, K. A., & Prokhorov, M. E. 1998, aa, 331, L37

Stairs, I. H., Lyne, A. G., & Shemar, S. L. 2000, Nat, 406, 484

Stone, J. M. & Norman, M. L. 1992, ApJS, 80, 753

The LIGO Scientific Collaboration: B. Abbott, Kramer, M., & Lyne, A. G. 2004a, ArXiv General Relativity and Quantum Cosmology e-prints

—. 2004b, Phys. Rev. D, 69, 082004

Thorne, K. S. 1987, Gravitational radiation, in Three Hundred Years of Gravitation, edited by W. W. Hawking and W. Israel (Cambridge, MA: Cambridge University Press, 1987), 330–458

Ushomirsky, G., Cutler, C., & Bildsten, L. 2000, MNRAS, 319, 902

Van Den Broeck, C. 2005, Classical and Quantum Gravity, 22, 1825

Villarreal, A. R. & Strohmayer, T. E. 2004, ApJ, 614, L121

Wijnands, R., van der Klis, M., Homan, J., Chakrabarty, D., Markwardt, C. B., & Morgan, E. H. 2003, Nat, 424, 44

Wynn, G. A. & King, A. R. 1995, MNRAS, 275, 9

Zimmermann, M. 1980, Phys. Rev. D, 21, 891

Zimmermann, M. & Szedenits, E. 1979, Phys. Rev. D, 20, 351

This preprint was prepared with the AAS IATEX macros v5.2.