THE BINARY NUCLEUS IN VCC 128: A CANDIDATE SUPERMASSIVE BLACK HOLE IN A DWARF ELLIPTICAL GALAXY

Victor P. Debattista, ^{1,2} Ignacio Ferreras, ³ Anna Pasquali, ⁴ Anil Seth, ^{1,5} Sven De Rijcke, ⁶ and Lorenzo Morelli⁷

Unfinished draft August 18, 2018

ABSTRACT

Hubble Space Telescope (HST) Wide Field Planetary Camera 2 (WFPC2) images of the Virgo Cluster dwarf elliptical galaxy VCC 128 reveal an apparently double nucleus. The two components, which are separated by ~ 32 pc in projection, have the same magnitude and color. We present a spectrum of this double nucleus and show that it is inconsistent with one or both components being emission-line background objects or foreground stars. The most likely interpretation is that, as suggested by Lauer et al. (1996) for the double nucleus in NGC 4486B, we are seeing a nuclear disk surrounding a supermassive black hole. This is only the second time an early-type dwarf (dE/dSph) galaxy has been suggested to host a SMBH.

Subject headings: galaxies: dwarf — galaxies: individual (VCC 128) — galaxies: nuclei — galaxies: photometry — galaxies: stellar content

1. INTRODUCTION

The centers of galaxies often host supermassive black holes (SMBHs) with masses M_• ranging from $\sim 10^6$ to $\sim 10^9$ M_{\odot} (Kormendy & Richstone 1995). SMBH masses exhibit a variety of scaling relations including the $M_{\bullet} - \sigma$ relation (Gebhardt et al. 2000; Ferrarese & Merritt 2000) and an $M_{\bullet} - M_{DM}$ relation, where M_{DM} is the mass of the host dark halo (Ferrarese 2002; Baes et al. 2003). These correlations are evidence for a coupling between the formation of SMBHs and galaxies. One key to unraveling this coupling is to identify the seeds of SMBHs in dwarf galaxies. Groundbased stellar kinematic data of dwarf elliptical galaxies (dEs) (Geha et al. 2002) rule out $M_{\bullet} \gtrsim 10^7 M_{\odot}$. In the M31 globular cluster G1, thought to be the stripped nucleus of an accreted dE, Gebhardt et al. (2002) report finding an intermediate mass black hole (IMBH) with $M_{\bullet} \sim 10^4 M_{\odot}$, consistent with the extrapolation of the $M_{\bullet} - \sigma$ relation. Nuclear activity in low-luminosity dwarf galaxies has turned up a number of IMBHs with estimated masses from 10^4 to 10^6 M_{\odot} (Filippenko & Ho 2003; Barth et al. 2004; Greene & Ho 2004). There is instead no evidence of a SMBH in either M33 (Merritt et al. 2001; Gebhardt et al. 2001) or NGC 205 (Valluri et al. 2005). The paucity of SMBHs in dwarf galaxies led Ferrarese (2002) to suggest that low mass galaxies are inefficient at forming SMBHs. Côté et al. (2006), Ferrarese et al. (2006) and Wehner & Harris (2006) find instead a continuity in scal-

¹ Astronomy Department, University of Washington, Box

ing relations, with M_{\bullet} replaced by M_{CMO} , the mass of a central massive object, which is either a SMBH or a compact nucleus.

HST does not permit many dynamical M_• measurements below $\sim 10^6 \text{ M}_{\odot}$. An alternative approach to finding SMBHs in low surface brightness dwarf galaxies is a morphological one. In a few galaxies, HST has found double nuclei; the clearest examples are in M31 and in NGC 4486B (Lauer et al. 1993, 1996, 2005). The two nuclei in M31, dubbed P1 and P2, are separated by 0".49 or 3.6 pc and have unequal surface brightness, with P2 having the lower surface brightness but sitting very close to the global photocenter. In contrast, in NGC 4486B the two nuclei are equal in magnitude, color and displacement from the photocenter, with a total separation of 12 pc. The generally accepted model of the nucleus in M31 identifies P2 as the center of the galaxy surrounding its SMBH and P1 as the bright off-center apoapsis of an eccentric Keplerian disk (Tremaine 1995). Selfconsistent models and simulations of such nuclei can be constructed (Salow & Statler 2001; Jacobs & Sellwood 2001; Sambhus & Sridhar 2002). Lauer et al. (1996) proposed a similar model for the double nucleus in NGC 4486B with the difference that the SMBH is located on the global photocenter between the two peaks. They suggested that binary nuclei are morphological indicators of

Here we present another example of a galaxy with a double nucleus, the Virgo Cluster dE VCC 128. Its nucleus is very similar to that of NGC 4486B. Section 2 presents the archival HST data, Section 3 presents new spectra and their modeling and in Section 4 we propose that the double nucleus is best explained by a disk surrounding a SMBH at the center of VCC 128 and explore its likely position in the $M_{\bullet} - \sigma$ plane.

2. ANALYSIS OF HST ARCHIVAL IMAGES

Using the HST archive, we explored the nuclear morphologies of the sample of dEs imaged in the WFPC2 snapshot surveys Prop-ID GO-8600 and GO-6352 (PI Ferguson). These surveys imaged 50 galaxies, which were analysed by Lotz et al. (2004) to show that typical dE

^{351580,} Seattle WA 98195, USA debattis@astro.washington.edu ² Brooks Prize Fellow

³ Physics Department, King's College London, Strand, London, WC2R 2LS, UK ferreras@star.ucl.ac.uk

Max-Planck-Institut für Astronomie, Koenigstuhl 17, D-69117

Heidelberg, Germany pasquali@mpia-hd.mpg.de

⁵ Currently a CfA Postdoctoral Fellow, 60 Garden St., Cambridge, MA 02138 aseth@cfa.harvard.edu

Sterrenkundig Observatorium, Universiteit Gent, Krijgslaan

^{281,} S9, B-9000 Gent, Belgium Sven.DeRijcke@UGent.be

7 Departamento de Astronomia y Astrofisica, Pontificia Universidad Catolica de Chile, Casilla 306, Santiago 22, Chile lmorelli@astro.puc.cl

2 Debattista et al.

stellar envelopes are 0.1-0.2 mag. redder in V-I than their nuclei. In most of the galaxies we either found no nucleus or a single nucleus. VCC 1107, FCC 208 and VCC 128 contained what appeared to be double nuclei; of these the two nuclei in VCC 128 are the closest, and are most similar in magnitudes making this galaxy a prime candidate for spectroscopic follow-up.

VCC 128 (UGCA 275) is a dE galaxy of $m_B = 15.6$ $(M_B = -15.5)$ in the outskirts of the Virgo Cluster. VCC 128 was imaged for 460 seconds in the F555W (Vband) filter and 300 seconds in the F814W (I-band) filter. Its two nuclei are separated by 4 pixels of WF3 (see Figure 1), i.e. ~ 0.4 or 32 pc (assuming a Virgo Cluster distance of 16.5 Mpc; Tonry et al. 2001; Jerjen et al. 2004). We label the component to the south-west as P1 and the one to the north-east as P2. These are equally bright, with apparent magnitudes $\simeq 22.56 \pm 0.05$ $(M_V = -8.5 \text{ in P1}) \text{ and } \simeq 22.72 \pm 0.06 \text{ (P2)} \text{ in the F555W}$ filter and $V - I = 0.9 \pm 0.07$ (P1) and 1.15 ± 0.07 (P2). The S/N = 4.3 - 5.0 in V and 6.2 - 6.6 in I for the two nuclei measured with an aperture of radius 2 pixels. The V-I color map (Figure 1) shows that the double nucleus is not caused by patchy obscuration. Each nucleus is resolved, with FWHM (from a Gaussian fit) of 3.1 and 3.9 pixels in the I-band, whereas the filter point spread function FWHM is 1.3 pixels.

The surface brightness profile of VCC 128 is quite flat and ellipse fitting in IRAF is unstable. Using GAL-FIT (Peng et al. 2002) we fitted the surface brightness by a Sérsic model, after masking out stars and the nuclei. We obtained a Sérsic index n=0.35 and a half light radius $R_{eff}=9^{\prime\prime}$ for F814W and n=0.55 and $R_{eff}=14^{\prime\prime}.5$ for F555W. The circum-nuclear region (measured within 1" of the nuclei) has a surface brightness $\mu_V = 21.37 \pm 0.07$ and color $\mu_V - \mu_I \simeq 1.0 \pm 0.1$. The average surface brightness within R_{eff} (averaged between V and I-bands) is $\mu_V = 23.95 \pm 0.02 \text{ mag/arcsec}^2$ and $\mu_I = 22.94 \pm 0.02 \text{ mag/arcsec}^2$. The midpoint between the centroids of the two nuclei (measured within an aperture of 2 pixels) is offset by ~ 0.98 (~ 60 pc) from the photocenter of the galaxy as fitted by GALFIT but with these shallow images we cannot determine whether the photocenter varies with radius as in other offset nuclei (De Rijcke & Debattista 2004). Possibly because of this offset, Lotz et al. (2004) classified VCC 128 as nonnucleated.

3. SPECTRAL ENERGY DISTRIBUTION

3.1. Observations and Reductions

We obtained long-slit spectra through the nucleus of VCC 128 at the Apache Point Observatory (APO) 3.5-m telescope using the Double Imaging Spectrograph with 0".4 pixels. We used the low resolution blue grating with a resolution 2.4 Å/pixel over the wavelength range $3660 \le \lambda \le 5600$ Å. The data were obtained during two runs. In the first run on March 8, 2005 we obtained a total of 5.3 hours of data using a 1".5 slit. Seeing conditions varied significantly over the night, ranging from 0".8 to > 2" and we had difficulty pointing at the nucleus during some of the exposures. Unsurprisingly, the double nucleus can be detected only in 2 one-hour exposures from this run. Therefore we also obtained data during a second run on April 21, 2006 under sub-arcsecond seeing. During this

run we used the 0".9 slit to obtain 2 one-hour spectra.

The spectra were reduced with IRAF using standard tasks. Flux calibration, using the standard stars BD182647 for the first run, and BD262606, Feige 98 and HR 4554 for the second run, achieved a 7% uncertainty at wavelengths bluer than 4000 Å, increasing to 10% at 5500 A. Data from the two runs were combined by smoothing the 2006 data to match the FWHM of the 2005 run (6Å, or 454 km s^{-1} at the CaII lines). The spectrum of the nucleus (spatially unresolved from the ground) is typically 6 pixels wide along the cross-dispersed axis, and that of the galaxy 51 pixels. We extracted the spectrum of the nucleus from the 4 exposures, integrated over the 6 central pixels. The galaxy's spectrum was extracted below and above the nucleus for a total extension of 45 pixels along the spatial direction. To remove the galaxy contamination in the spectrum of the nucleus, we subtracted the scaled galaxy spectrum from it. The individual spectra of the nucleus and the galaxy were then averaged to increase their S/N ratio, which turned out to be ~ 2 and ~ 8 per pixel respectively. The spectra of the galaxy and of the nucleus are shown in Figure 2. At the nucleus, $\sim 12\%$ of the light comes from the nuclei, the rest being due to the galaxy.

3.2. Spectral analysis

The absence of emission lines in the nuclear spectrum rules out, at high confidence, that either P1 or P2 is a background emission line object. A foreground star can be ruled out on several counts. The nuclei are both resolved by HST and standard models of the Milky Way (Bahcall & Soneira 1980) predict only 0.22 stars of this magnitude to fall within $2R_{eff,V}=29''$ in this part of the sky. We also used our spectra to measure the velocities of the galaxy and of the nuclei from the centroid of a Gaussian fit to the CaII H and K lines. For the galaxy we obtained $V=1331\pm184\,\mathrm{km\,s^{-1}}$ and for the nuclei $1179 \pm 185 \,\mathrm{km}\,\mathrm{s}^{-1}$ (heliocentric). As these lines have very low S/N, we also measured velocities by modeling the entire spectral energy distribution (SED) assuming various stellar templates from the Pickles (1998) library. We considered templates of solar metallicity, although fits to non-solar metallicities will not change the outcome of the analysis. Figure 3 shows the reduced χ^2 for 704 degrees of freedom of a comparison in the spectral range $3880 \le \lambda \le 5000 \text{Å}$, which includes the 4000 Å break, the G-band step, Balmer features and metallic absorption lines. Wavelengths outside this range have very low S/N. Galactic reddening was applied using the prescription $(R = A_V/E(B-V) = 3.1)$ of Fitzpatrick (1999) for a color excess of E(B-V) = 0.015 (Schlegel et al. 1998). The dots in Figure 3 span the temperature range from O5 (right) to M6 for dwarfs (black lines) and from O8 to M9 for giants (gray line). The $\tilde{\chi}^2$ is shown as a function of distance, which is computed by comparing the apparent and absolute magnitudes corresponding to each star. Overall, the best fitting foreground star would be a G8V dwarf at 25 kpc ($\tilde{\chi}^2=1.23$) with $V=1190^{+289}_{-190}~{\rm km\,s^{-1}}$. All fits with $\tilde{\chi}^2 < 2$ require $v > 500 \,\mathrm{km \, s^{-1}}$, which is improbable for stars in the Milky Way halo. Hence, neither source at the center of VCC 128 can be a foreground star but in good agreement with Virgo Cluster membership, leading us to conclude that this is the nucleus of VCC 128.




FIG. 1.— The WFPC2 F814W image of VCC 128 (left panel, $32'' \times 37''$). In the center top panel we zoom into the central $2''.5 \times 1''.5$, showing that the nucleus is resolved into two components. P1 is the nucleus to the south-west (left) and P2 the one to the north-east (right). The nuclei are located at RA $12^h14^m59^s.71$ Dec $09^\circ33'55''.57$ (P1) and RA $12^h14^m59^s.73$ Dec $09^\circ33'55''.82$ (P2) in J2000.0 coordinates. The center bottom panel shows the same zoom into the V-I color map, where (V-I) ranges between 1 and 2 mag, reaching ~ 1.0 in the double nucleus. The top right panel shows the light profile of a slit 5 pixels across along the major-axis of the nucleus. The shaded region indicates $\pm 1\sigma$ error. The bottom right panel shows the color profile for the same slit.

To estimate the mass of the nucleus, we compared the SEDs of both the galaxy and the nucleus with the population synthesis models of Bruzual & Charlot (2003). We generated a 64×64 grid of τ -models, i.e. composite stellar populations according to an exponentially decaving star formation rate that are then modeled at the resolution and pixel sampling of the observations, and compared via a maximum likelihood analysis. The formation epoch was fixed at $z_F = 3$. The two parameters explored in the grid are the exponential star formation timescale $(-1 < \log(\tau/\text{Gyr}) < 1)$ and the metallicity $(-2 < \log(Z/Z_{\odot}) < +0.3)$. Figure 2 shows the 1, 2 and 3σ (thick lines) confidence levels for the analysis of the galaxy (left) and of the nucleus (right). The plots overlay contours of stellar mass corresponding to the observed apparent magnitude assuming a Chabrier (2003) initial mass function (IMF), and using the total apparent magnitude of the galaxy ($m_B = 15.6$ Binggeli et al. 1985) and for the double nucleus combined. Our results for the ages and metallicities are independent of the assumed IMF but the masses are more sensitive to this change. The nucleus is consistent with having a relatively metal rich stellar population older than 8 Gyr. With the assumed IMF, the best-fit combined nuclear stellar mass is $\sim 10^6 {\rm M}_{\odot}$. The galaxy spectrum gives – within error bars – a similar value for the age and metallicity.

In order to assess the effect of dust on the SED analysis, we ran a few sets of grids for various values of E(B-V). The best fits obtained for these realizations gave consistently higher values of χ^2 , so that a color excess above E(B-V) > 0.1 mag. is ruled out at the 3σ level.

4. DISCUSSION AND CONCLUSIONS

Since the nucleus is old, the present configuration could not have resulted from recent gas infall. It is unlikely, though not impossible, that the two nuclei are both globular clusters 32 pc apart in the last stages of merging because of the short lifetime of such a configuration (~ 5 Myr using the standard Chandrasekhar (1943) formula with $\ln \Lambda = 4$ and $v_c = 20 \, \mathrm{km \, s^{-1}}$). Two well-separated

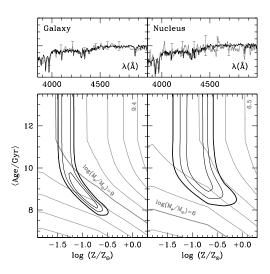


FIG. 2.— Top: the observed (smoothed) SEDs. The two panels compare the SED of the galaxy (left) and the nucleus (right) (gray line), with the best fitting model SED (black lines). The feature at ~ 4800 Å in the observed spectra is due to an artifact of the flux calibration due to a 'bump' in the grating response, while that at ~ 4600 Å in the nuclear spectrum is a remnant of the background subtraction. Bottom: the corresponding mean properties of the best-fitting stellar populations. Confidence levels (black lines) are given at the 1, 2 and 3σ (thick lines) levels. Contours of stellar mass are shown in both cases (gray lines). For the nucleus, the mass shown is for the two components combined.

globular clusters projected so close to each other, so close to the center of the galaxy, and so similar in their properties is even more unlikely. The double nucleus in VCC 128 is similar in many ways to that in NGC 4486B. As in NGC 4486B, a nuclear disk surrounding a SMBH provides the best explanation: this would be a stable, long-lived configuration, and would account for the similar colors and magnitudes of the two components and for their location near the center of the galaxy.

If the double nucleus is a disk orbiting a SMBH, we can estimate a lower limit to M_{\bullet} by assuming that it is

4 Debattista et al.

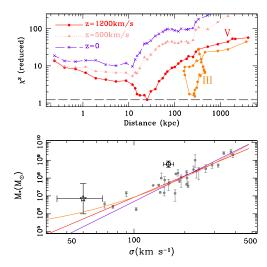


FIG. 3.— Top: Analysis of the nuclear spectrum assuming it is a star. The black lines compare the observed SED with a range of dwarf stars (O-M). The gray line corresponds to a range of giant stars. We use V=22.6 to derive distances. The dashed and dotted lines correspond to an assumed velocity =0 and $500~{\rm km\,s^{-1}}$, respectively, whereas the solid lines are computed for the best estimate $-v=1190^{+289}_{-190}~{\rm km\,s^{-1}}$ at 95% confidence level – computed by cross-correlating the observed SED with the stellar template that gives the best fit (G8V, $M_V=+5.6$). The best fit for a giant is a G5III ($M_V=+0.4$) with $\tilde{\chi}^2=1.52$. Bottom: The estimated location of VCC 128 (star) on the ${\rm M}_{\bullet}-\sigma$ plane. The solid circles are the compilation of Tremaine et al. (2002), with the solid line showing their best fit relation. The dashed and dotted lines show the relation as derived by Merritt & Ferrarese (2001) and Wyithe (2006), respectively. The open circle shows NGC 4486B from Kormendy & Gebhardt (2001) and Kormendy (priv. comm.).

larger than the nuclear disk mass, $M_d = 10^6 M_{\odot}$. Alternatively we can use the ratio of M_d , to M_{\bullet} in M31 ($M_d/M_{\bullet} = 0.16$ Tremaine 1995) and in NGC 4486B ($M_d/M_{\bullet} = 0.019$ Kormendy et al. 1997; Lauer et al. 1996) to estimate $M_{\bullet} \sim 6 \times 10^6 - 5 \times 10^7$ M_{\odot} in VCC 128. We estimate a velocity dispersion, σ , for VCC 128 from the Faber-Jackson relation of dE's (de Rijcke et al.

2005). We obtain $\sigma \sim 35-65\,\mathrm{km\,s^{-1}}$. Thus within large uncertainties the postulated SMBH in VCC 128 could satisfy the $\mathrm{M}_{\bullet}-\sigma$ relation, as we show in Figure 3.

Ferrarese (2002) proposed that galaxies with a dark matter virial velocity $v_{vir} \lesssim 200 \text{ km s}^{-1}$ would not be able to form SMBH's. Using her scaling relations between σ and v_{vir} , we find that $v_{vir} \lesssim 65 \text{ km s}^{-1}$ assuming the σ estimated above. It is unlikely that there is enough scatter in the scaling relations as to accommodate $v_{vir} \simeq 200 \text{ km s}^{-1}$ in VCC 128. Thus its SMBH probably violates the proposed limit unless VCC 128 has been heavily stripped in the cluster environment. Curiously however, VCC 128 would still satisfy the relation between M_{CMO} and B-band magnitude M_B (Wehner & Harris 2006; Ferrarese et al. 2006).

We have shown that the nucleus of VCC 128 is double, with the two components of equal magnitude and color. We proposed that this can be explained by the presence of a disk surrounding a SMBH. Simple estimates of its mass all put it in the regime $M_{\bullet} \sim 10^6~M_{\odot}$ or larger. If VCC 128 is on the fundamental plane, then these estimates put the SMBH at, or above, the $M_{\bullet}-\sigma$ relation. However the halo virial velocity would be smaller than the proposed limit for galaxies to be able to form SMBHs. Amongst the dwarf elliptical/spheroidal population of galaxies, this is only the second example of a system with evidence for a SMBH (Maccarone et al. 2005). Given the very interesting nature of this object, we suggest that further high-resolution imaging and spectroscopy of VCC128 would be well worthwhile.

VPD is supported by a Brooks Prize Fellowship at the University of Washington and receives partial support from NSF ITR grant PHY-0205413. SDR acknowledges Postdoctoral Fellowship support from the Fund for Scientific Research–Flanders, Belgium (FWO). VPD thanks the MPIA Heidelberg for hospitality during part of this project. We thank the anonymous referee for comments that helped to significantly improve this paper.

REFERENCES

Baes, M., Buyle, P., Hau, G. K. T., & Dejonghe, H. 2003, MNRAS, Bahcall, J. N., & Soneira, R. M. 1980, ApJS, 44, 73 Barth, A. J., Ho, L. C., Rutledge, R. E., & Sargent, W. L. W. 2004, ApJ, 607, 90 Binggeli, B., Sandage, A., & Tammann, G. A. 1985, AJ, 90, 1681 Bruzual, G., & Charlot, S. 2003, MNRAS, 344, 1000 Chabrier, G. 2003, PASP, 115, 763 Chandrasekhar, S. 1943, ApJ, 97, 255 Côté, P., et al. 2006, ApJS, 165, 57 De Rijcke, S., & Debattista, V. P. 2004, ApJ, 603, L25 de Rijcke, S., Michielsen, D., Dejonghe, H., Zeilinger, W. W., & Hau, G. K. T. 2005, A&A, 438, 491 Ferrarese, L. 2002, ApJ, 578, 90 Ferrarese, L., et al. 2006, ApJ, 644, L21 Ferrarese, L., & Merritt, D. 2000, ApJ, 539, L9 Filippenko, A. V., & Ho, L. C. 2003, ApJ, 588, L13 Fitzpatrick, E. L. 1999, PASP, 111, 63 Gebhardt, K., et al. 2000, ApJ, 539, L13 Gebhardt, K., et al. 2001, AJ, 122, 2469 Gebhardt, K., Rich, R. M., & Ho, L. C. 2002, ApJ, 578, L41 Geha, M., Guhathakurta, P., & van der Marel, R. P. 2002, AJ, 124,

Greene, J. E., & Ho, L. C. 2004, ApJ, 610, 722

Jacobs, V., & Sellwood, J. A. 2001, ApJ, 555, L25

Jerjen, H., Binggeli, B., & Barazza, F. D. 2004, AJ, 127, 771 Kormendy, J., et al. 1997, ApJ, 482, L139 Kormendy, J., & Gebhardt, K. 2001, in AIP Conf. Proc. 586: 20th Texas Symposium on relativistic astrophysics, ed. J. C. Wheeler & H. Martel, 363 Kormendy, J., & Richstone, D. 1995, ARA&A, 33, 581 Lauer, T. R., et al. 2005, AJ, 129, 2138 Lauer, T. R., et al. 1993, AJ, 106, 1436 Lauer, T. R., et al. 1996, ApJ, 471, L79 Lotz, J. M., Miller, B. W., & Ferguson, H. C. 2004, ApJ, 613, 262 Maccarone, T. J., Fender, R. P., & Tzioumis, A. K. 2005, MNRAS, Merritt, D., & Ferrarese, L. 2001, ApJ, 547, 140 Merritt, D., Ferrarese, L., & Joseph, C. L. 2001, Science, 293, 1116 Peng, C. Y., Ho, L. C., Impey, C. D., & Rix, H.-W. 2002, AJ, 124, Pickles, A. J. 1998, PASP, 110, 863 Salow, R. M., & Statler, T. S. 2001, ApJ, 551, L49 Sambhus, N., & Sridhar, S. 2002, A&A, 388, 766 Schlegel, D. J., Finkbeiner, D. P., & Davis, M. 1998, ApJ, 500, 525 Tonry, J. L., Dressler, A., Blakeslee, J. P., Ajhar, E. A., Fletcher, A. B., Luppino, G. A., Metzger, M. R., & Moore, C. B. 2001, ApJ, 546, 681 Tremaine, S. 1995, AJ, 110, 628 Tremaine, S., et al. 2002, ApJ, 574, 740

Valluri, M., Ferrarese, L., Merritt, D., & Joseph, C. L. 2005, ApJ, Wyithe, J. S. B. 2006, MNRAS, 365, 1082 628, 137

Wehner, E. H., & Harris, W. E. 2006, ApJ, 644, L17