Dynamics of condensation in zero-range processes

C. Godrèche[†]

† Service de Physique de l'État Condensé, CEA Saclay, 91191 Gif-sur-Yvette cedex, France

Abstract. The dynamics of a class of zero-range processes exhibiting a condensation transition in the stationary state is studied. The system evolves in time starting from a random disordered initial condition. The analytical study of the large-time behaviour of the system in its mean-field geometry provides a guide for the numerical study of the one-dimensional version of the model. Most qualitative features of the mean-field case are still present in the one-dimensional system, both in the condensed phase and at criticality. In particular the scaling analysis, valid for the mean-field system at large time and for large values of the site occupancy, still holds in one dimension. For the latter the dynamical exponent z characteristic of the growth of the condensate is changed from its mean-field value 2 to 3. At criticality, the dynamical exponent z_c characteristic of the growth of critical fluctuations is changed from 2 to 4. In presence of a bias, $z = z_c = 2$, as in the mean-field case.

PACS numbers: 02.50.Ey, 05.40.-a, 64.60.-i, 64.75.+g

Submitted to: J. Phys. A: Math. Gen.

1. Introduction

In a recent work, Kafri et al. [1] gave a criterion for the existence of phase separation in driven one-dimensional systems. Discussions on this theme have been the subject of a long series of investigations [2, 3, 4, 5, 6, 7, 8, 9, 10, 11, 12]. The criterion relies on a mapping, in the stationary state, of the system onto a zero-range process.

For example, consider a two-species model, where each site of a one-dimensional ring is either occupied by a (+) particle, or by a (-) particle, or is vacant (0). Positive particles are driven to the right, negative particles to the left, and they exchange positions when meeting. Define domains as uninterrupted sequences of (+) or (-) particles. Then identify the zeros with boxes, the particles with balls, and a domain with the content of the box attached to the zero to its left, say. Then the system of (\pm) particles can be viewed as a system of balls in boxes, where the rate at which a ball

leaves a box is given by the current out of a domain. This process is known as a zerorange process (ZRP) [13, 14], more precisely defined below. Note that such a mapping of the particle system to the corresponding ZRP gives a coarse-grained description of the former, because the spatial structure inside domains is lost.

Once the hopping rate d_k out of a box containing k balls is known, the analysis of the stationary state of the ZRP is straightforward. Depending on the behaviour of d_k at large k, it is easy to show that there is, or there is not, a condensation transition, where a macroscopic fraction of balls is contained in one box, the condensate. This corresponds in the original particle system to a condensed phase where a single domain contains a macroscopic fraction of the particles.

This is, in essence, the analysis given in [1]. Examples of particle systems with two species satisfying the criterion for the existence of phase separation have been subsequently given in [15].

These considerations concern the stationary state. We are thus naturally lead to address the question of the dynamics, both for the underlying original microscopic particle models, and for their coarse-grained counterpart, the ZRP.

For the latter, the agenda is clear. The question is to determine the temporal evolution of the system starting from a random initial condition, once given the hopping rate out of a box. The present paper is devoted to the study of the dynamics of a class of ZRP giving rise to a condensation transition in their stationary state. We will proceed in two steps. We study first the system in its mean-field geometry, where all boxes are connected. This gives then a framework for the study of the one-dimensional system.

The dynamics of the microscopic models defined in [15], or more generally of twospecies models satisfying the criterion for phase separation, is more subtle because it involves two (a priori different) scales of time: the intra-domain dynamics, corresponding to the equilibration inside a domain, and the inter-domain dynamics, corresponding to the coarsening of domains. One can therefore wonder whether during its temporal evolution the particle system is equivalent to a ZRP with constant hopping rate. This study is postponed to another publication [16].

The aim of this paper is therefore two-fold. Firstly it addresses the question of the dynamics of zero-range processes *per se.* Indeed, ZRP are sufficiently ubiquitous in the field of stochastic processes to warrant the interest of such a study. For instance, the analysis of the zeta urn model [17, 18] is surprisingly close to that presented in the next sections. Secondly it provides a template for the study of the dynamics of particle systems, whenever these can be mapped, at least at a coarse-grained level, to a ZRP, as explained above.

2. ZRP: first definitions

2.1. Mean-field geometry and equilibrium: general formalism

The zero-range process studied hereafter is defined as follows. Consider a onedimensional lattice of M sites (or boxes), $i = 1, \ldots, M$. In each box we have N_i indistinguishable particles such that

$$\sum_{i=1}^{M} N_i = N.$$

The dynamics of the system is given by the rates at which a particle leaves the departure box d, containing $N_d = k$ particles, and is put in the arrival box a containing $N_a = l$ particles. The hopping rate, denoted by W_{kl} , a priori depends both on k and l.

A configuration of the system is specified by the occupation numbers $N_i(t)$, hence a complete knowledge of its dynamics involves the determination of $\mathcal{P}(N_1, N_2, \ldots, N_M)$, the probability of finding the system in a given configuration at time t. Hereafter we will only focus our attention on the probability of finding k particles in the generic box i = 1,

$$f_k(t) = \mathcal{P}(N_1(t) = k),$$

that is, the marginal distribution of the occupation number $N_1(t)$ of this box. Conservation of probability and of density yields

$$\sum_{k=0}^{\infty} f_k(t) = 1, \tag{1}$$

$$\sum_{k=1}^{\infty} k f_k(t) = \rho, \tag{2}$$

where we have taken the thermodynamic limit $N \to \infty, M \to \infty$, with fixed density $\rho = N/M$.

Suppose now that the system has the mean-field geometry, i.e., all the boxes are connected. In this case the temporal evolution of the occupation probability $f_k(t)$ is explicitly given by the master equation

$$\frac{\mathrm{d}f_k(t)}{\mathrm{d}t} = \mu_{k+1} f_{k+1} + \lambda_{k-1} f_{k-1} - (\mu_k + \lambda_k) f_k \qquad (k \ge 1),\\ \frac{\mathrm{d}f_0(t)}{\mathrm{d}t} = \mu_1 f_1 - \lambda_0 f_0,$$

where

$$\mu_k = \sum_{l=0} W_{kl} f_l, \tag{3}$$

$$\lambda_k = \sum_{l=1} W_{lk} f_l, \tag{4}$$

are respectively the rates at which a particle leaves box number 1 $(N_1 \rightarrow N_1 - 1)$, or arrives in this box $(N_1 \rightarrow N_1 + 1)$. This is the master equation for a random walk for N_1 , i.e., on the positive integers $k = 0, 1, \ldots$ The equation for f_0 is special because one cannot select an empty box as a departure box, nor can N_1 be negative. The conservation law $d \sum k f_k/dt = 0$, valid at all times, implies the sum rule

$$\sum_{k=1}^{\infty} \mu_k f_k = \sum_{k=0}^{\infty} \lambda_k f_k.$$
(5)

In the stationary state $(\dot{f}_k = 0)$, we find

$$\frac{f_{k+1,\mathrm{eq}}}{f_{k,\mathrm{eq}}} = \frac{\lambda_k}{\mu_{k+1}},$$

which expresses the detailed balance condition at equilibrium, yielding

$$f_{k,\mathrm{eq}} = \frac{\lambda_0 \dots \lambda_{k-1}}{\mu_1 \dots \mu_k} f_{0,\mathrm{eq}},$$

where $f_{0,eq}$ is fixed by normalisation.

Hereafter we are interested in the case where the rate W_{kl} only depends on the occupation of the departure box. We denote the hopping rate out of the departure box by $W_{kl} = d_k$. (Alternatively one can consider cases where W_{kl} only depends on the occupation of the arrival box, as for the zeta urn model [17, 18]: $W_{kl} = a_l$ is the hopping rate *into* the arrival box; see below.) We thus have

$$\mu_k = d_k, \qquad \lambda_k = \sum_{l=1}^{\infty} d_l f_l \equiv \bar{d}_t. \tag{6}$$

Note that (5) is automatically satisfied. We obtain

$$f_{k,\mathrm{eq}} = \frac{p_k z^k}{\sum_{k=0}^{\infty} p_k z^k},\tag{7}$$

where $z \equiv \sum d_l f_{l,eq} = \bar{d}_{eq}$, and

$$p_k = \frac{1}{d_1 \dots d_k}$$
 $(k \ge 1)$ (8)
 $p_0 = 1.$

It is important to emphasize here that the results above, equations (7) and (8), also hold for the equivalent one-dimensional ZRP in the stationary state. It is indeed a wellknown property of ZRP that in the stationary state the probability $\mathcal{P}(N_1, N_2, \ldots, N_M)$ is given by a product measure [13, 14]. It is indeed easy to show that $\mathcal{P}(N_1, N_2, \ldots, N_M)$, with $\sum N_i = N$, factorizes into the product $f(N_1)f(N_2)\ldots f(N_M)$, where each factor $f(N_i = k)$ is equal to $f_{k,eq}$ as given by (7) and (8). For an infinite system this factorization property holds at all time in the mean field geometry, by essence.

2.2. Class of ZRP with a condensation transition

Let us apply this formalism to the case where, at large k

$$d_k \approx 1 + \frac{b}{k} + \cdots.$$
⁽⁹⁾

Then it is easy to see that, in the same regime, $p_k \sim k^{-b}$. Hence the series $\sum_{k=0}^{\infty} p_k z^k$ has a radius of convergence $z_c = 1$. The unknown parameter $z \equiv \bar{d}_{eq}$ is determined by using (2), which yields

$$\sum_{k=1}^{\infty} k f_{k,\text{eq}} = \frac{\sum_{k=0}^{\infty} k p_k z^k}{\sum_{k=0}^{\infty} p_k z^k} = \rho.$$
(10)

This expression is monotonously increasing with z. When z reaches the value $z_c = 1$, the right side is converging only if b > 2. Therefore we have the following two cases.

• If b < 2, equation (10) possesses a solution $z(\rho)$ for any value of ρ . The occupation probabilities are exponentially decaying as

$$f_{k,\text{eq}} = \frac{p_k z^k}{\sum_{k=0}^{\infty} p_k z^k} \sim k^{-b} \exp\left(-\frac{k}{\xi}\right) \qquad \text{(fluid)},\tag{11}$$

where the correlation length $\xi = |\ln z|^{-1}$. The system is in a fluid phase.

• If b > 2, there exists a critical value of the density, where the correlation length diverges, attained when $z = z_c = 1$:

$$\rho_c = \frac{\sum_{k=0}^{\infty} k \, p_k}{\sum_{k=0}^{\infty} p_k}.$$
(12)

This is the equation of a transition line. In other terms, if $\rho < \rho_c$, then (10) has a solution $z(\rho)$, in which case the system is in the fluid phase described above (see equation (11)). Otherwise if $\rho > \rho_c$, then necessarily $z \equiv \bar{d}_{eq} = 1$. The system is composed of a critical part and a condensate. The critical part is described by the algebraically decaying distribution

$$f_{k,\text{eq}} = \frac{p_k}{\sum_{k=0}^{\infty} p_k} \sim k^{-b} \qquad \text{(critical)} \tag{13}$$

contributing to ρ_c , as shown by (12). The condensate, contributing to the remaining $\rho - \rho_c$, corresponds to particles sitting in a single box. At criticality ($\rho = \rho_c$) the condensate disappears and (13) still holds.

Let us illustrate the above formalism for the explicit choice of hopping rate

$$d_k = 1 + \frac{b}{k},\tag{14}$$

which is used in the numerical studies of the forthcoming sections. We have

$$f_{k,\text{eq}} = (b-1) \frac{\Gamma(b) \,\Gamma(k+1)}{\Gamma(k+b+1)} \underset{k \to \infty}{\approx} (b-1) \Gamma(b) \, k^{-b},$$
(15)

and

$$\rho_c = \frac{1}{b-2},\tag{16}$$

which is the equation of the critical line in the $b - \rho$ plane. It is simple to check using (15) that we have consistently $\bar{d}_{eq} = 1$, both at criticality and in the condensed phase.

3. ZRP: dynamics in the mean-field geometry

From now on, we consider a hopping rate d_k out of the departure box of the form (9), i.e., such as $d_k \approx 1 + b/k$ at large k, and for the sake of analytical or numerical illustrations we will choose the explicit form (14), unless specified.

For an infinite system in the mean-field geometry, the knowledge of the occupation probabilities $f_k(t)$ provides a complete description of its dynamics. We consider a system with Poissonian initial distribution of occupation probabilities,

$$f_k(0) = \mathrm{e}^{-\rho} \frac{\rho^k}{k!},$$

i.e., such that initially particles are distributed at random amongst boxes. The temporal evolution of the occupation probabilities f_k is given by the master equation

$$\frac{\mathrm{d}f_k(t)}{\mathrm{d}t} = d_{k+1}f_{k+1} + \bar{d}_t f_{k-1} - (d_k + \bar{d}_t)f_k \qquad (k \ge 1), \tag{17}$$
$$\frac{\mathrm{d}f_0(t)}{\mathrm{d}t} = d_1 f_1 - \bar{d}_t f_0.$$

This set of equations is non linear because $\bar{d}_t \equiv \sum d_l f_l$ is itself a function of the $f_k(t)$. Hence there is no explicit solution of these equations in closed form. Yet one can extract from them an analytical description of the dynamics of the system at long times, both in the condensed phase, and at criticality. The structure of the reasoning borrows to former studies on urn models [17, 18]. (For a review, see [19].)

As we show below, there exists two different regimes in the evolution of the system, both in the condensed phase or at criticality, which we study successively.

3.1. Condensed phase $(\rho > \rho_c)$

Since $\bar{d}_{eq} = 1$, we set, for large times,

$$d_t \approx 1 + A \varepsilon_t, \tag{18}$$

where the small time scale ε_t is to be determined. As shown below, $\varepsilon_t \sim t^{-\frac{1}{2}}$.

Regime I: k fixed, t large. For t large enough, boxes empty (d_k) faster than they fill (\bar{d}_t) . In this regime there is convergence to equilibrium, hence we set

$$f_k(t) \approx f_{k,\text{eq}}(1 + v_k \varepsilon_t),\tag{19}$$

with $f_{k,eq}$ given by (13), and where the v_k are unknown. This expression carried into (17) yields the stationary equation $\dot{f}_k = 0$, because the derivative \dot{f}_k , proportional to $\dot{\varepsilon}_t$, is negligible compared to the right-hand side. We thus obtain the detailed balance condition:

$$\frac{f_{k+1,\mathrm{eq}}}{f_{k,\mathrm{eq}}}\frac{1+v_{k+1}\varepsilon_t}{1+v_k\,\varepsilon_t} = \frac{1+A\,\varepsilon_t}{d_{k+1}}.$$

Using (13) and (8), we obtain, at leading order in ε_t , $v_{k+1} - v_k = A$, and finally

$$v_k = v_0 + k A. \tag{20}$$

At this stage, v_0 and the amplitude A are still to be determined.

Regime II: k and t are simultaneously large. This is the scaling regime, with scaling variable $u = k \varepsilon_t$. We look for a similarity solution of (17) of the form

$$f_k(t) \approx \varepsilon_t^2 g(u). \tag{21}$$

Following the treatment of [17] we obtain for g(u) the linear differential equation

$$g''(u) + \left(\frac{u}{2} - A + \frac{b}{u}\right)g'(u) + \left(1 - \frac{b}{u^2}\right)g(u) = 0$$

This is precisely the differential equation found in [17, 18]. Moreover this method leads to $\varepsilon_t \sim t^{-\frac{1}{2}}$ [17]. The amplitude A can be determined by the fact that the equation has an acceptable solution g(u) vanishing as $u \to 0$ and $u \to \infty$ [17]. It is a universal quantity, only depending on the value of b. The normalisation of the solution is fixed by the sum rule (1) yielding [17]

$$\int_0^\infty \mathrm{d}u \, ug(u) = \rho - \rho_c. \tag{22}$$

The sum rule (2) leads to [17]

$$v_0 + A\rho_c = -\int_0^\infty \mathrm{d}u \, g(u). \tag{23}$$

The differential equation above has no closed form solution. However further information on the form of the solution g(u) can be found in [17, 18]. In particular $g(u)/(\rho - \rho_c)$ is universal in the sense that it only depends on the parameter b (see the discussion below).

An intuitive description of the dynamics of the condensate in the scaling regime is as follows. The number of balls contained in the group of boxes making the condensate behaves, in the scaling regime, as $k_{\rm cond} \sim t^{\frac{1}{2}}$. The total number of particles in the condensate is equal to $M(\rho - \rho_c)$, the remaining $M \rho_c$ lying in the fluid. Therefore the number of boxes belonging to the condensate scales as $M(\rho - \rho_c)t^{-\frac{1}{2}}$.

3.2. Criticality ($\rho = \rho_c$)

The analysis follows closely that done in [18]. We just sketch the method here.

We set

$$d_t \approx 1 + A \,\varepsilon_t,$$

with $\varepsilon_t = t^{-\omega}$, where the exponent ω is to be determined, and we consider the same two regimes as above. In regime I, we still set (19) for $f_k(t)$. The reasoning leading to

the relationship $v_k = v_0 + k A$ (see (20)) is still valid here. In regime II, we look for a similarity solution to (17) of the form

$$f_k(t) \approx f_{k,\text{eq}} g_c(u) \qquad u = k t^{-\frac{1}{2}}.$$
 (24)

The sum rules (1) and (2) lead respectively to the following equations, provided that b > 3,

$$v_0 + A\rho_c = 0, (25)$$

$$t^{-\omega} \left(v_0 \rho_c + A \mu_c \right) = t^{-(b-2)/2} (b-1) \Gamma(b) \int_0^\infty \mathrm{d}u \, u^{1-b} (1 - g_c(u)), \tag{26}$$

where, using (15), $\mu_c = \sum k^2 f_{k,eq} = (b+1)(b-2)^{-1}(b-3)^{-1}$. Equation (26) fixes the value of ω :

$$\omega = (b-2)/2. \tag{27}$$

The differential equation obeyed by $g_c(u)$ is obtained by carrying (24) into (17). It reads

$$g_c''(u) + \left(\frac{u}{2} - \frac{b}{u}\right)g_c'(u) = 0,$$

the solution of which is, with $g_c(0) = 1$,

$$g_c(u) = \frac{2^{-b}}{\Gamma(\frac{b+1}{2})} \int_u^\infty dy \, y^b \mathrm{e}^{-y^2/4}.$$
 (28)

The fall-off of $g_c(u)$ for $u \gg 1$ is very fast: $g_c(u) \sim \exp(-u^2/4)$, hence $f_k(t) \sim \exp(-k^2/4t)$. We finally obtain

$$A = \frac{(b-1)\Gamma(b)}{\mu_c - \rho_c^2} \int_0^\infty \mathrm{d}u \, u^{1-b} (1 - g_c(u)) = \frac{(b-2)(b-3)}{b-1} \Gamma\left(\frac{b}{2}\right).$$

3.3. Universality

To summarize, for any hopping rate of the form $d_k \approx 1 + b/k$, the scaling functions, g(u) in the condensed phase (more precisely: $g(u)/(\rho - \rho_c)$), and $g_c(u)$ at criticality, are universal. In both cases the scaling variable is $u = k t^{-1/2}$. The critical density ρ_c , and, as a consequence, any quantity depending on ρ_c , such as the amplitude v_0 , are non universal, with values depending on the precise definition of d_k . As noted above, the amplitude A is a universal quantity in the condensed phase.

Universality can be checked by comparing the results obtained by a numerical integration of the master equation (17), for different choices of the rate d_k . Besides the form $d_k = 1 + b/k$ of eq. (14) we investigated the following two other expressions

$$d_k = 1 + \frac{b}{k} + \frac{c}{k^2},$$
(29)

$$d_k = \left(1 + \frac{1}{k}\right)^b. \tag{30}$$

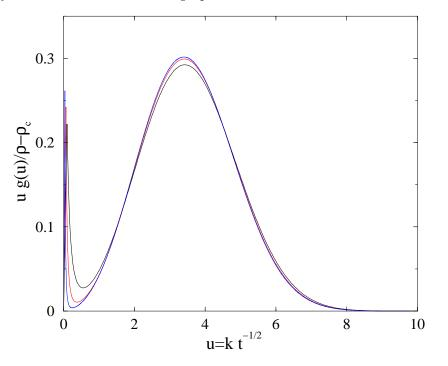


Figure 1. Mean-field normalised scaling function $ug(u)/(\rho - \rho_c)$ in the condensed phase, for times equal to 10^3 , 10^4 , and 10^5 . $(b = 4, \rho = 20\rho_c = 10.)$

Figure 1 depicts the normalized scaling function $ug(u)/(\rho - \rho_c)$ in the condensed phase, for times equal to 10^3 , 10^4 , and 10^5 . It was obtained with the choice of rate (14), with b = 4, and for a density $\rho = 20\rho_c$. The curves obtained with the choice (29) and c = 10, or with (30) are hardly distinguishable from the former one. Figure 2 depicts $g_c(u)$ at criticality, for the same range of times, with the choice (14), and b = 4. Again, the curves obtained with the choices (29), with c = 10, or with (30) are indistinguishable from the former one. The limiting curve of figure 2 coincides exactly with the form (28).

One also finds, for $\rho > \rho_c$ and b = 4, $A \simeq 1.9$, and $\int dug(u)/(\rho - \rho_c) \simeq 0.336$, which are universal quantities. Correspondingly, for d_k given by (14), and $\rho = 20\rho_c$, $v_0 \simeq -4.15$.

It is remarkable that the universality of the scaling functions g(u) and $g_c(u)$ extends beyond the case of the ZRP under study. Indeed, for the zeta urn model, defined by a rate W_{kl} only depending on the occupation l of the arrival box, much of the formalism above is the same [17, 18]. An intuitive explanation of this fact comes from the comparison of the rates of the two models, at large values of time and occupation numbers. Consider the rate μ_k and λ_k defined in equations (3) and (4). For the ZRP studied here these rates are given by (cf. (6))

$$\mu_k = d_k \approx 1 + \frac{b}{k}, \qquad \lambda_k = \sum d_l f_l \equiv \bar{d}_t \sim 1 + A\varepsilon_t, \qquad (\text{ZRP})$$

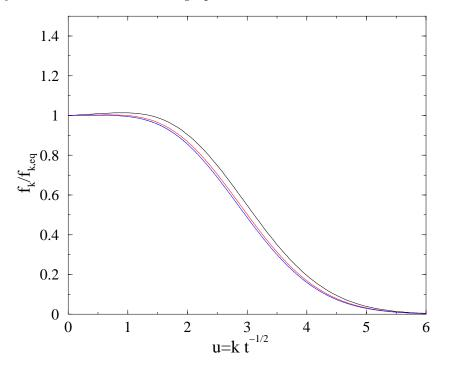


Figure 2. Mean-field scaling function $g_c(u)$ at criticality for times equal to 10^3 , 10^4 , and 10^5 . (b = 4, $\rho = \rho_c = 0.5$.)

For the zeta urn model (see [17, 18] for detailed definitions), we have

$$\mu_k = 1, \qquad \lambda_k \approx \left(1 - \frac{\beta}{k}\right) (1 + A\varepsilon_t) \qquad (\text{zeta}),$$

where β is the inverse temperature, playing the role of the parameter *b* in the model. Simple inspection of the two last equations demonstrates the formal analogy between the two models. This analogy is still stronger if one chooses the rate d_k given by (30). Then, at equilibrium, the formalisms for the corresponding ZRP and for the zeta urn model coincide.

4. ZRP: dynamics in one dimension

The framework of analytic results obtained in the mean-field case provides a guide for the numerical study of the one-dimensional system. It turns out that most of the features of the former survive in one dimension. In particular the two regimes of time described in the previous section are still present in the one-dimensional case. The main difference lies in the values of the dynamical exponent z characteristic of the growth of the condensate, and of the critical dynamical exponent z_c characteristic of the growth of critical fluctuations. Numerical simulations, presented hereafter, give strong evidence for z = 3 and $z_c = 4$, instead of $z = z_c = 2$, in the mean-field geometry. We consider a system on a ring. Sites have multiple occupancy, given by the occupation numbers $N_i(t)$, where i = 1, ..., M. At each time step a site i is chosen at random and, if not empty, a particle of this site is transferred to one of the two neighbouring site, to the right or to the left with equal probability, with a rate d_k only depending on the number of particles $N_i = k$, present on site i. As above, we consider a hopping rate such that $d_k \sim 1 + b/k$ at large k. The numerical simulations described below were performed with the choice of rate given by (14).

4.1. Condensed phase $(\rho > \rho_c)$

We begin with the determination of the dynamical exponent z. In regime II (k and t simultaneously large), let us assume the scaling form, inspired by eq. (21),

$$f_k(t) \approx \frac{1}{t^{2/z}}g\left(\frac{k}{t^{1/z}}\right).$$

Then, at large time, the mean squared occupation

$$\mu_2 = \left\langle N_1^2(t) \right\rangle = \sum_{k=1}^{\infty} k^2 f_k(t)$$
(31)

should behave as

$$\mu_2 \sim t^{1/z} \int_0^\infty \mathrm{d}u \, u^2 \, g(u). \tag{32}$$

This quantity is easy to measure, and remains accurate even for relatively large times. More generally the moment of order n, $\mu_n = \langle N_1^n(t) \rangle$, scales as $t^{(1/z)(n-1)}$. The behaviour (32) is very well observed in numerical simulations, with z = 3 (see figure 4 below). Figure 3 depicts the normalized scaling function $ug(u)/(\rho - \rho_c)$ for times equal to 10^3 , 310^3 , and 10^4 , with $u = kt^{-1/3}$. The data are for b = 4, and $\rho = 20 \rho_c = 10$.

We checked that the observed value of the dynamical exponent z = 3 was robust to changes in b. On the other hand, while for the mean-field case the scaling function g(u) was independent of the density ρ , in the one-dimensional case numerical simulations show dependence in the density. However this dependence can be absorbed in a rescaling of time:

$$t \longrightarrow (\rho - \rho_c)t,$$
(33)

as demonstrated by figure 4. It depicts a plot of $\mu_2/(\rho - \rho_c)$ against $((\rho - \rho_c)t)^{1/3}$, for $\rho = 5, 10, 20$. In the linear part of the curves, the slopes are all approximatively equal to 3, in very good agreement with the measured numerical values of the integral in the right side of (32), divided by $(\rho - \rho_c)^{4/3}$. Coming back to figure 3, plotting $ug(u)(\rho - \rho_c)^{-2/3}$ against $k((\rho - \rho_c)t)^{-1/3}$ for several densities leads to data collapse, confirming the rescaling of time by the density.

We then determined the characteristics of regime I (k fixed, t large), for b = 4 and $\rho = 10$. We first observed that eqs.(18), (19) and (20) still hold. This was checked in

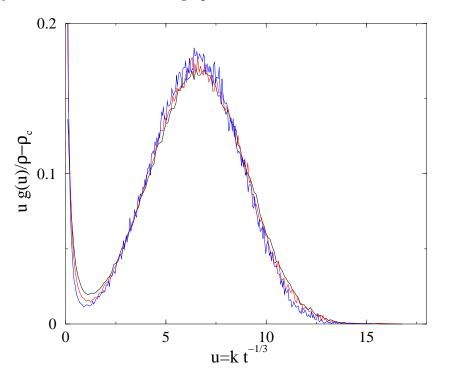


Figure 3. One-dimensional system: normalised scaling function $ug(u)/(\rho - \rho_c)$ in the condensed phase for times equal to 10^3 , 310^3 , and 10^4 . (b = 4, $\rho = 20\rho_c = 10$.)

a number of ways. For instance one can plot $(f_0/f_{0,eq}-1)^{-1}$ and $(\bar{d}_t-1)^{-1}$ against μ_2 , yielding straight lines of slopes respectively equal to $v_0 I \simeq -136$ and $A I \simeq 59$. This leads to $A \simeq 0.97$, and $v_0 \simeq -2.2$. These values are consistent with the relation (23), since the measured value of the integral $\int dug(u) \simeq 1.7$. The amplitude A also depends on ρ , with values equal respectively to 1.25, 0.97, and 0.76 (for $\rho = 5, 10, 20$), which, when multiplied by $(\rho - \rho_c)^{1/3}$, consistently with (33), collapse to a value $\simeq 2$.

4.2. Criticality ($\rho = \rho_c$)

Guided by the mean-field analysis, we expect the dynamics to exhibit two scales of time, corresponding to regime I and II respectively. In the latter, let us assume the scaling behaviour, inspired from (24),

$$f_k(t) \approx f_{k,\text{eq}} g_c(u) \qquad u = k t^{-1/z_c},$$

where z_c is the critical dynamical exponent. In order to determine the value of this exponent, we measured

$$\nu_b = \sum_{k=0}^{\infty} \frac{f_k(t)}{f_{k,\text{eq}}} \approx t^{1/z_c} \int_0^\infty \mathrm{d}u \, g_c(u). \tag{34}$$

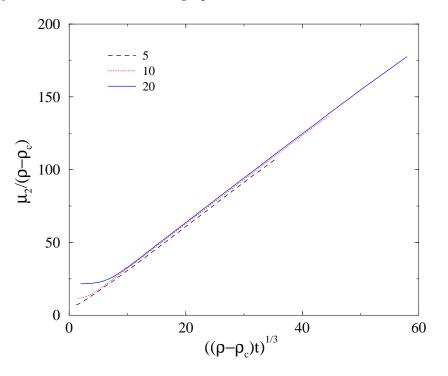


Figure 4. One-dimensional system: rescaled mean squared occupation $\mu_2/(\rho - \rho_c)$ in the condensed phase, for three values of the density: $\rho = 5, 10, 20$, from bottom to top. (b = 4.)

The notation reminds the fact that, at large values of k, $f_{k,eq} \sim k^{-b}$. Figure 5 depicts a plot of this quantity against $t^{1/4}$, which gives strong evidence for $z_c = 4$. Figure 6 depicts a plot of the critical scaling function $g_c(u)$, against the scaling variable $u = k t^{-1/4}$, for three different times (400, 1000, and 2000).

In order to analyze regime I we return to the sum rules (1) and (2). This yields, along the same lines as in section 3.2 (see eqs. (25) and (26)),

$$\omega = \frac{b-2}{z_c},\tag{35}$$

which generalizes (27). The numerical analysis of this regime is more difficult in the present case ($\rho = \rho_c$) than in the condensed phase. Preliminary computations show that the linear relation (20) is approximately verified. For instance for b = 4, we find a value of the ratio $|v_0|/A \simeq 0.42$, to be compared to the theoretical value $\rho_c = 0.5$, should equation (25) be fulfilled.

4.3. Universality

As for the mean-field case, we compared the numerical results obtained with the choice of rates (14), (29), and (30). For instance, in the condensed phase, consider the mean squared occupation μ_2 , defined by equation (31). The global appearance of the set of

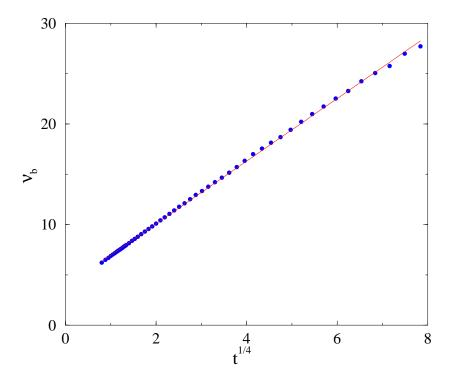


Figure 5. One-dimensional system: plot of ν_b against $t^{1/4}$ at criticality. (b = 4, $\rho = \rho_c = 0.5$.)

three curves thus obtained is very similar to the corresponding set of curves obtained in the mean-field case, for the same choice of rates. For the latter, one observes weak discrepancies between the curves at shorter times, which however disappear at very large times, say 10^5 , obtained by numerical integration of the master equation (17).

The same analysis can be done at criticality, for instance by considering the quantity ν_b defined in (34), with the same conclusions.

We are thus lead to infer that, for the one-dimensional system, the scaling functions describing the asymptotic behaviour of the occupation probabilities f_k are, as for the mean-field system, universal quantities, independent of the detailed form of the hopping rate d_k , provided that at large values of k, $d_k \approx 1 + b/k$. However, in contrast with the mean-field case, in the condensed phase there exists a dependence on the density through a rescaling of time.

5. Discussion

5.1. Universality: a summary, and the role of a bias

Much emphasis was given in the present work to universal aspects of dynamics. Numerical simulations demonstrate the existence of scaling in the one-dimensional

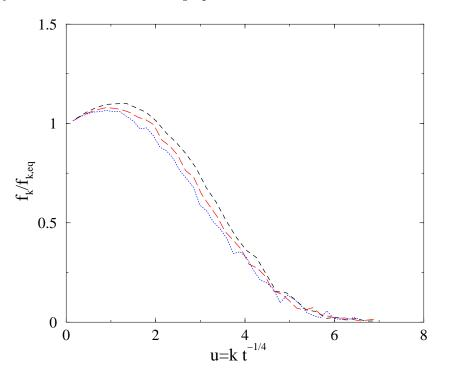


Figure 6. One-dimensional system: plot of the critical scaling function $g_c(u)$ for three different times (400, 1000, and 2000). (b = 4, $\rho = \rho_c = 0.5$.)

system, very akin to the scaling behaviour present at the mean-field level. The scaling regime is characterized by scaling functions, g and g_c , in the condensed phase and at criticality respectively, which do not depend on the detailed form of the rate d_k , provided that at large values of the occupation variable, $d_k \approx 1 + b/k$. They only depend on the parameter b, and, in the condensed phase, on the density, in contrast with the mean-field case. However a rescaling of time by the density, and correspondingly of g, leads to excellent data collapse. This universality extends to the case of the mean-field zeta urn model, though the definition of the model is different from that of the zero-range processes studied here. The dynamical exponents z and z_c are universal in a stronger sense since they neither depend on b, nor on the density. They only depend on the dimensionality of space, with the mean-field geometry corresponding to the limiting case $d = \infty$.

The observed differences between the values of the dynamical exponents z and z_c , in the mean-field geometry on one hand, and in the one-dimensional case on the other hand, give a measure of the role of the diffusion of particles from sites to sites. Indeed, besides the fact, independent of the geometry of the system, that the occupation numbers N_i are fluctuating variables by the very definition of the process, for the one-dimensional system a new phenomenon appears, which is the spatial diffusion of particles along the

Table 1. Values of the dynamical exponents for three classes of universality: mean-field geometry $(d = \infty)$, one-dimensional asymmetric $(d = 1, p \neq \frac{1}{2})$, one-dimensional symmetric $(d = 1, p \neq \frac{1}{2})$.

	$d = \infty$	$d=1, p\neq \tfrac{1}{2}$	$d=1, p=\tfrac{1}{2}$
z	2	2	3
z_c	2	2	4

line. This induces correlations between neighbouring boxes (sites).

To gain more understanding of this point, we introduced a bias in the move of a particle out of a box. A particle now hops to the right with probability p and to the left with probability q = 1 - p. This does not change the stationary state. For any positive value of the bias p - q we found $z = z_c = 2$. Therefore the symmetric and asymmetric one-dimensional ZRP belong to two different universality classes. In the extreme case where p = 1, corresponding to the totally asymmetric ZRP, there is no diffusion left in the motion of a particle along the line. It is therefore intuitively clear that the totally asymmetric ZRP should resemble, at least to some extent, to the mean-field ZRP. It indeed turns out that the scaling functions g(u) and $g_c(u)$ of the totally asymmetric ZRP are quantitatively very close to the scaling functions of the mean-field case. Remarkably, for p = 1, and more generally for $p \neq 1/2$ (this point was checked for the value p = 3/4, the universality of the scaling function q(u) with respect to density is restored, without rescaling of time. This emphasizes the closeness of the universality class of the asymmetric ZRP to that characterizing the mean-field geometry. It would be interesting to see whether at very long times the two classes of models are asymptotically identical.

A summary of the different cases studied in this work is presented in table 1.

5.2. Future work

Finding an analytical argument in favour of the values of the exponents appearing in the table is the most immediate challenge. Other immediate points of interest are the determination of the upper critical dimension for the zero-range processes under study, or the explanation of the role of the density in the one-dimensional condensed phase.

The value z = 3 is reminiscent of the value of the dynamical exponent for the growth of domains in the dynamics of an Ising chain under Kawasaki dynamics, in the scaling regime of low temperature [21]. It is interesting to note that, for the Kawasaki chain, adding a bias induces a change in the dynamic exponent from z = 3 to z = 2 [22, 23]. Moreover it is simple to see that a mean-field version of the model leads to z = 2. Think to the low-temperature regime, where the detachment of a spin from a

domain is a rare event. Then whenever such an event occurs, one of the spins which are released (e.g. the (+) spin) is immediately transferred to a random location inside a domain of the opposite sign. By diffusion it will shortly stick to the nearest domain of its sign, thus increasing the size of this domain by one unit, to the expense of the initial domain, far away in the system. It is clear from this analysis that the mechanism leading to the value z = 3 in the low-temperature coarsening regime of the Kawasaki chain [21] no longer works, hence z = 2. Other mean-field versions in the same spirit can be invented, with the same result regarding the value of z.

Trying to draw a closer analogy, beyond these simple observations, between the dynamics of the Ising chain under Kawasaki dynamics and the dynamics of the onedimensional ZRP deserves further analysis.

Another point of important interest concerns non-stationary aspects of the dynamics. Non stationarity is demonstrated by the behaviour of two-time quantities such as two-time autocorrelation, response and fluctuation-dissipation ratio. At the mean-field level, guided once more by the analysis of the dynamics of the zeta urn model, we can show that the formalism developed for this model holds for the ZRP studied in the present work. This, as well as the study of the behaviour of two-time quantities for the one-dimensional ZRP, will be the subject of another work [20].

The last challenging point concerns the possible relevance of the present work for the description of the class of driven particle systems exhibiting a condensation transition, such as those studied in [15]. The question posed is whether these particle systems can be described *during their temporal evolution*, and not only at stationarity, in terms of the zero-range processes studied in the present work [16]. As a first step one can use the present study as a template, and ask the following questions [15]. In the condensed phase, or at criticality, is there a scaling regime, and if so, what are the values of the dynamical exponents? What is the role of the density? What is the influence of a bias?

Acknowledgments

I am grateful to the Weizmann Institute, where part of this work was done, for its warm hospitality. I thank Y. Kafri, E. Levine, D. Mukamel, and J. Török for interesting discussions on driven particle systems, and J.-M. Luck for many fruitful discussions on urn models.

References

- [1] Y Kafri, E Levine, D Mukamel, GM Schütz, and J Török, Phys. Rev. Lett. 89, 035702 (2002).
- [2] C Godrèche, S Sandow, unpublished.
- [3] R Lahiri, S Ramaswamy, Phys. Rev. Lett. 79, 1150 (1997).

- [4] MR Evans, Y Kafri, HM Koduvely, and D Mukamel, Phys. Rev. Lett. 80, 425 (1998).
- [5] MR Evans, Y Kafri, HM Koduvely, and D Mukamel, Phys. Rev. E 58, 2764 (1998).
- [6] PF Arndt, T Heinzel, and V Rittenberg, J. Phys. A. 31, L45 (1998); J. Stat. Phys. 97, 1 (1999).
- [7] G Korniss, B Schmittmann, and RKP Zia, Europhys. Lett. 45, 431 (1999).
- [8] R Lahiri, M Barma, and S Ramaswamy, Phys. Rev. E 61, 1648 (2000).
- [9] N Rajewsky, T Sasamoto, and ER Speer, Physica A 279, 123 (2000).
- [10] T Sasamoto, D Zagier, J. Phys. A **34**, 5033 (2001).
- [11] JT Mettetal, B Schmittmann, and RKP Zia, Europhys. Lett. 58, 653 (2002).
- [12] MR Evans, Y Kafri, E Levine, and D Mukamel, J. Phys. A 35, L433 (2002).
- [13] F Spitzer, Advances in Math. 5, 246 (1970).
- [14] MR Evans, Braz. J. Phys. **30**, 42 (2000).
- [15] Y Kafri, E Levine, D Mukamel, GM Schütz, and RD Willmann, cond-mat/0211269.
- [16] C Godrèche, E Levine, and D Mukamel, work in progress.
- [17] JM Drouffe, C Godrèche, and F Camia, J. Phys. A **31**, L 19 (1998).
- [18] C Godrèche, JM Luck, Eur. Phys. J. B 23, 473 (2001).
- [19] C Godrèche, JM Luck, J. Phys. Cond. Matter 14, 1601 (2002).
- [20] C Godrèche, in preparation.
- [21] SJ Cornell, K Kaski, and RB Stinchcombe, Phys. Rev. B 44, 1226 (1991).
- [22] SJ Cornell, AJ Bray, Phys. Rev. E 54, 1153 (1996).
- [23] V Spirin, PL Krapivsky, and S Redner, Phys. Rev. E, 60, 2670 (1999).