# Excitation of semi-infinite electromagnetic crystal

P.A. Belov and C.R. Simovski

Photonics and Optoinformatics Department, St. Petersburg State University of Information Technologies,

Mechanics and Optics, Sablinskaya 14, 197101, St. Petersburg, Russia

(Dated: April 1, 2020)

This paper presents an analytical theory describing excitation of a semi-infinite electromagnetic crystal by plane electromagnetic wave. A three-dimensional crystal with orthorhombic elementary cell, formed by scatterers which can be substituted by point dipoles with known polarizability and fixed orientation is considered. The rigorous closed-form analytical formulae for the amplitudes of excited modes and Floquet harmonics of scattered field for the semi-infinite electromagnetic crystal are derived in terms of the infinite crystal eigenmodes wavevectors. A generalisation of Ewald-Oseen extinction principle has been formulated for electromagnetic crystals under consideration. This principle has been extended also for the dielectric electromagnetic crystals of more general kind characterized by three-periodical permittivity distribution.

PACS numbers: 42.70.Qs, 42.25.Fx, 41.20.Jb, 73.20.Mf

#### I. INTRODUCTION

Electromagnetic crystals are artificial periodical structures operating at the wavelengths comparable with their  $period^{1-3}$ . In the optical frequency range they are called photonic  $\operatorname{crystals}^4$ . The inherent feature of such media is the existence of the frequency bands where the material does not support propagating waves. These bands are called band gaps, and therefore these crystals are sometimes called electromagnetic or photonic band gap structures. The band gaps are caused by spatial resonances appearing in a crystal. They strongly depend on the direction of propagation. It means that electromagnetic crystals are media with spatial dispersion 5-7. The material parameters for such media depend on the wavevector as well as on the frequency (if they can be introduced at all). The homogenization approach is not the most convenient way for the description of electromagnetic crystals even at low frequencies. It requires introduction of additional boundary conditions in order to describe boundary problems correctly, and that involves some related complexities.

The electromagnetic crystals are usually studied with the help of numerical methods<sup>1–3</sup>. Analytical models exist only for the very narrow class of electromagnetic crystals. There are only few geometries which can be solved strictly analytically as well as some types of electromagnetic crystals which can be studied analytically only under a certain approximation. In this paper an analytical method is suggested, which allows studying dispersion and reflection properties of three-dimensional crystals formed by point scatterers with known polarizabilities using the local field approximation<sup>8–11</sup>.

The first attempt to achieve this goal has been made by G.D. Mahan and G. Obermair  $in^8$ . Analytical expressions for reflection coefficients and amplitudes of excited modes for a semi-infinite crystal were obtained in terms of wave vectors of the infinite crystal eigenmodes. However there were some drawbacks in this theory. Mahan and Obermair treated the interaction between a crystal plane and its N nearest neighbors exactly, neglecting the others. This is so-called "near-neighbor approximation". Such an approach is followed by introduction of fictitious zero polarization at the imaginary crystal planes in free space over the semi-infinite crystal. This manipulation gave a set of equations which were treated as additional boundary conditions. It will be shown below, that if the fictitious polarization of imaginary planes is introduced then it turns out to be non-zero. In works $^{12,13}$  it was shown that the "near-neighbor approximation" appears to be not a strict one. The serious disagreement appears in the cases then the falloff of interaction is not sufficiently fast. In the other words, the results of Mahan and Obermair are valid in the case if all Floquet harmonics produced by a single crystal plane except the fundamental one experience fast decay. Mahan and Obermair considered only the normal incidence and within such a restriction their approach is valid in the long-wavelength limit (the periods of the structure are small as compared with the wavelength). The disagreement appears when one of high-order Floquet harmonic happens to be propagating one. This fact is illustrated below by numerical comparison with the exact solution.

The work<sup>8</sup> caused numerous extensions  $^{14-16}$ . The Mahan and Obermair approach was generalized for the cases of oblique incidence<sup>14</sup>, both possible polarizations of incident wave<sup>16</sup>, various lattice structures of the crystal<sup>14</sup>, tensorial polarizability of scatterers  $^{16}$  and even for the slab of the crystal<sup>15</sup>. Note, that all the listed works use the same "near-neighbor approximation" and their applicability is restricted as described above. In order to avoid this trouble one needs to use another model for interaction between crystal planes. The simplest one is so called "exp model" which assumes that interaction can be described by a single decaying exponent $^{12,17}$ . In terms of Floquet harmonics such an approach is equivalent to taking into account of the only high-order Floquet harmonic with the slowest decay together with the fundamental one (neglecting all other Floquet harmonics). The "exp model" as well as "near-neighbor approximation" allows to solve problem of excitation analytically for normal<sup>12</sup> and oblique<sup>17</sup> incidence. The "exp model" gives a set of two equations which correspond to the so-called "generalized Ewald-Oseen extinction principle" formulated below in the present paper. The first equation is the same as first equation given by "near-neighbor approximation". It describes the fact that the incident electromagnetic wave (fundamental Floquet harmonic) is cancelled out by induced polarization of the crystal and this is pointed out in the papers $^{8,12,16}$ . The second equation expresses the fact that induced polarization cancels also the second Floquet harmonic (taken into account in the "exp model") of incident wave which has the zero amplitude. This fact becomes clear after taking into account all Floquet harmonics in the description of the interaction between the crystal planes and applying the "updated exp model". This consideration is the technical content of the present paper.

The author of<sup>12</sup> offers to solve the system given by "exp model" in order to determine amplitudes of excited eigenmodes and substitute them into expression for reflection coefficient. It seems appropriate for the case when interaction is described by single decaying exponent (only two Floquet harmonics are taken into account), but in the case when one takes more Floquet harmonics this approach causes complexities. The number of equations in the system is obviously equal to the number of Floquet harmonics taken into account. It means that the "updated exp model" requires numerical calculations. In the present paper we offer an analytical solution for such a system which turns out to be simple and explicit.

The author of work<sup>13</sup>, C.A. Mead followed a different way. He offered a "formally closed solution" for the problem under consideration which include contour integral of a function given by infinite series. However, the calculation with help of such "formally closed solution" requires serious numerical efforts. The main idea  $in^{13}$  is based on introduction of characteristic analytical function which allows to determine all parameters entering the expression for the reflection coefficient. The author shows that knowledge of its roots allows to recover that function and obtain analytical expressions for all amplitudes of excited eigenmodes and for the reflection coefficient, consequently. Mead uses contour integration technique in order to bypass these roots. In the present paper we show that the roots of the characteristic analytical function can be easily identified with help of generalized Ewald-Oseen extinction principle we prove as an intermediate step of the solution. The roots are determined by the wave vectors of Floquet harmonics.

In this paper we follow to the main idea of<sup>8</sup> to express amplitudes of excited modes and scattered Floquet harmonics in terms of wave vectors of the infinite crystal eigenmodes. We consider oblique incidence and take into account all Floquet harmonics in order to describe the interaction between crystal planes (in contrast to<sup>12</sup>). In the current study equations for the polarization of real (nonfictitious) crystal planes are derived and the generalized Ewald-Oseen extinction theorem is proved. As a result a linear system of equations for amplitudes of excited eigenmodes has been derived. The obtained system is solved analytically with the help of the method of a characteristic function<sup>13</sup>. Solving that system makes possible to determine amplitudes of all excited eigenmodes and all scattered Floquet harmonics. So, we find the reflection coefficient strictly and explicitly.

In the last section we prove a generalized Ewald-Oseen extinction theorem for dielectric electromagnetic crystals of general kind characterized by three-periodical permittivity distribution. In this general case we can not provide an analytical solution for the corresponding system of equations. However the numerical solution of that system is possible. Once this system is solved, the amplitudes of excited modes (and scattered Floquet harmonics consequently) are found. This offers a new method for the determination of reflection properties of the semiinfinite electromagnetic crystals with the help of the known dispersion properties of the infinite ones.

## **II. DISPERSION EQUATION**

First, let us consider an infinite crystal formed by point dipole scatterers (with some known polarizability  $\alpha$ along fixed direction given by unit vector  $\mathbf{d}$ ,  $\overline{\overline{\alpha}} = \alpha \mathbf{d} \mathbf{d}$ ). The scatterers are arranged in the nodes of the threedimensional lattice with an orthorhombic elementary cell  $a \times b \times c$ , see Figure 1. The host medium is assumed to be isotropic material with permittivity  $\epsilon$  and permeability  $\mu$ .

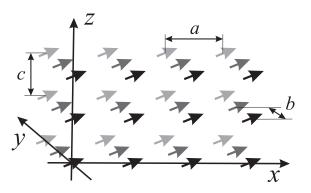


FIG. 1: Geometry of an infinite electromagnetic crystal

Let a wave vector of eigenmode be  $\mathbf{q} = (q, q_y, q_z)^T$ . The distribution of the scatterers polarization is assumed to be described as  $\mathbf{p}_{n,s,l} = \mathbf{p}e^{-j(qan+q_ybs+q_zcl)}$ , where n, s, l are integer indices of scatterers along the axes x, y, z, respectively, and  $\mathbf{p}$  is a dipole moment of the scatterer with the center at the coordinate origin. Following the local field approach  $\mathbf{p}$  can be expressed as  $\mathbf{p} = \alpha(\mathbf{E}_{loc} \cdot \mathbf{d})\mathbf{d}$ , where  $\mathbf{E}_{loc}$  is a local electric field acting on the scatterer. The local field is produced by all other scatterers and is expressed by the formula

$$\mathbf{E}_{\text{loc.}} = \sum_{n,s,l} \overline{\overline{G}}(\mathbf{R}_{n,s,l}) \mathbf{p}_{n,s,l}, \qquad (1)$$

where  $\overline{\overline{G}}(\mathbf{R})$  is the three-dimensional dyadic Green function<sup>18</sup> of the host medium and summation is taken over all triples of indices except the zero one. Accordingly the following dispersion equation for the crystal under consideration is obtained:

$$\alpha^{-1} = \left[ \sum_{n,s,l} \overline{\overline{G}}(\mathbf{R}_{n,s,l}) e^{-j(qan+q_ybs+q_zcl)} \mathbf{d} \right] \cdot \mathbf{d}.$$
 (2)

In order to evaluate sums of series in (2) we use a plane-wise approach<sup>9</sup>. According to this approach the dispersion equation takes the following form:

$$\alpha^{-1} = \sum_{n=-\infty}^{+\infty} \beta_n e^{-jqan}.$$
 (3)

The coefficients  $\beta_n$  describe the interaction between planes and include the information on transverse wave vector components  $q_y$ ,  $q_z$  as well as on a geometry of a single plane (lattice periods b, c). For n = 0 the calculation of coefficient  $\beta_0$  (describing interaction inside of a plane and expressed in the form of two-dimensional series without the zero term) requires additional efforts. This problem is not going to be considered in the current paper (see<sup>9</sup> for details), because it is not necessary for our derivations. For  $n \neq 0$  coefficients  $\beta_n$  can be expanded into series of Floquet harmonics.

The electric field produced by a single plane (namely two-dimensional grid  $b \times c$  of point dipoles with the distribution  $\mathbf{p}_{s,l} = \mathbf{p}e^{-j(q_ybs+q_zcl)}$  located in the plane x = 0is equal to

$$\mathbf{E}(\mathbf{R}) = \frac{j}{2ab\varepsilon} \sum_{s,l} [\mathbf{k}_{s,l}^{\operatorname{sign}(x)} \times [\mathbf{k}_{s,l}^{\operatorname{sign}(x)} \times \mathbf{p}]] \frac{e^{-j(\mathbf{k}_{s,l}^{\operatorname{sign}(x)} \cdot \mathbf{R})}}{k_{s,l}},$$
(4)

where  $\mathbf{k}_{s,l}^{\pm} = (\pm k_{s,l}, k_s^y, k_l^z)^T$ ,  $k_s^y = q_y + \frac{2\pi s}{b}$ ,  $k_l^z = q_z + \frac{2\pi l}{c}$ ,  $k_{s,l} = \sqrt{K^2 - (k_s^y)^2 - (k_l^z)^2}$ ,  $K^2 = |\mathbf{k}_{s,l}^{\pm}|^2 = \varepsilon \mu \omega^2$ . One should choose the square root in the expression for  $k_{s,l}$  so that  $\operatorname{Im}(\sqrt{\cdot}) < 0$ . The sign  $\pm$  corresponds to half spaces x > 0 and x < 0 respectively.

The formula (4) poses an expansion by plane waves for the field produced by a single grid of dipoles. The mentioned plane waves have wavevectors  $k_{s,l}^{\pm}$ . They are called Floquet harmonics and represent a spatial spectrum of the field. Floquet harmonics are widely used in analysis of phased array antennas<sup>19</sup>.

Using (4) we obtain the following expression for  $\beta_n$   $(n \neq 0)$ :

$$\beta_n = \sum_{s,l} \gamma_{s,l}^{-\operatorname{sign}(n)} e^{-jk_{s,l}a|n|},\tag{5}$$

where  $\gamma_{s,l}^{\pm} = [K^2 - (\mathbf{k}_{s,l}^{\pm} \cdot \mathbf{d})^2]/(2jab\varepsilon k_{s,l})$ . After substitution of (5) into (3) we change the order of summation and using the formula for a geometrical progression sum we obtain the dispersion equation in the following form:

$$\alpha^{-1} = \beta_0 + \sum_{s,l} \left[ \frac{\gamma_{s,l}^-}{e^{j(k_{s,l}+q)a} - 1} + \frac{\gamma_{s,l}^+}{e^{j(k_{s,l}-q)a} - 1} \right].$$
 (6)

This is a transcendental equation expressed by rapidly convergent series. Dispersion properties of the crystal under consideration can be studied with help of numerical solution of the latter equation.

## III. SEMI-INFINITE CRYSTAL

Now let us consider a semi-infinite electromagnetic crystal (the half-space  $x \ge a$  filled by the crystal considered in previous section), see Figure 2. The structure

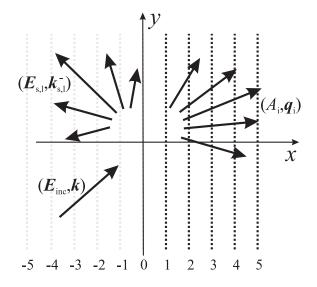


FIG. 2: Geometry of a semi-infinite electromagnetic crystal

is excited by a plane electromagnetic wave with the wave vector  $\mathbf{k} = (k, k_y, k_z)^T$  and the intensity of electric field  $\mathbf{E}_{inc}$ . Let us denote the component of the incident electric field along the direction of dipoles as  $E_{inc} = (\mathbf{E}_{inc} \cdot \mathbf{d})$ . The axis X is assumed to be normal to the interface. The tangential (with respect to the interface) distribution of dipole moments in excited semi-infinite crystal is determined by a tangential component of the incident wave vector. It means that  $p_{n,s,l} = p_n e^{-j(k_y bs + k_z cl)}$ , where the polarizations of zero-numbered scatterers from plane with the index n are denoted as  $p_n = p_{n,0,0}$ . The planeto-plane distribution  $\{p_n\}$  is unknown and therefore is to be found. Using the local field approach one can write the infinite linear system of equations for that distribution:

$$p_m = \alpha \left( E_{\rm inc} e^{-jkam} + \sum_{n=1}^{+\infty} \beta_{n-m} p_n \right), \ \forall \ m \ge 1.$$
 (7)

The solution of system (7) gives the distribution of polarization in the excited semi-infinite crystal. It allows to determine the scattered field in the half-space x < 1with help of the expansion by Floquet harmonics (4):

$$\mathbf{E} = \sum_{s,l} \mathbf{E}_{s,l} e^{-j(\mathbf{k}_{s,l}^{-}\cdot\mathbf{R})},\tag{8}$$

where the amplitudes of Floquet harmonics are following:

$$\mathbf{E}_{s,l} = \frac{j}{2ab\varepsilon k_{s,l}} [\mathbf{k}_{s,l}^- \times [\mathbf{k}_{s,l}^- \times \mathbf{d}]] \sum_{n=1}^{+\infty} p_n e^{-jk_{s,l}an}.$$
 (9)

In case if the crystal supports propagating modes, it is quite difficult to find a solution of (7) numerically. Simple methods such as system truncating (considering a slab with finite thickness instead of half-space like  $in^{20}$ ) results in nonconvergent oscillating solutions and therefore are not applicable.

#### IV. EXPANSION BY EIGENMODES

In order to solve (7) accurately an expansion of the polarization by eigenmodes<sup>8</sup> is used:

$$p_n = \sum_i A_i e^{-jq_i an},\tag{10}$$

where  $A_i$  and  $q_i$  are the amplitude and the *x*-component of the wave vector of an eigenmode with the index *i*, respectively. Every eigenmode is assumed to be a solution of the dispersion equation (6) with the wave vector  $\mathbf{q}_i = (q_i, k_y, k_z)^T$ . In the formula (10) the summation is taken by eigenmodes which either transfer energy into half-space  $x \ge a \left(\frac{dq_i}{d\omega} > 0\right)$  or decay  $(\text{Im}(q_i) < 0)$ .

Let us assume that the dispersion equation (6) is solved (for example numerically) and that the necessary set of eigenmodes  $\{q_i\}$  is found. Then we substitute (10) into (7) that replace the set of unknown polarizations of planes by a set of unknown amplitudes of eigenmodes:

$$\alpha^{-1}\sum_{i} A_{i}e^{-jq_{i}am} = E_{\rm inc}e^{-jkam} + \sum_{n=1}^{+\infty} \beta_{n-m}\sum_{i} A_{i}e^{-jq_{i}an}.$$
(11)

Applying the auxiliary relation obtained from (6):

$$\alpha^{-1}e^{-jq_{i}am} - \sum_{n=-\infty}^{0} \beta_{n-m}e^{-jq_{i}an} = \sum_{n=1}^{+\infty} \beta_{n-m}e^{-jq_{i}an},$$
(12)

the equation (11) can be transformed as following:

$$\sum_{i} A_{i} \left( \sum_{n = -\infty}^{0} \beta_{n-m} e^{-jq_{i}an} \right) = E_{\rm inc} e^{-jkam}.$$
(13)

It should be noted, that using definition of Mahan and Obermair for the polarization of fictitious planes  $(p_n =$   $\sum_{i} A_i e^{-jq_i an}, \ \forall n \leq 0$ ) one can rewrite (13) as

$$\sum_{n=-\infty}^{0} \beta_{n-m} p_n = E_{\rm inc} e^{-jkam}.$$
 (14)

It is evident that the assumption of Mahan and Obermair implying all polarizations of fictitious planes to be zeros contradicts with (14). That fact proves that the "nearneighbor approximation" made in<sup>8</sup> is not strict.

The system of equations (13) can be truncated and solved numerically quite easily in contrast to (7). As a result, the amplitudes of eginemodes  $\{A_i\}$  can be found and the polarization distribution can be restored using formula (10). The amplitudes of scattered Floquet harmonics (9) can be also expressed in terms of excited eigenmodes amplitudes by means of substituting (10) into (9), changing the order of summation and evaluating sums of geometrical progressions. The final expression for the amplitudes of Floquet harmonics is following:

$$\mathbf{E}_{s,l} = \frac{[\mathbf{k}_{s,l}^{-} \times [\mathbf{k}_{s,l}^{-} \times \mathbf{d}]]}{2jab\varepsilon k_{s,l}} \sum_{i} A_{i} \frac{1}{1 - e^{j(q_{i} + k_{s,l})a}}.$$
 (15)

One can stop at this stage and claim that the problem of the semi-infinite electromagnetic crystal excitation is solved. However in this case the solution would require long numerical calculations, such as solving the system (13) and substituting the results into (15). The possibility to make all described operations analytically in the closed-form is shown below.

### V. ANALYTICAL SOLUTION

Substituting the expansion (5) into (13) we obtain:

$$\sum_{i} A_{i} \left( \sum_{n=-\infty}^{0} \left[ \sum_{s,l} \gamma_{s,l}^{+} e^{-jk_{s,l}a|n-m|} \right] e^{-jq_{i}an} \right) = E_{\text{inc}} e^{-jkam}$$

$$\tag{16}$$

Changing the order of summation in (16), taking into account that n - m < 0 and using formula for the sum of geometrical progression we obtain:

$$\sum_{s,l} \gamma_{s,l}^{+} \left( \sum_{i} A_{i} \frac{1}{1 - e^{j(q_{i} - k_{s,l})a}} \right) e^{-jk_{s,l}am} = E_{\rm inc} e^{-jkam}$$
(17)

That is a system of linear equations where unknowns are given by expressions in brackets. It has a unique solution because the determinant of the system has a finite nonzero value. Note that  $k_{s,l} = k$  only if (s,l) =(0,0). Thus, the solution of (17) has the following form:

$$\sum_{i} A_{i} \frac{1}{1 - e^{j(q_{i} - k_{s,l})a}} = \begin{cases} E_{\text{inc}} / \gamma_{0,0}^{+}, \text{ if } (s,l) = (0,0) \\ 0, \text{ if } (s,l) \neq (0,0) \end{cases}$$
(18)

The values at the right side of (18) are the normalized amplitudes of incident Floquet harmonics, and the series at the left side are the normalized amplitudes of Floquet harmonics produced by the whole semi-infinite crystal polarization which cancel the incident harmonics. Thus, the equation (18) represents the generalization of the Ewald-Oseen extinction principle<sup>21</sup>: The polarization in a semi-infinite electromagnetic crystal is distributed in such a way that it cancels the incident wave together with all high-order Floquet harmonics even if they have zero *amplitudes.* The additional words related to high-order Floquet harmonics is the main and principal difference of Ewald-Oseen extinction principle formulation for electromagnetic crystals as compared to the classical case of isotropic dielectrics. It should be noted, that the formula for the amplitudes of scattered Floquet harmonics (15) contains series that have the same form as (18), but another sign of the wave vectors of Floquet harmonics.

The amplitudes of the excited modes  $A_i$  can be found numerically from the infinite set of equations (18) and the substitution of  $A_i$  into (15) will give us amplitudes of scattered Floquet harmonics. However, it is possible to obtain a closed-form analytical solution of (18).

In order to solve the set of equations (18) one should consider a characteristic function f(x) (see also<sup>13</sup>) with only isolated singular points:

$$f(x) = x \sum_{i} A_i \frac{1}{x - e^{jq_i a}}.$$
 (19)

Comparing (15) and (18) to (19) one can see that the function f(x) has following properties:

• It has poles at  $x = e^{jq_i a}$ 

×

- It has roots at  $x = e^{jk_{s,l}a}$ ,  $(s, l) \neq (0, 0)$  and x = 0
- It has a known value  $E_{\rm inc}/\gamma^+_{0,0}$  at  $x = e^{jka}$
- Its values at  $x = e^{-jk_{s,l}a}$  are equal to the normalized amplitudes of scattered Floquet harmonics with the index (s, l)
- Its residues at  $x = e^{jq_i a}$  are equal to the normalized amplitudes of excited eigenmodes with the index *i*.

It is possible to restore the function f(x) using the known values of its poles, roots and a known value at some point:

$$f(x) = \frac{E_{\text{inc}}x}{\gamma_{0,0}^+ e^{jka}} \prod_{(s,l)\neq(0,0)} \frac{x - e^{jk_{s,l}a}}{e^{jka} - e^{jk_{s,l}a}} \prod_i \frac{e^{jka} - e^{jq_ia}}{x - e^{jq_ia}}.$$
(20)

Thus, the amplitudes of excited eigenmodes are as following:

$$A_{n} = \frac{E_{\text{inc}}(1 - e^{j(q_{n} - k)a})}{\gamma_{0,0}^{+}} \times \prod_{(s,l) \neq (0,0)} \frac{e^{jq_{n}a} - e^{jk_{s,l}a}}{e^{jka} - e^{jk_{s,l}a}} \prod_{i \neq n} \frac{e^{jka} - e^{jq_{i}a}}{e^{jq_{n}a} - e^{jq_{i}a}}, \qquad (21)$$

and the amplitudes of scattered Floquet harmonics with index (r, t) are as following:

$$\mathbf{E}_{r,t} = \frac{E_{\text{inc}}e^{-jk_{r,t}a}[\mathbf{k}_{r,t}^{-} \times [\mathbf{k}_{r,t}^{-} \times \mathbf{d}]]}{2jab\varepsilon k_{r,t}\gamma_{0,0}^{+}e^{jka}} \times \\ \times \prod_{(s,l)\neq(0,0)} \frac{e^{-jk_{r,t}a} - e^{jk_{s,l}a}}{e^{jka} - e^{jk_{s,l}a}} \prod_{i} \frac{e^{jka} - e^{jq_{i}a}}{e^{-jk_{r,t}a} - e^{jq_{i}a}}.$$
 (22)

The products in the formulae (21) and (22) have very rapid convergence. It is enough to take a few terms in order to reach excellent accuracy. The main demand for truncation of these infinite products is requirement to take into account all terms corresponding to propagating  $\operatorname{Re}(k_{s,l}) = 0$  and slowly decaying  $\operatorname{Im}(k_{s,l}) \ll 2\pi/a$  Floquet harmonics as well as propagating  $\operatorname{Re}(q_i) = 0$  and slowly decaying  $\operatorname{Im}(q_i) \ll 2\pi/a$  eigenmodes.

### VI. COMPARISON TO THE OTHER THEORIES

Let us consider our solution in the case when Mahan and Obermair theory is valid:  $\mathbf{d} = \mathbf{y}_0$ ,  $k_y = k_z = 0$  and a = b = c. In this case the formula (22) for the fundamental Floquet harmonic (r = t = 0) can be rewritten in terms of reflection coefficient:

$$R = -e^{-2jka} \prod_{(s,l)\neq(0,0)} \frac{e^{-jka} - e^{jk_{s,l}a}}{e^{jka} - e^{jk_{s,l}a}} \prod_{i} \frac{e^{jka} - e^{jq_{i}a}}{e^{-jka} - e^{jq_{i}a}}.$$
(23)

Comparing that result with the final result of the work<sup>8</sup> (the next formula after (C7) on page 841) one can see that the first product in our formula (23)

$$\Pi = \prod_{(s,l)\neq(0,0)} \frac{e^{-jka} - e^{jk_{s,l}a}}{e^{jka} - e^{jk_{s,l}a}}$$
(24)

is absent in the result of Mahan and Obermair. This difference is a consequence of the fact that in our study all Floquet harmonics produced by the planes are taken into account in contrast to only the fundamental harmonic in the Mahan and Obermair approach.

The dependence of the product  $\Pi$  vs. normalized frequency is plotted in Figure 3. One can see that the value of the product is nearly equal to the unity for  $ka < 1.6\pi$ , but for  $ka > 2\pi$  the value of the product significantly differs from the unity. Thus we conclude that the theory of Mahan and Obermair is valid in the low frequency range when periods of the lattice are small compared to the wavelength. Our theory lifts such a restriction (within the frame of the dipole model of electromagnetic crystal).

The comparison with results of<sup>13</sup> shows that (23) is equivalent to formula (46) from<sup>13</sup> with  $\Pi = \exp(\Gamma)$  where  $\Gamma$  is given by contour integral (47) from<sup>13</sup>. The calculation of  $\Pi$  using (24) requires taking into account only

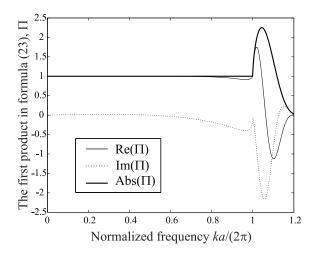


FIG. 3: Dependence of  $\Pi$  vs. normalized frequency  $ka/(2\pi)$ 

a few terms in the infinite products, because they are rapidly convergent. This is a significant advantage of our approach as compared to work<sup>13</sup> where complicate numerical calculation of contour integral is implied.

At the long-wavelength limit in the case of cubic lattice the series in the formula (2) can be replaced by the integral taken over the whole space except unit cell Vand we obtain:

$$\alpha^{-1} = \left[ \left( \int\limits_{R^3/V} \overline{\overline{G}}(\mathbf{R}) e^{-j(\mathbf{q} \cdot \mathbf{R})} d\mathbf{R} \right) \mathbf{d} \right] \cdot \mathbf{d}.$$
 (25)

The integral in the right side of (25) can be evaluated by means of the same technique that was used while deducting Ewald-Oseen extinction principle in<sup>21</sup>. The result is as following:

$$\alpha^{-1} = \left[\frac{1}{3} + \frac{(\mathbf{q} \cdot \mathbf{d})^2 - |\mathbf{q}|^2}{K^2 - |\mathbf{q}|^2}\right] \frac{V}{\varepsilon}.$$
 (26)

The obtained dispersion equation (26) can be transformed to the common form:

$$\tilde{\varepsilon}(K^2 - q_d^2) = \varepsilon(|\mathbf{q}|^2 - q_d^2), \qquad (27)$$

where

$$\tilde{\varepsilon} = \varepsilon \left( 1 + \frac{\alpha/(\varepsilon V)}{1 - \alpha/(3\varepsilon V)} \right),$$
(28)

and  $q_d = (\mathbf{q} \cdot \mathbf{d})$  is the component of the wavevector  $\mathbf{q}$  along the anisotropy axis.

The formula (27) is classical form of the dispersion equation for uniaxial dielectrics<sup>21</sup> with permittivity  $\tilde{\varepsilon}$ along the anisotropy axis and  $\varepsilon$  in the transverse plane. The expression (28) is the Clausius-Mossotti formula for the effective permittivity of cubic lattices of scatterers. At the long-wavelength limit the formula (23) for amplitude of reflected wave simplifies as follows:

$$\mathbf{E}_{R} = -\frac{(\mathbf{E}_{\text{inc}} \cdot \mathbf{d})[\mathbf{k}^{-} \times [\mathbf{k}^{-} \times \mathbf{d}]]}{[K^{2} - (\mathbf{k} \cdot \mathbf{d})^{2}]} \frac{k - q}{k + q}, \qquad (29)$$

where  $\mathbf{k}^- = (-k, k_y, k_z)^T$  is wavevector of reflected wave. The formula (29) represents a compact form of an expression for electric field amplitude of a wave reflected from an interface between isotropic dielectric and an uniaxial dielectric (see, e.g.<sup>22</sup>). Note, that in our case the situation is simplified as compared to the general case, because the incident wave comes from isotropic dielectric with permittivity  $\varepsilon$  which is equal to the permittivity of uniaxial dielectric in transverse plane. It means, that incident wave with normal polarization with respect to the anisotropy axis transforms at the interface into refracted ordinary wave without reflection.

Let us consider the reflection problem at the special case when  $\mathbf{d} = \mathbf{y}_0$ ,  $k_y = 0$  and  $\mathbf{E}_{inc} \parallel \mathbf{y}_0$ . The nonzero components of the wavevector for the incident wave can be expressed in terms of incident angle  $\theta_i$  as  $k_z = K \sin \theta_i$  and  $k = K \cos \theta_i$ . From (27) we obtain that in this case the transmitted wave has x-component of wavevector equal to  $q = \sqrt{\tilde{\varepsilon}K^2/\varepsilon - k_z^2}$  or  $q = \sqrt{\tilde{\varepsilon}/\varepsilon}K \cos \theta_t$  in terms of transmission angle  $\theta_t$ . With the result (29) we get the reflection coefficient in the form:

$$R = \frac{k-q}{k+q} = \frac{n_1 \cos \theta_i - n_2 \cos \theta_t}{n_1 \cos \theta_i + n_2 \cos \theta_t},$$
(30)

where  $n_1 = \sqrt{\varepsilon}$  and  $n_2 = \sqrt{\tilde{\varepsilon}}$ . The formula (30) coincide with the classical Fresnel equation<sup>21</sup>. This fact can be treated as an additional verification of formula (23).

## VII. GENERALIZATION OF EWALD-OSEEN EXTINCTION PRINCIPLE

After the detailed consideration of electromagnetic crystals formed by small scatterers with the fixed orientation we would like to demonstrate, that the suggested method can be applied also for more complicate structures. For that purpose below we will prove the generalized Ewald-Oseen extinction principle for dielectric electromagnetic crystals of general kind (see Figure 4) characterized by three-periodical permittivity distribution:

$$\overline{\overline{\varepsilon}}(\mathbf{r}) = \overline{\overline{\varepsilon}}(\mathbf{r} + \mathbf{a}n + \mathbf{b}s + \mathbf{c}l). \tag{31}$$

The dielectric permittivity distribution  $\overline{\overline{e}}(\mathbf{r})$  can be replaced (see Figure 5 for illustration) by the distribution of local polarizability  $\overline{\overline{\alpha}}(\mathbf{r})$ , relating the bulk polarization density  $\mathbf{p}(\mathbf{r})$  with the local electric field  $\mathbf{E}_{loc}(\mathbf{r})$ :

$$\mathbf{p}(\mathbf{r}) = \overline{\alpha}(\mathbf{r}) \mathbf{E}_{\text{loc}}(\mathbf{r}).$$

The expression for local polarizability in terms of dielectric permittivity has the following form:

$$\overline{\overline{\alpha}}^{-1}(\mathbf{r}) = \left[\overline{\overline{\varepsilon}}(\mathbf{r}) - \varepsilon \overline{\overline{I}}\right]^{-1} + \overline{\overline{I}}/(3\varepsilon).$$
(32)

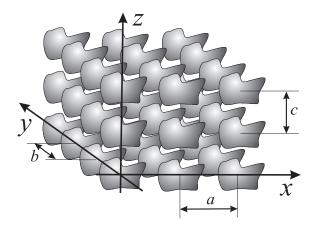


FIG. 4: Geometry of an infinite electromagnetic crystal of general kind

The validity of such replacement can be confirmed by direct substitution of (32) into well-known Calausius-Mossotti formula<sup>18,21</sup>.

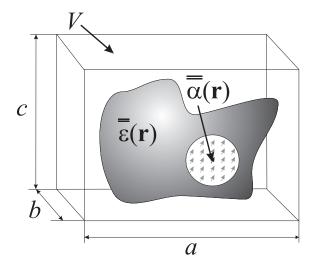


FIG. 5: Replacement of dielectric permittivity by local polarizability

Such the replacement allows to use the local field approach for arbitrary dielectric crystals.

By analogy with (2) we obtain a dispersion equation for the infinite crystal, but now it is an integral equation with unknown polarization density distribution  $\mathbf{p}(\mathbf{r})$ depending on vector  $\mathbf{r}$  which varies within the unit cell volume  $V = V(\mathbf{a}, \mathbf{b}, \mathbf{c})$ :

$$\mathbf{p}(\mathbf{r}) = \overline{\overline{\alpha}}(\mathbf{r}) \int\limits_{V} \overline{\overline{G}}_{3}(\mathbf{r} - \mathbf{r}', \mathbf{q}) \mathbf{p}(\mathbf{r}') d\mathbf{r}', \ \forall \ \mathbf{r} \in V.$$
(33)

Here  $\overline{\overline{G}}_3(\mathbf{r}, \mathbf{q})$  is the lattice dyadic Green's function:

$$\overline{\overline{G}}_{3}(\mathbf{r},\mathbf{q}) = \sum_{n,s,l} \overline{\overline{G}}(\mathbf{r} - \mathbf{a}n - \mathbf{b}s - \mathbf{c}l)e^{-j(qan + q_ybs + q_zcl)},$$
(34)

which takes into account cell-to-cell polarization distribution determined by wave vector  $\mathbf{q} = (q, q_y, q_z)^T$ :

$$\mathbf{p}(\mathbf{r} + \mathbf{a}n + \mathbf{b}s + \mathbf{c}l) = \mathbf{p}(\mathbf{r})e^{-j(qan + q_ybs + q_zcl)}.$$
 (35)

Following the planewise approach we can rewrite  $\overline{\overline{G}}_{3}(\mathbf{r}, \mathbf{q})$  (34) using summation over planes:

$$\overline{\overline{G}}_{3}(\mathbf{r},\mathbf{q}) = \sum_{n=-\infty}^{+\infty} \overline{\overline{G}}_{2}(\mathbf{r}-\mathbf{a}n)e^{-jqan}, \qquad (36)$$

where  $\overline{\overline{G}}_2(\mathbf{r})$  is the grid dyadic Green's function:

$$\overline{\overline{G}}_{2}(\mathbf{r}) = \sum_{s,l} \overline{\overline{G}}(\mathbf{r} - \mathbf{b}s - \mathbf{c}l)e^{-j(q_{y}bs + q_{z}cl)}.$$
 (37)

The dyadic  $\overline{\overline{G}}_2(\mathbf{r})$  represents the electric field produced by a two-dimensional grid  $b \times c$  of point dipoles with the distribution  $\mathbf{p}_{s,l} = \mathbf{p}e^{-j(q_ybs+q_zcl)}$  placed on the plane x = 0. It can be expanded by spatial Floquet harmonics with the help of (4):

$$\overline{\overline{G}}_{2}(\mathbf{r}) = \sum_{s,l} \overline{\overline{\gamma}}_{s,l}^{\operatorname{sign}(x)} e^{-j(\mathbf{k}_{s,l}^{\operatorname{sign}(x)} \cdot \mathbf{r})}, \qquad (38)$$

$$\overline{\overline{\gamma}}_{s,l}^{\pm} = \frac{j}{2ab\varepsilon k_{s,l}} [\mathbf{k}_{s,l}^{\pm} \times [\mathbf{k}_{s,l}^{\pm} \times \overline{\overline{I}}]].$$
(39)

Here we use the same notations as in (4).

The dispersion equation (33) can be rewritten using (36) in the following form:

$$\mathbf{p}(\mathbf{r}) = \overline{\overline{\alpha}}(\mathbf{r}) \int_{V} \sum_{n=-\infty}^{+\infty} \overline{\overline{G}}_{2}(\mathbf{r} - \mathbf{r}' - \mathbf{a}n) \mathbf{p}(\mathbf{r}') e^{-jqan} d\mathbf{r}'.$$
(40)

Now let us consider a semi-infinite crystal (half space  $x \ge a$ , see Figure 6) excited by a plane electromagnetic wave with wave vector  $\mathbf{k} = (k, k_y, k_z)^T$ :

$$\mathbf{E}_{\rm inc}(\mathbf{r}) = \mathbf{E}_{\rm inc} e^{-j(\mathbf{k} \cdot \mathbf{r})}.$$
(41)

Due to the periodicity of the semi-infinite structure along y- and z-axes the distribution of the excited polarization along these directions is determined by the phase of the incident wave:

$$\mathbf{p}(\mathbf{r} + \mathbf{a}m + \mathbf{b}s + \mathbf{c}l) = \mathbf{p}(\mathbf{r} + \mathbf{a}m)e^{-j(k_y bn + k_z cl)}, \quad (42)$$

for any  $\mathbf{r} \in V$  and  $m \geq 1$ .

The electric field produced by the polarized semiinfinite crystal has the form

$$\mathbf{E}_{\text{scat}}(\mathbf{r}) = \sum_{n=1}^{+\infty} \int_{V} \overline{\overline{G}}_{2}(\mathbf{r} - \mathbf{r}' - \mathbf{a}n) \mathbf{p}(\mathbf{r}' + \mathbf{a}n) d\mathbf{r}'.$$
 (43)

Following the local field approach we can write:

$$\mathbf{p}(\mathbf{r}) = \overline{\overline{\alpha}}(\mathbf{r}) \left( \mathbf{E}_{\text{inc}}(\mathbf{r}) + \mathbf{E}_{\text{scat}}(\mathbf{r}) \right).$$
(44)

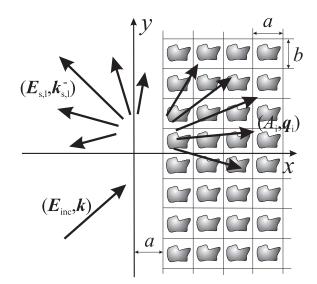


FIG. 6: Geometry of an semi-infinite electromagnetic crystal of general kind

Combining (43) and (44) we obtain an integral equation for the polarization in the semi-infinite crystal excited by an incident wave:

$$\mathbf{p}(\mathbf{r}) = \overline{\overline{\alpha}}(\mathbf{r}) \left[ \mathbf{E}_{\text{inc}}(\mathbf{r}) + \sum_{n=1}^{+\infty} \int_{V} \overline{\overline{G}}_{2}(\mathbf{r} - \mathbf{r}' - \mathbf{a}n) \mathbf{p}(\mathbf{r}' + \mathbf{a}n) d\mathbf{r}' \right]$$
(45)

This equation is similar to equation (7) for the crystal formed by the small scatterers with the fixed orientation.

Let us assume that the dispersion equation (33) with unknown x-component q of the wave vector  $\mathbf{q} = (q, k_y, k_z)^T$  is solved and the set of eigenmodes  $\{q_i, \mathbf{p}_i(\mathbf{r})\}$ (characterized by x-component of wavevector  $q_i$  and polarization distribution  $\mathbf{p}_i(\mathbf{r})$ ) is found. We presume that only the eigenmodes which either transfer energy into half-space  $x \ge 0$  ( $\frac{dq_i}{d\omega} > 0$ ) or decay ( $\text{Im}(q_i) < 0$ ) are included into this set. An expansion of the excited polarization of a semi-infinite crystal by the eigenmodes of infinite crystal has the following form:

$$\mathbf{p}(\mathbf{r} + \mathbf{a}m) = \sum_{i} A_{i} \mathbf{p}_{i}(\mathbf{r} + \mathbf{a}m) e^{-jq_{i}am}, \ \forall \mathbf{r} \in V.$$
(46)

Substituting (46) into (45) and using relation (35) we obtain:

$$\sum_{i} A_{i} \mathbf{p}_{i}(\mathbf{r}) e^{-jq_{i}am} = \overline{\overline{\alpha}}(\mathbf{r}) \left[ \mathbf{E}_{\text{inc}}(\mathbf{r} + \mathbf{a}m) + (47) \right]$$

$$+\sum_{n=1}^{+\infty}\sum_{i}A_{i}\int_{V}\overline{\overline{G}}_{2}(\mathbf{r}-\mathbf{r}'-\mathbf{a}(n-m))\mathbf{p}_{i}(\mathbf{r}')e^{-jq_{i}an}d\mathbf{r}'\right].$$

The following auxiliary relation follows from the dis-

persion equation (40):

$$\mathbf{p}_{i}(\mathbf{r})e^{-jq_{i}am} - \overline{\overline{\alpha}}(\mathbf{r})\sum_{n=0}^{+\infty}\int_{V}\overline{\overline{G}}_{2}(\mathbf{r}-\mathbf{r}'-\mathbf{a}(n-m))\mathbf{p}_{i}(\mathbf{r}')e^{-jq_{i}an}d\mathbf{r}'$$
$$= \overline{\overline{\alpha}}(\mathbf{r})\sum_{n=-\infty}^{0}\int_{V}\overline{\overline{G}}_{2}(\mathbf{r}-\mathbf{r}'-\mathbf{a}(n-m))\mathbf{p}_{i}(\mathbf{r}')e^{-jq_{i}an}d\mathbf{r}'.$$
(48)

Substituting (48) into (47) and following the fact that  $\det{\{\overline{\alpha}(\mathbf{r})\}} \neq 0$  we obtain:

$$\sum_{i} A_{i} \sum_{n=-\infty}^{0} \int_{V} \overline{\overline{G}}_{2}(\mathbf{r} - \mathbf{r}' - \mathbf{a}(n-m)) \mathbf{p}_{i}(\mathbf{r}') e^{-jq_{i}an} d\mathbf{r}' = \mathbf{E}_{\text{inc}}(\mathbf{r} + \mathbf{a}m)$$

$$\tag{49}$$

Substituting (38) into (49), changing the summation order and evaluating the sum of the geometrical progression by index n we get:

$$\sum_{s,l} \left( \sum_{i} A_{i} \frac{\overline{\overline{\gamma}}_{s,l}^{+} \int \mathbf{p}_{i}(\mathbf{r}') e^{j(\mathbf{k}_{s,l}^{+} \cdot \mathbf{r}')} d\mathbf{r}'}{1 - e^{j(q_{i} - k_{s,l})}} \right) e^{-j(\mathbf{k}_{s,l}^{+} \cdot (\mathbf{r} + \mathbf{a}m))} = \mathbf{E}_{\text{inc}}(\mathbf{r} + \mathbf{a}m)$$
(50)

In the same way as in equation (17), the left part of equation (50) represent an expansion of the right part into a spatial spectrum of Floquet harmonics. The right part represents an incident spectrum of Floquet harmonics containing only the single incident plane wave (41) with  $\mathbf{k} = \mathbf{k}_{0,0}^+$ . Equating coefficients in the left and right parts of (50) we obtain:

$$\overline{\overline{\gamma}}_{s,l}^{+} \sum_{i} A_{i} \frac{\int \mathbf{p}_{i}(\mathbf{r}') e^{-j(\mathbf{k}_{s,l}^{+},\mathbf{r}')} d\mathbf{r}'}{1 - e^{j(q_{i} - k_{s,l})}} = \begin{cases} \mathbf{E}_{\text{inc}}, \ (s,l) = (0,0) \\ 0, \ (s,l) \neq (0,0) \end{cases}$$
(51)

This equation is similar to (18). Again, the values in the right side of (51) are the amplitudes of incident Floquet harmonics, and the series in the left side are the amplitudes of Floquet harmonics produced by the whole semi-infinite crystal polarization which cancels the incident harmonics. It means that the equation (51) represents the generalization of Ewald-Oseen extinction principle formulated above: The polarization in a semi-infinite electromagnetic crystal is distributed in such a way that it cancels the incident wave together with all high-order Floquet harmonics even if they have zero amplitudes.

Thus we have proven a generalized Ewald-Oseen extinction principle for electromagnetic crystals of general kind characterized by three-periodical dielectric permittivity distribution. One could solve a system of linear equations (51) and find amplitudes of excited eigenmodes. With help of those amplitudes the scattered field can de found easily using (43):

$$\mathbf{E}_{s,l} = \overline{\overline{\gamma}}_{s,l}^{-} \sum_{i} A_{i} \frac{\int \mathbf{p}_{i}(\mathbf{r}') e^{j(\mathbf{k}_{s,l}^{-},\mathbf{r}')} d\mathbf{r}'}{1 - e^{j(q_{i} + k_{s,l})}}.$$
 (52)

Unfortunately, we can not solve (51) analytically in the same way as we have done it with (18). It means that for the electromagnetic crystal of a general kind we can not provide analytical formulae for amplitudes of excited eigenmodes and scattered Floquet harmonics similar to the formulae (21) and (22). One can solve (51) numerically and study reflection properties of a semi-infinite electromagnetic crystal using dispersion properties of the infinite crystal. We consider a presented in this paper proof of generalized Ewald-Oseen extinction principle for electromagnetic crystals to be an important fact which helps to understand interrelation between reflection and dispersion properties of electromagnetic crystals.

## VIII. CONCLUSIONS

In this paper a new rigorous approach for analytical calculation of amplitudes of the eigenmodes and scattered Floquet harmonics for the semi-infinite electromagnetic crystal from point dipoles excited by plane electromagnetic wave is presented. It implies the generalized Ewald-Oseen extinction principle which has been proved

- <sup>1</sup> Mini-special issue on electromagnetic crystal structures, design, synthesis, and applications, IEEE Trans. Microwave Theory Techniques **47**, no.11 (1999).
- <sup>2</sup> Feature section on photonic crystal structures and applications of IEEE J. Quantum Electron. **38**, no. 7 (2002).
- <sup>3</sup> Special Issue on Electromagnetic Applications of Photonic Band Gap Materials and Structures, Progress In Electromagnetic Research **PIER 41** (2003).
- <sup>4</sup> K. Sakoda, Optical Properties of Photonic Crystals (Springer-Verlag, Berlin, 2001).
- <sup>5</sup> V. Agranovich and V. Ginzburg, Spatial dispersion in crystal optics and the theory of excitons (Wiley-Interscience, NY, 1966).
- <sup>6</sup> G. Agarwal, D. Pattanayak, and E. Wolf, Phys. Rev. B 10, 1447 (1974).
- <sup>7</sup> J. L. Birman and J. J. Sein, Phys. Rev. B 6, 2482 (1972).
- <sup>8</sup> G. Mahan and G. Obermair, Phys. Rev. **183**, 834 (1969).
- <sup>9</sup> P. Belov, S. Tretyakov, and A. Viitanen, Phys. Rev. E 66, 016608 (2002).
- <sup>10</sup> P. Belov, C. Simovski, and S. Tretyakov, Phys. Rev. E 66, 036610 (2002).

in our study as an important intermediate step. The results are presented by closed-form analytical expressions including infinite products with excellent convergence. This closed-form solution is similar to that obtained in<sup>13</sup> and, consequently, it is more general than classical solution of Mahan and Obermair<sup>8</sup>. Namely it is suitable for oblique incidence, orthorhombic crystals and it is not restricted by the low-frequency range. The solution looks better than obtained in<sup>13</sup>, since it is really closed-form solution whereas the result<sup>13</sup> requires numerical contour integration.

In the last section of the paper the generalized Ewald-Oseen extinction principle for dielectric electromagnetic crystals of general kind characterized by three-periodical dielectric permittivity distribution is proved. It offers a new numerical method allowing to study reflection properties of semi-infinite electromagnetic crystals with the help of dispersion properties of the infinite ones. There are quite good prospects for the application of the described method in further studies of dielectric and even metallic electromagnetic crystals at microwave and optical ranges.

- <sup>11</sup> P. Belov, S. Tretyakov, and A. Viitanen, J. Electromagn. Waves Applic. **16**, 1153 (2002).
- <sup>12</sup> C. A. Mead, Phys. Rev. B **15**, 519 (1977).
- <sup>13</sup> C. A. Mead, Phys. Rev. B **17**, 4644 (1978).
- <sup>14</sup> M. R. Philpott, J. Chem. Phys. **60**, 1410 (1974).
- <sup>15</sup> M. R. Philpott, J. Chem. Phys. **60**, 2520 (1974).
- <sup>16</sup> M. R. Philpott, Phys. Rev. B **14**, 3471 (1976).
- <sup>17</sup> C. A. Mead and M. R. Philpott, Phys. Rev. B 17, 914 (1978).
- <sup>18</sup> R. Collin, Field Theory of Guided Waves (IEEE Press, Piscataway, NJ, 1990).
- <sup>19</sup> N. Amitay, V. Galindo, and C. Wu, *Theory and analysis of phased array antennas* (Wiley-Interscience, NY, 1972).
- <sup>20</sup> C. Simovski, P. Belov, and M. Kondratjev, J. Electromagn. Waves Applic. **13**, 189 (1999).
- <sup>21</sup> M. Born and E. Wolf, *Principles of optics* (Pergamon Press, NY, 1964).
- <sup>22</sup> F. Fedorov, Optics of Anisotropic Media (Academy of Sciences of Belarus, Minsk, 1958).