Gravitational waves from a dust disk around a Schwarzschild black hole

Hajime Sotani

Research Institute for Science and Engineering, Waseda University, Okubo 3-4-1, Shinjuku, Tokyo 169-8555, Japan*

Motoyuki Saijo

Laboratoire de l'Univers et de ses Théories, Observatoire de Paris, F-92195 Meudon Cedex, France[†]

(Received 6 July 2005)

We investigate gravitational waves from a dust disk around a Schwarzschild black hole to focus on whether we can extract any of its physical properties from a direct detection of gravitational waves. We adopt a black hole perturbation approach in a time domain, which is a satisfactory approximation to illustrate a dust disk in a supermassive black hole. We find that we can determine the radius of the disk by using the power spectrum of gravitational waves and that our method to extract the radius works for a disk of arbitrary density distribution. Therefore we believe a possibility exists for determining the radius of the disk from a direct observation of gravitational waves detected by the Laser Interferometer Space Antenna.

PACS numbers: 04.30.Db, 04.25.Nx, 04.70.-s

I. INTRODUCTION

Gravitational wave projects have been launched in many countries to explore a new world in gravitational physics, in astrophysics, and in cosmology. Nowadays, several ground-based laser interferometric gravitational wave detectors such as TAMA300, LIGO, GEO600 have been and VIRGO will be seeking for a direct detection of gravitational waves (See Ref. [1] for the current status of the worldwide network of gravitational wave detectors). The sensitive frequency for the ground-based interferometers is within the range of 10 - 1000 Hz. The representative sources of gravitational waves are the inspiral of binary systems composed of neutron stars and black holes, spinning neutron stars, and low-mass X-ray binaries [2]. There will be also a gravitational wave detector in space, Laser Interferometer Space Antenna (LISA). The sensitive frequency band in LISA is in the range of $10^{-4} - 10^{-1}$ Hz, and one of the representative gravitational wave sources this detector is studying is supermassive black holes whose masses are $M \sim 10^6 - 10^9 M_{\odot}$. There is increasing evidence that a supermassive black hole exists at the center of every galaxy [3].

There is abundant observational evidence for dense gas in galactic nuclei [4]. For example, our galactic nuclei contains a $4 \times 10^6 M_{\odot}$ supermassive black hole surrounded by an $\sim 10^4 M_{\odot}$ molecular gas torus [e.g., 5]. Also the disruption of a compact star by a supermassive black hole spreads the gas in black hole spacetime [6, 7]. From a theoretical point of view, the tidal disruption of a star by a supermassive black hole has been studied in Newtonian gravity [e.g., 8, 9, 10, 11, 12] and in post-Newtonian gravity [13], where the black hole is regarded as a point mass. There are also several studies of tidal disruption in a Schwarzschild black hole [14, 15] and in a Kerr black hole [16, 17, 18, 19]. In all cases, the fragments of the disrupted star are either swallowed by the supermassive black hole or following a highly eccentric orbits. There is also an indication, based on an observation, that a disk can form around a supermassive black hole [20].

Black hole perturbation approach is one of the satisfactory tools to illustrate gravitational waves from a compact star around a supermassive black hole. Many works have been published in post-Newtonian expansion [21], in numerical analysis [22] to compute gravitational waves from a test particle in a Kerr black hole. However all of the above works have been investigated in a Fourier domain, which means that the orbital time of the particle is infinite. The basic equations of gravitational waves are ordinary differential ones, but we have to treat "infinite" orbital time by restricting our orbit to a special one. There is another way of computing linearized Einstein equations: a time domain approach, which directly solves the basic equations in partially differential ones. The main advantages of this time domain approach are that we can impose an initial condition as an appropriate distribution of the compact object and that we can treat an arbitrary orbit of the particle in general. There are many studies in the field of time domain computation of the head-on collision of two black holes perturbatively [23, 24, 25], of black hole perturbation in Schwarzschild spacetime [26, 27, 28, 29] and in Kerr spacetime [30, 31, 32], of perturbation in spherical stars [33, 34, 35, 36, 37] and of perturbation in slowly rotating stars [38, 39].

Our purpose in this paper is to investigate whether we can extract any physical property of the disk around a supermassive black hole from gravitational waves. Several studies have investigated extracting physical properties of a tidally disrupted star in supermassive black holes [40, 41, 42, 43, 44]. Saijo and Nakamura [41, 42] inves-

^{*}Electronic address: sotani@gravity.phys.waseda.ac.jp

[†]Electronic address: Motoyuki.Saijo@obspm.fr

tigated a tidally disrupted star falling into a black hole and found that we can extract the size of the star from the energy spectrum of gravitational waves. Although they investigated gravitational radiation in a Fourier domain, inappropriate description of the pre-disruption of the star, their Fourier domain approach does almost illustrate the picture of post-disruption appropriately since most gravitational waves are radiated at a quasi-normal ringing phase. Here we mainly focus on gravitational waves from a disrupted star around a supermassive black hole in a time domain to learn whether we can extract any physical property of a dust disk.

This paper is organized as follows. In Sec. II, we briefly describe the basic equations of gravitational waves from a test particle. In Sec. III, we demonstrate gravitational waves from a test particle in our developed code, comparing with well-known results in this field. In Sec. IV, we show gravitational waves from a dust disk around a Schwarzschild black hole. We summarize our paper in Sec. V. Throughout this paper, we use geometrized units G = c = 1, where G and c denote the gravitational constant and the speed of light, respectively, and the metric sign as (-, +, +, +).

II. BLACK HOLE PERTURBATION APPROACH IN SCHWARZSCHILD SPACETIME

Here we describe the basic equations of gravitational waves in order to compute gravitational waves from a test particle around a Schwarzschild black hole.

First, we describe the motion of a test particle with a rest mass μ around a Schwarzschild black hole with a gravitational mass M. In this paper, we only consider the motion of a test particle in the equatorial plane. The motion is specified by giving the two parameters $\tilde{E}_{\rm p}$ and $\tilde{L}_{\rm p}$ in units of μ as

$$\tilde{E}_{\rm p} = E_{\rm p}/\mu, \quad \tilde{L}_{\rm p} = L_{\rm p}/\mu, \quad (2.1)$$

where $E_{\rm p}$ and $L_{\rm p}$ are the energy and the total angular momentum of a test particle observed at infinity, respectively. With these parameters, the equation of motion of a test particle is described as

$$\frac{d^2 r_*}{dt^2} = \frac{1}{\tilde{E}_{\rm p}^{\ 2}} \left(1 - \frac{2M}{r} \right) \left[-\frac{M}{r^2} + \frac{\tilde{L}_{\rm p}^{\ 2}}{r^3} \left(1 - \frac{3M}{r} \right) \right],\tag{2.2}$$

$$\frac{d\phi}{dt} = \frac{1}{r^2} \left(1 - \frac{2M}{r} \right) \frac{\hat{L}_{\rm p}}{\tilde{E}_{\rm p}},\tag{2.3}$$

where $r_* = r + 2M \ln(r/2M - 1)$ is the tortoise coordinate. We also introduce the effective potential \tilde{V}_p by integrating the radial motion of a test particle (Eq. [2.2])

as

$$\left(\frac{dr_*}{dt}\right)^2 = 1 - \left(\frac{\tilde{V}_{\rm p}(r)}{\tilde{E}_p}\right)^2,\tag{2.4}$$

$$\tilde{V}_p(r) = \sqrt{\left(1 - \frac{2M}{r}\right)\left(1 + \frac{\tilde{L}_p^2}{r^2}\right)}.$$
(2.5)

The potential $\tilde{V}_{\rm p}$ has a local minimum when $\tilde{L}_{\rm p} \ge 2\sqrt{3}M$ at the radius

$$r = \frac{L_{\rm p}}{2M} \left(\tilde{L}_{\rm p} + \sqrt{\tilde{L}_{\rm p}^2 - 12M^2} \right), \qquad (2.6)$$

where the particle has a stable circular orbit.

Next, we describe the basic equations of gravitational waves. These equations are obtained by linearizing the Einstein equations in Schwarzschild spacetime called Regge-Wheeler equations for odd parity [45] and Zerilli equations for even parity [46]. Note that we can only treat odd and even parity separately in the nature of spherical symmetric background spacetime.

The radial wave function of gravitational waves obeys Regge-Wheeler-Zerilli equations as

$$\begin{bmatrix} -\frac{\partial^2}{\partial t^2} + \frac{\partial^2}{\partial r_*^2} - V_l(r)^{(\text{odd/even})} \end{bmatrix} \Psi_{lm}^{(\text{odd/even})}(t, r)$$
$$= S_{lm}^{(\text{odd/even})}(t, r), \qquad (2.7)$$

where $\Psi_{lm}^{(\text{odd/even})}$, $S_{lm}^{(\text{odd/even})}$, $V_l^{(\text{odd/even})}$ is the radial wave function, source term, and effective potential of gravitational waves, respectively. The effective potentials for odd and even parities are given by

$$V_l^{\text{(odd)}} = \frac{2f}{r^2} \left(\lambda + 1 - \frac{3M}{r} \right), \qquad (2.8)$$

$$V_l^{(\text{even})} = \frac{2f\left(\lambda^2(\lambda+1)r^3 + 3M\lambda^2r^2 + 9M^2\lambda r + 9M^3\right)}{r^5\Lambda^2},$$
(2.9)

where $f \equiv 1 - 2M/r$, $\Lambda \equiv \lambda + 3M/r$, and $\lambda \equiv (l+2)(l-1)/2$. The source terms are constructed from the energy momentum tensor of a test particle as

$$S_{lm}^{(\text{odd})} = -\frac{8\pi rf}{\sqrt{2\lambda(\lambda+1)}} \left[\frac{d}{dr} \left(fD_{lm} \right) - \frac{\sqrt{2\lambda}f}{r} Q_{lm} \right],$$
(2.10)

$$S_{lm}^{(\text{even})} = \frac{8\pi}{(\lambda+1)\Lambda} \left[r^2 f \left(f^2 \frac{\partial}{\partial r} (f^{-2} A_{lm}^{(0)}) - \frac{\partial}{\partial r} (f^2 A_{lm}) \right) + r f^2 (\Lambda - f) A_{lm} + \sqrt{2} r f^2 G_{lm} - \frac{1}{r\Lambda} [\lambda(\lambda-1)r^2 + (4\lambda-9)Mr + 15M^2] A_{lm}^{(0)} \right] + \frac{16\pi r f^2}{\Lambda\sqrt{\lambda+1}} B_{lm} - \frac{16\pi r f}{\sqrt{2\lambda(\lambda+1)}} F_{lm}, \qquad (2.11)$$

where

$$A_{lm}^{(0)} = \mu \gamma f^2 \frac{\delta(r-\bar{R})}{r^2} \bar{Y}_{lm}(\hat{\Omega}), \qquad (2.12)$$

$$A_{lm} = \mu \gamma \left(\frac{d\hat{R}}{dt}\right)^2 \frac{\delta(r-\hat{R})}{(r-2M)^2} \bar{Y}_{lm}(\hat{\Omega}), \qquad (2.13)$$

$$B_{lm} = \mu \gamma \sqrt{\frac{1}{\lambda+1}} \frac{d\hat{R}}{dt} \frac{\delta(r-\hat{R})}{r-2M} \frac{d\bar{Y}_{lm}(\hat{\Omega})}{dt}, \qquad (2.14)$$

$$D_{lm} = \frac{i\mu\gamma\delta(r-\hat{R})}{2\sqrt{2\lambda(\lambda+1)}} \left(\frac{d\hat{\Phi}}{dt}\right)^2 \bar{X}_{lm}(\hat{\Omega}), \qquad (2.15)$$

$$F_{lm} = -\frac{\mu\gamma\delta(r-\hat{R})}{2\sqrt{2\lambda(\lambda+1)}} \left(\frac{d\hat{\Phi}}{dt}\right)^2 \bar{W}_{lm}(\hat{\Omega}), \qquad (2.16)$$

$$G_{lm} = \frac{\mu\gamma}{\sqrt{2}}\delta(r-\hat{R})\left(\frac{d\hat{\Phi}}{dt}\right)^2 \bar{Y}_{lm}(\hat{\Omega}), \qquad (2.17)$$

$$Q_{lm} = i\mu\gamma\sqrt{\frac{1}{\lambda(\lambda+1)}}\frac{\delta(r-\hat{R})}{r-2M}\frac{d\hat{R}}{dt}\frac{d\hat{\Phi}}{dt}\frac{\partial\hat{Y}_{lm}(\hat{\Omega})}{\partial\theta}.$$
 (2.18)

3

Note that $A_{lm}^{(0)}$, A_{lm} , B_{lm} , D_{lm} , F_{lm} , G_{lm} , and Q_{lm} are the coefficients expanded in tensor harmonics [46]. Note also that $\gamma \equiv dt/d\tau = \tilde{E}_{\rm p}/(1-2M/r)$, where τ is a proper time of the particle, and $X^i(t) = (\hat{R}(t), \pi/2, \hat{\Phi}(t))$ is the location of a particle. The functions X_{lm} and W_{lm} are the tensorial part of tensor harmonics defined by

$$X_{lm} = 2\partial_{\phi}(\partial_{\theta} - \cot\theta)Y_{lm}, \qquad (2.19)$$

$$W_{lm} = \left(\partial_{\theta}^2 - \cot\theta \partial_{\theta} - \frac{\partial_{\phi}^2}{\sin^2\theta}\right) Y_{lm}.$$
 (2.20)

Finally, we mention the relationship between the radial wave function and the perturbed metric in the wave zone. It is written as [Eq. (3.1) of Ref. [28]]

$$h_{+} - ih_{\times} = \frac{1}{2r} \sum_{l,m} \sqrt{\frac{(l+2)!}{(l-2)!}} \left(\Psi_{lm}^{(\text{even})} - 2i \int^{t} dt' \Psi_{lm}^{(\text{odd})} \right)_{-2} Y_{lm}(\theta,\varphi), \tag{2.21}$$

where spin-weighted spherical harmonics $_{-2}Y_{lm}(\theta,\varphi)$ is defined by

$$_{-2}Y_{lm}(\theta,\varphi) = \frac{1}{2\sqrt{\lambda(\lambda+1)}} \left(W_{lm} - \frac{i}{\sin\theta} X_{lm} \right).$$
(2.22)

The energy flux (dE_{gw}/dt) of gravitational waves at the wave zone is also given by [Eq. (B.26) of Ref. [28]]

$$\frac{dE_{\rm gw}}{dt} = \frac{1}{64\pi} \sum_{l,m} \frac{(l+2)!}{(l-2)!} \left[\left| \frac{\partial}{\partial t} \Psi_{lm}^{(\rm even)} \right|^2 + 4 \left| \Psi_{lm}^{(\rm odd)} \right|^2 \right].$$
(2.23)

III. GRAVITATIONAL WAVES FROM A TEST PARTICLE IN SCHWARZSCHILD SPACETIME

Here we compute gravitational waves from a test particle in Schwarzschild spacetime. We use a time domain approach to solve Eq. (2.7). In order to test our newly developed code, we compare our results in two cases with well-known semi-analytical results. One is gravitational waves from a particle in a circular orbit around a Schwarzschild black hole, which has been studied up to the 5.5 post-Newtonian order [49]. The other is gravitational waves from a particle with a radial in-fall into a Schwarzschild black hole in a Fourier domain [50]. We set the initial condition of the radial wave function as

$$\Psi_{lm}^{(\text{odd/even})}\Big|_{t=0} = 0, \quad \frac{\partial \Psi_{lm}^{(\text{odd/even})}}{\partial t}\Big|_{t=0} = 0, \quad (3.1)$$

with the boundary condition that there is no incoming wave to our system. In concrete terms, we impose the outgoing wave boundary condition for the radial wave function at horizon and at a spatial infinity as

$$\Psi_{lm}^{(\text{odd/even})}\Big|_{r^*=r^*_{\text{in}}} = f(t+r^*),$$
 (3.2)

$$\Psi_{lm}^{(\text{odd/even})}\Big|_{r^*=r^*_{\text{out}}} = g(t-r^*), \quad (3.3)$$

where r_{in}^* and r_{out}^* are the inner and outer edge of the computational grid; f and g are arbitrary functions.

Note that the initial condition we choose (Eq. [3.1]) does not satisfy the linearized Einstein equations (Eq. [2.7]). However, the particle motion is unaffected by gravitational radiation in our test particle approximation, and hence, after a certain evolution time, the radial wave function should converge into an appropriate solution, which satisfies Eq. (2.7). Therefore, we simply ignore the early stage of the evolution throughout this paper.

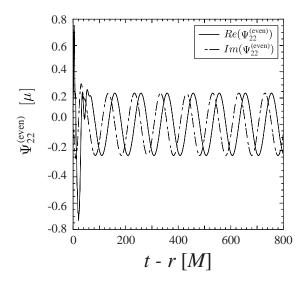


FIG. 1: Radial wave function of a test particle in a circular orbit at $R_c = 10M$. We only show the l = m = 2 mode, which is the dominant mode according to the observer in the equatorial plane at $R_{\rm obs} = 2000M$. We set the deviation parameter as $\sigma = 0.1M$. Solid and dash-dotted lines represent real and imaginary parts of the radial wave function, respectively.

We should carefully deal with the delta function $\delta(r - \hat{R})$, which appears in the source term [Eq. (2.7)]. One treatment is to approximate the delta function to a step function that only covers one grid cell in the null coordinates [24, 27]. The other is to adopt, as we do here, an approximate function to describe a delta function, which appears in the source term, as [37]

$$\delta(r - \hat{R}) = \frac{1}{\sqrt{\pi\sigma}} \exp\left[-\frac{(r - \hat{R})^2}{\sigma^2}\right], \qquad (3.4)$$

where σ is a deviation parameter. Note that Eq. (3.4) becomes exactly a delta function in the limit of $\sigma \to 0$.

We solve Eq. (2.7) in second order accuracy in space and time with the scheme based on two times iterated Crank-Nicholson method [47, 48]. We set the computational grid as $-1000M \le r_* \le R_{\rm obs} + 2000M$, where $R_{\rm obs}$ is the location of the observer in the equatorial plane. We also set the step-size for space and time as $\Delta r_* = 1M$ and $\Delta t = 0.5 \times \Delta r_*$, which satisfies the Courant condition. Although we vary the location of the inner boundary $r_* \le -1000M$, the difference of gravitational wave amplitude is within the round-off error.

We examine the dependence of the deviation parameter σ to the waveform and find that the waveform does not largely depend on the parameter for $\sigma \geq \Delta r_*$. However, it does largely depends on the parameter for $\sigma < \Delta r_*$. The reason is that when σ is less than Δr_* , we have an uncertainty to specify the location of a test particle due to the less spatial grid resolution. Therefore, we fix $\sigma = \Delta r_*$.

A. Circular orbits

We compute the radial wave function from a test particle in a circular orbit at $R_c = 10M$ in Fig. 1, where R_c is the radius of the orbit. We set the deviation parameter as $\sigma = 0.1M$ and set the location of the observer at $R_{\rm obs} = 2000M$. We only show the l = m = 2mode, which is the dominant one for the observer in the equatorial plane. We find a burst in the early stage of the evolution, which comes from the inappropriate initial condition we imposed (Eq. [3.1]). Since the source term of Eq. (2.7) is unaffected by our initial condition, we simply ignore the unphysical burst in the wave function.

We vary the location of the observer $R_{\rm obs}$ to investigate the radius which is numerically regarded as infinity in Fig. 2. We only compute l = m = 2 mode, and vary the deviation parameter σ . It is clearly shown in Fig. 2 that the amplitude becomes almost constant when $R_{\rm obs} \geq 2000M$, irrespective of the deviation parameter σ . Hereafter, we set the location of the observer at $R_{\rm obs} \geq 2000M$.

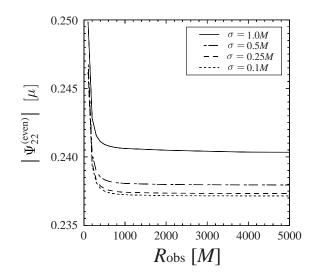


FIG. 2: The amplitude of the radial wave function as a function of the location of the observer $R_{\rm obs}$. We only show the l = m = 2 mode. Solid, dash-dotted, dashed, dotted lines denote the deviation parameters $\sigma = 1.0M$, 0.5M, 0.25M, 0.1M, respectively.

We compare our numerical results with the ones of 5.5 post-Newtonian expansion [49] at two different radii, i.e., $R_c = 7M$ and 10*M*. The energy flux of gravitational waves $(dE_{\rm gw}/dt)^{\rm (PN)}$ from the analytical calculational

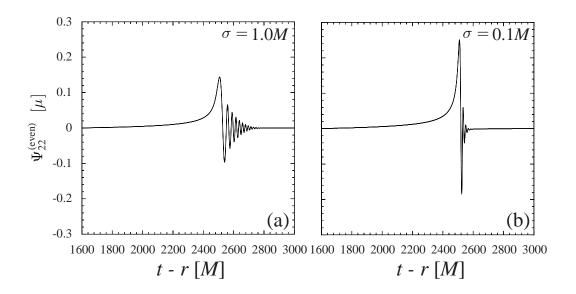


FIG. 3: Radial wave function of a test particle falling radially into a Schwarzschild black hole at $R_{obs} = 7000M$. We only show the l = m = 2 mode. The deviation parameters σ are (a) 1.0M and (b) 0.1M, respectively. The parameters of oscillation frequency and the damping rate of the quasi-normal ringing are $(M\omega, M/\tau) = (a) (0.193, 0.015)$, (b) (0.324, 0.063), respectively.

tion (Eq. [3.1] of Ref. [49]) is that

$$\left(\frac{dE_{\rm gw}}{dt}\right)^{\rm (PN)} = \begin{cases} 3.92 \times 10^{-5} (\mu/M)^2 & \text{for } R_c = 7M.\\ 6.13 \times 10^{-5} (\mu/M)^2 & \text{for } R_c = 10M. \end{cases}$$
(3.5)

Our energy flux for four different deviation parameters σ at $R_{\rm obs} = 2000M$ is summarized in Table I. We sum up the index of the spherical harmonics l from 2 to 6. From Table I, we find that the deviation from the results of 5.5 post-Newtonian expansion becomes small when the deviation parameter σ becomes small. Since we treat the delta function as Gaussian distribution (Eq. [3.4]) in the source term, the physical picture of the source is quite different from one to the other. The delta function is represented as a black hole, while the Gaussian distribution is regarded as a star. It is certainly true that this difference disappears within the limit of $\sigma \to 0$. We therefore conclude that for a circular orbit our code has good accuracy for $\sigma \lesssim 0.5M$ within the relative error of few percent in the energy flux.

B. Free fall orbits

Next we compute gravitational waves from a test particle falling into a Schwarzschild black hole. We show the radial wave function of l = m = 2 mode at $R_{obs} = 7000M$ in Fig. 3. Instead of following the geodesics of a particle from infinity, we put an in-fall velocity at $r = r_{int}$ of $v \equiv dr_*/dt = -\sqrt{2M/r_{int}}$ derived from Eqs. (2.4) and (2.5). We also vary the initial radius of the test particle r_{int} in the range of $200M \leq r_{int} \leq 3000M$, and find that the total amount of radiated energy is in the

TABLE I: Comparison of our numerical results with the results of 5.5 post-Newtonian expansion (Eq. [3.5]).

	-		(_ 1 3)
$R_{\rm c}{}^a$	σ^{b}	$dE_{\rm gw}/dt \ [\mu^2/M^2]^c$	relative error $[\%]$
7M	1.00M	4.15×10^{-5}	5.87
7M	0.50M	4.04×10^{-5}	3.06
7M	0.25M	4.01×10^{-5}	2.30
7M	0.10M	4.00×10^{-5}	2.04
10M	1.00M	6.35×10^{-5}	3.59
10M	0.50M	6.20×10^{-5}	1.14
10M	0.25M	6.16×10^{-5}	0.489
10M	0.10M	6.15×10^{-5}	0.326

 ${}^{a}R_{c}$: Radius of the orbit

 ${}^{b}\sigma$: Deviation parameter

 $^{c}dE_{\rm gw}/dt$: Energy flux of gravitational waves

relative error range of 0.001%. The radiated energy is determined by the integration of Eq. (2.23) in the range of $1600M \leq t - r \leq 3000M$ in Fig. 3. It is clearly shown in Fig. 3 that when the deviation parameter σ becomes small, the burst amplitude becomes large and the damping rate of the ring down becomes large. The oscillation frequency of the quasi-normal ringing with small σ is also larger than that with large σ .

We compare our result with well-known one calculated in a frequency domain [50]. The radiated energy $E_{\rm gw}$ for the l = 2 mode is $E_{\rm gw} = 9.2 \times 10^{-3} (\mu^2/M)$ in Ref. [50]. Our results are summarized in Table II. We have the

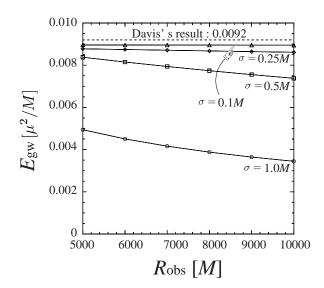


FIG. 4: Radiated energy of gravitational waves from a radially in-falling particle into a Schwarzschild black hole for the l = 2 mode. Circle, square, diamond, and triangle denote $\sigma = 1.0M, 0.5M, 0.25M$, and 0.1M, respectively. The dotted line represents the numerical result of Ref. [50].

TABLE II: Comparison of our numerical results with the results of a free fall orbit (l = 2 mode) [50].

$R_{\rm obs}$	σ	$E_{\rm gw} \left[\mu^2/M\right]$	relative error [%]
5000M	1.00M	4.94×10^{-3}	46.3
5000M	0.50M	8.38×10^{-3}	8.91
5000M	0.25M	8.78×10^{-3}	4.57
5000M	0.10M	8.96×10^{-3}	2.61
7000M	1.00M	4.17×10^{-3}	54.7
7000M	0.50M	7.94×10^{-3}	13.7
7000M	0.25M	8.71×10^{-3}	5.33
7000M	0.10M	8.95×10^{-3}	2.72

same behavior as in the case of a circular orbit that the error is small as the deviation parameter becomes small. However, the relative error is larger than in the case of a circular orbit because a particle moves close to the black hole horizon, where the gravitational field is strong. We also set the observer quite far from the source in order to distinguish easily between the unphysical burst and the physical waveform. In fact, we integrate to compute the radiated energy in the range of $1600M < t - r_* < 3000M$. Note that the radiated energy is irrespective of the variation of the range of integration. In Fig. 4, we also show the dependence of the $l = 2 \mod E_{\rm gw}$ on the location of the observer $R_{\rm obs}$. We set the observer as $R_{\rm obs} > 5000M$ since the inappropriate initial condition disturbs the burst of the waveform. From Fig. 4, we find

that the total radiated energy for $\sigma = 1.0M$ and 0.5Mare quite different from that found by Davis *et al.* [50] and this is irrespective of the location of the observer. The waveform with a large deviation parameter does not represent the quasi-normal ringing from a point particle.

From the comparison of our two numerical results with the two cases, we confirm that our code has an ability to handle gravitational waves from a particle in a free fall orbit and in a bounded orbit. We also find that we should set the parameter sets as $R_{\rm obs} \geq 5000M$ and $\sigma \leq 0.25M$.

IV. GRAVITATIONAL WAVE FROM A DUST DISK

A. Construction of a dust disk

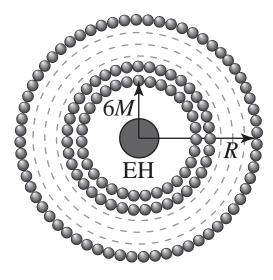


FIG. 5: Illustration of our disk composed of test particles in a Schwarzschild black hole. EH and R represent the event horizon and the outermost radius of the disk, respectively.

Here we explain our method for constructing a dust disk in Schwarzschild spacetime. We make five assumptions for constructing a dust disk as follows:

- 1. A disk has no self-interaction with each component; namely, a disk is composed of test particles.
- 2. A disk is thin so that the only components are located in the equatorial plane of a Schwarzschild black hole.
- 3. The density distribution for each radius of the disk is uniform so that it is considered as a uniform ring for each radius.

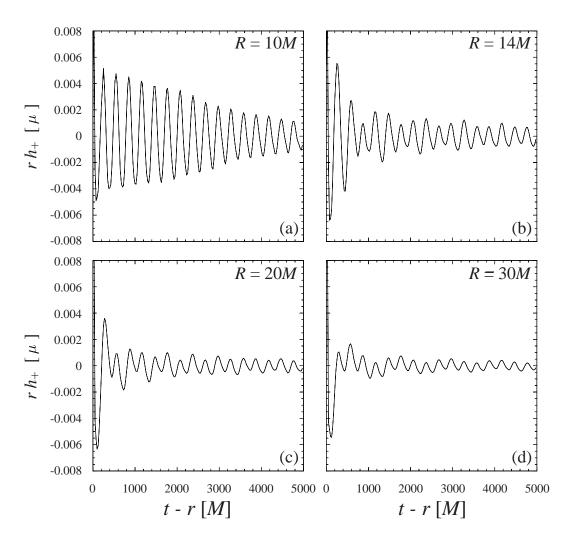


FIG. 6: Gravitational waveform from a dust disk at $R_{obs} = 5000M$ with constant density for four different disk radii, i.e., R = (a) 10*M*, (b) 14*M*, (c) 20*M*, and (d) 30*M*.

- 4. Each radius of the ring has a Keplerian orbit, that is to say, a circular orbit.
- 5. A disk is dynamically and radially stable.

From Assumption 5, our disk is only located outwards of the innermost stable circular orbit of a test particle in Schwarzschild spacetime. We show a brief picture of our disk in Fig. 5. Note that the disk is composed of test particles (from Assumption 1) in a circular orbit at each radius. Since we have a symmetry in the azimuthal direction of the particle motion, we can construct a ring from test particles using Assumption 3. Then, we compose a disk from rings.

We assume the mass distribution of the ring m(r) at radius r as

$$m(r) = 2\pi C \mu r^{1-n},$$
 (4.1)

where C, μ , and n represent the normalization constant, the rest mass of a test particle, and the factor of the mass distribution, respectively. Note that n = 0 denotes the constant mass density distribution of the disk. The total mass of the disk μ_{disk} is

$$\mu_{\text{disk}} = \int_{6}^{R} dr \ m(r)$$

=
$$\begin{cases} \frac{2}{2-n} \pi C \mu (R^{2-n} - 6^{2-n}) & (n \neq 2). \\ 2\pi C \mu (\ln R - \ln 6) & (n = 2). \end{cases} (4.2)$$

In order to construct a disk numerically from a ring, we set each ring at the location which satisfies the energy

$$\tilde{E}_{\rm p}^{j} = \tilde{E}_{\rm p}^{1} + \frac{j-1}{N_{\rm d}-1} (\tilde{E}_{\rm p}^{N_{\rm d}} - \tilde{E}_{\rm p}^{1}) \quad (j = 1, \cdots, N_{\rm d}), \ (4.3)$$

where $\tilde{E}_{\rm p}^1$ is the energy at r = 6M, $\tilde{E}_{\rm p}^{N_{\rm d}}$ is the energy at r = R, R is the radius of the disk, and $N_{\rm d}$ is the number of the rings.

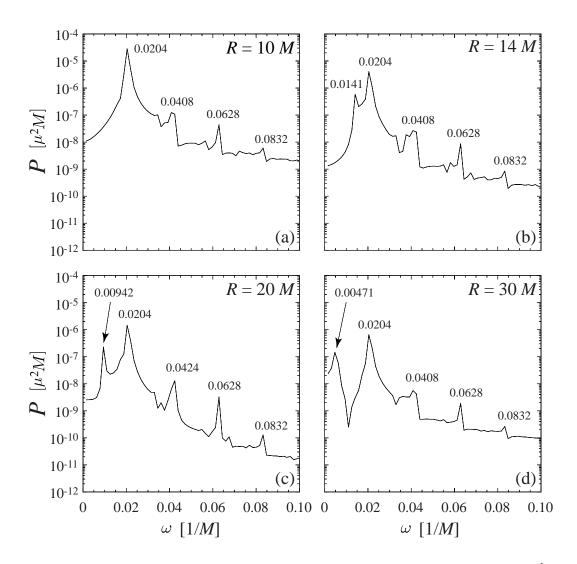


FIG. 7: The power spectrum of the gravitational waveform in Fig. 6. We extract the time range of $1000M \lesssim t - r \lesssim 5000M$ to compute the power spectrum. The radius of the disk R is (a) 10M, (b) 14M, (c) 20M, (d) 30M. The values correspond to the peaks of the spectrum.

In order to initiate the radial motion of a dust disk, we slightly deplete the angular momentum of each ring. Note that we maintain the energy conserved during the depletion. Therefore, we still follow the geodesic equation for a ring after the depletion.

B. Gravitational wave from a dust disk

Since we neglect the interaction between each component of the disk, gravitational waves emitted from the disk are obtained by superposing the waves emitted from each ring of mass $2\pi\mu r$, where r is the radius of the ring. For each gravitational wave emitted from each ring, we impose the same initial condition (Eq. [3.1]) and the same boundary condition (Eqs. [3.2] and [3.3]) as we used for the case of a test particle. In order to avoid the wave reflection at the boundary after a long evolution, we take the spatial grid as $-5000M \le r_* \le 10000M$. We also set the observer at $R_{\rm obs} = 5000M$. The radial wave function of gravitational waves $\Psi_l^{\rm (disk)}$ is given by

$$\Psi_{l}^{(\text{disk})}(t,r) = \frac{1}{\mu_{\text{disk}}} \int_{6}^{R} dr_{0} \ m(r_{0}) \ \Psi_{l0}^{(\text{odd/even})} \Big|_{r(0)=r_{0}},$$
(4.4)

where r_0 represents the radius of the ring at t = 0. Only the m = 0 mode contributes to the gravitational waves from the ring due to its axisymmetric nature, where m is an index of spherical harmonics Y_{lm} . Therefore the amplitude of the gravitational wave is zero until the angular momentum is depleted. We only take the l = 2 mode into consideration because it is the dominant mode for the observer in the equatorial plane.

We define the power spectrum of the gravitational

waveform as

$$P(\omega) = \lim_{T \to \infty} \frac{1}{T} \left| \int_{-T/2}^{T/2} [h_+(t) - ih_\times(t)] e^{-i\omega t} dt \right|^2, \quad (4.5)$$

where ω is a frequency. In our computation, we choose as large a T as possible, namely T = 4000M, assuming that the phase difference apart from the periodic waves at the edge of the integration should be negligible. Note that we do not even integrate one long period of the wave in Fig. 6 (a) and Fig. 9 (a) (b) (c). The valid frequency range of the power spectrum is several $\times (2\pi/T) \lesssim \omega$, namely $0.005 \lesssim M\omega$, in all our computations.

1. Constant rest mass density distribution

First we assume that the rest mass density distribution of the disk is uniform, namely n = 0 in Eq. (4.1). We vary the outermost radius of the disk as R = 10M, 14M, 20M, and 30M. We deplete 1% of the angular momentum of each ring at (t - r)/M = 0 to initiate the radial motion. As a matter of fact, the innermost radially stable fragments of the disk approach $r \sim 7.85M$. We show the gravitational waveform from a dust disk in Fig. 6. Since a uniform ring with a circular orbit retains an axisymmetric nature in the system, the system does not emit gravitational waves before the depletion.

We choose $N_d = 50$, 100, 175, and 300 for R = 10M, 14M, 20M, and 30M, respectively, so that the step-size of the integration in Eq. (4.4) should be the same. The first burst in the waveform is regarded as an inappropriate choice of the initial condition, as we mentioned in Sec. III.

Since the waveforms (except for the disk with R = 10M) are very similar to each other, it is difficult to obtain information on the disk solely from the waveforms. However, we find that there is a clear difference in the power spectrum of a gravitational waveform, varying the radius of the disk (Fig. 7). Note that the spectrum of Fig. 7 is calculated from the waveforms of Fig. 6. To construct a power spectrum, we take the data set of a waveform in the range of $1000M \leq t - r \leq 5000M$. The value in Fig. 7 corresponds to the frequency $M\omega$ of each peak. From these power spectra, the peak frequencies are almost the same, irrespective of the disk radius. However, for R = 14M, 20M, and 30M there is another peak frequency, which is lower than the frequency of the first peak in the case where R = 10M.

In order to understand the peak frequencies in the power spectra, we calculate the characteristic frequency of a particle around a Schwarzschild black hole. We summarize the characteristic frequencies of gravitational waves from a test particle with 1% depletion of the angular momentum from a circular orbit in Table III. From

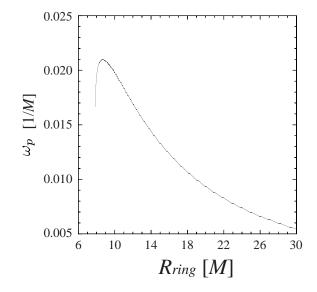


FIG. 8: Radial frequency ω_p of the particle as a function of initial location R_{ring} .

Fig. 7 and Table III, the peak frequency $M\omega = 0.0204$, which appears in all disk models, corresponds to the characteristic frequency of a ring $\omega_{\rm gw}$ of $R_{\rm ring} = 8M$ and 10M, and another peak frequency lower than $M\omega =$ 0.0204 corresponds to the characteristic frequency of a particle at the outermost edge of the disk. Note that the peak frequencies above $M\omega = 0.0204$ correspond to the higher-order frequency of $M\omega = 0.0204$. In fact, the corresponding frequencies have the following rule: 0.0408 = 0.0204×2 , $0.0628 \approx 0.0204 \times 3$, $0.0832 \approx 0.0204 \times 4$.

TABLE III: Relationship between the initial location of the ring and the characteristic frequency of gravitational waves from a ring.

$R_{\mathrm{ring}}{}^c [M]$	$M\omega_{\rm gw}{}^d$
8.0	0.0204
10.0	0.0204
14.0	0.0141
20.0	0.00942
30.0	0.00471

 $^{c}R_{\rm ring}$: Radius of the ring

 ${}^{d}M\omega_{\rm gw}$: Characteristic frequency of gravitational waves from a ring induced by 1% depletion of the angular momentum.

The peak of the frequency below $M\omega = 0.0204$ comes from the ring at the outer edge of the disk, and the peak at $M\omega = 0.0204$ comes from the ring at the inner edge of the disk. The reason for no peak at the frequency below $M\omega = 0.0204$ of a disk with R = 10M is that the frequency corresponding to R = 10M is the same as that of

0.008 n = 0.5, R = 10Mn = 1.0, R = 10Mn = 2.0, R = 10M0.006 0.004 $r h_+ [\mu]$ 0.002 0 -0.002 -0.004 -0.006 (a) (b)(c)-0.008 0.008 n = 0.5, R = 30Mn = 1.0, R = 30Mn = 2.0, R = 30M0.006 0.004 $r h_+ [\mu]$ 0.002 0 -0.002 -0.004 -0.006 (d) (f) (e)-0.008 1000 3000 4000 5000 0 1000 3000 4000 5000 0 1000 4000 0 2000 2000 2000 3000 5000 t - r[M]t - r [M]t - r[M]

FIG. 9: Gravitational waveform of a dust disk as a function of t-r. The parameters (n, R) are (a) (0.5, 10M), (b) (1.0, 10M), (c) (2.0, 10M), (d) (0.5, 30M), (e) (1.0, 30M), (f) (2.0, 30M). We set the observer in the equatorial plane at $R_{obs} = 5000M$.

the peak at $M\omega = 0.0204$. The phase cancellation effect plays a role in the emission of gravitational waves from the rings between the two edges of the disk. Therefore, it is possible to determine the radius of a dust disk from the power spectrum if the disk radius is $\gtrsim 12M$.

The characteristic frequency $\omega_{\rm gw}$ coincides with the radial frequency ω_p of a particle at $r = R_{\rm ring}$ due to the axisymmetric motion of the disk that corresponds to the m = 0 mode. In Fig. 8, we plot the relation between the radial frequencies ω_p of the particle at $R_{\rm ring}$ and initial particle radius $R_{\rm ring}$. Note that we deplete 1% of the angular momentum of the ring to initiate the radial motion. Although the frequency ω_p does not coincide well with $\omega_{\rm gw}$, the two have a good correspondence. As mentioned above, because a peak corresponds to ω_{gw} at $R_{ring} = R$ in the power spectrum of gravitational waves, it is expected that we can determine the radius of a dust disk using the relation between ω_p and $R_{\rm ring}$. The quasi-normal ringing in the waveform represents the character of black hole; we can determine the character of the central black hole from the ringing. In a dust disk system, however, we cannot find the quasi-normal ringing in the waveform because there is a continuous inflow of fragments into a Schwarzschild black hole. Therefore the ringing is canceled by the different phase of the wave generated by each inflow fragment.

2. Non-constant rest mass density distribution

Next we consider the non-constant mass density distribution of a dust disk, which means that the rest mass density of the outermost edge of the disk is lower than that of the innermost edge, i.e., n > 0. In Fig. 9, we show a waveform from a dust disk with R = 10M and R = 30M for n = 0.5, 1.0, and 2.0, respectively. For a disk with R = 10M, the waveform does not strongly depend on the distribution. For the disk models with R = 30M, the waveforms approach those of the disk models with R = 10M as n becomes larger. Therefore it is also difficult to obtain information on the disk from the observational waveforms. However, in the power spectra (Fig. 10), the frequency corresponds to the peak having the same feature as the one in the case where n = 0. Thus, the peak frequencies in the power spectrum correspond to those of gravitational waves from a ring at $R_{\rm ring} = R$ and at the inner region of the disk. Therefore, we conclude that we can determine the radius of the disk irrespective of the density distribution using the power spectrum of gravitational waves.

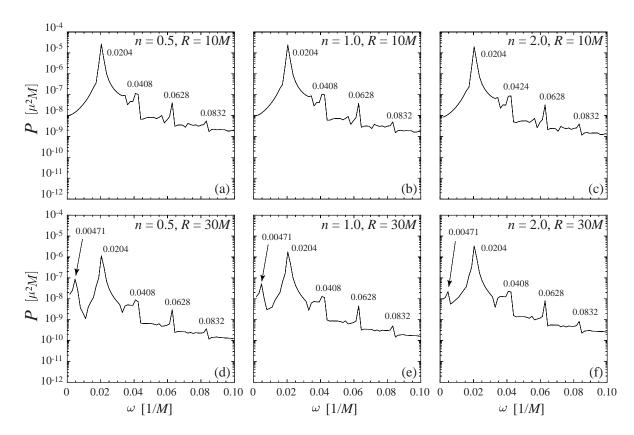


FIG. 10: Power spectrum of gravitational waveforms in Fig. 9. We extract the time range of $1000M \leq t - r \leq 5000M$ to compute the power spectrum. The values correspond to the peaks of the spectrum.

V. CONCLUSIONS

We study gravitational waves from a dust disk around a Schwarzschild black hole using a black hole perturbation approach in a time domain. We especially focus on whether we can obtain the radius of the disk from gravitational waves.

We find that it is difficult to obtain information on the dust disk only by the observational waveforms. However, it is possible to determine the radius of the disk using the power spectrum of gravitational waves, irrespective of its density distribution. Our conclusion is quite similar to the findings of Saijo and Nakamura [41, 42]. They claim that when a star is tidally disrupted by the central rotating black hole, we can determine the radius of the star from the spectrum of gravitational waves. In addition, there is also a peak corresponding to a frequency of gravitational waves from a particle located at the inner edge of the disk. Since the deviation of the inner edge of the disk from R = 6M is a consequence of the radiated angular momentum, we could estimate the amount of radiation from the radius deviating from the innermost circular orbit.

We also mention the target of the gravitational wave source and its detectability. The typical frequency and the strength in our dust disk model are

$$f = \frac{\omega}{2\pi} = 6.59 \times 10^{-4} \left(\frac{10^6 M_{\odot}}{M}\right) \left(\frac{M\omega}{0.0204}\right),$$
(5.1)

$$h = 4.78 \times 10^{-23} \left(\frac{1 \text{Mpc}}{r}\right) \left(\frac{M}{10^6 M_{\odot}}\right) \left(\frac{\mu/M}{10^{-6}}\right) \left(\frac{rh_+/\mu}{0.001}\right).$$
(5.2)

Therefore it is possible to detect gravitational waves from a dust disk oscillating around a supermassive black hole by LISA. We have only investigated the outermost radius of the disk up to $\sim 30M$ due to a limitation on computational time. However, our finding can be extrapolated into a

more general astrophysical situation, such as the black hole formation phase of a supermassive star collapse. In this phase, the collapse forms a supermassive black hole and a disk [51, 52], and the fragments of the disk could fall into the supermassive black hole due to some dissipative mechanism or instabilities of the fluid that lead to a different configuration. If the geometrical effect takes a dominant role in exciting the peak in the power spectrum of gravitational waves, it could be one source generation scenario of gravitational waves useful for determining the size of the disk.

Acknowledgments

It is our pleasure to thank Nobuyuki Kanda and Hideyuki Tagoshi for their variable advice. HS gratefully

- B. C. Barish, in Proceedings of the 17th International Conference on General Relativity and Gravitation, edited by B. Nolan (World Scientific, 2005), in press; http://www.dcu.ie/~nolanb/gr17.htm
- [2] C. Cutler and K. S. Thorne, in *Proceedings of the 16th International Conference of General Relativity and Gravitation*, edited by N. T. Bishop and S. D. Maharaj (World Scientific, New Jersey, 2002), p. 72.
- [3] J. Kormendy, in Carnegie Observatories Centennial Symposium. 1: Coevolution of Black Holes and Galaxies, edited by L. C. Ho (Cambridge Univ. Press, Cambridge, 2004), p. 1.
- [4] F. Melia and H. Falcke, Annu. Rev. Astron. Astrophys. 39, 309 (2001).
- [5] J. M. Jackson, N. Geis, R. Genzel, A. I. Harris, S. Madden, A. Poglitsch, G. J. Stacey, and C. H. Townes, Astrophys. J. **402**, 173 (1993).
- [6] S. Komossa, J. Halpern, N. Schartel, G. Hasinger, M. Santos-Lleo, and P. Predehl, Astrophys. J. 603, L17 (2004).
- [7] J. P. Halpern, S. Gezari, and S. Komossa, Astrophys. J. 604, 572 (2004).
- [8] C. R. Evans and C. S. Kochanek, Astrophys. J. 346, L13 (1989).
- [9] B. Carter and J. -P. Luminet, Astron. Astrophys. 121, 97 (1983).
- [10] B. Carter and J. -P. Luminet, Mon. Not. R. Astron. Soc. 212, 23 (1985).
- [11] A. Khokhlov, I. D. Novikov, and C. J. Pethick, Astrophys. J. 418, 163 (1993); 418, 181 (1993).
- [12] J. A. Marck, A. Lioure, and S. Bonazzola, Astron. Astrophys. **306**, 666 (1996).
- [13] S. Ayal, M. Livio, and T. Piran, Astrophys. J. 545, 772 (2000).
- [14] P. Laguna, W. A. Miller, W. H. Zurek, and M. B. Davies, Astrophys. J. 410, L83 (1993).
- [15] B. Mashhoon, Astrophys. J. **197**, 705 (1975).
- [16] L. G. Fishbone, Astrophys. J. **185**, 43 (1973).
- [17] V. P. Frolov, A. M. Khokhlov, I. D. Novikov, and C. J. Pehick, Astrophys. J. 432, 680 (1994).
- [18] M. Shibata, Prog. Theor. Phys. 96, 917 (1996).

acknowledges helpful discussion with Shijun Yoshida. We also thank Peter Musolf for his critical reading of our manuscript. This work was supported in part by MEXT Grant-in-Aid for young scientists (No. 200200927). Numerical computations were carried out on the Pentium-4 type machines of the Astrophysics and Cosmology Group, Waseda University.

- [19] P. Diener, V. P. Frolov, A. M. Khokhlov, I. D. Novikov, and C. J. Pehick, Astrophys. J. 479, 164 (1997).
- [20] L. G. Cannizo, H. M. Lee, and J. Goodman, Astrophys. J. 351, 38 (1990).
- [21] M. Sasaki and H. Tagoshi, Living Rev. Relativity 6, 6 (2003).
- [22] T. Nakamura, K. Oohara, and Y. Kojima, Prog. Theor. Phys. Suppl. 90, Parts II and III (1987).
- [23] C. O. Lousto and R. H. Price, Phys. Rev. D 55, 2124 (1997).
- [24] C. O. Lousto and R. H. Price, Phys. Rev. D 56, 6439 (1997).
- [25] C. O. Lousto and R. H. Price, Phys. Rev. D 57, 1073 (1998).
- [26] C. Gundlach, R. H. Price, and J. Pullin, Phys. Rev. D 49, 883 (1994); 49, 890 (1994).
- [27] K. Martel and E. Poisson, Phys. Rev. D 66, 084001 (2002).
- [28] K. Martel, Phys. Rev. D 69, 044025 (2004).
- [29] E. Poisson, Phys. Rev. D 70, 084044 (2004).
- [30] W. Krivan, P. Laguna, P. Papadopoulos, and N. Andersson, Phys. Rev. D 56, 3395 (1997).
- [31] R. López-Alemán, G. Khana, and J. Pullin, Class. Quantum Grav. 20, 3259 (2003).
- [32] G. Khana, Phys. Rev. D 69, 024016 (2004).
- [33] N. Andersson and K. D. Kokkotas, Phys. Rev. Lett. 77, 4134 (1996).
- [34] G. Allen, N. Andersson, K. D. Kokkotas, and B. F. Schutz, Phys. Rev. D 58, 124012 (1998).
- [35] G. Allen, N. Andersson, K. D. Kokkotas, P. Laguna, J. A. Pullin, and J. Ruoff, Phys. Rev. D 60, 104021 (1999).
- [36] J. Ruoff, Phys. Rev. D 63, 064018 (2001).
- [37] J. Ruoff, P. Laguna, and J. Pullin, Phys. Rev. D 63, 064019 (2001).
- [38] J. Ruoff and K. D. Kokkotas, Mon. Not. R. Astron. Soc. 328, 678 (2001).
- [39] J. Ruoff, A. Stavridis, and K. D. Kokkotas, Mon. Not. R. Astron. Soc. **332**, 676 (2002).
- [40] M. Vallisneri, Phys. Rev. Lett. 84, 3519 (2000).
- [41] M. Saijo and T. Nakamura, Phys. Rev. Lett. 85, 2665

(2000).

- [42] M. Saijo and T. Nakamura, Phys. Rev. D 63, 64004 (2001).
- [43] T. Bogdanović, M. Eracleous, S. Mahadevan, S. Sigurdsson, and P. Laguna, Astrophys. J. 610, 707 (2004).
- [44] S. Kobayashi, P. Laguna, E. S. Phinney, and P. Meszaros, Astrophys. J. 615, 855 (2004).
- [45] T. Regge and J. A. Wheeler, Phys. Rev. 108, 1063 (1957).
- [46] F. J. Zerilli, Phys. Rev. D 2, 2141 (1970); Phys. Rev. Lett. 24, 737 (1970).
- [47] W. H. Press, B. P. Flannery, S. A. Teukolsky, and

W. T. Vetterling, *Numerical Recipes in Fortran* (Cambridge Univ. Press, Cambridge, 1992), Chap. 19.2.

- [48] S. A. Teukolsky, Phys. Rev. D 61, 087501 (2000).
- [49] T. Tanaka, H. Tagoshi, and M. Sasaki, Prog. Theor. Phys. 96, 1087 (1996).
- [50] M. Davis, R. Ruffini, W. H. Press, and R. H. Price, Phys. Rev. Lett. 27, 1466 (1971).
- [51] M. Saijo, T. W. Baumgarte, S. L. Shapiro, and M. Shibata, Astrophys. J. 569, 349 (2002).
- [52] M. Shibata and S. L. Shapiro, Astrophys. J. 572, L39 (2002).