Search for New Physics in Lepton + Photon + X Events with 929 pb⁻¹ of $p\bar{p}$ Collisions at \sqrt{s} = 1.96 TeV

A.Loginov *

ITEP, Moscow

June 12, 2021

Abstract

We present results of a search in $929 \pm 56 \text{ pb}^{-1}$ of $p\bar{p}$ collisions at 1.96 TeV for the anomalous production of events containing a charged lepton (ℓ , either eor μ) and a photon (γ), both with high transverse momentum, accompanied by additional signatures, X, including missing transverse energy ($\not\!\!\!E_T$) and additional leptons and photons. We use the same selection criteria as in the previous CDF Run I search, but with an order-magnitude larger data set, a higher $p\bar{p}$ collision energy, and the CDF II detector.

1 Introduction

The signature of high- E_T [1] leptons and photons $(\ell \gamma + X)$ appears in a variety of physics beyond the Standard Model (SM) [2], so called New Physics (NP) scenarios, such as Technicolor, Gauge-Mediated Supersymmetry, LED.

While it is good to be guided by theory, one should also remain open to the unexpected. Therefore we use the technique of a Signature-Based Search, and look for significant deviations from the SM [3, 4] in $\ell\gamma + X$ events, which include the production of fundamental particles, such as γ , Z^0 , W^{\pm} .

In Run I, in a sample of 86 pb⁻¹ of $p\bar{p}$ collisions at an energy of 1.80 TeV, the CDF experiment observed a single clean event consistent with having a pair of high-E_T electrons, two high-E_T photons, and large \not{E}_T [3]. A subsequent search for 'cousins' of the $ee\gamma\gamma\not{E}_T$ signature in the inclusive signature $\ell\gamma + X$ found 16 events with a SM expectation of 7.6 \pm 0.7 events, corresponding in likelihood to a 2.7 σ effect [4].

^{*} For the CDF Collaboration

In this proceedings we report the preliminary results of extending the Run II $\ell\gamma + X$ search [5] to the full data set taken during the period March 2002 through February, 2006, an exposure of $929 \pm 56 \text{ pb}^{-1}$. We also present the details of the results for the $e\mu\gamma + X$ signature.

2 The CDF II Detector

3 Selection of $\ell\gamma + X$ Events

The identification of leptons and photons is essentially the same as in the Run I search [4], with only minor technical changes. The identification criteria for the results for the full dataset presented here are identical to those used for the first third, presented in Refs [5].

Inclusive $\ell \gamma$ events are selected by requiring a central ($|\eta| \lesssim 1.0$) γ candidate with $E_{T}^{\gamma} > 25$ GeV and a central e or μ with $E_{T}^{\ell} > 25$ GeV.

Additional leptons in the central region are required to have $E_T^{\ell} > 20 \text{ GeV}$, and electrons in endplug calorimeters should have $E_T^e > 15 \text{ GeV}$.

Missing transverse energy $\not\!\!\!E_T$ is calculated from the calorimeter tower energies in the region $|\eta| < 3.6$. Corrections are then made to the $\not\!\!\!E_T$ for non-uniform calorimeter response [12] for jets with uncorrected $E_T > 15$ GeV and $\eta < 2.0$, and for muons with $p_T > 20$ GeV.

Because we are looking for processes with small cross sections, and hence

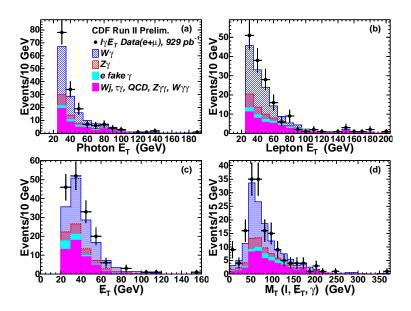
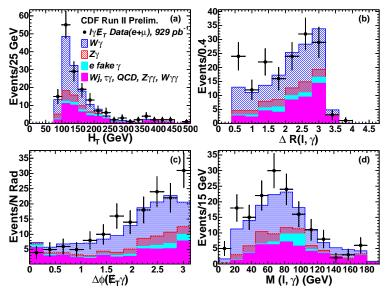


Figure 1: The distributions for events in the $\ell \gamma \not\!\!\!E_T$ sample (points) in a) the E_T of the photon; b) the E_T of the lepton (e or μ); c) the missing transverse energy, $\not\!\!\!E_T$; and d) the transverse mass of the $\ell \gamma \not\!\!\!E_T$ system. The histograms show the expected SM contributions, including estimated backgrounds from misidentified photons and leptons.



small numbers of measured events, we use larger control samples to validate our understanding of the detector performance and to measure efficiencies and backgrounds.

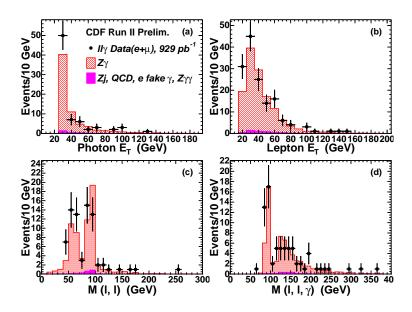
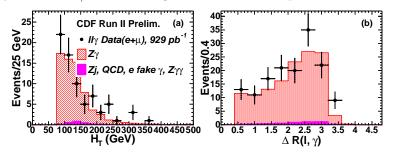
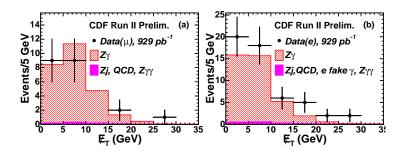


Figure 3: The distributions for events in the $\ell\ell\gamma$ sample (points) in a) the E_T of the photon; b) the E_T of the leptons (two entries per event); c) the 2-body mass of the dilepton system; and d) the 3-body mass $m_{\ell\ell\gamma}$. The histograms show the expected SM contributions.



The electron and muon kinematic distributions are combined in Figures 1 and 2. There is very good agreement with the expected SM shapes [13].



A second search, for the $\ell\ell\gamma + X$ signature, is constructed by requiring another e or μ in addition to the "tight" lepton and the γ . The combined distributions for electrons and muons are shown in Figures 3 and 4 [13].

4 Standard Model Expectations

The dominant SM source of $\ell\gamma$ events is electroweak W and $Z^0\!/\gamma^*$ production along with a γ radiated from one of the charged particles involved in the process [15]. The number of such events is estimated using leading-order (LO) event generators [16, 17, 18]. Initial state radiation is simulated by the PYTHIA shower Monte Carlo (MC) code [19] tuned to reproduce the underlying event. The generated particles are then passed through a full detector simulation, and these events are then reconstructed with the same code used for the data. We have used both MADGRAPH [16] and COMPHEP[18] to simulate the triboson channels $W\gamma\gamma$ and $Z\gamma\gamma$. A correction for higher-order processes (K-factor) that depends on both the dilepton mass and photon $E_{\rm T}$ has been applied [20]. to $W\gamma$, $Z^0\gamma$, $W\gamma\gamma$ and $Z^0\gamma\gamma$.

The numbers of $\ell j + X$, $j \to \gamma$ events expected in the $\ell \gamma \gamma$ and $e \mu \gamma$ samples are determined by measuring the jet E_T spectrum in $\ell \gamma + jet$, $\ell + jets$ and

Table 1: A comparison of the numbers of events predicted by the SM and the observations for the $\ell \gamma \not\!\!\!E_T$ signature. The SM predictions are dominated by $W \gamma$ and $Z^0 \gamma$ production [16, 17, 18]. Other contributions come from $W \gamma \gamma$ and $Z^0 \gamma \gamma$, leptonic τ decays, and misidentified leptons, photons, or $\not\!\!\!E_T$.

$\mathbf{CDF \ Run \ II \ Preliminary, \ 929 pb^{-1}}$					
Lepton+ Gamma $+ \not\!$					
Standard Model Source	$e\gamma ot\!$	$\mu\gamma \not\!$	$(e+\mu)\gamma \not\!$		
$W^{\pm}\gamma$	41.65 ± 4.84	29.85 ± 5.62	71.50 ± 10.01		
$Z^0/\gamma + \gamma$	3.65 ± 1.31	14.10 ± 2.36	17.75 ± 3.65		
$W^{\pm}\gamma\gamma$	0.32 ± 0.042	0.18 ± 0.025	0.50 ± 0.064		
$Z^0/\gamma + \gamma\gamma$	0.087 ± 0.012	0.38 ± 0.048	0.47 ± 0.058		
$t\bar{t}\gamma$	0.22 ± 0.029	0.13 ± 0.019	0.35 ± 0.045		
$Z^0 \rightarrow e^+e^-, e \rightarrow \gamma$	9.59 ± 0.76	—	9.59 ± 0.76		
Jet faking γ	21.5 ± 4.8	6.2 ± 3.6	27.7 ± 6.0		
$\tau\gamma$ contribution	2.15 ± 0.56	0.76 ± 0.24	2.91 ± 0.65		
QCD(Jets faking ℓ and $\not\!$	15.0 ± 4.12	0.0 ± 0.1	15.0 ± 4.12		
DIF (Decays-In-Flight)	—	2.3 ± 0.72	2.3 ± 0.72		
Total	$94.17 \pm 8.14(tot)$	$53.90 \pm 7.11(tot)$	$148.07 \pm 12.97(tot)$		
Observed in Data	96	67	163		

 $e\mu$ +jet samples, respectively, and then multiplying by the probability of a jet being misidentified as a photon, $P_{\gamma}^{jet}(E_{T})$, which is measured in data samples triggered on jets [15].

To estimate the numbers of $\ell e + X$, $e \to \gamma$ expected events we measure P_{γ}^{e} , the probability that an electron undergoes hard bremsstrahlung and is misidentified as a photon. P_{γ}^{e} is measured from the photon control sample. We then apply this misidentification rate to electrons in the $\ell e + X$ samples.

There is a muon background that we expect escapes the above method: a low-momentum hadron, not in an energetic jet, decays to a muon in a configuration that a high-momentum track is reconstructed from the initial track segment due to the hadron and the secondary track segment from the muon [22]. The contribution from this background is estimated by identifying tracks consistent with a "kink" in the COT.

5 Results

The predicted and observed totals for the $\ell \gamma \not\!\!\!E_T$ and $\ell \ell \gamma$ searches are shown in Tables 1 and 2, respectively. We observe 163 $\ell \gamma \not\!\!\!E_T$ events, versus the

contributions come from Z_{-TT} , and insidentified reproves, photons, of μ_T .					
CDF Run II Preliminary, 929pb^{-1}					
Multi-Lepton + Photon Predicted Events					
SM Source	$ee\gamma$	$\mu\mu\gamma$	$\ell\ell\gamma$		
$Z^0\gamma$	37.85 ± 4.65	25.55 ± 2.88	63.40 ± 7.48		
$Z^0\gamma\gamma$	0.72 ± 0.088	0.40 ± 0.050	1.12 ± 0.13		
Z^0 +Jet, jet faking γ	0.0 ± 1.20	0.0 ± 1.10	0.0 ± 1.60		
$Z^0 \rightarrow e^+e^-, e \rightarrow \gamma$	0.38 ± 0.11	—	0.38 ± 0.11		
QCD (Non-WZ) fakes	0.0 ± 0.20	0.0 ± 0.1	0.0 ± 0.20		
DIF (Decays-In-Flight)	—	0.0 ± 0.20	0.0 ± 0.20		
Total	$38.95 \pm 4.8(tot)$	$25.95 \pm 3.09(tot)$	$64.93 \pm 7.65(tot)$		
Observed	53	21	74		

CDF Run II Preliminary, 929pb^{-1}				
$e\mu$ + Photon + X Events				
Standard Model Source	$e\mu\gamma + X$			
$Z^0\gamma$	0.66 ± 0.088			
$W\gamma$	0.095 ± 0.18			
$Z^0\gamma\gamma$	0.057 ± 0.0054			
$W\gamma\gamma$	0.011 ± 0.0028			
$e\mu j, \ j \to \gamma$	0.05 ± 0.007			
$ee\mu, e \rightarrow \gamma$	0.063 ± 0.045			
$\tau\gamma$ contribution	0.089 ± 0.18			
Total	1.01 ± 0.33			
Observed	0			

In the $\ell\ell\gamma$ channel, we observe 74 events, versus an expectation of $64.93 \pm$ 7.65 events. There is no significant excess in either signature. The predicted and observed kinematic distributions for the $\ell\ell\gamma$ signature are compared in Figures 3, 4 and 5 [13].

The predicted and observed totals for the $\ell\gamma\gamma$ and $e\mu\gamma$ searches are shown in Tables 3 and 4, respectively. We observe no $\ell\gamma\gamma$ or $e\mu\gamma$ events, versus the expectation of 0.62 ± 0.15 and 1.01 ± 0.33 events, respectively.

	contribution comes nom misidentified photons.				
CDF Run II Preliminary, 929pb^{-1}					
Multi-Photon + Lepton Events					
SM Source	$e\gamma\gamma$	$\mu\gamma\gamma$	$\ell\gamma\gamma$		
$W^{\pm}\gamma\gamma$	0.021 ± 0.0043	0.015 ± 0.0034	0.036 ± 0.0055		
$Z^0\gamma\gamma$	0.045 ± 0.005	0.038 ± 0.005	0.083 ± 0.007		
$Z^0\gamma, e \rightarrow \gamma$	0.413 ± 0.116	-	0.413 ± 0.116		
$\ell j j, \ell \gamma j, j \! \rightarrow \! \gamma$	0.05 ± 0.05	0.05 ± 0.05	0.10 ± 0.10		
Total	0.53 ± 0.13	0.10 ± 0.05	0.62 ± 0.15		
Observed	0	0	0		

Table 4: A comparison of the numbers of events predicted by the SM and the observations for the $\ell\gamma\gamma$ signature. The SM predictions are dominated by $Z^0\gamma\gamma$ production [16, 18]. Dominant contribution comes from misidentified photons.

6 Conclusions

To test whether something new was really there in either the $\ell\ell\gamma\gamma\not\!\!\!E_T$ or $\ell\gamma\not\!\!\!E_T$ signatures in Run I, we have repeated the $\ell\gamma+X$ search with the same kinematic requirements as the Run I search, but with an exposure more than 10 times larger, $929 \pm 56 \text{ pb}^{-1}$, a higher $p\bar{p}$ collision energy, 1.96 TeV, and the CDF II detector [23].

With respect to the Run I $ee\gamma\gamma \not\!\!\!E_T$ event, we observe no $\ell\gamma\gamma$ events versus an expectation of 0.62 ± 0.15 events. We do find $3 \ell\ell\gamma$ events with $\not\!\!\!E_T > 25$ GeV, versus an expectation of 0.6 ± 0.1 events, corresponding to a likelihood of 2.4 %. We do not consider this significant, and there is nothing in these 3 events to indicate they are due to anything other than a fluctuation. The $ee\gamma\gamma\not\!\!\!\!E_T$ event thus remains a single event selected *a posteriori* as interesting, but whether it was from SM $WW\gamma\gamma$ production, a rare background, or a new physics process we cannot determine.

Lastly, we observe no $e\mu\gamma$ events, versus a SM expectation of 1.01 ± 0.33 events.

References

- [1] Transverse momentum and energy are defined as $p_T = p \sin \theta$ and $E_T = E \sin \theta$, respectively. Missing $E_T (\vec{E}_T)$ is defined by $\vec{E}_T = -\sum_i E_T^i \hat{n}_i$, where i is the calorimeter tower number for $|\eta| < 3.6$ (see Ref. [9]), and \hat{n}_i is a unit vector perpendicular to the beam axis and pointing at the ith tower. We correct \vec{E}_T for jets and muons. We define the magnitude $\vec{E}_T = |\vec{E}_T|$. We use the convention that "momentum" refers to pc and "mass" to mc^2 .
- [2] S.L. Glashow, Nucl. Phys. 22 588, (1961); S. Weinberg, Phys. Rev. Lett. 19 1264, (1967); A. Salam, Proc. 8th Nobel Symposium, Stockholm, (1979).
- [3] F. Abe *et al.* (CDF Collaboration), Phys. Rev. D **59**, 092002 (1999);
 F. Abe *et al.* (CDF Collaboration), Phys. Rev. Lett. **81**, 1791 (1998);
 D. Toback, Ph.D. thesis, University of Chicago, 1997.
- [4] D. Acosta *et al.* (CDF Collaboration), Phys. Rev. D 66, 012004 (2002);
 D. Acosta *et al.* (CDF Collaboration), Phys. Rev. Lett. 89, 041802 (2002);
 J. Berryhill, Ph.D. thesis, University of Chicago, 2000.
- [5] A. Abulencia *et al.* (CDF Collaboration), Phys. Rev. Lett. **97**, 031801 (2006); A. Loginov (for the CDF Collaboration), Eur.Phys.J. C **46**, Supplement 2, pp. 21-31 (2006); A. Loginov, Ph.D thesis, Institute for Theoretical and Experimental Physics, Moscow, Russia, September, 2006.
- [6] F. Abe *et al.* (CDF Collaboration), Nucl. Instrum. Methods A 271, 387 (1988).
- [7] A. Affolder *et al.*, Nucl. Instrum. Methods A **526**, 249 (2004).
- [8] A. Sill *et al.*, Nucl. Instrum. Methods A 447, 1 (2000); A. Affolder *et al.*, Nucl. Instrum. Methods A 453, 84 (2000); C.S. Hill, Nucl. Instrum. Methods A 530, 1 (2000).
- [9] The CDF coordinate system of r, φ , and z is cylindrical, with the z-axis along the proton beam. The pseudorapidity is $\eta = -\ln(\tan(\theta/2))$.
- [10] S. Kuhlmann *et al.*, Nucl. Instrum. Methods A **518**, 39, 2004.
- [11] The CMU system consists of gas proportional chambers in the region $|\eta| < 0.6$; the CMP system consists of chambers after an additional meter of steel, also for $|\eta| < 0.6$. The CMX chambers cover $0.6 < |\eta| < 1.0$.

- [12] A. Bhatti *et al.*, accepted to Nucl. Instrum. Methods, 2006.
- [13] There are no overflows in any of the figures in this paper.
- [14] S. Ambrosanio, G.L. Kane, G.D. Kribs, S.P. Martin, and S. Mrenna, Phys. Rev. D 55, 1372 (1997); B.C. Allanach, S. Lola, K. Sridhar, Phys. Rev. Lett. 89, 011801 (2002).
- [15] D. Acosta *et al.* (CDF Collaboration), Phys. Rev. Lett. **94**, 041803 (2005).
- [16] T. Stelzer and W. F. Long, Comput. Phys. Commun. 81, 357 (1994); F. Maltoni and T. Stelzer, JHEP 302, 27 (2003).
- [17] U. Baur, T. Han, and J. Ohnemus, Phys. Rev. D 48, 5140 (1993); J. Ohnemus, Phys. Rev. D 47, 940 (1993).
- [18] E. Boos et al. (The COMPHEP Collaboration), Nucl. Instrum. Methods A 534, 250, (2004).
- [19] T. Sjostrand, Comput. Phys. Commun. 82 (1994) 74; S. Mrenna, Comput. Phys. Commun. 101 (1997) 232.
- [20] U. Baur, T. Han and J. Ohnemus, Phys. Rev. D 48, 5140 (1993); U. Baur, T. Han and J. Ohnemus, Phys. Rev. D 57, 2823 (1998). Both the $W\gamma$ and $Z\gamma$ K-factors are fixed at 1.36 for generated $\ell\nu$ masses below 76 GeV and for generated $\ell^+\ell^-$ masses below 86 GeV. Above the poles the K-factors grow with E_T^{γ} to be 1.62 and 1.53 at $E_T^{\gamma} = 100$ GeV for $W\gamma$ and $Z\gamma$, respectively.
- [21] In each signature the background distribution is derived from the observed distribution; the background level can thus be seen to follow the data in the appropriate figures. The advantage of this procedure (as opposed to just cutting on the track isolation variable) for the low statistics on the tails of the distribution is that one can get some sense of the level of background from rare fragmentations of jets that may be topology dependent.
- [22] Decays before or after the COT volume result in a correct measurement of the momentum and are included in the other background estimate.
- [23] D. Acosta et al. (CDF Collaboration), Phys. Rev. D 71, 032001 (2005).