# THE VOLUME OF THE MODULI SPACE OF FLAT CONNECTIONS ON A NONORIENTABLE 2-MANIFOLD

NAN-KUO HO AND LISA C. JEFFREY

ABSTRACT. We compute the Riemannian volume on the moduli space of flat connections on a nonorientable 2-manifold, for a natural class of metrics. We also show that Witten's volume formula for these moduli spaces may be derived using Haar measure, and we give a new proof of Witten's volume formula for the moduli space of flat connections on an orientable surface using Haar measure.

### 1. Introduction

In [W] Witten defined and computed a volume on the moduli space of gauge equivalence classes of flat connections on a 2-manifold, using Reidemeister-Ray-Singer torsion (see e.g. [Fr]). When the 2-manifold is orientable, Witten proved that this volume is equal to the symplectic volume on the moduli space. However, when the 2-manifold is not orientable the moduli space does not have a symplectic form, so the interpretation of this volume has been unclear.

The moduli space of gauge equivalence classes of flat connections on a nonorientable 2-manifold turns out to be a Lagrangian submanifold of the moduli space of gauge equivalence classes of flat connections on the orientable double cover. In this article we compute its Riemannian volume for a natural class of metrics on the 2-manifold.

Acknowledgement: This article comprises part of the Ph.D. thesis of the first author, under the supervision of the second author. Both authors would like to thank Eckhard Meinrenken and Chris Woodward for useful conversations and insightful advice.

The second author was partially supported by NSERC.

## 2. A hyperbolic metric on the 2-manifold

2.1. **Preliminaries.** By the classification of 2-manifolds [Ma], all nonorientable 2-manifolds are obtained as the connected sum of a Riemann

Partially supported by grants from OGS and OGSST.

Partially supported by a grant from NSERC.

surface with either one or two copies of the real projective plane  $\mathbb{R}P^2$  (denoted P).

A Riemann surface with one boundary component and genus  $\geq 1$  always has a hyperbolic metric with constant curvature -1 [B]. For this reason we construct a metric on P-D (the Möbius band) for which the boundary is a geodesic and which is hyperbolic with constant curvature -1 at all but one point. We do this by gluing the edges of a geodesic hyperbolic triangle with two sides of equal length with opposite orientation: this process identifies all three vertices of the triangle, and the vertex becomes the point where the metric does not have constant curvature -1 (indeed, the metric is singular at this point).

Hence the connected sum of a Riemann surface with P has a metric which is hyperbolic at all but one point, and the connected sum of a Riemann surface with two copies of P has a metric which is hyperbolic at all but 2 points. To form  $RP^2$  with one disk removed, we identify  $\gamma_1$  with  $\gamma_2$  with the opposite orientation. Then the metric on the based moduli space on a  $RP^2$  with one disk removed is singular at the vertex. The identification map can be chosen to preserve dy (where y is the length from a chosen vertex of the triangle), although it clearly will not preserve y.

**Remark 1.** The reason why this procedure gives a metric on the 2-manifold formed by taking the connected sum of a Riemann surface of genus  $\ell > 0$  with P is that a Riemann surface of genus  $\ell > 0$  with one or two boundary components has a hyperbolic metric with constant curvature for which the boundary components are geodesics.

By Remark (1) there is a metric on the connected sum of a Riemann surface with  $RP^2$  which is hyperbolic everywhere except at the vertex.

We introduce a geodesic triangle  $\triangle$  in the upper half plane (equipped with a hyperbolic metric). Let G be a compact connected Lie group; the moduli space of flat connections on  $\triangle$  modulo based gauge transformations (i.e. gauge transformations which take the value 1 on the three vertices) can be identified with  $G \times G$ .

As shown in Figure 1, the geodesic triangle has one distinguished vertex  $x_0$  (which will serve as the origin for geodesic polar coordinates). The sides  $\gamma_1, \gamma_2, \gamma_3$  are geodesics. We introduce geodesic polar coordinates  $(\rho, \sigma)$  (using the hyperbolic metric on the upper half plane, which is assumed to contain the triangle) with  $x_0$  as the origin: here  $\rho$  is the

 $<sup>^{1}</sup>$ It is impossible to form a metric on P-D which has constant curvature -1 and for which the boundary is a geodesic: this would contradict the Gauss-Bonnet formula (see Section 4.5 of [dC]).

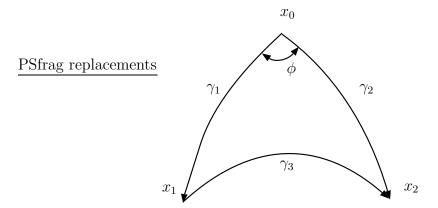


FIGURE 1. Hyperbolic geodesic triangle

distance from a chosen point and  $\sigma$  is the polar angle. It is assumed that the geodesic  $\gamma_1$  is defined by the equation  $\sigma = 0$ , and  $\gamma_2$  is defined by  $\sigma = \phi$  (where  $\phi$  is the angle at  $x_0$ ). The curves  $\gamma_1$  and  $\gamma_2$  have lengths  $L_1$  and  $L_2$ . The geodesic  $\gamma_3$  is specified by Coxeter's equation

(1) 
$$\coth \rho = \frac{\cos(\sigma - \sigma_0)}{\ell}, \text{ see [Cox] p.376},$$

where  $\ell$ ,  $\sigma_0$  are constants determined by the geodesic  $\gamma_3$ . Also,

$$\coth \rho = \frac{\cosh \rho}{\sinh \rho} = \frac{\cosh^2(\rho/2) + \sinh^2(\rho/2)}{2 \sinh(\rho/2) \cosh(\rho/2)} = \frac{1}{2} (\tau + \frac{1}{\tau})$$

for  $\tau = \tanh(\rho/2)$ . Thus,

$$(1 - \frac{\cos(\sigma - \sigma_0)}{\ell \tau})d\tau = \frac{-\sin(\sigma - \sigma_0)}{\ell}d\sigma.$$

By (1), it is clear that since  $\rho(\sigma = 0)$  must be equal to  $\rho(\sigma = \phi)$  for a hyperbolic geodesic triangle which will be glued to form P - D, we need  $\sigma_0 = \phi/2$ .

The moduli space of flat connections on P-D modulo gauge transformations which are trivial at one point on the boundary (corresponding to the vertices of the geodesic triangle) is equivalent to the subspace of the moduli space of flat connections on the geodesic triangle (modulo based gauge transformations) which correspond under an orientation reversing map which identifies two sides of the triangle. This is  $\operatorname{Hom}(\pi,G)$  where  $\pi=\pi_1(P-D)$ , in other words

$$\operatorname{Hom}(\pi,G) = \{(u,v) \in G \times G \mid u = v^2\} \cong G.$$

Here v is the holonomy along  $\gamma_1$  and  $-\gamma_2$ , while u is the holonomy along  $\gamma_3$ .

By definition, the holonomy of  $d\xi$  along  $\gamma_1$  is

(2) 
$$Hol_{\gamma_1}d\xi = \exp \int_{\gamma_1} d\xi = \exp(\xi(\rho = L_1, \sigma = 0) - \xi(\rho = 0, \sigma = 0)),$$

and its holonomy along  $\gamma_2$  is

(3) 
$$Hol_{\gamma_1}d\xi = \exp\int_{\gamma_2} d\xi = \exp(\xi(\rho = L_2, \sigma = 0) - \xi(\rho = 0, \sigma = \phi)).$$

We will study these holonomies once we have determined  $\xi$ .

We will study the corresponding metric on  $G \times G$ . Define <,> on  $G \times G$  to be

$$<(\xi_1,\xi_2),(\eta_1,\eta_2)>=:\int_{\triangle}Tr(d_A\xi\wedge*d_A\eta)$$

where  $\xi(\cdot)$  is a function on  $\triangle$  depending on  $\xi_1, \xi_2$ , and similarly  $\eta(\cdot)$ . Here,  $Tr(\cdot)$  represents the ad-invariant inner product on the Lie algebra, and  $(\xi_1, \xi_2) \in \mathfrak{g} \times \mathfrak{g}$ .

From now on (no matter what metric we are using), we only consider the inner product at A=0. The reason is that the metric  $\langle a,b \rangle = \int Tr(a \wedge *b)$  is ad-invariant (where \* denotes the Hodge star operator), and since the gauge action at the infinitesimal level is the adjoint action, this metric is invariant under the action of the gauge group and in particular under the action of the based gauge group. Since any flat connection is gauge equivalent to the trivial connection on a triangle, we only need to consider the inner product at A=0.

Recall that the hyperbolic metric in geodesic polar coordinates is

$$ds^2 = d\rho^2 + \sinh^2 \rho d\sigma^2$$

where  $\rho$  is the distance from a chosen point ( $x_0$  in Figure 1) and  $\sigma$  is the polar angle with respect to this point. Let \* denote the Hodge star operator on the 2-manifold; the star operator with respect to these polar coordinates is

$$*d\rho = \sinh \rho d\sigma, *d\sigma = \frac{-1}{\sinh \rho} d\rho$$

(see [B]). The first question is to characterize the function  $\xi$ . Recall that the metric is defined as the integral over the whole triangle, (take A=0 as in the previous paragraph)

$$<(\xi_1,\xi_2),(\eta_1,\eta_2)>=:\int_{\triangle}Tr(d\xi(p)\wedge*d\eta(p)).$$

By Stokes' theorem we know that

$$\begin{split} \int_{\triangle} Tr(d\xi \wedge *d\eta) &= \int_{\triangle} Tr[d(\xi \wedge *d\eta) - \xi d * d\eta] \\ &= \int_{\partial \triangle} Tr\xi * d\eta - \int_{\triangle} Tr\xi d * d\eta \end{split}$$

Thus, if we solve the equation

$$(4) d*d\xi = 0$$

the integral becomes a line integral around the boundary  $\partial \triangle$  and  $\xi(\rho, \sigma)$  is such that it satisfies equation (4). We want to find such  $\varepsilon$ .

We use the substitution

$$u(\rho) = \int^{\rho} \frac{1}{\sinh t} dt = \ln \tanh \frac{\rho}{2}.$$

The equations for the Hodge star operator become

$$*du = d\sigma$$

$$*d\sigma = -du$$

We now have to solve the equation

$$d(*d\xi) = 0$$

We have

$$d\xi = \frac{\partial \xi}{\partial u} du + \frac{\partial \xi}{\partial \sigma} d\sigma$$

so

$$d(*d\xi) = d(\frac{\partial \xi}{\partial u}d\sigma - \frac{\partial \xi}{\partial \sigma})du$$
$$= (\frac{\partial^2 \xi}{\partial \sigma^2} + \frac{\partial^2 \xi}{\partial u^2})du \wedge d\sigma$$

So the equation we need to solve is

(5) 
$$\frac{\partial^2 \xi}{\partial \sigma^2} + \frac{\partial^2 \xi}{\partial u^2} = 0.$$

Let us take a Fourier decomposition of  $\xi$  in the  $\sigma$  variable:

$$\xi(u,\sigma) = \int_{\mathbb{R}} \hat{\xi}(u,k)e^{ik\sigma}dk$$

So (5) becomes

(6) 
$$\frac{\partial^2}{\partial u^2} \hat{\xi}(u,k) - k^2 \hat{\xi}(u,k) = 0$$

This equation (6) has the following solutions:

$$\hat{\xi}(u,k) = C_{+}(k)\tau^{k} + C_{-}(k)\tau^{-k}$$

recalling that  $\tau = \exp(u)$ . Imposing the condition that  $\hat{\xi}(u, k)$  is finite at u = 0, we get

$$\hat{\xi}(u,k) = C_+(k)\tau^k$$

when k > 0, and

$$\hat{\xi}(u,k) = C_{-}(k)\tau^{|k|}$$

when k < 0. Recall that  $\phi$  is the polar angle of the geodesic triangle. Let us impose the additional constraint that  $\xi(u, \sigma)$  attains its maximum on the boundary of the triangle  $(\gamma_1$  which is  $\sigma = 0$  and  $\gamma_2$  which is  $\sigma = \phi$ ), in other words  $\frac{\partial}{\partial \sigma} \xi(\rho, \sigma) = 0$  when  $\sigma = 0$  and  $\sigma = \phi$ . This leads to

$$\xi(u,\sigma) = \tau^k \cos k\sigma$$

where  $k = \pi/\phi$ .

To replace  $d\sigma$  by a multiple of  $d\tau$ , recall the geodesic equation for  $\gamma_3$  ((1), Coxeter's equation). To replace  $d\rho$  by a multiple of  $d\tau$ , we have  $d\rho = \sinh^2 \rho \frac{1}{2} (\frac{1}{\tau^2} - 1) d\tau$ .

2.2. Riemannian volume of the moduli space of flat connections on a nonorientable surface. Consider a more specific geodesic triangle, the triangle with two sides of equal length L. This means  $\sigma$  is fixed on those two sides and the third side is determined by Coxeter's equation (1), where  $(\rho, \sigma)$  are the polar coordinates as defined above.

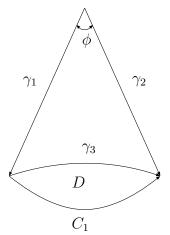
Note that writing  $\xi$  in terms of its Fourier decomposition accomplishes the same thing as solving the equation  $d*d\xi=0$  by the method of separation of variables. We solved this equation in the previous subsection.

Thus we obtain

(7) 
$$\xi(\rho,\sigma) = Y\tau(\rho)^k \cos k\sigma, \ k = \pi/\phi$$

so that the maximum of  $|\xi|$  is achieved on the boundary, and  $Y \in \mathfrak{g}$  is a variable we choose so that we can get the desired holonomy along the boundary. The holonomies were specified by the equations (2) and (3).

We can consider the following triangle. Notice that the curve  $C_1$ ,  $\rho$ =constant, is not a geodesic, but  $\gamma_3$  is.



# PSfrag replacements

FIGURE 2. Triangle

We can find the integral over the triangle bounded by  $\gamma_1, \gamma_2, C_1$  where  $C_1$  is the curve specified by the equation  $\rho = \text{constant}$ :

$$\int_{\gamma_1} Tr(\xi \wedge *d\xi) = \int_{\gamma_2} Tr(\xi \wedge *d\xi) = 0$$

$$\int_{C_1} Tr(\xi \wedge *d\xi) = Tr(YY)k \tanh(\frac{L}{2})^{2k} \int_0^{\phi} d\sigma \cos^2 k\sigma$$

$$= Tr(YY) \tanh(\frac{L}{2})^{2k} (\frac{k\sigma}{2} + \frac{\sin 2k\sigma}{4}) \Big|_0^{\phi}$$

$$= Tr(Y^2) \tanh(\frac{L}{2})^{2k} \frac{\pi}{2}$$

Thus the integral over the triangle bounded by  $\gamma_1, \gamma_2, \gamma_3$  is the integral over the triangle bounded by  $\gamma_1, \gamma_2, C_1$  minus the integral over the region D.

$$\int_{D} Tr(d\xi \wedge *d\xi) = \int_{D} Tr(Y^{2})k^{2}\tau^{2k} \left(\frac{\cos^{2}k\sigma}{\tau} + \frac{\sin^{2}k\sigma}{\tau}\right)d\tau \wedge d\sigma$$

$$= \int_{D} Tr(Y^{2})k^{2}\tau^{2k}\frac{1}{\tau}d\tau \wedge d\sigma$$

$$= Tr(Y^{2})k^{2}\int_{0}^{\phi}d\sigma \int_{\tau(\gamma_{3})}^{\tau(C_{1})}\tau^{2k}\frac{d\tau}{\tau}$$

$$= Tr(Y^{2})k^{2}\int_{0}^{\phi} \left(\frac{\tau^{2k}(C_{1}(\sigma))}{2k} - \frac{\tau^{2k}(\gamma_{3}(\sigma))}{2k}\right)d\tau$$

where  $\tau(C_1(\sigma))$  is a constant independent of  $\sigma$ .

Now the equation for  $\gamma_3$  is (see equation (1))

$$\cos(\sigma - \phi/2) \tanh \rho = \cos(\phi/2) \tanh L$$

and

$$\tanh \rho = \frac{2\tau}{1+\tau^2}.$$

So we have

$$\tau(\gamma_3(\sigma)) = \frac{\cos(\sigma - \phi/2)}{l} - \sqrt{\left(\frac{\cos(\sigma - \phi/2)}{l}\right)^2 - 1}, \ l = \cos(\phi/2) \tanh L$$

Thus

$$\int_{D} Tr(d\xi \wedge *d\xi) = Tr(Y^{2}) \frac{k}{2} \tau(\frac{L}{2})^{2k} \phi$$
$$-Tr(\frac{k}{2}Y^{2}) \int_{0}^{\phi} \left[\frac{\cos(\sigma - \phi/2)}{l} - \sqrt{\left(\frac{\cos(\sigma - \phi/2)}{l}\right)^{2} - 1}\right]^{2k} d\sigma.$$

Let  $x = \cos(\sigma - \phi/2)$ ;

$$\int_{D} Tr(d\xi \wedge *d\xi) = Tr(Y^{2}) \frac{k}{2} \tau(C_{1})^{2k} \phi$$

$$-Tr(Y^{2}) \frac{k}{2} \left[ \int_{\cos(-\phi/2)}^{1} \left( \frac{x}{l} - \sqrt{(\frac{x}{l})^{2} - 1} \right)^{2k} \frac{dx}{\sqrt{1 - x^{2}}} \right]$$

$$- \int_{1}^{\cos(\phi/2)} \left( \frac{x}{l} - \sqrt{(\frac{x}{l})^{2} - 1} \right)^{2k} \frac{dx}{\sqrt{1 - x^{2}}} \right]$$

$$= Tr(Y^{2}) \tau(C_{1})^{2k} \frac{k\phi}{2} - Tr(Y^{2})k \int_{\cos(\phi/2)}^{1} \left( \frac{x}{l} - \sqrt{(\frac{x}{l})^{2} - 1} \right)^{2k} \frac{dx}{\sqrt{1 - x^{2}}}$$

Thus

$$\int_{\triangle} Tr(d\xi \wedge *d\xi) = \int_{\gamma_1 - \gamma_2 + C_1} Tr(\xi \wedge *d\xi) - \int_{D} Tr(d\xi \wedge *d\xi) 
= Tr(Y^2)k \int_{\cos(\phi/2)}^{1} (\frac{x}{l} - \sqrt{(\frac{x}{l})^2 - 1})^{2k} \frac{dx}{\sqrt{1 - x^2}})$$

and

(8) 
$$\int_{\cos(\phi/2)}^{1} \left[ \frac{x}{l} - \sqrt{\left(\frac{x}{l}\right)^2 - 1} \right]^{2k} \frac{dx}{\sqrt{1 - x^2}} = S_1 + S_2,$$

where

(9) 
$$S_1 = \sum_{s=1}^k \int_{\cos(\phi/2)}^1 (\frac{x}{l})^{2s} ((\frac{x}{l})^2 - 1)^{k-s}$$

and

(10) 
$$S_2 = -\sum_{s=0}^{k-1} \left(\frac{x}{l}\right)^{2s+1} \left(\left(\frac{x}{l}\right)^2 - 1\right)^{k-s-1} \sqrt{\left(\frac{x}{l}\right)^2 - 1} \frac{dx}{\sqrt{1-x^2}}.$$

We can use the trigonometric substitution  $x = \cos \theta$  for the integral (9). This yields

$$\int_{\cos(\phi/2)}^{1} \sum_{s=1}^{k} \left(\frac{x^{2s}}{l^{2s}} \left(\left(\frac{x}{l}\right)^{2} - 1\right)^{k-s} \frac{dx}{\sqrt{1 - x^{2}}} \right)$$

$$= \int_{0}^{\phi/2} \sum_{s=1}^{k} \frac{(\cos^{2}\theta)^{s}}{l^{2s}} \left(\frac{\cos^{2}\theta}{l^{2}} - 1\right)^{k-s} d\theta$$

$$= \sum_{s=1}^{k} \sum_{r=0}^{k-s} \frac{1}{l^{2(s+r)}} (-1)^{k-s-r} \frac{(k-s)!}{r!(k-s-r)!} \int_{0}^{\phi/2} (\cos^{2}\theta)^{s+r} d\theta$$

$$= \sum_{s=1}^{k} \sum_{r=0}^{k-s} \frac{1}{l^{2(s+r)}} \frac{(k-s)!(-1)^{k-s-r}}{r!(k-s-r)!} \left[\frac{1}{2^{s+r}} \frac{(2s+2r)!}{(s+r)!(s+r)!} \phi/2 + \frac{1}{2^{2(s+r)-1}} \sum_{p=0}^{s+r-1} \frac{(2s+2r)!}{p!(2s+2r-2p)!} \frac{\sin(s+r-p)\phi}{2(s+r-p)}\right]$$

The integral (10) can be obtained by the substitution  $y = \sqrt{1 - x^2}$ . Introducing  $m^2 = 1 - l^2$  and y = mz, this gives

$$\int_{\cos(\phi/2)}^{1} \sum_{s=0}^{k-1} \left(\frac{x}{l}\right)^{2s+1} \left(\left(\frac{x}{l}\right)^{2} - 1\right)^{k-s-1} \frac{1}{\sqrt{\left(\frac{x}{l}\right)^{2} - 1}} \frac{dx}{\sqrt{1 - x^{2}}}$$

$$= \int_{0}^{(1/m)\sin(\phi/2)} \sum_{s=0}^{k-1} \sum_{t=0}^{s} \frac{1}{l^{2k}} \frac{s!}{t!(s-t)!} (-m^{2}z^{2})^{t} m^{2(k-s-1)} (1-z^{2})^{k-s-1} m^{2} \sqrt{1 - z^{2}} dz$$

Now let  $z = \sin \theta$ , and we obtain

$$\int_{0}^{\sin^{-1}[(1/m)\sin(\phi/2)]} \sum_{s=0}^{k-1} \sum_{t=0}^{s} \sum_{r=0}^{t} \frac{m^{2(k-(s-t))}}{(1-m^{2})^{k}} (-1)^{t+r} \frac{s!}{r!(t-r)!(s-t)!} (\cos^{2}\theta)^{k-(s+r)} d\theta$$

$$= \sum_{s=0}^{k-1} \sum_{t=0}^{s} \sum_{r=0}^{t} \frac{m^{2(k-(s-t))}}{(1-m^{2})^{k}} (-1)^{t+r} \frac{s!}{r!(t-r)!(s-t)!} \times \left[ \frac{1}{2^{2(k-(s-r))}} \frac{[2(k-s+r)]!}{(k-s+r)!(k-s+r)!} \theta_{m} \right]$$

$$+\frac{1}{2^{2(k-s+r)-1}}\sum_{p=0}^{k-s+r-1}\frac{[2(k-s+r)]!}{p!(2[k-s+r]-p)!}\frac{\sin\{2\theta_m(k-s+r-p)\}\}}{2(k-s+r-p)}$$

where  $\theta_m = \arcsin(1/m\sin(\phi/2))$ .

We denote the above integral (8) by  $h(\phi)$  because it is a function of the top angle  $\phi$ . Thus, the metric on the geodesic triangle is

$$(11) \langle \xi, \xi \rangle = Tr(YY)h(\phi)$$

If we choose an orthonormal basis  $e_1, e_2, \dots, e_n$  for Lie(G), then the volume element of this moduli space using this metric is  $\sqrt{\det \Gamma}$ , and

$$\det\Gamma = (h(\phi))^n$$
, using (11)

where n is the dimension of Lie(G) i.e.  $\mathfrak{g}$ .

We may assume the length of  $\gamma_3$  is fixed (since  $\gamma_3$  will be glued to the boundary of a Riemann surface); denote this length by b. We have

$$\cosh^{2} L = \frac{\sinh^{2} b}{2(\cosh b - 1)} + \frac{(\cosh b - 1)}{2} \frac{(1 + \cos \phi)^{2}}{1 - \cos^{2} \phi} 
= \frac{2(\cosh b - \cos \phi)(\cosh b - 1)(\cos \phi + 1)}{2(\cosh b - 1)(1 - \cos^{2} \phi)} 
= \frac{\cosh b - \cos \phi}{1 - \cos \phi}$$

is our relation between  $\phi$  and L once b is fixed.

If  $\tau(L) = \tanh L/2$ , then the relation between  $\tau(L)$  and  $\phi$  is

(12) 
$$\tau^{2}(\phi) = \tau^{2}(L(\phi)) = \frac{\sqrt{\frac{\cosh b - \cos \phi}{1 - \cos \phi}} - 1}{\sqrt{\frac{\cosh b - \cos \phi}{1 - \cos \phi}} + 1}$$

and the volume element is

$$\sqrt{\det\Gamma} = [h(\phi)]^{n/2})^{n/2}$$

where n is the dimension of Lie(G).

2.3.  $\Sigma$  is the connected sum of a Riemann surface with  $RP^2$ . To consider the volume of the moduli space of the connected sum of a Riemann surface with  $RP^2$ , first, let us look at the following lemmas:

**Lemma 2.** Let M be a Riemannian manifold with metric  $\Gamma$ . Let  $f: M \to \mathbb{R}$  be a smooth function for which  $df_m \neq 0$  for any  $m \in M$ . Then

$$Vol(M) = \int_{\mathbb{R}} dt \frac{Volf^{-1}(t)}{df(v(t))}$$

where v(t) is the unit normal vector to  $f^{-1}(t)$ .

Proof. The volume form on  $T_mM$  is  $e_1^* \wedge \cdots \wedge e_n^*$  where  $e_j$  are normal tangent vectors i.e.  $\Gamma(e_j, e_k) = \delta_{jk}$  and  $e_i^*$  are the dual basis vectors for  $T_m^*M$  for any  $m \in M$ . Choose  $e_1, \cdots, e_{n-1} \in T_m(f^{-1}(t))$  so  $e_1^* \wedge \cdots \wedge e_{n-1}^*$  is the volume form on  $T_m(f^{-1}(t))$ . Then  $e_n^* = \frac{df}{df(v(t))}$  since v(t) is the unit vector normal to  $f^{-1}(t)$ . Thus

$$Vol(M) = \int_{M} (e_{1}^{*} \wedge \cdots \wedge e_{n-1}^{*}) \wedge e_{n}^{*}$$

$$= \int_{M} (e_{1}^{*} \wedge \cdots \wedge e_{n-1}^{*}) \wedge \frac{df}{df(v(t))}$$

$$= \int_{t \in \mathbb{R}} dt \int_{f^{-1}(t)} \frac{(dvol)}{df(v(t))}$$

$$= \int_{\mathbb{R}} dt \frac{Vol(f^{-1}(t))}{df(v(t))}$$

Similarly, we have the following lemma,

**Lemma 3.** Let M be a Riemannian manifold with metric  $\Gamma$ , and  $f: M \to G$  is a smooth map for which df has maximal rank. Then

$$Vol(M) = \int_{g \in G} \frac{dg}{dg(\wedge_{i=1}^{N} df(v_i))} Vol(f^{-1}(g))$$

where dg is the volume element given by a Riemannian metric on G and  $v_1, \dots, v_N$  are unit normal vectors to  $f^{-1}(g)$  with  $N = \dim G$ .

Now let us return to our particular situation.<sup>2</sup> We have a nonorientable surface  $\Sigma$  which is the connected sum of a Riemann surface  $\Sigma_1$  with a nonorientable surface  $\Sigma_2$  (P or a Klein bottle). Denote  $M_1 = Hom(\pi_1(\Sigma_1), G)$  where  $\Sigma_1$  is the Riemann surface with one boundary component, and  $M_2 = Hom(\pi_1(\Sigma_2), G)$  where in this section  $\Sigma_2 = RP^2$  with one disk removed. Here  $\pi_1(\Sigma_2) = \{x, y | x = y^2\} \cong Z$  so  $Hom(\pi_1(\Sigma_2), G) \cong G$ . Define maps  $f_i: M_i \to G$  for i = 1, 2 by sending a representation to its value on the loop around the boundary. Let

$$M = \{(m_1, m_2) \in M_1 \times M_2 \mid f_1(m_1) = f_2(m_2)\}\$$

Now we use Lemma 3 with  $M_2 \cong G$  and let  $f: M \to G = M_2$  be  $(m_1, m_2) \mapsto m_2$ , we have

$$Vol(M) = \int_{G} \frac{dg}{dg(\wedge_{j} df(v_{j}))} Volf^{-1}(g).$$

 $<sup>^2\</sup>mathrm{For}$  other approaches to measures on moduli spaces, see [Fine], [Fo] and [Se1, Se2, Se3].

Note that the metric on M is  $\pi_1^*h_1 + \pi_2^*h_2$  where  $h_1$  is the metric on  $M_1$  and  $h_2$  on  $M_2$  which is given by the equation (11) i.e. (Haar measure)  $\times h(L,\phi)^{n/2}$ . Thus we can choose  $v_j$  an orthonormal basis in  $\mathfrak{g}$  and  $dg(\wedge_j df(v_j)) = 1$ . Thus we have  $Vol(f^{-1}(g)) = Vol(f_1^{-1}(g^2))Vol(f_2^{-1}(g^2))$  because  $f^{-1}(g) = f_1^{-1}(g^2) \times f_2^{-1}(g^2)$ . It follows that

$$Vol(M) = \int_{g \in G} Vol(f_1^{-1}(g^2)) Vol(f_2^{-1}(g^2)) dg$$

Notice that the moduli space of flat connections on a Riemann surface with one boundary component about which the holonomy is constrained to take a fixed value (in other words the moduli space of parabolic bundles) is a Kähler manifold (see for instance [AB]) so its symplectic volume (as specified by Witten's formula) is equal to its Riemannian volume (for a metric derived from any metric on the Riemann surface). Hence our procedure will give the Riemannian volume on the moduli space of gauge equivalence classes of flat connections on the connected sum.

We know from [W] the volume formula of a moduli space of flat connections on a compact orientable surface  $\Sigma_{\ell}$  of genus  $\ell$  with boundary component [W](4.114):

If  $s \in T/W$  is a conjugacy class, then

$$Vol(\mathcal{M}(\Sigma_{\ell}, s)) = C_1 \sum_{\alpha} \frac{1}{(\dim \alpha)^{2\ell - 1}} \chi_{\alpha}(s) \sqrt{F(s)},$$

where  $\alpha$  runs over all isomorphism classes of irreducible representations of G, the representation  $\alpha$  has character  $\chi_{\alpha}$ , the constant  $C_1$  is

$$\frac{\sharp Z(G) Vol(G)^{2\ell-2+1}}{(2\pi)^{\dim\mathcal{M}(\Sigma_{\ell},s)} Vol(T)}.$$

Here

$$\dim \mathcal{M}(\Sigma_{\ell}, s) = (2\ell - 2) \mid G \mid + \mid T \mid,$$

where |G| denotes the dimension of G and |T| denotes the dimension of the maximal torus T. Note also that F(s) is the volume of the conjugacy class through s as defined in [W](4.53)

$$v = \frac{Vol(G)}{Vol(T)}v_0F(t),$$

where v represents the measure on T/W by pushing down the Haar measure on G (under the natural map from a group element to its conjugacy class) and  $v_0$  represents the measure on T/W by restricting the metric on  $\mathfrak{g}$  to Lie(T) and then identifying Lie(T) with the tangent space to T/W.

Thus the volume of the moduli space of flat connections on the connected sum of a Riemann surface with a projective plane is,

$$Vol(\mathcal{M}(\Sigma)) = Vol(\mathcal{M}(\Sigma_{\ell}\sharp RP^{2})) = \int_{T/W} Vol(\mathcal{M}(\Sigma_{\ell}, s)) Vol(\mathcal{M}(RP^{2}, s)) ds$$
$$= \int_{T/W} \frac{Vol(\mathcal{M}(\Sigma_{\ell}, s)) Vol(\mathcal{M}(RP^{2}, s))}{\frac{Vol(G)}{Vol(T)} F(s)} \frac{Vol(G)}{Vol(T)} F(s) ds$$

Denote by R the map  $G \to G, g \mapsto g^2$ . Weyl's integral formula tells us that

$$\int_G f(g)dg = \int_{T/W} F(s)f(s)\frac{Vol(G)}{Vol(T)}ds,$$

Thus,

$$Vol(\mathcal{M}) = \int_{G} C_{1} \sum_{\alpha} \frac{1}{(\dim \alpha)^{2\ell-1}} \chi_{\alpha}(g) \frac{Vol(T)}{Vol(G)} R_{*}(\sqrt{\det \Gamma} dg)$$

$$= C_{1} \frac{Vol(T)}{Vol(G)} \sum_{\alpha} \frac{1}{(\dim \alpha)^{2\ell-1}} \int_{G} \chi_{\alpha}(g^{2}) \sqrt{\det \Gamma} dg$$

$$= C \frac{Vol(T)}{Vol(G)} \sum_{\alpha} \frac{1}{(\dim \alpha)^{2\ell-1}} f_{\alpha}(h(\phi))^{|G|/2} Vol(G)$$

where the last equation is obtained by using

$$\int_{C} \chi_{\alpha}(g^{2}) dg = f_{\alpha} Vol(G)$$

([W] (2.70)) where  $f_{\alpha} = 1, -1, 0$  depending on whether the representation  $\alpha$  admits a symmetric invariant bilinear form, an antisymmetric bilinear form, or no invariant bilinear form at all.

We get

$$Vol(\mathcal{M}) = \frac{\sharp Z(G)Vol(G)^{2\ell-1}}{(2\pi)^{(2\ell-2)|G|+|T|}} H(\phi) \sum_{\alpha} \frac{f_{\alpha}}{(\dim \alpha)^{2\ell-1}}$$

where  $H(\phi) = (h(\phi))^{|G|/2}$ .

We compare our result to Witten's formula [W](4.93)

$$Vol(\mathcal{M}) = \frac{\sharp Z(G)Vol(G)^{2\ell-1}}{(2\pi)^{(2\ell-1)|G|}} \sum_{\alpha} \frac{f_{\alpha}}{(\dim \alpha)^{2\ell-1}}$$

Our formula differs from Witten's by a multiplicative factor of  $H(\phi)$   $(2\pi)^{|G|-|T|}$ . The factor  $(2\pi)^{|G|-|T|}$  is due to Witten's choice of a different normalization. The factor  $H(\phi)$  results from our choice of a metric on the nonorientable part of the surface(the projective plane). Note

Witten did not choose a metric on  $RP^2$ . On the other hand our formula for  $Vol(\mathcal{M})$  is a function of the angle  $\phi$  for a fixed surface.

Remark 4. Witten remarks in [W] (p. 163) that for a nonorientable 2-manifold the volume defined using Reidemeister-Ray-Singer torsion is independent of the choice of metric on the 2-manifold, while the Riemannian volume depends on the metric. For an orientable 2-manifold, the moduli space of flat connections is a Kähler manifold, so the Riemannian volume equals the symplectic volume, and is thus independent of the choice of metric. Our results are consistent with this observation.

2.4.  $\Sigma$  is a connected sum of a Riemann surface with a Klein bottle. We know from [W] the volume formula of a moduli space of flat connections on a compact orientable surface of genus  $\ell$  with two boundary components [W] (4.114), where  $s_1, s_2 \in T/W$ , are two conjugacy classes and the holonomies around the two boundary components are fixed at  $s_1$  and  $s_2$ ,

$$Vol(\mathcal{M}(\Sigma_{\ell}, s_1, s_2)) = C_2 \sum_{\alpha} \frac{1}{(\dim \alpha)^{2\ell}} \chi_{\alpha}(s_1) \sqrt{F(s_1)} \chi_{\alpha}(s_2) \sqrt{F(s_2)},$$

where the constant  $C_2$  is

$$\frac{\sharp Z(G)Vol(G)^{2\ell}}{(2\pi)^{\dim\mathcal{M}(\Sigma_{\ell},s_1,s_2)}Vol(T)^2},$$

and

$$\dim \mathcal{M}(\Sigma_{\ell}, s_1, s_2) = (2\ell - 2) \mid G \mid +2 \mid T \mid.$$

Thus the volume of the moduli space of flat connections on the connected sum of a Riemann surface with two projective planes (equivalently, the connected sum with one Klein bottle) is,

$$Vol(\mathcal{M}(\Sigma)) = Vol(\mathcal{M}(\Sigma_{\ell} \sharp \text{Klein bottle})) = Vol(\mathcal{M}(\Sigma_{\ell} \sharp RP^{2} \sharp RP^{2}))$$

$$= \int_{T/W \times T/W} ds_{1} ds_{2} Vol(\mathcal{M}(\Sigma_{\ell}, s_{1}, s_{2})) Vol(\mathcal{M}(RP^{2}, s_{1})) Vol(\mathcal{M}(RP^{2}, s_{2}))$$

Let  $\sqrt{\det\Gamma^1}$  and  $\sqrt{\det\Gamma^2}$  denote the volume elements on the two copies of P-D respectively. We have

$$Vol(\mathcal{M}) = \int_{G\times G} \frac{Vol(\mathcal{M}((\Sigma_{\ell}, g_1, g_2)))}{\sqrt{F(g_1)}\sqrt{F(g_2)}} \frac{Vol(T)^2}{Vol(G)^2} R_*(\sqrt{\det\Gamma^1}\sqrt{\det\Gamma_2}dg_1dg_2)$$

$$= C_2 \sum_{\alpha} \frac{1}{(\dim\alpha)^{2\ell}} \int_{G\times G} \chi_{\alpha}(g_1)\chi_{\alpha}(g_2) \frac{Vol(T)^2}{Vol(G)^2} R_*(\sqrt{\det\Gamma_1}\sqrt{\det\Gamma_2}dg_1dg_2)$$

$$= C_2 \frac{Vol(T)^2}{Vol(G)^2} \sum_{\alpha} \frac{1}{(\dim\alpha)^{2\ell}} \int_{G} \chi_{\alpha}(g^2)\sqrt{\det\Gamma_1}\sqrt{\det\Gamma_2}dg_1dg_2$$

We use

$$\int_{G} \chi_{\alpha}(g^{2}) dg = f_{\alpha} Vol(G)$$

(see [W] (2.70)) and thus the volume becomes

$$\frac{\sharp Z(G) Vol(G)^{2\ell-2}}{(2\pi)^{(2\ell-2)|G|+2|T|}} \sum_{\alpha} \frac{1}{(\dim \alpha)^{2l}} f_{\alpha}^{2} H_{1}(\phi_{1}) H_{2}(\phi_{2}) Vol(G)^{2}$$

where  $H(\phi_i) = (h(\phi_i))^{|G|/2}$  and  $\phi_1$ ,  $\phi_2$  are the top angles of the two triangles respectively, and  $f_{\alpha}$  is defined as in Section 2.3. This gives us that  $f_{\alpha}^2 = 1$  if  $\alpha = \bar{\alpha}$  and  $f_{\alpha}^2 = 0$  otherwise. We get the final formula

$$Vol(\mathcal{M}) = \frac{\sharp Z(G)Vol(G)^{2l}}{(2\pi)^{(2\ell-2)|G|+2|T|}} H_1(\phi_1) H_2(\phi_2) \sum_{\alpha = \bar{\alpha}} \frac{1}{(\dim \alpha)^{2\ell}}.$$

We compare this with Witten's formula [W](4.77)

$$Vol(\mathcal{M}) = \frac{\sharp Z(G) Vol(G)^{2\ell}}{(2\pi)^{(2\ell)|G|}} \sum_{\alpha = \bar{\alpha}} \frac{1}{(\dim \alpha)^{2\ell}}$$

Our formula differs from Witten's formula by a multiplicative factor of  $H(\phi_1)$   $H(\phi_2)$   $(2\pi)^{2(|G|-|T|)}$ . The factor  $(2\pi)^{2(|G|-|T|)}$  is due to Witten's choice of a different normalization. The factor  $H(\phi_i)$  results from our choice of a metric on the two projective planes.

Notice that there are two factors  $H(\phi)$  (in contrast to the case when the manifold is a connected sum of a Riemann surface with one copy of  $RP^2$ , when there is only one such factor). Thus  $Vol(\mathcal{M})$  is a function of the angles  $\phi_1, \phi_2$  for a fixed surface  $\Sigma_l$ .

We may summarize our conclusions as follows. When we take the connected sum of a Riemann surface with a real projective plane formed by identifying two sides of length L of a geodesic hyperbolic triangle with polar angle  $\phi$ , the volume we have obtained is a function of the angle  $\phi$  since the length L of the side of the triangle is determined once the length of the third edge of the triangle is given. A pair of  $(L, \phi)$  gives a conformal structure on the triangle. Once we fix a conformal structure, we obtain a volume of the moduli space determined by this structure. The situation is similar for the connected sum of a Riemann surface with two projective planes.

### 3. Witten's volume formula and Haar measure

In this section, we would like to look at Witten's volume formula for the moduli space of flat connections on a surface from the Riemannian point of view. Since the moduli space can be identified with the space of representations of a surface group (in other words  $\text{Hom}(\pi_1(\Sigma), G)/G$ ) and a compact Lie group has a natural Riemannian measure, the Haar measure, we can try to understand Witten's formula for the moduli space by pushing forward the Haar measure on G.

We will use the following two facts to show our argument.

• Weyl's integral formula (cf. [BD](4.1.11))

$$|W| \int_{G} f(g)dg = \int_{T} [F(t) \int_{G} f(gtg^{-1})dg]dt$$

If f is conjugation invariant, the formula becomes

$$\begin{split} |W|\int_G f(g)dg &= \int_T F(t)f(t)\frac{Vol(G)}{Vol(T)}dt \\ &= |W|\int_{T/W} i_*(F(t))f(i^{-1}(t))\frac{Vol(G)}{Vol(T)}i_*dt \\ &= |W|\int_{s\in T/W} F(i^{-1}(s))f(i^{-1}(s))\frac{Vol(G)}{Vol(T)}ds \end{split}$$

Here  $i: T \to T/W$  is the local isomorphism with  $i_*dt =: ds$ .

Thus we have


$$\int_G f(g)dg = \int_{s \in T/W} F(s)f(s)\frac{Vol(G)}{Vol(T)}ds$$

Recall that

 $F(s) = F(i^{-1}(s))$  is the volume of the conjugacy class containing s as defined for example in [W](4.53)

$$v = \frac{Vol(G)}{Vol(T)}v_0F(s),$$

where v represents the measure on T/W by pushing down the Haar measure on G (under the natural map from a group element to its conjugacy class) and  $v_0$  represents the measure on T/W obtained by restricting the metric on  $\mathfrak{g}$  to  $\mathrm{Lie}(T)$  (which determines a Haar measure on T) and then identifying  $\mathrm{Lie}(T)$  with the tangent space to T/W. This is in the picture shown below:



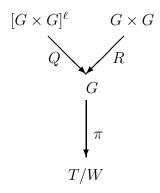
with  $v = u_* dg$ , and  $v_0 = i_* dt$ , where dg and dt are the Haar measures on G and T respectively. Here  $i: T \to T/W$  is the local isomorphism and  $u: G \to T/W$  is the map which maps g to its conjugacy class.

• Pushforward of volume under a surjective map: Suppose  $P: M \to N$  is a surjective map, and  $f: N \to R$  is a map, and  $V_M$  and  $V_N$  are volume forms for M and N respectively. Then a function h characterizing the pushforward is defined by

$$\int_M f(p(x))V_M = \int_N f(y)h(y)V_N, \text{ where } P_*(V_M)(y) = h(y)V_N.$$

Roughly speaking,  $h(y) = vol(x \in M \mid p(x) = y)$ 

3.1.  $\Sigma$  is a one punctured Riemann surface of genus  $\ell + 1$ . The following picture shows the relations between the pushforwards.



where 
$$Q(A_1, \dots, A_\ell, B_1, \dots, B_\ell) = \prod_{i=1}^{\ell} A_i B_i A_i^{-1} B_i^{-1}$$
  
and  $R(g_1, g_2) = h g_1 g_2 g_1^{-1} g_2^{-1}$ 

where h is the holonomy around the boundary.

We want to show that Witten's formula [W] (4.114) is the pushforward of the Haar measure on G i.e. prove Witten's formula (4.114) by induction on  $\ell$  (assuming that [W] (4.114) is true for genus  $\ell$ , we prove it for genus  $\ell+1$ ). The induction hypothesis is valid for  $\ell=0$  because by [W] (2.43) we have

(13) 
$$\sum_{\lambda} d_{\lambda} \chi_{\lambda}(s) = \delta(s-1)$$

and the moduli space  $\mathcal{M}(\Sigma_0, s)$  is one point if s = 1 and empty otherwise, so its volume is  $\delta(s - 1)$ .

The volume formula for a moduli space of flat connections on a compact orientable surface with one boundary component [W](4.114) is:

 $s \in T/W$ , a conjugacy class,

$$Vol(\mathcal{M}(\Sigma_{\ell}, s)) = \frac{\sharp Z(G) Vol(G)^{2\ell - 2 + 1}}{(2\pi)^{(2\ell - 2)|G| + |T|} Vol(T)} \sum_{\alpha} \frac{1}{(\dim \alpha)^{2\ell - 1}} \chi_{\alpha}(s) \sqrt{F(s)}$$

Consider a torus  $\Sigma_1$  with one boundary component. If  $\Sigma_1 - D$  is glued to  $\Sigma_l$  along the boundary of D, we obtain  $\Sigma_{l+1}$ .

Let  $h \in G$  be the holonomy around the boundary component of  $\Sigma_1$  (which becomes the boundary component of  $\Sigma_{\ell+1}$  after gluing to  $\Sigma_{\ell}$ ). We have

$$Vol(\mathcal{M}(\Sigma_{\ell+1}, h)) = Vol(\mathcal{M}(\Sigma_{\ell}\sharp \Sigma_{1}, h)) = \int_{T/W} Vol(\mathcal{M}(\Sigma_{\ell}, s)) Vol(\mathcal{M}(\Sigma_{1}, s, h)) ds$$
$$= \int_{T/W} \frac{Vol(\mathcal{M}(\Sigma_{\ell}, s)) Vol(\mathcal{M}(\Sigma_{1}, s, h))}{F(s) \frac{Vol(G)}{Vol(T)}} F(s) \frac{Vol(G)}{Vol(T)} ds$$

Also

$$\frac{Vol(\mathcal{M}(\Sigma_1, s, h))}{\sqrt{F(s)}}ds = R_*(dg_1 \wedge dg_2)$$

Thus we have

$$Vol(\mathcal{M}(\Sigma_{\ell+1}, h)) = \int_{T/W} \frac{Vol(\mathcal{M}(\Sigma_{\ell}, s))}{\frac{Vol(\mathcal{M}(\Sigma_{\ell}, s))}{Vol(T)}} \frac{Vol(\mathcal{M}(\Sigma_{1}, s, h))}{\sqrt{F(s)}} F(s) \frac{Vol(G)}{Vol(T)} ds$$

$$= \frac{\sharp Z(G)Vol(G)^{2\ell-2+1}}{(2\pi)^{(2\ell-2)|G|+|T|}} \frac{Vol(T)}{Vol(G)} \sum_{\alpha} \frac{1}{(\dim \alpha)^{2\ell-1}} \int_{G} \chi_{\alpha}(g) R_{*}(dg_{1} \wedge dg_{2})$$

$$= \frac{\sharp Z(G)Vol(G)^{2\ell-2}}{(2\pi)^{(2\ell-2)|G|+|T|}} \sum_{\alpha} \frac{1}{(\dim \alpha)^{2\ell-1}} \int_{G\times G} \chi_{\alpha}(hg_{1}g_{2}g_{1}^{-1}g_{2}^{-1}) dg_{1} dg_{2}$$

$$= \frac{\sharp Z(G)Vol(G)^{2\ell-2}}{(2\pi)^{(2\ell-2)|G|+|T|}} \sum_{\alpha} \frac{1}{(\dim \alpha)^{2\ell-1}} \int_{G} \chi_{\alpha}(hg_{1})\chi_{\alpha}(g_{1}^{-1}) dg_{1} \frac{Vol(G)}{\dim \alpha}$$

where we have used ([W](2.50))

$$\int_{G} \chi_{\alpha}(AuBu^{-1})du = \frac{Vol(G)}{\dim \alpha} \chi_{\alpha}(A)\chi_{\alpha}(B)$$

3

Now we use ([W](2.48))

$$\int_{C} \chi_{\alpha}(hg)\chi_{\alpha}(g^{-1})dg = \frac{Vol(G)}{\dim \alpha}\chi_{\alpha}(h)$$

<sup>&</sup>lt;sup>3</sup>The equations [W] (2.48), (2.50), (2.70) and (4.50) are standard facts from the representation theory of compact Lie groups, and follow from the orthogonality relations. See also [BD].

to get our final formula for  $h \in G$ 

$$Vol(\mathcal{M}(\Sigma_{\ell+1}, h)) = \frac{\sharp Z(G)Vol(G)^{2\ell}}{(2\pi)^{(2\ell-2)|G|+|T|}} \sum_{\alpha} \frac{\chi_{\alpha}(h)}{(\dim \alpha)^{2\ell+1}}$$

Note that Witten [W] (4.114) gives the following formula for the volume for genus  $\ell + 1$  with  $h \in G$ ,

$$Vol(\mathcal{M}(\Sigma_{\ell+1}, h)) = \frac{\sharp Z(G)Vol(G)^{2\ell}}{(2\pi)^{(2\ell)|G|+|T|}} \sum_{\alpha} \frac{\chi_{\alpha}(h)}{(\dim \alpha)^{2\ell+1}}$$

Our formula differs from Witten's by a multiplicative factor of  $(2\pi)^{2|G|}$  because Witten chose a different normalization.

Our calculation shows us that Witten's formula (4.114) can be understood in terms of the pushforward of Haar measure on G.

3.2.  $\Sigma$  is the connected sum of a Riemann surface of genus  $\ell$  with  $RP^2$ . We know from [W] the volume formula for a moduli space of flat connections on a compact orientable surface with one boundary component [W](4.114), where  $s \in T/W$  is a conjugacy class, and the conjugacy class of the holonomy around the boundary is constrained to be s:

$$Vol(\mathcal{M}(\Sigma_{\ell}, s)) = C_1 \sum_{\alpha} \frac{1}{(\dim \alpha)^{2\ell - 1}} \chi_{\alpha}(s) \sqrt{F(s)}$$

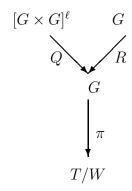
where the constant  $C_1$  is

$$\frac{\sharp Z(G)Vol(G)^{2\ell-2+1}}{(2\pi)\dim\mathcal{M}(\Sigma_{\ell},s)Vol(T)},$$

and here

$$\dim \mathcal{M}(\Sigma_{\ell}, s) = (2\ell - 2) \mid G \mid + \mid T \mid.$$

The following picture shows the relations between the pushforwards.



where  $Q(A_1, \dots, A_{\ell}, B_1, \dots, B_{\ell}) = \prod_{i=1}^{\ell} A_i B_i A_i^{-1} B_i^{-1}$  and  $R(g) = g^2$ .

Thus

$$\frac{Vol(\mathcal{M}(RP^2,g))}{\sqrt{F(g)}}dg = R_*(dg)$$

Thus

$$Vol(\mathcal{M}(\Sigma)) = Vol(\mathcal{M}(\Sigma_{\ell}\sharp RP^{2})) = \int_{T/W} Vol(\mathcal{M}(\Sigma_{\ell}, s))Vol(\mathcal{M}(RP^{2}, s))ds$$

$$= \int_{G} C_{1} \frac{Vol(T)}{Vol(G)} \sum_{\alpha} \frac{1}{(\dim \alpha)^{2\ell-1}} \chi_{\alpha}(g) R_{*}(dg)$$

$$= C_{1} \frac{Vol(T)}{Vol(G)} \sum_{\alpha} \frac{1}{(\dim \alpha)^{2\ell-1}} \int_{G} \chi_{\alpha}(g^{2})dg$$

$$= \frac{\sharp Z(G)Vol(G)^{2\ell-2}}{(2\pi)^{(2\ell-2)|G|+|T|}} \sum_{\alpha} \frac{1}{(\dim \alpha)^{2\ell-1}} f_{\alpha} Vol(G)$$

where we have used

$$\int_{G} \chi_{\alpha}(g^{2}) dg = f_{\alpha} Vol(G)$$

(see [W] (2.70)) and  $f_{\alpha}$  is defined in Section 2.3. We get our final formula

$$Vol(\mathcal{M}(\Sigma)) = \frac{\sharp Z(G)Vol(G)^{2\ell-1}}{(2\pi)^{(2\ell-2)|G|+|T|}} \sum_{\alpha} \frac{f_{\alpha}}{(\dim \alpha)^{2\ell-1}}$$

Note that Witten's formula [W](4.93) is

$$Vol(\mathcal{M}) = \frac{\sharp Z(G)Vol(G)^{2\ell-1}}{(2\pi)^{(2\ell-1)|G|}} \sum_{\alpha} \frac{f_{\alpha}}{(\dim \alpha)^{2\ell-1}}$$

Our formula differs from Witten's by a multiplicative factor of  $(2\pi)^{|G|-|T|}$  because Witten chose a different normalization.

3.3.  $\Sigma$  is the connected sum of a Riemann surface of genus  $\ell$  with a Klein bottle. We know from [W] the volume formula for a moduli space of flat connections on a compact orientable surface  $\Sigma_{\ell}$  of genus  $\ell$  with one boundary component [W](4.114), where  $s \in T/W$  is a conjugacy class, and the holonomy around the boundary is constrained to be s:

$$Vol(\mathcal{M}(\Sigma_{\ell}, s)) = C_1 \sum_{\alpha} \frac{1}{(\dim \alpha)^{2\ell - 1}} \chi_{\alpha}(s) \sqrt{F(s)}$$

where the constant  $C_1$  is

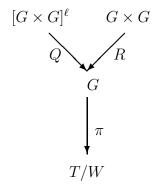
$$\frac{\sharp Z(G)Vol(G)^{2\ell-2+1}}{(2\pi)^{\dim\mathcal{M}(\Sigma_{\ell},s)}Vol(T)},$$

and here

$$\dim \mathcal{M}(\Sigma_{\ell}, s) = (2\ell - 2) \mid G \mid + \mid T \mid.$$

(Note that we will have a similar calculation if we use [W] (4.114) with two boundary components instead. It will be like the calculation in Section 2.4.)

The following picture shows the relations between the pushforwards.



where 
$$Q(A_1, \dots, A_\ell, B_1, \dots, B_\ell) = \prod_{i=1}^\ell A_i B_i A_i^{-1} B_i^{-1}$$
 and  $R(g_1, g_2) = g_1 g_2 g_1^{-1} g_2$ .

We have that the volume of the moduli space of flat connections on a once punctured Klein bottle with holonomy around the puncture given by s is

$$Vol(\mathcal{M}((K^2, s))ds = (\pi \circ R)_*(dg_1 \wedge dg_2),$$

thus

$$\frac{Vol\mathcal{M}((K^2,g))}{\sqrt{F(g)}}dg = R_*(dg_1 \wedge dg_2)$$

and

$$Vol(\mathcal{M}) = Vol(\mathcal{M}(\Sigma_{\ell} \sharp K^{2})) = \int_{T/W} ds Vol(\mathcal{M}(\Sigma_{\ell}, s)) Vol(\mathcal{M}(K^{2}, s))$$
$$= \int_{T/W} \frac{Vol(\mathcal{M}(\Sigma_{\ell}, s))}{\frac{Vol(G)}{Vol(T)} \sqrt{F(s)}} \frac{Vol(\mathcal{M}(K^{2}, s))}{\sqrt{F(s)}} \frac{Vol(T)}{Vol(G)} F(s) ds$$

Thus we have

$$Vol(\mathcal{M}) = \int_{G} C_1 \sum_{\alpha} \frac{1}{(\dim \alpha)^{2\ell-1}} \chi_{\alpha}(g) \frac{Vol(T)}{Vol(G)} R_*(dg_1 \wedge dg_2)$$

$$= C_1 \frac{Vol(T)}{Vol(G)} \sum_{\alpha} \frac{1}{(\dim \alpha)^{2\ell-1}} \int_{G \times G} \chi_{\alpha}(g_1 g_2 g_1 g_2^{-1}) dg_1 dg_2$$

$$= \frac{\sharp Z(G) Vol(G)^{2\ell-1}}{(2\pi)^{(2\ell-2)|G|+|T|} Vol(T)} \frac{Vol(T)}{Vol(G)} \sum_{\alpha} \frac{1}{(\dim \alpha)^{2\ell-1}} \frac{Vol(G)}{\dim \alpha} \int_{G} \chi_{\alpha}(g_1) \chi_{\alpha}(g_1) dg_1$$
where we have used ([W](2.50))

$$\int_{C} \chi_{\alpha}(AuBu^{-1})du = \frac{Vol(G)}{\dim \alpha} \chi_{\alpha}(A)\chi_{\alpha}(B),$$

Thus

$$Vol(\mathcal{M}) = \frac{\sharp Z(G)Vol(G)^{2\ell-1}}{(2\pi)^{(2\ell-2)|G|+|T|}} \sum_{\alpha = \bar{\alpha}} \frac{1}{(\dim \alpha)^{2\ell}} Vol(G)$$

where we used ([W](4.50))

$$\int_{G} \chi_{\alpha}(g) \chi_{\alpha}(g) dg = \begin{cases} 0 & \text{if } \alpha \neq \bar{\alpha} \\ Vol(G) & \text{if } \alpha = \bar{\alpha} \end{cases}$$

Thus our final formula is

$$Vol(\mathcal{M}) = \frac{\sharp Z(G)Vol(G)^{2\ell}}{(2\pi)^{(2\ell-2)|G|+|T|}} \sum_{\alpha = \bar{\alpha}} \frac{1}{(\dim \alpha)^{2\ell}}$$

We compare our result with Witten's formula [W](4.77)

$$Vol(\mathcal{M}) = \frac{\sharp Z(G) Vol(G)^{2\ell}}{(2\pi)^{(2\ell)|G|}} \sum_{\alpha = \bar{\alpha}} \frac{1}{(\dim \alpha)^{2\ell}}$$

Our formula differs from Witten's by a multiplicative factor of  $(2\pi)^{2|G|-|T|}$  because Witten chose a different normalization.

This gives us a better idea of the geometric meaning of Witten's "volume". It is the integral of the measure derived from the symplectic volume on the moduli space of flat connections on an orientable surface and the pushforward volume of the Haar measure on products of G. Since the symplectic volume of the orientable part can also be explained as the Haar measure of the Lie group model (as we did in section 3.1), this explains why the Haar measure on products of Lie groups gives the Witten's formula for the volume on the moduli space of flat connections on a nonorientable 2-manifold.

## REFERENCES

- [AB] M.F. Atiyah and R. Bott, *The Yang-Mills equations over Riemann surfaces*, Philos. Trans. Roy. Soc. London Ser. A **308** (1983), no. 1505, 523–615
- [AB2] M.F. Atiyah and R. Bott, *The moment map and equivariant cohomology*, Topology **23** (1984), no. 1, 1–28.

- [BD] Theodor Bröcker and Tammo tom Dieck, Representations of Compact Lie Groups, Graduate Texts in Mathematics, 98. Springer-Verlag, New York, 1985.
- [B] Peter Buser, Geometry and Spectra of Compact Riemann Surfaces, Progress in Math, Vol 106, Birkhauser, 1992.
- [Cox] H.S.M. Coxeter, Introduction to Geometry, Wiley, New York, 1989.
- [dC] M. do Carmo, Differential Geometry of Curves and Surfaces, Prentice-Hall, 1976.
- [Fine] D. Fine, Quantum Yang-Mills on the two-sphere. Comm. Math. Phys. 134 (1990), 273–292.
- [Fo] R. Forman, Small volume limits of 2-d Yang-Mills. Comm. Math. Phys. **151** (1993), 39–52.
- [Fr] D. Freed, Reidemeister torsion, spectral sequences, and Brieskorn spheres.J. Reine Angew. Math. 429 (1992), 75–89.
- [Go1] W.M. Goldman, The symplectic nature of fundamental groups of surfaces, Adv. Math. 54 (1984), 200-225.
- [GM] W.M. Goldman and J.J. Millson, The deformation theory of representations of fundamental groups of compact Kähler manifolds, Bull. Amer. Math. Soc. (N.S.) 18 (1988), no. 2, 153–158.
- [Ma] William S. Massey, *Algebraic Topology: An Introduction*, Graduate Texts in Mathematics, 56. Springer-Verlag, New York, 1967.
- [Se1] A. Sengupta, Yang-Mills on surfaces with boundary: quantum theory and symplectic limit. *Commun. Math. Phys.* **183** (1997) 661-705.
- [Se2] A. Sengupta, Sewing symplectic volumes for flat connections over compact surfaces. J. Geom. Phys. **32** (2000) 269-292.
- [Se3] A. Sengupta, The Yang-Mills measure and symplectic structure over spaces of connections. *Quantization of singular symplectic quotients*, 329-355, Birkhäuser (Progress in Mathematics vol. 198), 2001.
- [W] E. Witten, On quantum gauge theories in two dimensions, Comm.Math.Phys. **141** (1991), 153–209

Department of Mathematics, University of Toronto, Toronto, Ontario M5S 3G3, Canada

E-mail address: nankuo@math.toronto.edu

Department of Mathematics, University of Toronto, Toronto, Ontario M5S 3G3, Canada

E-mail address: jeffrey@math.toronto.edu