THE VOLUME OF THE MODULI SPACE OF FLAT CONNECTIONS ON A NONORIENTABLE 2-MANIFOLD

NAN-KUO HO AND LISA C. JEFFREY

ABSTRACT. We compute the Riemannian volume on the moduli space of flat connections on a nonorientable 2-manifold, for a natural class of metrics. We also show that Witten's volume formula for these moduli spaces may be derived using Haar measure, and we give a new proof of Witten's volume formula for the moduli space of flat connections on an orientable surface using Haar measure.

1. Introduction

In [W] Witten defined and computed a volume on the moduli space of gauge equivalence classes of flat connections on a 2-manifold, using Reidemeister-Ray-Singer torsion (see e.g. [Fr]). When the 2-manifold is orientable, Witten proved that this volume is equal to the symplectic volume on the moduli space. However, when the 2-manifold is not orientable the moduli space does not have a symplectic form, so the interpretation of this volume has been unclear.

The moduli space of gauge equivalence classes of flat connections on a nonorientable 2-manifold turns out to be a Lagrangian submanifold of the moduli space of gauge equivalence classes of flat connections on the orientable double cover. In this article we compute its Riemannian volume for a natural class of metrics on the 2-manifold.

Acknowledgement: This article comprises part of the Ph.D. thesis of the first author, under the supervision of the second author. Both authors would like to thank Eckhard Meinrenken and Chris Woodward for useful conversations and insightful advice.

2. A HYPERBOLIC METRIC ON THE 2-MANIFOLD

2.1. **Preliminaries.** By the classification of 2-manifolds [Ma], all nonorientable 2-manifolds are obtained as the connected sum of a Riemann

Partially supported by grants from OGS and OGSST.

Partially supported by a grant from NSERC.

surface with either one or two copies of the real projective plane $\mathbb{R}P^2$ (denoted P).

A Riemann surface with one boundary component and genus ≥ 1 always has a hyperbolic metric with constant curvature -1 [B]. For this reason we construct a metric on P-D (the Möbius band, which is the complement of a disk D in P) for which the boundary is a geodesic and which is hyperbolic with constant curvature -1 at all but one point. We do this by gluing the edges of a geodesic hyperbolic triangle with two sides of equal length with opposite orientation: this process identifies all three vertices of the triangle, and the vertex becomes the point where the metric does not have constant curvature -1 (indeed, the metric is singular at this point).

Hence the connected sum of a Riemann surface with P has a metric which is hyperbolic at all but one point, and the connected sum of a Riemann surface with two copies of P has a metric which is hyperbolic at all but 2 points. To form P with one disk removed, we identify γ_1 with γ_2 with the opposite orientation. Then the metric on the based moduli space on P with one disk removed is singular at the vertex. The identification map can be chosen to preserve dy (where y is the length from a chosen vertex of the triangle), although it clearly will not preserve y.

Remark 1. The reason why this procedure gives a metric on the 2-manifold formed by taking the connected sum of a Riemann surface of genus $\ell > 0$ with P is that a Riemann surface of genus $\ell > 0$ with one or two boundary components has a hyperbolic metric with constant curvature for which the boundary components are geodesics.

By Remark 1 there is a metric on the connected sum of a Riemann surface with P which is hyperbolic everywhere except at one point.

We introduce a geodesic triangle \triangle in the upper half plane (equipped with a hyperbolic metric). Let G be a compact connected Lie group; the moduli space of flat connections on \triangle modulo based gauge transformations (i.e. gauge transformations which take the value 1 on the three vertices) can be identified with $G \times G$.

As shown in Figure 1, the geodesic triangle has one distinguished vertex x_0 (which will serve as the origin for geodesic polar coordinates). The sides $\gamma_1, \gamma_2, \gamma_3$ are geodesics. We introduce geodesic polar coordinates (ρ, σ) (using the hyperbolic metric on the upper half plane, which is assumed to contain the triangle) with x_0 as the origin: here ρ is the

 $^{^{1}}$ It is impossible to form a metric on P-D which has constant curvature -1 and for which the boundary is a geodesic: this would contradict the Gauss-Bonnet formula (see Section 4.5 of [dC]).

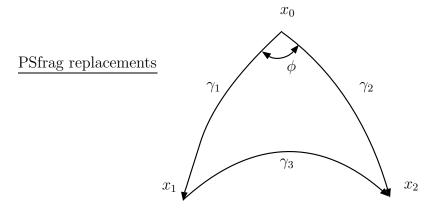


FIGURE 1. Hyperbolic geodesic triangle

distance from a chosen point and σ is the polar angle. It is assumed that the geodesic γ_1 is defined by the equation $\sigma = 0$, and γ_2 is defined by $\sigma = \phi$ (where ϕ is the angle at x_0). The curves γ_1 and γ_2 have lengths L_1 and L_2 . The geodesic γ_3 is specified by Coxeter's equation

(1)
$$\coth \rho = \frac{\cos(\sigma - \sigma_0)}{\ell}, \text{ see [Cox] p.376},$$

where ℓ , σ_0 are constants determined by the geodesic γ_3 . Also,

$$\coth \rho = \frac{\cosh \rho}{\sinh \rho} = \frac{\cosh^2(\rho/2) + \sinh^2(\rho/2)}{2 \sinh(\rho/2) \cosh(\rho/2)} = \frac{1}{2} (\tau + \frac{1}{\tau})$$

for $\tau = \tanh(\rho/2)$. Thus,

$$(1 - \frac{\cos(\sigma - \sigma_0)}{\ell \tau})d\tau = \frac{-\sin(\sigma - \sigma_0)}{\ell}d\sigma.$$

By (1), it is clear that since $\rho(\sigma = 0)$ must be equal to $\rho(\sigma = \phi)$ for a hyperbolic geodesic triangle which will be glued to form P - D, we need $\sigma_0 = \phi/2$.

The moduli space of flat connections on P-D modulo gauge transformations which are trivial at one point on the boundary (corresponding to the vertices of the geodesic triangle) is equivalent to the subspace of the moduli space of flat connections on the geodesic triangle (modulo based gauge transformations) which correspond under an orientation reversing map which identifies two sides of the triangle. This is $\operatorname{Hom}(\pi,G)$ where $\pi=\pi_1(P-D)$, in other words

$$\operatorname{Hom}(\pi,G) = \{(u,v) \in G \times G \mid uv^2 = 1\} \cong G.$$

Here v is the holonomy along γ_1 and $-\gamma_2$, while u is the holonomy along γ_3 .

By definition, the holonomy of $d\xi$ along γ_1 is

(2)
$$Hol_{\gamma_1}d\xi = \exp \int_{\gamma_1} d\xi = \exp(\xi(\rho = L_1, \sigma = 0) - \xi(\rho = 0, \sigma = 0)),$$

and its holonomy along γ_2 is

(3)
$$Hol_{\gamma_1}d\xi = \exp \int_{\gamma_2} d\xi = \exp(\xi(\rho = L_2, \sigma = 0) - \xi(\rho = 0, \sigma = \phi)).$$

We will study these holonomies once we have determined ξ .

We will study the corresponding metric on $G \times G$. Define the metric <,> at a flat connection A corresponding to a point in $G \times G$ to be

$$<(\xi,\eta>=:\int_{\wedge}\operatorname{Tr}(d_{A}\xi\wedge*d_{A}\eta)$$

where $\xi(\cdot)$ and $\eta(\cdot)$ are functions on \triangle , so $d_A\xi$ and $d_A\eta$ represent elements of the tangent space to $G \times G$. Here, $\text{Tr}(\cdot)$ represents the ad-invariant inner product on the Lie algebra.

From now on, we only consider the inner product at A=0. The reason is that the metric $\langle a,b \rangle = \int \text{Tr}(a \wedge *b)$ is ad-invariant (where * denotes the Hodge star operator), and since the gauge action at the infinitesimal level is the adjoint action, this metric is invariant under the action of the gauge group and in particular under the action of the based gauge group. Since any flat connection is gauge equivalent to the trivial connection on a triangle, we only need to consider the inner product at A=0.

Recall that the hyperbolic metric in geodesic polar coordinates is

$$ds^2 = d\rho^2 + \sinh^2 \rho d\sigma^2$$

where ρ is the distance from a chosen point (x_0 in Figure 1) and σ is the polar angle with respect to this point. Let * denote the Hodge star operator on the 2-manifold; the star operator with respect to these polar coordinates is

$$*d\rho = \sinh \rho d\sigma, *d\sigma = \frac{-1}{\sinh \rho} d\rho$$

(see [B]). The first question is to characterize the function ξ . Recall that the metric is defined as the integral over the whole triangle, (take A=0 as in the previous paragraph)

$$<(\xi_1,\xi_2),(\eta_1,\eta_2)>=:\int_{\triangle}\operatorname{Tr}(d\xi(p)\wedge*d\eta(p)).$$

By Stokes' theorem we know that

$$\begin{split} \int_{\triangle} \mathrm{Tr}(d\xi \wedge *d\eta) &= \int_{\triangle} \mathrm{Tr}[d(\xi \wedge *d\eta) - \xi d * d\eta] \\ &= \int_{\partial \triangle} \mathrm{Tr} \xi * d\eta - \int_{\triangle} \mathrm{Tr} \xi d * d\eta \end{split}$$

Thus, if we solve the equation

$$(4) d*d\xi = 0$$

the integral becomes a line integral around the boundary $\partial \triangle$ and $\xi(\rho, \sigma)$ is such that it satisfies equation (4). We want to find such ξ .

We use the substitution

$$u(\rho) = \int^{\rho} \frac{1}{\sinh t} dt = \ln \tanh \frac{\rho}{2}.$$

The equations for the Hodge star operator become

$$*du = d\sigma$$

$$*d\sigma = -du$$

We now have to solve the equation

$$d(*d\xi) = 0$$

We have

$$d\xi = \frac{\partial \xi}{\partial u} du + \frac{\partial \xi}{\partial \sigma} d\sigma$$

so

$$d(*d\xi) = d(\frac{\partial \xi}{\partial u}d\sigma - \frac{\partial \xi}{\partial \sigma}du)$$
$$= (\frac{\partial^2 \xi}{\partial \sigma^2} + \frac{\partial^2 \xi}{\partial u^2})du \wedge d\sigma$$

So the equation we need to solve is

(5)
$$\frac{\partial^2 \xi}{\partial \sigma^2} + \frac{\partial^2 \xi}{\partial u^2} = 0.$$

Let us take a Fourier decomposition of ξ in the σ variable:

$$\xi(u,\sigma) = \int_{\mathbb{R}} \hat{\xi}(u,k)e^{ik\sigma}dk$$

So (5) becomes

(6)
$$\frac{\partial^2}{\partial u^2} \hat{\xi}(u,k) - k^2 \hat{\xi}(u,k) = 0$$

This equation (6) has the following solutions:

$$\hat{\xi}(u,k) = C_{+}(k)\tau^{k} + C_{-}(k)\tau^{-k}$$

recalling that $\tau = \exp(u)$. Imposing the condition that $\hat{\xi}(u, k)$ is finite at u = 0, we get

$$\hat{\xi}(u,k) = C_+(k)\tau^k$$

when k > 0, and

$$\hat{\xi}(u,k) = C_{-}(k)\tau^{|k|}$$

when k < 0. Recall that ϕ is the polar angle of the geodesic triangle. Let us impose the additional constraint that $\xi(u,\sigma)$ attains its maximum on two edges of the triangle $(\gamma_1$ which is $\sigma = 0$ and γ_2 which is $\sigma = \phi$, in other words $\frac{\partial}{\partial \sigma} \xi(\rho,\sigma) = 0$ when $\sigma = 0$ and $\sigma = \phi$. This leads to

$$\xi(u,\sigma) = Y\tau^k \cos k\sigma$$

where $Y \in \mathfrak{g}$ is a constant and

$$(7) k = \pi/\phi.$$

To replace $d\sigma$ by a multiple of $d\tau$, recall the geodesic equation for γ_3 ((1), Coxeter's equation). To replace $d\rho$ by a multiple of $d\tau$, we have $d\rho = \sinh^2 \rho \frac{1}{2} (\frac{1}{\tau^2} - 1) d\tau$.

2.2. Riemannian volume of the moduli space of flat connections on a nonorientable surface. Consider a more specific geodesic triangle, the triangle with two sides of equal length L. This means σ is fixed on those two sides and the third side is determined by Coxeter's equation (1), where (ρ, σ) are the polar coordinates as defined above.

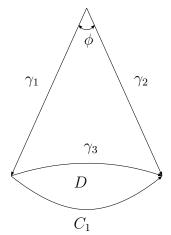
Note that writing ξ in terms of its Fourier decomposition accomplishes the same thing as solving the equation $d*d\xi=0$ by the method of separation of variables. We solved this equation in the previous subsection.

Thus we obtain

(8)
$$\xi(\rho,\sigma) = Y\tau(\rho)^k \cos k\sigma, \ k = \pi/\phi$$

so that the maximum of $|\xi|$ is achieved on the boundary, and $Y \in \mathfrak{g}$ is a variable we choose so that we can get the desired holonomy along the boundary. The holonomies were specified by the equations (2) and (3).

We can consider the following triangle. Notice that the curve C_1 , ρ =constant, is not a geodesic, but γ_3 is.



PSfrag replacements

FIGURE 2. Triangle

We can find the integral over the triangle bounded by γ_1, γ_2, C_1 where C_1 is the curve specified by the equation $\rho = L = \text{constant}$:

$$\int_{\gamma_1} \operatorname{Tr}(\xi \wedge *d\xi) = \int_{\gamma_2} \operatorname{Tr}(\xi \wedge *d\xi) = 0$$

$$\int_{C_1} \operatorname{Tr}(\xi \wedge *d\xi) = \operatorname{Tr}(YY)k \left[\tanh(\frac{L}{2}) \right]^{2k} \int_0^{\phi} d\sigma \cos^2 k\sigma$$

$$= \operatorname{Tr}(YY) \left[\tanh(\frac{L}{2}) \right]^{2k} \left(\frac{k\sigma}{2} + \frac{\sin 2k\sigma}{4} \right) \Big|_0^{\phi}$$

$$= \operatorname{Tr}(Y^2) \left[\tanh(\frac{L}{2}) \right]^{2k} \frac{\pi}{2}$$

Thus the integral over the triangle bounded by $\gamma_1, \gamma_2, \gamma_3$ is the integral over the triangle bounded by γ_1, γ_2, C_1 minus the integral over the region \mathcal{D} .

$$\int_{\mathcal{D}} \operatorname{Tr}(d\xi \wedge *d\xi) = \int_{\mathcal{D}} \operatorname{Tr}(Y^{2}) k^{2} \tau^{2k} (\frac{\cos^{2} k\sigma}{\tau} + \frac{\sin^{2} k\sigma}{\tau}) d\tau \wedge d\sigma$$

$$= \int_{\mathcal{D}} \operatorname{Tr}(Y^{2}) k^{2} \tau^{2k} \frac{1}{\tau} d\tau \wedge d\sigma$$

$$= \operatorname{Tr}(Y^{2}) k^{2} \int_{0}^{\phi} d\sigma \int_{\tau(\gamma_{3})}^{\tau(C_{1})} \tau^{2k} \frac{d\tau}{\tau}$$

$$= \operatorname{Tr}(Y^{2}) k^{2} \int_{0}^{\phi} (\frac{\tau^{2k}(C_{1}(\sigma))}{2k} - \frac{\tau^{2k}(\gamma_{3}(\sigma))}{2k}) d\tau$$

where $\tau(C_1(\sigma)) = \tanh(L/2)$ is a constant independent of σ .

Now the equation for γ_3 is (see equation (1))

$$\cos(\sigma - \phi/2) \tanh \rho = \cos(\phi/2) \tanh L$$

and

$$\tanh \rho = \frac{2\tau}{1+\tau^2}.$$

So we have

$$\tau(\gamma_3(\sigma)) = \frac{\cos(\sigma - \phi/2)}{l} - \sqrt{\left(\frac{\cos(\sigma - \phi/2)}{l}\right)^2 - 1}, \ l = \cos(\phi/2) \tanh L$$

Thus

$$\int_{\mathcal{D}} \operatorname{Tr}(d\xi \wedge *d\xi) = \frac{k}{2} \operatorname{Tr}(Y^{2}) \left[\tanh(\frac{L}{2}) \right]^{2k} \phi$$
$$-\frac{k}{2} \operatorname{Tr}(Y^{2}) \int_{0}^{\phi} \left[\frac{\cos(\sigma - \phi/2)}{l} - \sqrt{\left(\frac{\cos(\sigma - \phi/2)}{l}\right)^{2} - 1} \right]^{2k} d\sigma.$$

Let $x = \cos(\sigma - \phi/2)$;

$$\int_{\mathcal{D}} \text{Tr}(d\xi \wedge *d\xi) = \frac{k}{2} \text{Tr}(Y^2) \left[\tanh(L/2) \right]^{2k} \phi
-\frac{k}{2} \text{Tr}(Y^2) \left[\int_{\cos(\phi/2)}^{1} \left(\frac{x}{l} - \sqrt{(\frac{x}{l})^2 - 1} \right)^{2k} \frac{dx}{\sqrt{1 - x^2}} \right]
- \int_{1}^{\cos(\phi/2)} \left(\frac{x}{l} - \sqrt{(\frac{x}{l})^2 - 1} \right)^{2k} \frac{dx}{\sqrt{1 - x^2}} \right]
= \text{Tr}(Y^2) \frac{k\phi}{2} \left[\tanh(L/2) \right]^{2k} - k \text{Tr}(Y^2) \int_{\cos(\phi/2)}^{1} \left(\frac{x}{l} - \sqrt{(\frac{x}{l})^2 - 1} \right)^{2k} \frac{dx}{\sqrt{1 - x^2}} \right]$$

Thus

$$\int_{\triangle} \operatorname{Tr}(d\xi \wedge *d\xi) = \int_{\gamma_1 - \gamma_2 + C_1} \operatorname{Tr}(\xi \wedge *d\xi) - \int_{\mathcal{D}} \operatorname{Tr}(d\xi \wedge *d\xi)$$

$$= k \operatorname{Tr}(Y^2) \int_{\cos(\phi/2)}^{1} \left(\frac{x}{l} - \sqrt{(\frac{x}{l})^2 - 1}\right)^{2k} \frac{dx}{\sqrt{1 - x^2}}$$

and

(9)
$$\int_{\cos(\phi/2)}^{1} \left(\frac{x}{l} - \sqrt{\left(\frac{x}{l}\right)^2 - 1}\right)^{2k} \frac{dx}{\sqrt{1 - x^2}} = S_1 + S_2,$$

where

(10)
$$S_1 = \sum_{s=1}^k \frac{(2k)!}{(2s)!(2k-2s)!} \int_{\cos(\phi/2)}^1 (\frac{x}{l})^{2s} ((\frac{x}{l})^2 - 1)^{k-s} \frac{dx}{\sqrt{1-x^2}}$$

and

$$S_2 = -\sum_{s=0}^{k-1} \frac{(2k)!}{(2s+1)!(2k-2s-1)!} \int_{\cos\phi/2}^1 \left(\frac{x}{l}\right)^{2s+1} \left(\left(\frac{x}{l}\right)^2 - 1\right)^{k-s-1} \sqrt{\left(\frac{x}{l}\right)^2 - 1} \frac{dx}{\sqrt{1-x^2}}.$$

We can use the trigonometric substitution $x = \cos \theta$ for the integral (10). This yields

$$\int_{\cos(\phi/2)}^{1} \sum_{s=1}^{k} \left(\frac{x^{2s}}{l^{2s}}\right) \left(\left(\frac{x}{l}\right)^{2} - 1\right)^{k-s} \frac{dx}{\sqrt{1 - x^{2}}}$$

$$= \int_{0}^{\phi/2} \sum_{s=1}^{k} \frac{(\cos^{2}\theta)^{s}}{l^{2s}} \left(\frac{\cos^{2}\theta}{l^{2}} - 1\right)^{k-s} d\theta$$

$$= \sum_{s=1}^{k} \sum_{r=0}^{k-s} \frac{1}{l^{2(s+r)}} (-1)^{k-s-r} \frac{(k-s)!}{r!(k-s-r)!} \int_{0}^{\phi/2} (\cos^{2}\theta)^{s+r} d\theta$$

$$= \sum_{s=1}^{k} \sum_{r=0}^{k-s} \frac{1}{l^{2(s+r)}} \frac{(k-s)!(-1)^{k-s-r}}{r!(k-s-r)!} \left[\frac{1}{2^{s+r}} \frac{(2s+2r)!}{(s+r)!(s+r)!} \phi/2 + \frac{1}{2^{2(s+r)-1}} \sum_{p=0}^{s+r-1} \frac{(2s+2r)!}{p!(2s+2r-2p)!} \frac{\sin(s+r-p)\phi}{2(s+r-p)}\right]$$

The integral (11) can be obtained by the substitution $y = \sqrt{1 - x^2}$. Introducing $m^2 = 1 - l^2$ and y = mz, this gives

$$\int_{\cos(\phi/2)}^{1} \sum_{s=0}^{k-1} \frac{(2k)!}{(2s+1)!(2k-2s-1)!} \left(\frac{x}{l}\right)^{2s+1} \left(\left(\frac{x}{l}\right)^{2}-1\right)^{k-s-1} \frac{1}{\sqrt{\left(\frac{x}{l}\right)^{2}-1}} \frac{dx}{\sqrt{1-x^{2}}}$$

$$= \sum_{s=0}^{k-1} \sum_{t=0}^{s} \int_{0}^{(1/m)\sin(\phi/2)} \frac{1}{l^{2k}} \frac{s!}{t!(s-t)!} (-m^{2}z^{2})^{t} m^{2(k-s-1)} (1-z^{2})^{k-s-1} m^{2} \sqrt{1-z^{2}} dz$$

Now let $z = \sin \theta$, and we obtain

$$\begin{split} \sum_{s=0}^{k-1} \sum_{t=0}^{s} \sum_{r=0}^{t} \frac{m^{2(k-s+t)}}{(1-m^2)^k} (-1)^{t+r} \frac{s!}{r!(t-r)!(s-t)!} \int_{0}^{\sin^{-1}[(1/m)\sin(\phi/2)]} (\cos^2 \theta)^{k-s+r} d\theta \\ &= \sum_{s=0}^{k-1} \sum_{t=0}^{s} \sum_{r=0}^{t} \frac{m^{2(k-(s-t))}}{(1-m^2)^k} (-1)^{t+r} \frac{s!}{r!(t-r)!(s-t)!} \times \\ &\times \left[\frac{1}{2^{2(k-(s-r))}} \frac{[2(k-s+r)]!}{(k-s+r)!(k-s+r)!} \theta_m \right] \end{split}$$

$$+\frac{1}{2^{2(k-s+r)-1}}\sum_{p=0}^{k-s+r-1}\frac{[2(k-s+r)]!}{p!(2[k-s+r]-p)!}\frac{\sin\{2\theta_m(k-s+r-p)\}\}}{2(k-s+r-p)}$$

where $\theta_m = \arcsin(1/m\sin(\phi/2))$.

We denote the integral (9) by $h(\phi)$ because it is a function of the top angle ϕ . Thus, the metric on the geodesic triangle is

(12)
$$\langle \xi, \xi \rangle = k \operatorname{Tr}(YY) h(\phi)$$

If we choose an orthonormal basis e_1, e_2, \dots, e_n for Lie(G), then the volume element of this moduli space using this metric is $\sqrt{\det \Gamma}$, and

$$\det\Gamma = (kh(\phi))^n$$
, using (12)

where n is the dimension of Lie(G) i.e. \mathfrak{g} .

We may assume the length of γ_3 is fixed (since γ_3 will be glued to the boundary of a Riemann surface); denote this length by b. We have

$$\cosh^{2} L = \frac{\sinh^{2} b}{2(\cosh b - 1)} + \frac{(\cosh b - 1)}{2} \frac{(1 + \cos \phi)^{2}}{1 - \cos^{2} \phi}
= \frac{2(\cosh b - \cos \phi)(\cosh b - 1)(\cos \phi + 1)}{2(\cosh b - 1)(1 - \cos^{2} \phi)}
= \frac{\cosh b - \cos \phi}{1 - \cos \phi}$$

is our relation between ϕ and L once b is fixed.

If $\tau(L) = \tanh L/2$, then the relation between $\tau(L)$ and ϕ is

(13)
$$\tau^{2}(\phi) = \tau^{2}(L(\phi)) = \frac{\sqrt{\frac{\cosh b - \cos \phi}{1 - \cos \phi}} - 1}{\sqrt{\frac{\cosh b - \cos \phi}{1 - \cos \phi}} + 1}$$

and the volume element is

$$\sqrt{\det\Gamma} = [kh(\phi)]^{n/2}$$

where n is the dimension of Lie(G).

2.3. Σ is the connected sum of a Riemann surface with P. To consider the volume of the moduli space of the connected sum of a Riemann surface with P, first, let us look at the following lemmas:

Lemma 2. Let M be a Riemannian manifold with metric Γ . Let $f: M \to \mathbb{R}$ be a smooth function for which $df_m \neq 0$ for any $m \in M$. Then

$$Vol(M) = \int_{\mathbb{R}} dt \frac{Volf^{-1}(t)}{df(v(t))}$$

where v(t) is the unit normal vector to $f^{-1}(t)$.

Proof. The volume form on T_mM is $e_1^* \wedge \cdots \wedge e_n^*$ where e_j are normal tangent vectors i.e. $\Gamma(e_j, e_k) = \delta_{jk}$ and e_i^* are the dual basis vectors for T_m^*M for any $m \in M$. Choose $e_1, \cdots, e_{n-1} \in T_m(f^{-1}(t))$ so $e_1^* \wedge \cdots \wedge e_{n-1}^*$ is the volume form on $T_m(f^{-1}(t))$. Then $e_n^* = \frac{df}{df(v(t))}$ since v(t) is the unit vector normal to $f^{-1}(t)$. Thus

$$Vol(M) = \int_{M} (e_{1}^{*} \wedge \cdots \wedge e_{n-1}^{*}) \wedge e_{n}^{*}$$

$$= \int_{M} (e_{1}^{*} \wedge \cdots \wedge e_{n-1}^{*}) \wedge \frac{df}{df(v(t))}$$

$$= \int_{t \in \mathbb{R}} dt \int_{f^{-1}(t)} \frac{(dvol)}{df(v(t))}$$

$$= \int_{\mathbb{R}} dt \frac{Vol(f^{-1}(t))}{df(v(t))}$$

Similarly, we have the following lemma,

Lemma 3. Let M be a Riemannian manifold with metric Γ , and $f: M \to G$ is a smooth map for which df has maximal rank. Then

$$Vol(M) = \int_{g \in G} \frac{dg}{dg(\wedge_{i=1}^{N} df(v_i))} Vol(f^{-1}(g))$$

where dg is the volume element given by a Riemannian metric on G and v_1, \dots, v_N are unit normal vectors to $f^{-1}(g)$ with $N = \dim G$.

Now let us return to our particular situation.² We have a nonorientable surface Σ which is the connected sum of a Riemann surface Σ_1 with a nonorientable surface Σ_2 (P or a Klein bottle). Denote $M_1 = Hom(\pi_1(\Sigma_1), G)$ where Σ_1 is the Riemann surface with one boundary component, and $M_2 = Hom(\pi_1(\Sigma_2), G)$ where in this section $\Sigma_2 = P$ with one disk removed. Here $\pi_1(\Sigma_2) = \{x, y | x = y^2\} \cong Z$ so $Hom(\pi_1(\Sigma_2), G) \cong G$. Define maps $f_i : M_i \to G$ for i = 1, 2 by sending a representation to its value on the loop around the boundary. Let

$$M = \{(m_1, m_2) \in M_1 \times M_2 \mid f_1(m_1) = f_2(m_2)\}\$$

Now we use Lemma 3 with $M_2 \cong G$ and let $f: M \to G = M_2$ be $(m_1, m_2) \mapsto m_2$, we have

$$Vol(M) = \int_{G} \frac{dg}{dg(\wedge_{i} df(v_{i}))} Volf^{-1}(g).$$

²For other approaches to measures on moduli spaces, see [Fine], [Fo], [Liu] and [BeSe, Se1, Se2, Se3].

Note that the metric on M is $\pi_1^*h_1 + \pi_2^*h_2$ where h_1 is the metric on M_1 and h_2 on M_2 which is given by the equation (12) i.e. (Haar measure) $\times kh(\phi)^{n/2}$. Thus we can choose an orthonormal basis $\{v_j\}$ in \mathfrak{g} and $dg(\wedge_j df(v_j)) = 1$. Thus we have $Vol(f^{-1}(g)) = Vol(f_1^{-1}(g^2))Vol(f_2^{-1}(g^2))$ because $f^{-1}(g) = f_1^{-1}(g^2) \times f_2^{-1}(g^2)$. It follows that

$$Vol(M) = \int_{g \in G} Vol(f_1^{-1}(g^2)) Vol(f_2^{-1}(g^2)) dg$$

Notice that the moduli space of flat connections on a Riemann surface with one boundary component about which the holonomy is constrained to take a fixed value (in other words the moduli space of parabolic bundles) is a Kähler manifold (see for instance [AB]) so its symplectic volume (as specified by Witten's formula) is equal to its Riemannian volume (for a metric derived from any metric on the Riemann surface). Hence our procedure will give the Riemannian volume on the moduli space of gauge equivalence classes of flat connections on the connected sum.

We know from [W] the volume formula of a moduli space of flat connections on a compact orientable surface Σ_{ℓ} of genus ℓ with boundary component [W](4.114):

If $s \in T/W$ is a conjugacy class, then

$$Vol(\mathcal{M}(\Sigma_{\ell}, s)) = C_1 \sum_{\alpha} \frac{1}{(\dim \alpha)^{2\ell - 1}} \chi_{\alpha}(s) \sqrt{F(s)},$$

where α runs over all isomorphism classes of irreducible representations of G, the representation α has character χ_{α} , and the constant C_1 is

$$\frac{\sharp Z(G) Vol(G)^{2\ell-2+1}}{(2\pi)^{\dim\mathcal{M}(\Sigma_{\ell},s)} Vol(T)}.$$

Here

$$\dim \mathcal{M}(\Sigma_{\ell}, s) = (2\ell - 2) \mid G \mid + \mid T \mid,$$

where |G| denotes the dimension of G and |T| denotes the dimension of the maximal torus T. Note also that F(s) is the volume of the conjugacy class through s as defined in [W](4.53)

$$v = \frac{Vol(G)}{Vol(T)}v_0F(t),$$

where v represents the measure on T/W by pushing down the Haar measure on G (under the natural map from a group element to its conjugacy class) and v_0 represents the measure on T/W by restricting the metric on \mathfrak{g} to Lie(T) and then identifying Lie(T) with the tangent space to T/W.

Thus the volume of the moduli space of flat connections on the connected sum of a Riemann surface with a projective plane is

$$Vol(\mathcal{M}(\Sigma)) = Vol(\mathcal{M}(\Sigma_{\ell}\sharp P)) = \int_{T/W} Vol(\mathcal{M}(\Sigma_{\ell}, s)) Vol(\mathcal{M}(P, s)) ds$$
$$= \int_{T/W} \frac{Vol(\mathcal{M}(\Sigma_{\ell}, s)) Vol(\mathcal{M}(P, s))}{\frac{Vol(G)}{Vol(T)} F(s)} \frac{Vol(G)}{Vol(T)} F(s) ds$$

Denote by R the map $G \to G, g \mapsto g^2$. Weyl's integral formula tells us that

$$\int_G f(g)dg = \int_{T/W} F(s)f(s)\frac{Vol(G)}{Vol(T)}ds.$$

Thus,

$$Vol(\mathcal{M}) = \int_{G} C_{1} \sum_{\alpha} \frac{1}{(\dim(\alpha))^{2\ell-1}} \chi_{\alpha}(g) \frac{Vol(T)}{Vol(G)} R_{*}(\sqrt{\det\Gamma} dg)$$

$$= C_{1} \frac{Vol(T)}{Vol(G)} \sum_{\alpha} \frac{1}{(\dim(\alpha))^{2\ell-1}} \int_{G} \chi_{\alpha}(g^{2}) \sqrt{\det\Gamma} dg$$

$$= C \frac{Vol(T)}{Vol(G)} \sum_{\alpha} \frac{1}{(\dim(\alpha))^{2\ell-1}} f_{\alpha}(h(\phi))^{|G|/2} Vol(G)$$

where the last equation is obtained by using

$$\int_{G} \chi_{\alpha}(g^{2}) dg = f_{\alpha} Vol(G)$$

([W] (2.70)) where $f_{\alpha} = 1, -1, 0$ depending on whether the representation α admits a symmetric invariant bilinear form, an antisymmetric bilinear form, or no invariant bilinear form at all. Here $\dim(\alpha)$ is the dimension of the representation α , and its character is denoted by χ_{α} . We get

$$Vol(\mathcal{M}) = \frac{\sharp Z(G)Vol(G)^{2\ell-1}}{(2\pi)^{(2\ell-2)|G|+|T|}} H(\phi) \sum_{\alpha} \frac{f_{\alpha}}{(\dim(\alpha))^{2\ell-1}}$$

where $H(\phi) = (kh(\phi))^{|G|/2}$ and $k = \pi/\phi$.

We compare our result to Witten's formula [W](4.93)

$$Vol(\mathcal{M}) = \frac{\sharp Z(G)Vol(G)^{2\ell-1}}{(2\pi)^{(2\ell-1)|G|}} \sum_{\alpha} \frac{f_{\alpha}}{(\dim(\alpha))^{2\ell-1}}$$

Our formula differs from Witten's by a multiplicative factor of $H(\phi)$ $(2\pi)^{|G|-|T|}$. The factor $(2\pi)^{|G|-|T|}$ is due to Witten's choice of a different normalization. The factor $H(\phi)$ results from our choice of a metric

on the nonorientable part of the surface (the projective plane). Note Witten did not choose a metric on P. On the other hand our formula for $Vol(\mathcal{M})$ is a function of the angle ϕ for a fixed surface.

Remark 4. Witten remarks in [W] (p. 163) that for a nonorientable 2-manifold the volume defined using Reidemeister-Ray-Singer torsion is independent of the choice of metric on the 2-manifold, while the Riemannian volume depends on the metric. For an orientable 2-manifold, the moduli space of flat connections is a Kähler manifold, so the Riemannian volume equals the symplectic volume, and is thus independent of the choice of metric. Our results are consistent with this observation.

2.4. Σ is a connected sum of a Riemann surface with a Klein bottle. We know from [W] the volume formula of a moduli space of flat connections on a compact orientable surface of genus ℓ with two boundary components [W] (4.114), where $s_1, s_2 \in T/W$, are two conjugacy classes and the holonomies around the two boundary components are fixed at s_1 and s_2 ,

$$Vol(\mathcal{M}(\Sigma_{\ell}, s_1, s_2)) = C_2 \sum_{\alpha} \frac{1}{(\dim(\alpha))^{2\ell}} \chi_{\alpha}(s_1) \sqrt{F(s_1)} \chi_{\alpha}(s_2) \sqrt{F(s_2)},$$

where the constant C_2 is

$$\frac{\sharp Z(G)Vol(G)^{2\ell}}{(2\pi)^{\dim\mathcal{M}(\Sigma_{\ell},s_1,s_2)}Vol(T)^2},$$

and

$$\dim \mathcal{M}(\Sigma_{\ell}, s_1, s_2) = (2\ell - 2) \mid G \mid +2 \mid T \mid.$$

Thus the volume of the moduli space of flat connections on the connected sum of a Riemann surface with two projective planes (equivalently, the connected sum with one Klein bottle) is,

$$Vol(\mathcal{M}(\Sigma)) = Vol(\mathcal{M}(\Sigma_{\ell} \sharp \text{Klein bottle})) = Vol(\mathcal{M}(\Sigma_{\ell} \sharp P \sharp P))$$

$$= \int_{T/W \times T/W} ds_1 ds_2 Vol(\mathcal{M}(\Sigma_{\ell}, s_1, s_2)) Vol(\mathcal{M}(P, s_1)) Vol(\mathcal{M}(P, s_2))$$

Let $\sqrt{\det\Gamma^1}$ and $\sqrt{\det\Gamma^2}$ denote the volume elements on the two copies of P-D respectively. We have

$$Vol(\mathcal{M}) = \int_{G\times G} \frac{Vol(\mathcal{M}((\Sigma_{\ell}, g_1, g_2)))}{\sqrt{F(g_1)}\sqrt{F(g_2)}} \frac{Vol(T)^2}{Vol(G)^2} R_*(\sqrt{\det\Gamma^1}\sqrt{\det\Gamma_2}dg_1dg_2)$$

$$= C_2 \sum_{\alpha} \frac{1}{(\dim(\alpha))^{2\ell}} \int_{G\times G} \chi_{\alpha}(g_1)\chi_{\alpha}(g_2) \frac{Vol(T)^2}{Vol(G)^2} R_*(\sqrt{\det\Gamma_1}\sqrt{\det\Gamma_2}dg_1dg_2)$$

$$= C_2 \frac{Vol(T)^2}{Vol(G)^2} \sum_{\alpha} \frac{1}{(\dim(\alpha))^{2\ell}} \int_{G} \chi_{\alpha}(g^2)\sqrt{\det\Gamma_1}\sqrt{\det\Gamma_2}dg_1dg_2$$

We use

$$\int_{G} \chi_{\alpha}(g^{2}) dg = f_{\alpha} Vol(G)$$

(see [W] (2.70)) and thus the volume becomes

$$\frac{\sharp Z(G)Vol(G)^{2\ell-2}}{(2\pi)^{(2\ell-2)|G|+2|T|}} \sum_{\alpha} \frac{1}{(\dim(\alpha))^{2l}} f_{\alpha}^{2} H_{1}(\phi_{1}) H_{2}(\phi_{2}) Vol(G)^{2}$$

where $H(\phi_i) = (kh(\phi_i))^{|G|/2}$ and ϕ_1 , ϕ_2 are the top angles of the two triangles respectively, and f_{α} is defined as in Section 2.3. Note that $f_{\alpha}^2 = 1$ if $\alpha = \bar{\alpha}$ and $f_{\alpha}^2 = 0$ otherwise. We get the final formula

$$Vol(\mathcal{M}) = \frac{\sharp Z(G)Vol(G)^{2l}}{(2\pi)^{(2\ell-2)|G|+2|T|}} H_1(\phi_1) H_2(\phi_2) \sum_{\alpha = \bar{\alpha}} \frac{1}{(\dim(\alpha))^{2\ell}}.$$

We compare this with Witten's formula [W](4.77)

$$Vol(\mathcal{M}) = \frac{\sharp Z(G)Vol(G)^{2\ell}}{(2\pi)^{(2\ell)|G|}} \sum_{\alpha = \bar{\alpha}} \frac{1}{(\dim(\alpha))^{2\ell}}$$

Our formula differs from Witten's formula by a multiplicative factor of $H(\phi_1)$ $H(\phi_2)$ $(2\pi)^{2(|G|-|T|)}$. The factor $(2\pi)^{2(|G|-|T|)}$ is due to Witten's choice of a different normalization. The factors $H(\phi_i)$ result from our choice of a metric on the two projective planes.

Notice that there are two factors $H(\phi)$ (in contrast to the case when the manifold is a connected sum of a Riemann surface with one copy of P, when there is only one such factor). Thus $Vol(\mathcal{M})$ is a function of the angles ϕ_1, ϕ_2 for a fixed surface Σ_l .

We may summarize our conclusions as follows. When we take the connected sum of a Riemann surface with a real projective plane formed by identifying two sides of length L of a geodesic hyperbolic triangle with polar angle ϕ , the volume we have obtained is a function of the angle ϕ since the length L of the side of the triangle is determined

once the length of the third edge of the triangle is given. A pair (L, ϕ) gives a conformal structure on the triangle. Once we fix a conformal structure, we obtain a volume of the moduli space determined by this structure. The situation is similar for the connected sum of a Riemann surface with two projective planes.

3. WITTEN'S VOLUME FORMULA AND HAAR MEASURE

In this section, we would like to look at Witten's volume formula for the moduli space of flat connections on a surface from the Riemannian point of view. Since the moduli space can be identified with the space of representations of a surface group (in other words $\operatorname{Hom}(\pi_1(\Sigma), G)/G$) and a compact Lie group has a natural Riemannian measure, the Haar measure, we can try to understand Witten's formula for the moduli space by pushing forward the Haar measure on G.

We will use the following two facts to show our argument.

• Weyl's integral formula (cf. [BD](4.1.11))

$$|W| \int_{G} f(g)dg = \int_{T} [F(t) \int_{G} f(gtg^{-1})dg]dt$$

If f is conjugation invariant, the formula becomes

$$\begin{split} |W| \int_G f(g) dg &= \int_T F(t) f(t) \frac{Vol(G)}{Vol(T)} dt \\ &= |W| \int_{T/W} i_*(F(t)) f(i^{-1}(t)) \frac{Vol(G)}{Vol(T)} i_* dt \\ &= |W| \int_{s \in T/W} F(i^{-1}(s)) f(i^{-1}(s)) \frac{Vol(G)}{Vol(T)} ds \end{split}$$

Here $i: T \to T/W$ is the local isomorphism with $i_*dt =: ds$.

Thus we have

$$\int_{G} f(g)dg = \int_{s \in T/W} F(s)f(s)\frac{Vol(G)}{Vol(T)}ds$$

Recall that


 $F(s) = F(i^{-1}(s))$ is the volume of the conjugacy class containing s as defined for example in [W](4.53)

$$v = \frac{Vol(G)}{Vol(T)}v_0F(s),$$

where v represents the measure on T/W by pushing down the Haar measure on G (under the natural map from a group element to its

 $^{^3}$ For a related treatment of the role of Haar measure in determining volumes, see [AMM] and [AMW].

conjugacy class) and v_0 represents the measure on T/W obtained by restricting the metric on \mathfrak{g} to $\mathrm{Lie}(T)$ (which determines a Haar measure on T) and then identifying $\mathrm{Lie}(T)$ with the tangent space to T/W. This is in the picture shown below:



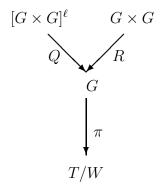
with $v = u_* dg$, and $v_0 = i_* dt$, where dg and dt are the Haar measures on G and T respectively. Here $i: T \to T/W$ is the local isomorphism and $u: G \to T/W$ is the map which maps g to its conjugacy class.

• Pushforward of volume under a surjective map: Suppose $p: M \to N$ is a surjective map, and $f: N \to R$ is a map, and V_M and V_N are volume forms for M and N respectively. Then a function h characterizing the pushforward is defined by

$$\int_M f(p(x))V_M = \int_N f(y)h(y)V_N, \text{ where } p_*(V_M)(y) = h(y)V_N.$$

Roughly speaking, $h(y) = vol(x \in M \mid p(x) = y)$.

3.1. Σ is a one punctured Riemann surface of genus $\ell + 1$. The following picture shows the relations between the pushforwards.



where
$$Q(A_1, \dots, A_\ell, B_1, \dots, B_\ell) = \prod_{i=1}^{\ell} A_i B_i A_i^{-1} B_i^{-1}$$

and $R(g_1, g_2) = h g_1 g_2 g_1^{-1} g_2^{-1}$

where h is the holonomy around the boundary.

We want to show that Witten's formula [W] (4.114) is the pushforward of the Haar measure on G i.e. prove Witten's formula (4.114) by induction on ℓ (assuming that [W] (4.114) is true for genus ℓ , we prove it for genus $\ell + 1$). The induction hypothesis is valid for $\ell = 0$ because by [W] (2.43) we have

(14)
$$\sum_{\alpha} (\dim \alpha) \chi_{\alpha}(s) = \delta(s-1)$$

and the moduli space $\mathcal{M}(\Sigma_0, s)$ is one point if s = 1 and empty otherwise, so its volume is $\delta(s - 1)$.

The volume formula for a moduli space of flat connections on a compact orientable surface with one boundary component [W](4.114) is: $s \in T/W$, a conjugacy class,

$$Vol(\mathcal{M}(\Sigma_{\ell}, s)) = \frac{\sharp Z(G) Vol(G)^{2\ell - 2 + 1}}{(2\pi)^{(2\ell - 2)|G| + |T|} Vol(T)} \sum_{\alpha} \frac{1}{(\dim(\alpha))^{2\ell - 1}} \chi_{\alpha}(s) \sqrt{F(s)}$$

Consider a torus Σ_1 with one boundary component. If $\Sigma_1 - D$ is glued to Σ_l along the boundary of D, we obtain Σ_{l+1} .

Let $h \in G$ be the holonomy around the boundary component of Σ_1 (which becomes the boundary component of $\Sigma_{\ell+1}$ after gluing to Σ_{ℓ}). We have

$$Vol(\mathcal{M}(\Sigma_{\ell+1}, h)) = Vol(\mathcal{M}(\Sigma_{\ell} \sharp \Sigma_{1}, h)) = \int_{T/W} Vol(\mathcal{M}(\Sigma_{\ell}, s)) Vol(\mathcal{M}(\Sigma_{1}, s, h)) ds$$
$$= \int_{T/W} \frac{Vol(\mathcal{M}(\Sigma_{\ell}, s)) Vol(\mathcal{M}(\Sigma_{1}, s, h))}{F(s) \frac{Vol(G)}{Vol(T)}} F(s) \frac{Vol(G)}{Vol(T)} ds$$

Also

$$\frac{Vol(\mathcal{M}(\Sigma_1, s, h))}{\sqrt{F(s)}}ds = R_*(dg_1 \wedge dg_2)$$

Thus we have

$$Vol(\mathcal{M}(\Sigma_{\ell+1}, h)) = \int_{T/W} \frac{Vol(\mathcal{M}(\Sigma_{\ell}, s))}{\frac{Vol(G)}{Vol(T)}} \frac{Vol(\mathcal{M}(\Sigma_{1}, s, h))}{\sqrt{F(s)}} F(s) \frac{Vol(G)}{Vol(T)} ds$$

$$= \frac{\sharp Z(G)Vol(G)^{2\ell-2+1}}{(2\pi)^{(2\ell-2)|G|+|T|}Vol(T)} \frac{Vol(T)}{Vol(G)} \sum_{\alpha} \frac{1}{(\dim(\alpha))^{2\ell-1}} \int_{G} \chi_{\alpha}(g) R_{*}(dg_{1} \wedge dg_{2})$$

$$= \frac{\sharp Z(G)Vol(G)^{2\ell-2}}{(2\pi)^{(2\ell-2)|G|+|T|}} \sum_{\alpha} \frac{1}{(\dim(\alpha))^{2\ell-1}} \int_{G \times G} \chi_{\alpha}(hg_{1}g_{2}g_{1}^{-1}g_{2}^{-1}) dg_{1} dg_{2}$$

$$= \frac{\sharp Z(G)Vol(G)^{2\ell-2}}{(2\pi)^{(2\ell-2)|G|+|T|}} \sum_{\alpha} \frac{1}{(\dim(\alpha))^{2\ell-1}} \int_{G} \chi_{\alpha}(hg_{1})\chi_{\alpha}(g_{1}^{-1}) dg_{1} \frac{Vol(G)}{\dim(\alpha)}$$

where we have used ([W](2.50))

$$\int_{G} \chi_{\alpha}(AuBu^{-1})du = \frac{Vol(G)}{\dim(\alpha)} \chi_{\alpha}(A)\chi_{\alpha}(B)$$

4

Now we use ([W](2.48))

$$\int_{G} \chi_{\alpha}(hg)\chi_{\alpha}(g^{-1})dg = \frac{Vol(G)}{\dim(\alpha)}\chi_{\alpha}(h)$$

to get our final formula for $h \in G$

$$Vol(\mathcal{M}(\Sigma_{\ell+1}, h)) = \frac{\sharp Z(G) Vol(G)^{2\ell}}{(2\pi)^{(2\ell-2)|G|+|T|}} \sum_{\alpha} \frac{\chi_{\alpha}(h)}{(\dim(\alpha))^{2\ell+1}}$$

Note that Witten [W] (4.114) gives the following formula for the volume for genus $\ell+1$ with $h\in G$,

$$Vol(\mathcal{M}(\Sigma_{\ell+1}, h)) = \frac{\sharp Z(G)Vol(G)^{2\ell}}{(2\pi)^{(2\ell)|G|+|T|}} \sum_{\alpha} \frac{\chi_{\alpha}(h)}{(\dim(\alpha))^{2\ell+1}}$$

Our formula differs from Witten's by a multiplicative factor of $(2\pi)^{2|G|}$ because Witten chose a different normalization.

Our calculation shows us that Witten's formula (4.114) can be understood in terms of the pushforward of Haar measure on G.

3.2. Σ is the connected sum of a Riemann surface of genus ℓ with P. We know from [W] the volume formula for a moduli space of flat connections on a compact orientable surface with one boundary component [W](4.114), where $s \in T/W$ is a conjugacy class, and the conjugacy class of the holonomy around the boundary is constrained to be s:

$$Vol(\mathcal{M}(\Sigma_{\ell}, s)) = C_1 \sum_{\alpha} \frac{1}{(\dim(\alpha))^{2\ell-1}} \chi_{\alpha}(s) \sqrt{F(s)}$$

where the constant C_1 is

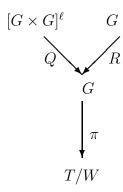
$$\frac{\sharp Z(G)Vol(G)^{2\ell-2+1}}{(2\pi)^{\dim\mathcal{M}(\Sigma_{\ell},s)}Vol(T)},$$

and here

$$\dim \mathcal{M}(\Sigma_{\ell}, s) = (2\ell - 2) \mid G \mid + \mid T \mid.$$

The following picture shows the relations between the pushforwards.

⁴The equations [W] (2.48), (2.50), (2.70) and (4.50) are standard facts from the representation theory of compact Lie groups, and follow from the orthogonality relations. See also [BD].



where

(15)
$$Q(A_1, \dots, A_{\ell}, B_1, \dots, B_{\ell}) = \prod_{i=1}^{\ell} A_i B_i A_i^{-1} B_i^{-1}$$

and

$$(16) R(g) = g^2.$$

Thus

$$\frac{Vol(\mathcal{M}(P,g))}{\sqrt{F(g)}}dg = R_*(dg)$$

Thus

$$Vol(\mathcal{M}(\Sigma)) = Vol(\mathcal{M}(\Sigma_{\ell}\sharp P)) = \int_{T/W} Vol(\mathcal{M}(\Sigma_{\ell}, s)) Vol(\mathcal{M}(P, s)) ds$$

$$= \int_{G} C_{1} \frac{Vol(T)}{Vol(G)} \sum_{\alpha} \frac{1}{(\dim(\alpha))^{2\ell-1}} \chi_{\alpha}(g) R_{*}(dg)$$

$$= C_{1} \frac{Vol(T)}{Vol(G)} \sum_{\alpha} \frac{1}{(\dim(\alpha))^{2\ell-1}} \int_{G} \chi_{\alpha}(g^{2}) dg$$

$$= \frac{\sharp Z(G) Vol(G)^{2\ell-2}}{(2\pi)^{(2\ell-2)|G|+|T|}} \sum_{\alpha} \frac{1}{(\dim(\alpha))^{2\ell-1}} f_{\alpha} Vol(G)$$

where we have used

$$\int_{G} \chi_{\alpha}(g^{2}) dg = f_{\alpha} Vol(G)$$

(see [W] (2.70)) and f_{α} is defined in Section 2.3.

We get our final formula

$$Vol(\mathcal{M}(\Sigma)) = \frac{\sharp Z(G)Vol(G)^{2\ell-1}}{(2\pi)^{(2\ell-2)|G|+|T|}} \sum_{\alpha} \frac{f_{\alpha}}{(\dim(\alpha))^{2\ell-1}}$$

Note that Witten's formula [W](4.93) is

$$Vol(\mathcal{M}) = \frac{\sharp Z(G)Vol(G)^{2\ell-1}}{(2\pi)^{(2\ell-1)|G|}} \sum_{\alpha} \frac{f_{\alpha}}{(\dim(\alpha))^{2\ell-1}}$$

Our formula differs from Witten's by a multiplicative factor of $(2\pi)^{|G|-|T|}$ because Witten chose a different normalization.

3.3. Σ is the connected sum of a Riemann surface of genus ℓ with a Klein bottle. We know from [W] the volume formula for a moduli space of flat connections on a compact orientable surface Σ_{ℓ} of genus ℓ with one boundary component [W](4.114), where $s \in T/W$ is a conjugacy class, and the holonomy around the boundary is constrained to be s:

$$Vol(\mathcal{M}(\Sigma_{\ell}, s)) = C_1 \sum_{\alpha} \frac{1}{(\dim(\alpha))^{2\ell-1}} \chi_{\alpha}(s) \sqrt{F(s)}$$

where the constant C_1 is

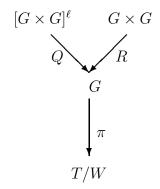
$$\frac{\sharp Z(G)Vol(G)^{2\ell-2+1}}{(2\pi)^{\dim\mathcal{M}(\Sigma_{\ell},s)}Vol(T)},$$

and here

$$\dim \mathcal{M}(\Sigma_{\ell}, s) = (2\ell - 2) \mid G \mid + \mid T \mid.$$

(Note that we will have a similar calculation if we use [W] (4.114) with two boundary components instead. It will be like the calculation in Section 2.4.)

The following picture shows the relations between the pushforwards.



where $Q(A_1, \dots, A_\ell, B_1, \dots, B_\ell) = \prod_{i=1}^\ell A_i B_i A_i^{-1} B_i^{-1}$ and $R(g_1, g_2) = g_1 g_2 g_1^{-1} g_2$.

We have that the volume of the moduli space of flat connections on a once punctured Klein bottle with holonomy around the puncture given by s is

$$Vol(\mathcal{M}((K^2, s))ds = (\pi \circ R)_*(dg_1 \wedge dg_2),$$

thus

$$\frac{Vol\mathcal{M}((K^2,g))}{\sqrt{F(g)}}dg = R_*(dg_1 \wedge dg_2)$$

and

$$Vol(\mathcal{M}) = Vol(\mathcal{M}(\Sigma_{\ell} \sharp K^{2})) = \int_{T/W} ds Vol(\mathcal{M}(\Sigma_{\ell}, s)) Vol(\mathcal{M}(K^{2}, s))$$
$$= \int_{T/W} \frac{Vol(\mathcal{M}(\Sigma_{\ell}, s))}{\frac{Vol(G)}{Vol(T)} \sqrt{F(s)}} \frac{Vol(\mathcal{M}(K^{2}, s))}{\sqrt{F(s)}} \frac{Vol(T)}{Vol(G)} F(s) ds$$

Thus we have

$$Vol(\mathcal{M}) = \int_{G} C_{1} \sum_{\alpha} \frac{1}{(\dim(\alpha))^{2\ell-1}} \chi_{\alpha}(g) \frac{Vol(T)}{Vol(G)} R_{*}(dg_{1} \wedge dg_{2})$$

$$= C_{1} \frac{Vol(T)}{Vol(G)} \sum_{\alpha} \frac{1}{(\dim(\alpha))^{2\ell-1}} \int_{G \times G} \chi_{\alpha}(g_{1}g_{2}g_{1}g_{2}^{-1}) dg_{1} dg_{2}$$

$$= \frac{\sharp Z(G) Vol(G)^{2\ell-1}}{(2\pi)^{(2\ell-2)|G|+|T|} Vol(T)} \frac{Vol(T)}{Vol(G)} \sum_{\alpha} \frac{1}{(\dim(\alpha))^{2\ell-1}} \frac{Vol(G)}{\dim(\alpha)} \int_{G} \chi_{\alpha}(g_{1}) \chi_{\alpha}(g_{1}) dg_{1}$$

where we have used ([W](2.50))

$$\int_{G} \chi_{\alpha}(AuBu^{-1})du = \frac{Vol(G)}{\dim(\alpha)} \chi_{\alpha}(A) \chi_{\alpha}(B),$$

Thus

$$Vol(\mathcal{M}) = \frac{\sharp Z(G)Vol(G)^{2\ell-1}}{(2\pi)^{(2\ell-2)|G|+|T|}} \sum_{\alpha=\bar{\alpha}} \frac{1}{(\dim(\alpha))^{2\ell}} Vol(G)$$

where we used ([W](4.50))

$$\int_{G} \chi_{\alpha}(g) \chi_{\alpha}(g) dg = \begin{cases} 0 & \text{if } \alpha \neq \bar{\alpha} \\ Vol(G) & \text{if } \alpha = \bar{\alpha} \end{cases}$$

Thus our final formula is

$$Vol(\mathcal{M}) = \frac{\sharp Z(G)Vol(G)^{2\ell}}{(2\pi)^{(2\ell-2)|G|+|T|}} \sum_{\alpha = \bar{\alpha}} \frac{1}{(\dim(\alpha))^{2\ell}}$$

We compare our result with Witten's formula [W](4.77)

$$Vol(\mathcal{M}) = \frac{\sharp Z(G)Vol(G)^{2\ell}}{(2\pi)^{(2\ell)|G|}} \sum_{\alpha = \bar{\alpha}} \frac{1}{(\dim(\alpha))^{2\ell}}$$

Our formula differs from Witten's by a multiplicative factor of $(2\pi)^{2|G|-|T|}$ because Witten chose a different normalization.

This gives us a better idea of the geometric meaning of Witten's "volume". It is the integral of the measure derived from the symplectic volume on the moduli space of flat connections on an orientable surface and the pushforward volume of the Haar measure on products of G. Since the symplectic volume of the orientable part can also be explained as the Haar measure of the Lie group model (as we did in section 3.1), this explains why the Haar measure on products of Lie groups gives the Witten's formula for the volume on the moduli space of flat connections on a nonorientable 2-manifold.

References

- [AMM] A. Alekseev, A. Malkin, and E. Meinrenken, Lie group valued moment maps, J. Differential Geom. 48 (1998), 445–495.
- [AMW] A. Alekseev, E. Meinrenken, and C. Woodward, Duistermaat-Heckman measures and moduli spaces of flat bundles over surfaces, *Geom. Funct. Anal.* **12** (2002), no. 1, 1–31.
- [AB] M.F. Atiyah and R. Bott, The Yang-Mills equations over Riemann surfaces, *Philos. Trans. Roy. Soc. London Ser. A* **308** (1983), no. 1505, 523–615.
- [AB2] M.F. Atiyah and R. Bott, The moment map and equivariant cohomology, *Topology* **23** (1984), no. 1, 1–28.
- [BeSe] C. Becker and A. Sengupta, Sewing Yang-Mills measures and moduli spaces over compact surfaces. J. Funct. Anal. **52** (1998), 74–99.
- [BD] T. Bröcker and T. tom Dieck, Representations of Compact Lie Groups, Graduate Texts in Mathematics, 98. Springer-Verlag, New York, 1985.
- [B] P. Buser, Geometry and Spectra of Compact Riemann Surfaces, Birkhäuser (Progress in Math, Vol. 106), 1992.
- [Cox] H.S.M. Coxeter, Introduction to Geometry, Wiley, New York, 1989.
- [dC] M. do Carmo, Differential Geometry of Curves and Surfaces, Prentice-Hall,
- [Fine] D. Fine, Quantum Yang-Mills on the two-sphere. Comm. Math. Phys. 134 (1990), 273–292.
- [Fo] R. Forman, Small volume limits of 2-d Yang-Mills. Comm. Math. Phys. **151** (1993), 39–52.
- [Fr] D. Freed, Reidemeister torsion, spectral sequences, and Brieskorn spheres. J. Reine Angew. Math. 429 (1992), 75–89.
- [Go1] W.M. Goldman, The symplectic nature of fundamental groups of surfaces, Adv. Math. 54 (1984), 200-225.

- [GM] W.M. Goldman and J.J. Millson, The deformation theory of representations of fundamental groups of compact Kähler manifolds, Bull. Amer. Math. Soc. (N.S.) 18 (1988), no. 2, 153–158.
- [Liu] K. Liu, Heat kernel and moduli space, Math. Res. Lett. 3 (1996), 743–762.
- [Ma] W. S. Massey, Algebraic Topology: An Introduction, Graduate Texts in Mathematics, 56. Springer-Verlag, New York, 1967.
- [Se1] A. Sengupta, Yang-Mills on surfaces with boundary: quantum theory and symplectic limit. *Commun. Math. Phys.* **183** (1997) 661-705.
- [Se2] A. Sengupta, Sewing symplectic volumes for flat connections over compact surfaces. J. Geom. Phys. **32** (2000) 269-292.
- [Se3] A. Sengupta, The Yang-Mills measure and symplectic structure over spaces of connections. *Quantization of singular symplectic quotients*, 329-355, Birkhäuser (Progress in Mathematics vol. 198), 2001.
- [W] E. Witten, On quantum gauge theories in two dimensions, *Commun. Math. Phys.* **141** (1991), 153–209

Department of Mathematics, University of Toronto, Toronto, Ontario M5S 3G3, Canada

E-mail address: nankuo@math.toronto.edu

Department of Mathematics, University of Toronto, Toronto, Ontario M5S 3G3, Canada

E-mail address: jeffrey@math.toronto.edu