ELLIPTIC, PARABOLIC AND HYPERBOLIC ANALYTIC FUNCTION THEORY-0: GEOMETRY OF DOMAINS

VLADIMIR V. KISIL AND DEBAPRIYA BISWAS

ABSTRACT. This paper lays down a foundation for a systematic treatment of three main (elliptic, parabolic and hyperbolic) types of analytic function theory based on the representation theory of $SL_2(\mathbb{R})$ group. We describe here geometries of corresponding domains. The principal rôle is played by Clifford algebras of matching types.

Contents

1.	Introduction	1
2.	Elliptic, Parabolic and Hyperbolic Spaces	2
2.1.	$SL_2(\mathbb{R})$ group and Clifford Algebras	2
2.2.	Actions of Subgroups and Invariance of Sections	3
2.3.	Lenghts and Orthogonality	6
2.4.	Zero Radius Sections, Invariant Measure and Compactification	7
2.5.	(Non)-Invariance of The Upper Half Plane	8
2.6.	Cayley Transform and Unit "Circles"	9
Acknowledgments		13
References		13

Most attractive feature of most exotic places is the presence of a standard tourist accommodation

1. Introduction

Starting from the early age of mathematics as a science we repeatedly meet the division of various mathematical objects into three main classes. In very different areas (equations, quadratic forms, metrics, manifolds, operators, etc.) these classes preserved names obtained by the very first example—the classification of conic sections: elliptic, parabolic, hyperbolic. We will abbreviate this separation as *EPH-classification*. The *common origin* of this fundamental division can be seen from the simple picture of a coordinate line split by the zero into negative and positive half-axes:

²⁰⁰⁰ Mathematics Subject Classification. Primary 30G35; Secondary 22E46.

Key words and phrases. analytic function theory, semisimple groups, elliptic, parabolic, hyperbolic, Clifford algebras.

The first named author is on leave from the Odessa University.

However connections between different objects admitting EPH-classification are not limited to this common source. There are many deep results linking, for example, ellipticity of quadratic forms, metrics and operators. On the other hand there are a lot of white spots and obscure gaps between some subjects as well.

For example, it is well known that elliptic operators are effectively treated through complex analysis, which can be naturally identified as the *elliptic analytic function theory* [9, 11, 14]. Thus there is a natural questions about *hyperbolic* and *parabolic* analytic function theories, which will be of similar importance for corresponding types of operators. A search for hyperbolic function theory was initiated in the book [19] with some important advances achieved.

An alternative approach to analytic function theories based on the representation theory of semisimple Lie groups was developed in the series of papers [7, 8, 9, 10, 11, 12, 13, 14]. Particularly, a hyperbolic function theory was build in [8, 9, 11] along the same lines as the elliptic one—the standard complex analysis.

This paper makes a further step forwards in this direction. We lay down foundations for all three (including parabolic!) EPH-types of analytic function theories. But present step is rather modest: we are just studying geometries of corresponding domains.

Remark 1.1. Introducing the parabolic objects on the common ground with elliptic and hyperbolic ones we should warn against two common prejudices suggested by picture (1.1):

- (1) The parabolic case is unimportant (has "zero measure") in comparison to elliptic and hyperbolic ones. As we shall see (e.g. Remark 2.18) some geometrical features are richer in parabolic case.
- (2) The parabolic case is a limiting situation or an intermediate position between elliptic and hyperbolic: all properties of the former can be guessed or obtained as a limit or an average from the two later. Particularly this point of view is implicitly supposed in [19].

Although there are some confirmations of this (e.g. Figures 6(E)–(H)), we shall see (e.g. Remark 2.11) that some properties of parabolic case cannot be straightforwardly guessed from a combination of elliptic and hyperbolic cases.

An amazing aspect of this topic is a transparent similarity between all three EPH cases which is combined with some non-trivial exceptions like *non-invariance* of the upper half plane in the hyperbolic case (Subsection 2.5) or *non-symmetric* length and orthogonality in the parabolic case (Lemma 2.10.p). The elliptic case seems to be free from any such irregularities only because it sets itself the standards to others.

This paper contains some results and many pictures but almost no proofs, which are not difficult anyway in most cases. There are only two notable exceptions (Lemmas 2.5 and 2.13) when proofs themselves bring additional insights into the subject.

2. Elliptic, Parabolic and Hyperbolic Spaces

2.1. $SL_2(\mathbb{R})$ group and Clifford Algebras. We use representations of the $SL_2(\mathbb{R})$ group in Clifford valued function spaces. There will be three different Clifford algebras $\mathcal{C}\ell(e)$, $\mathcal{C}\ell(p)$, $\mathcal{C}\ell(h)$ corresponding to *elliptic*, *parabolic*, and *hyperbolic* cases respectively. The notation $\mathcal{C}\ell(a)$ refers to *any* of these three algebras.

A Clifford algebra $\mathcal{C}\ell(a)$ as a 4-dimensional linear space is spanned by 1, e_1 , e_2 , e_1e_2 with non-commutative multiplication defined by the identities:

$$(2.1) \ e_1^2 = -1, \qquad e_2^2 = \begin{cases} -1, & \text{for } \mathcal{C}\ell(e) \text{--elliptic case} \\ 0, & \text{for } \mathcal{C}\ell(p) \text{--parabolic case} \\ 1, & \text{for } \mathcal{C}\ell(h) \text{--hyperbolic case} \end{cases}, \qquad e_1 e_2 = -e_2 e_1.$$

The two-dimensional subalgebra of $\mathcal{C}\ell(e)$ spanned by 1 and $i=e_2e_1=-e_1e_2$ is isomorphic (and can actually replace in all calculations!) the field of complex numbers \mathbb{C} . For any $\mathcal{C}\ell(a)$ we identify \mathbb{R}^2 with the set of vectors $w = ue_1 + ve_2$, where $(u, v) \in \mathbb{R}^2$. In elliptic case of $\mathcal{C}\ell(e)$ this maps

(2.2)
$$(u,v) \mapsto e_1(u+iv) = e_1z$$
, with $z = u+iv$ be a standard complex number.

We denote \mathbb{R}^2 by \mathbb{R}^e , \mathbb{R}^p or \mathbb{R}^h to highlight which of Clifford algebras is used in the present context. The notation \mathbb{R}^a assumes $\mathcal{C}\ell(a)$.

The $SL_2(\mathbb{R})$ group [5, 18, 22] consists of 2×2 matrices

$$\begin{pmatrix} a & b \\ c & d \end{pmatrix}$$
, with $a,b,c,d \in \mathbb{R}$ and the determinant $ad-bc=1$.

An isomorphic realisation of $SL_2(\mathbb{R})$ with the same multiplication is obtained if we replace a matrix $\begin{pmatrix} a & b \\ c & d \end{pmatrix}$ by $\begin{pmatrix} a & -be_1 \\ ce_1 & d \end{pmatrix}$ within any $\mathcal{C}\ell(a)$. The advantage of the later form is that we can define the *Möbius transformation* of $\mathbb{R}^a \to \mathbb{R}^a$ for all three algebras $\mathcal{C}\ell(a)$ by the same expression:

(2.3)
$$\begin{pmatrix} a & -be_1 \\ ce_1 & d \end{pmatrix} : ue_1 + ve_2 \mapsto \frac{a(ue_1 + ve_2) - be_1}{ce_1(ue_1 + ve_2) + d},$$

where expression $\frac{a}{b}$ in a non-commutative algebra is always understood as ab^{-1} , see [3, 4]. Therefore $\frac{ac}{bc} = \frac{a}{b}$ but $\frac{ca}{cb} \neq \frac{a}{b}$ in general. Again in the elliptic case the transformation (2.3) is equivalent to

$$\begin{pmatrix} a & -be_1 \\ ce_1 & d \end{pmatrix} : e_1 z \mapsto \frac{e_1(a(u + e_2e_1v) - b)}{-c(u + e_2e_1v) + d} = e_1 \frac{az - b}{-cz + d}, \text{ where } z = u + iv,$$

which is the standard form of Möbius transformations. One can straightforwardly verify that the map (2.3) is a left action of $SL_2(\mathbb{R})$ on \mathbb{R}^a , i.e. $g_1(g_2w) = (g_1g_2)w$.

To study a finer structure of Möbius transformations it is useful to decompose an element g of $SL_2(\mathbb{R})$ into the product $g = g_a g_n g_k$

(2.4)
$$\begin{pmatrix} a & -be_1 \\ ce_1 & d \end{pmatrix} = \begin{pmatrix} \alpha^{-1} & 0 \\ 0 & \alpha \end{pmatrix} \begin{pmatrix} 1 & \chi e_1 \\ 0 & 1 \end{pmatrix} \begin{pmatrix} \cos \phi & e_1 \sin \phi \\ e_1 \sin \phi & \cos \phi \end{pmatrix},$$

where values of parameters are as follows

(2.5)
$$\alpha = \sqrt{c^2 + d^2}, \qquad \chi = \frac{d - a(c^2 + d^2)}{c} = \frac{b(c^2 + d^2) - c}{d}, \qquad \phi = \tan^{-1} \frac{c}{d}.$$

Consequently $\cos \phi = \frac{d}{\sqrt{c^2 + d^2}}$ and $\sin \phi = \frac{c}{\sqrt{c^2 + d^2}}$. The product (2.4) gives a realisation of *Iwasawa decomposition* [18, § III.1] in the form $SL_2(\mathbb{R}) = ANK$, where K is the maximal compact group, N is nilpotent and A normalises N.

2.2. Actions of Subgroups and Invariance of Sections. In all three EPH cases subgroups A and N act through Möbius transformation uniformly:

Lemma 2.1. For any type of the Clifford algebra $\mathcal{C}\ell(a)$:

(1) The subgroup N defines shifts $ue_1 + ve_2 \mapsto (u + \chi)e_1 + ue_2$ along the "real"

The vector field of derived representation is $dN_a(u,v) = (1,0)$.

(2) The subgroup A defines dilations $ue_1 + ve_2 \mapsto \alpha^2(ue_1 + ve_2)$ by the factor α^2 which fixes origin (0,0).

The vector field of derived representation is $dA_a(u, v) = (2u, 2v)$.

Orbits and vector fields corresponding to the *derived representation* [6, \S 6.3], [18, Chap. VI] of the Lie algebra \mathfrak{sl}_2 for subgroups A and N are shown on the Figure 1. Thin transverses lines join points of orbits corresponding to the same values of the parameter.

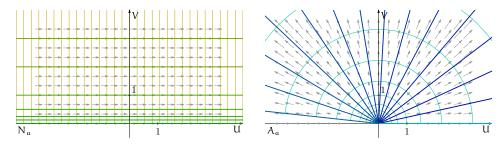


Figure 1. Actions of subgroup A and N by Möbius transformations

On the contrast the actions of the subgroup K is significantly different between EPH cases and correlates with names chosen for $\mathcal{C}\ell(e)$, $\mathcal{C}\ell(p)$, $\mathcal{C}\ell(h)$:

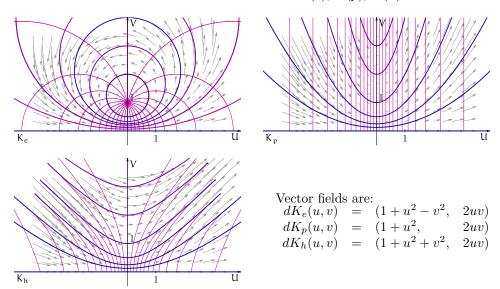


FIGURE 2. Action of the K subgroup. The corresponding orbits are circles, parabolas and hyperbolas.

Lemma 2.2. The actions of the subgroup K in three cases are as follows:

- (e) For $\mathcal{C}\ell(e)$ orbits of K are circles. A circle with the centre at $(0, (v+v^{-1})/2)$ comes through two points (0, v) and $(0, v^{-1})$. The vector field of the derived representation is $dK_e(u, v) = (u^2 - v^2 + 1, 2uv)$.
- (p) For $\mathcal{C}\ell(p)$ orbits of K are parabolas with the vertical axe V. A parabola coming through (0, v/2) has the horizontal directrix coming through $(0, (v v^{-1}/2)$ and the focus at $(0, (v + v^{-1})/2)$.

 The vector field of the derived representation is $dK_p(u, v) = (u^2 + 1, 2uv)$.

(h) For $\mathcal{C}\ell(h)$ orbits of K are hyperbolas with asymptotes parallel to lines $u=\pm v$. A hyperbola coming through point (0,v) has the focal distance between focuses 2p, where $p=\frac{v^2+1}{\sqrt{2}v}$ and the upper focus located at (0,f) with:

$$f = \begin{cases} p - \sqrt{\frac{p^2}{2} - 1}, & \text{for } 0 < v < 1; \text{ and} \\ p + \sqrt{\frac{p^2}{2} - 1}, & \text{for } v \ge 1. \end{cases}$$

The vector field of the derived representation is $dK_h(u,v) = (u^2 + v^2 + 1, 2uv)$.

Orbits and the corresponding derived actions of the subgroup K are shown on the Figure 2.

- Remark 2.3. (1) Values of all three vector fields dK_e , dK_p and dK_h coincide on the "real" U-axe v=0, i.e. they are three different extension into domain of the same boundary condition.
 - (2) The hyperbola coming through point (0,1) has the shortest focal length $\sqrt{2}$ among all other hyperbolic orbits; two hyperbolas coming through (0,v) and $(0,v^{-1})$ have the same focal length and are related to each other as explained in Remark 2.15.1.

Definition 2.4. We use the word *section*¹ to denote straight lines **and one of the** following

- (e) Circles in the elliptic case;
- (p) Parabolas with a vertical axe of symmetry in the parabolic case;
- (h) Equilateral hyperbolas with a vertical axe of symmetry in the hyperbolic case.

Moreover words *parabola* and *hyperbola* in this paper always assume only ones of the above described types.

Centre of a section is its geometrical centre for a circle or a hyperbola and its focus for a parabola. Centres of straight lines are at infinity.

Using the Lemmas 2.1 and 2.2 we can give an easy proof of invariance for corresponding sections.

Lemma 2.5. Möbius transformations preserve the sections in the upper half plane, i.e.:

- (e) For $\mathcal{C}\ell(e)$ Möbius transformations maps circles to circles.
- (p) For $\mathcal{C}\ell(p)$ Möbius transformations maps parabolas to parabolas.
- (h) For Cl(h) Möbius transformations maps hyperbolas to hyperbolas.

File parabolic 0.14 is not found!

FIGURE 3. Decomposition of an arbitrary Möbius transformation g into a product $g = g_a g_n g_k g'_a g'_n$.

Proof. Our first observation is that subgroups A and N obviously preserve all circles, parabolas, hyperbolas and straight lines in all $\mathcal{C}\ell(a)$. Thus we use subgroups A and N to fit a given section exactly on a particular orbit of subgroup K shown on Figure 2 of the corresponding type.

To this end for an arbitrary section S we can find $g'_n \in N$ which puts focus of S on the V-axe, see Figure 3. Then there is a unique $g'_a \in A$ which scale it exactly to an orbit of K subgroup, e.g. for a circle coming through point $(0, v_1)$ and $(0, v_2)$

 $^{^1\}mathrm{From}$ conic section.

the scaling factor is $\frac{1}{\sqrt{v_1v_2}}$ accordingly to Lemma 2.2.e. Let $g'=g'_ag'_n$, then for any element $g \in SL_2(\mathbb{R})$ using the Iwasawa decomposition of $gg'^{-1}=g_ag_ng_k$ we get the presentation $g=g_ag_ng_kg'_ag'_n$ with $g_a,g'_a\in A,\,g_n,g'_n\in N$ and $g_k\in K$.

Then the image g'S of the section S under $g' = g'_a g'_n$ is a section itself in the obvious way, then $g_k(g'S)$ is again a section since g'S was arranged to coincide with a K-orbit, and finally $gS = g_a g_n(g_k(g'S))$ is a section due to obvious action of $g_a g_n$, see Figure 3 for an illustration.

2.3. **Lenghts and Orthogonality.** The invariance of sections (see Lemma 2.5) suggests to use them in the rôle of circles in each of EPH cases and play *the standard mathematical game*: turn some properties of classical objects into definitions of new ones.

Definition 2.6. A length $l_a(\overrightarrow{AB})$ of a vector \overrightarrow{AB} in \mathbb{R}^a is defined in such as a real valued function, such that for a fixed A level curves of $l_a(\overrightarrow{AB})$ are of corresponding shapes: circles, parabolas or hyperbolas.

Lemma 2.7. The following are lengths in the sense of Definition 2.6:

- (e) In the elliptic case: the Euclidean metric $l_e(ue_1 + ve_2) = u^2 + v^2$.
- (p) In the parabolic case: a monotonic function of focal length:

(2.6)
$$l_p(ue_1 + ve_2) = \sqrt{u^2 + v^2} - v$$

for a parabola with focus A coming through B. Note, that $l(\overrightarrow{AB}) \neq l(\overrightarrow{BA})!$

(h) In the hyperbolic case: the Minkowski metric $l_h(ue_1 + ve_2) = u^2 - v^2$.

Remark 2.8. In the elliptic and hyperbolic cases above lengths are conveniently defined through the Clifford algebra multiplications

$$l_{e,h}(ue_1 + ve_2) = -(ue_1 + ve_2)^2.$$

It will be interesting to find some sort of such relation for the parabolic length (2.6) as well.

Definition 2.9. We say that a vector \overrightarrow{AB} is *s-orthogonal* to a vector \overrightarrow{CD} and denote it $\overrightarrow{AB} \dashv \overrightarrow{CD}$ (for the reasons clear from Lemma 2.10.p) if function $l(\overrightarrow{AB} + \epsilon \overrightarrow{CD})$ of a variable ϵ has a local extremum at $\epsilon = 0$ (i.e. orthogonality provides the shortest length).

Again s-orthogonality turns to be a usual orthogonality in the elliptic case. For two other cases the description is given as follows:

Lemma 2.10. A vector $ue_1 + ve_2$ is s-orthogonal to a vector $u'e_1 + v'e_2$ if in terms of Euclidean geometry if:

- (e) In the elliptic case: two vectors form a right angle, or analytically uu' + vv' = 0.
- (p) In the parabolic case: vector $ue_1 + ve_2$ bisect the angle between $u'e_1 + v'e_2$ and the vertical direction or analytically:

(2.7)
$$u'u - v'l_p(ue_1 + ve_2) = u'u - v'(\sqrt{u^2 + v^2} - v) = 0.$$

Note that $\overrightarrow{AB} \dashv \overrightarrow{CD}$ does **not** necessarily imply $\overrightarrow{CD} \dashv \overrightarrow{AB}!$

(h) In the hyperbolic case the angles between two vectors are bisected by lines parallel to $u = \pm v$, or analytically u'u - v'v = 0.

Remark 2.11. If one try to devise a parabolic length as a limit or an intermediate case for the elliptic $l_e = u^2 + v^2$ and hyperbolic $l_p = u^2 - v^2$ lengths then the only possible guess is $l'_p = u^2$, which is too trivial for an interesting geometry.

Similarly the only orthogonality conditions bridging elliptic $u_1u_2 + v_1v_2 = 0$ and hyperbolic $u_1u_2 - v_1v_2 = 0$ seems to be $u_1u_2 = 0$ which is again too trivial. This support our Remark 1.1.2.

2.4. Zero Radius Sections, Invariant Measure and Compactification. Of course, Möbius transformations may not preserve centres or focuses of sections. However this happens in a trivial way for "zero radius" sections which are as follows.

Lemma 2.12. A zero-radius section with a centre at (u_0, v_0) defined by the equation $l_a(u - u_0, v - v_0) = 0$ is:

- (e) a single point (u_0, v_0) in the elliptic case;
- (p) the vertical upward directed ray with origin at (u_0, v_0) in the parabolic case;
- (h) the light cone with the origin at (u_0, v_0) defined by the equation

$$(2.8) (u - u_0)^2 - (v - v_0)^2 = 0$$

in the hyperbolic case.

In the elliptic and hyperbolic cases it is often useful [3, 4] to consider zero radius sections instead of corresponding points which is known as Fillmore-Springer-Cnops construction. The same advantages are expected in the parabolic case as well. Among many useful applications the embedding of \mathbb{R}^a into a bigger space of spheres produces the invariant measure in an elegant way [3, 4]. We give another proof based on Iwasawa decomposition.

Lemma 2.13. A Möbius invariant measure on \mathbb{R}^a is given by $\frac{du \, dv}{v^2}$.

Proof. Let f(u,v) du dv be an invariant measure. Then considering shifts generated by the subgroup N (see Figure 1) we conclude that f(u,v) is independent of u, thus we denote it by f(v). The dilations generated by the subgroup A (see Figure 1) put the restriction $f(v) = cv^{-2}$ which is obviously compatible with any K action since ∂_v components of all vector fields dK_a are the same.

Another important rôle of the zero radius sections is the proper compactification of \mathbb{R}^a . Indeed the initial space \mathbb{R}^a is not a closed set under a generic Möbius transformations. In the elliptic case the problem is solved by the compactification of \mathbb{R}^e with a point ∞ at infinity. However in parabolic and hyperbolic cases the singularity of Möbius transform is not localised in a single point—determinant vanish for the whole zero radius section. Thus in all EPH cases the correct compactification is made by a zero radius section at infinity. Of course in elliptic case this is still a point, but for two other cases the result is significantly different.

It is common to identify the compactification \mathbb{R}^e of the space \mathbb{R}^e by a point ∞ with a Riemann sphere. This model can be visualised by the stereographic projection [2, § 18.1.4]. The projection from the centre of a sphere provides a model for the compactification \mathbb{R}^p in the parabolic case. The space \mathbb{R}^p is represented by a sphere where all pairs of opposite points are identified. The "half of equator" in this model represent the parabolic zero radius section (see Lemma 2.12.p) at infinity. More informative models are provided by the Fillmore-Springer-Cnops construction, which represent Möbius transformations through orthogonal rotations in the bigger space of spheres [3, 4].

The hyperbolic case produce its own caveats. A compactification of the hyperbolic space \mathbb{R}^h by a light cone at infinity will produce a closed Möbius invariant object. However it will not be satisfactory for some other reasons explained in the next Subsection.

2.5. (Non)-Invariance of The Upper Half Plane. The important difference between hyperbolic case and two others is that

Lemma 2.14. In elliptic and parabolic cases the upper halfplane in \mathbb{R}^a is preserved by Möbius transformations from $SL_2(\mathbb{R})$. However in the hyperbolic case any point (u, v) with v > 0 can be mapped into arbitrary (u', v') with $v' \neq 0$.

The lack of invariance in the hyperbolic case has many important consequences in seemingly different areas, for example:

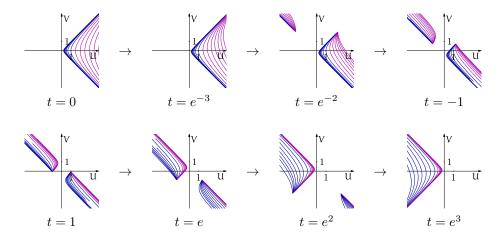


FIGURE 4. Eight frames from a continuous transformation from future to the past parts of the light cone.

Geometry: \mathbb{R}^h is not split by the real axe into two disjoint pieces: there is a continues path (through the light cone at infinity) from the upper half plane to lower which does not cross the real axes (see sin-like joined two sheets of hyperbola on the Figure 5(a)).

Physics: There is no Möbius invariant way to separate "past" and "future" parts of the light cone [21], i.e. there is a continuous family of Möbius transformations reversing the arrow of time. For example, The family of matrices $\begin{pmatrix} 1 & -te_2 \\ te_2 & 1 \end{pmatrix}$, $t \in [0, \infty)$ do the transformation and Figure 4 presents images for eight values of t.

Analysis: There is no a possibility to split $L_2(\mathbb{R})$ space of function into a direct sum of the Hardy space of functions having an analytic extension into the upper half plane and its non-trivial complement, i.e. any function from $L_2(\mathbb{R})$ has an "analytic extension" into upper half plane, see [11].

All the above problems can be resolved in the following way [11, § A.3]. We are taking two copies \mathbb{R}^h_+ and \mathbb{R}^h_- of \mathbb{R}^h which are depicted by squares ACA'C'' and A'C'A''C'' on the Figure 5 correspondingly. The boundaries of these squares are light cones at infinity and we glue \mathbb{R}^h_+ and \mathbb{R}^h_- in such a way that the construction is invariant under natural action of the Möbius transformation. That is achieved if letter A, B, C, D, E on the Figure 5 are identified irrespectively to the number of attached primes. This aggregate denoted by $\widetilde{\mathbb{R}}^h$ is a two-fold cover of \mathbb{R}^h . The hyperbolic "upper" half plane in $\widetilde{\mathbb{R}}^h$ consists from the upper halfplane in \mathbb{R}^h_+ and the lower one in \mathbb{R}^h_- . A similar conformally invariant two-fold cover of the Minkowski space-time was constructed in [21, § III.4] in connection with the red shift problem in extragalactic astronomy.

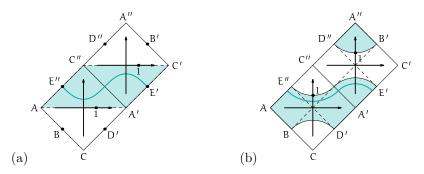


FIGURE 5. Hyperbolic objects in the double cover of \mathbb{R}^h : (a) the "upper" half plane; (b) the unit circle.

- Remark 2.15. (1) The hyperbolic orbit of the K subgroup in the \mathbb{R}^h consists of two branches of hyperbola coming through (0, v) in \mathbb{R}^h_+ and $(0, -v^{-1})$ in \mathbb{R}^h_- , see Figure 5. As explained in Remark 2.3.2 they both have the same focal length.
 - (2) The "upper" halfplane is bounded by two disjoint "real" axes denoted by AA' and C'C'' on Figure 5.

For the hyperbolic Cayley transform in the next Subsection we need the conformal version of the hyperbolic unit disk. We define it in $\widetilde{\mathbb{R}}^{1,1}$ as follows:

$$\widetilde{\mathbb{D}} = \{ (ue_1 + ve_2) \mid l_h(ue_1 + ve_2) < -1, \ u \in \mathbb{R}^{1,1}_+ \}$$

$$\cup \{ (ue_1 + ve_2) \mid l_h(ue_1 + ve_2) > -1, \ u \in \mathbb{R}^{1,1}_- \}.$$

It can be shown that $\widetilde{\mathbb{D}}$ is conformally invariant and has a boundary $\widetilde{\mathbb{T}}$ —the two copies of unit circles in $\mathbb{R}^{1,1}_+$ and $\mathbb{R}^{1,1}_+$. We call $\widetilde{\mathbb{T}}$ the *(conformal) unit circle* in $\mathbb{R}^{1,1}$. Figure 5 illustrates² geometry of the "upper" half plane as well as the conformal unit disk in $\widetilde{\mathbb{R}}^{1,1}$ conformally equivalent to it.

2.6. Cayley Transform and Unit "Circles". The upper half plane is the universal starting point for an analytic function theory of any EPH type. However universal models are rarely best suited to particular circumstances. For many reasons it is more convenient to consider analytic functions on the unit disk rather than on the upper half plane, although both theories are completely isomorphic, of course. This isomorphism is delivered by the *Cayley transform*.

Let $\sigma = e_2^2$, i.e. -1, 0, or 1 as in (2.1). Then the first possibility to define the Cayley transform is given by the matrix $C = \begin{pmatrix} 1 & -e_2 \\ \sigma e_2 & 1 \end{pmatrix}$ with determinant 1. It can be applied as the Möbius transformation

(2.9)
$$\begin{pmatrix} 1 & -e_2 \\ \sigma e_2 & 1 \end{pmatrix} : w = (ue_1 + ve_2) \mapsto Cw = \frac{(ue_1 + ve_2) - e_2}{\sigma e_2(ue_1 + ve_2) + 1}$$

to a point $(ue_1 + ve_2) \in \mathbb{R}^a$. Alternatively it acts by conjugation $g_C = CgC^{-1}$ on an element $g \in SL_2(\mathbb{R})$:

$$(2.10) g_C = \frac{1}{2} \begin{pmatrix} 1 & -e_2 \\ \sigma e_2 & 1 \end{pmatrix} \begin{pmatrix} a & -be_1 \\ ce_1 & d \end{pmatrix} \begin{pmatrix} 1 & e_2 \\ -\sigma e_2 & 1 \end{pmatrix}$$

The connection between two forms (2.9) and (2.10) of the Cayley transform is given by $g_C Cw = C(gw)$, i.e. C intertwines actions of g and g_C .

²Note that similar figures in papers [11, 15] have letters D' and E' misplaced.

The Cayley transform $(u'e_1 + v'e_2) = C(ue_1 + ve_2)$ in the elliptic case is very important [18, § IX.3], [22, Ch. 8, (1.12)]. The transformation $g \mapsto g_C$ (2.10) makes an isomorphism of groups $SL_2(\mathbb{R})$ and SU(1,1), namely in $\mathcal{C}\ell(e)$ we have

(2.11)
$$g_C = \begin{pmatrix} f & h \\ -h & f \end{pmatrix}$$
, with $f = (a+d) - (c-b)e_2e_1$ and $h = (a-d)e_2 - (b+c)e_1$.

Under the map $\mathbb{R}^e \to \mathbb{C}$ (2.2) this matrix becomes $\begin{pmatrix} \alpha & \beta \\ \bar{\alpha} & \bar{\beta} \end{pmatrix}$, i.e. the standard form of elements of SU(1,1) [18, § IX.1], [22, Ch. 8, (1.11)].

The images of elliptic actions of subgroups A, N, K are given on Figure 6(E). The types of orbits can be easily distinguished by the number of fixed points on the boundary: two, one and zero correspondingly. In some sense the Cayley transform swap complexities: unlike on the upper half plane the K-action is now simple but A and N are not. The simplicity of K orbits is explained by diagonalisation of matrices:

$$(2.12) \qquad \frac{1}{2} \begin{pmatrix} 1 & -e_2 \\ -e_2 & 1 \end{pmatrix} \begin{pmatrix} \cos \phi & -e_1 \sin \phi \\ -e_1 \sin \phi & \cos \phi \end{pmatrix} \begin{pmatrix} 1 & e_2 \\ e_2 & 1 \end{pmatrix} = \begin{pmatrix} e^{i\phi} & 0 \\ 0 & e^{i\phi} \end{pmatrix},$$

where $i = e_1 e_2$ behaves as the complex imaginary unit, i.e. $i^2 = -1$.

A hyperbolic version of the Cayley transform was used in [11]. The above formula (2.10) in \mathbb{R}^h becomes as follows:

(2.13)
$$g_C = \begin{pmatrix} f & h \\ h & f \end{pmatrix}$$
, with $h = a + d - (b + c)e_2e_1$ and $f = (a - d)e_2 + (c - b)e_1$,

with some subtle differences in comparison with (2.11). Corresponding A, N and K orbits are given on Figure 6(H). However there is an important difference between elliptic and hyperbolic cases similar to one discussed in Subsection 2.5.

Lemma 2.16. (1) In the elliptic case the "real axe" U is transformed into the unit circle and upper half plane—into the unit disk:

$$(2.14) \quad \{(u,v) \mid v=0\} \quad \rightarrow \quad \{(u',v') \mid l_e(u'e_1+v'e_2)=u'^2+v'^2=1\}$$

$$(2.15) \quad \{(u,v) \mid v > 0\} \quad \to \quad \{(u',v') \mid l_e(u'e_2 + v'e_2) = u'^2 + v'^2 < 1\}.$$

On both sets $SL_2(\mathbb{R})$ acts transitively and the unit circle is generated, for example, by the point (1,0) and the unit disk is generated by (0,0).

(2) In the hyperbolic case the "real axe" U is transformed into the hyperbolic unit circle:

$$(2.16) \{(u,v) \mid v=0\} \to \{(u',v') \mid l_h(u'e_1+v'e_2) = u'^2 - v'^2 = -1\}$$

On the hyperbolic unit circle $SL_2(\mathbb{R})$ acts transitively and it is generated, for example, by point (0,1).

 $SL_2(\mathbb{R})$ acts also transitively on the whole compliment $\{(u',v') \mid l_e(u'e_2+v'e_2) \neq -1\}$ to the unit circle, i.e. on its "inner" and "outer" parts together.

The last feature of the hyperbolic Cayley transform can be treated in a way described in the end of Subsection 2.5, see also Figure 5(b). With such an arrangement the hyperbolic Cayley transform maps the "upper half" plane from Figure 5(a) onto the "inner part" of unit disk from Figure 5(b).

One may wish that the hyperbolic Cayley transform diagonalises the action of A subgroup in a fashion similar to (2.12) for K. That is achieved [11, Ex. 3.1(b)] if transformation (2.10) is preceded by the conjugation with the matrix $\begin{pmatrix} 1 & e_1 \\ e_1 & 1 \end{pmatrix}$,

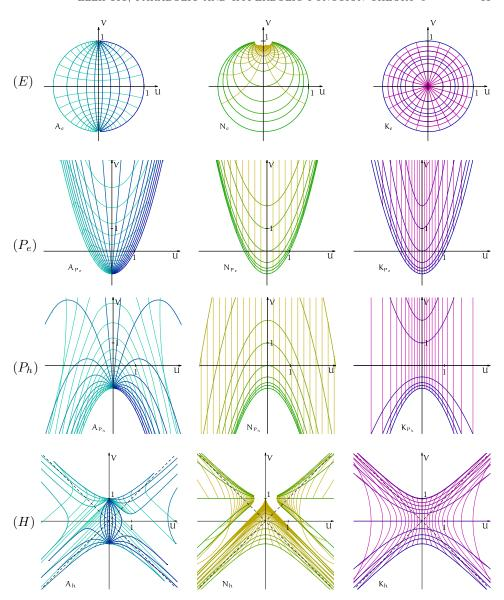


Figure 6. The images of unit disks with orbits of subgroups A, N and K correspondingly:

(E): The elliptic unit disk;

 (P_e) : The first version of parabolic unit disk with an *elliptic type* of Cayley transform (the second—pure *parabolic type* (P_p) transform—is the shift down by 1 of Figures 1 and $2(K_p)$).

 (P_h) : The third version of parabolic unit disk with a hyperbolic type of Cayley transform.

(H): The hyperbolic unit disk.

or in total the Cayley transform is given by the matrix:

(2.17)
$$C_1 = \begin{pmatrix} 1 - e_2 e_1 & e_1 - e_2 \\ e_1 + \sigma e_2 & 1 + \sigma e_2 e_1 \end{pmatrix} = \begin{pmatrix} 1 & -e_2 \\ \sigma e_2 & 1 \end{pmatrix} \begin{pmatrix} 1 & e_1 \\ e_1 & 1 \end{pmatrix}.$$

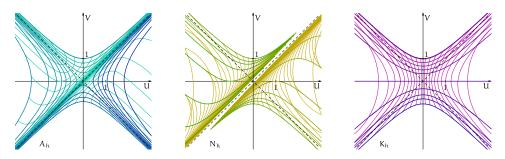


FIGURE 7. The hyperbolic unit disk with alternative orbits

This gives the transformation, cf. [11, (3.6–3.7)]

$$g_{C_1} = \begin{pmatrix} f & h \\ h & f \end{pmatrix}, \text{ with } h = a(1 + e_2 e_1) + d(1 - e_2 e_1) \text{ and } f = b(e_2 - e_1) + c(e_2 + e_1),$$

which obviously keep diagonal form of matrices $\begin{pmatrix} \alpha^{-1} & 0 \\ 0 & \alpha \end{pmatrix} \in A$. Orbits of subgroup A, N and K for this transformation are shown on Figure 7. The subgroup A acts by hyperbolic rotations of \mathbb{R}^h now.

Note that the alternative Cayley transformation (2.17) diagonalises subgroup K in the elliptic case ($\sigma = -1$) as well, thus it is also convenient as an alternative form of the Cayley transform in both elliptic and hyperbolic cases. Images of subgroups action in elliptic case are obtained from Figure 6(E) by rotation on 90° .

Now we turn to the parabolic case, which benefits from a bigger variety of choices. The first natural attempt to define a Cayley transform can be taken from the same formula (2.9) with the parabolic value $\sigma = 0$. The corresponding transformation defined by the matrix $\begin{pmatrix} 1 & -e_2 \\ 0 & 1 \end{pmatrix}$ turns to be a shift by one unit down. We will denote it by P_p for reasons which will become clear shortly.

While being trivial this transform still processes some properties of elliptic case. For example, the K-obits in the elliptic case (Figure $6(K_e)$) and A-orbits in the hyperbolic case (Figure $7(A_h)$) are concentric. The same happens for N-orbits in parabolic case (Figure $1(N_a)$)—they all are parabolas (straight lines) with the focus at infinity.

However in the parabolic case it worths to consider also the both elliptic $\begin{pmatrix} 1 & e_2 \\ e_2 & 1 \end{pmatrix}$ and hyperbolic $\begin{pmatrix} 1 & e_2 \\ -e_2 & 1 \end{pmatrix}$ transformations (2.9). They are presented on Figure 6,

rows (P_e) and (P_h) correspondingly. The missing row (P_p) is formed by the parabolic transformation discussed in the previous paragraph and illustrated by Figures $1(A_a)$, $1(N_a)$ and $2(K_p)$ with the upper half plane shifted down by one unit. Consideration of Figure 6 by columns from top to bottom gives an impressing mixture of many common properties (e.g. the number of fixed point on the boundary for each subgroup) with several gradual mutations.

Some properties of parabolic unit disks are as follows:

Lemma 2.17. (1) All Cayley transforms P_e , P_p and P_h act on the axes V as the shift down by 1.

(2) The parabolic unit disk at P_e is given by the inequality $l_p(ue_1 + ve_2) \leq 1$ with boundary given by the parabolic unit circle $l_p(ue_1 + ve_2) = 1$ in the sharp resemblance to (2.14) and (2.16).

- (3) The parabolic unit disk at P_h is given by the inequality $l_p(-(u+2)e_1-ve_2) \le 1$ with boundary given by the parabolic unit circle $l_p(-(u+2)e_1+ve_2) = 1$.
- (4) N-orbits in both transforms P_e and P_h are parabolas with the focal length 1/2.
- (5) A-orbits in transforms P_e and P_h are segments of parabolas with the focal length 1/2 coming through (0,-1). Their vertexes belongs to two parabolas $v=-x^2-1$ and $v=x^2-1$ correspondingly, which are boundaries of parabolic circles in P_h and P_e (note the swap!).
- (6) K-orbits in transform P_e are parabolas with focal length less than 1/2 and in transform P_h —with inverse of focal length bigger than -2.

Of course the property 2.17.2 makes transformations P_e very appealing as a "right" parabolic version of the Cayley transform. However it seems that all three transformations $P_{e,p,h}$ have their own merits which may be decisive in particular circumstances.

Remark 2.18. We see that the varieties of possible Cayley transforms in parabolic case is bigger than in two other cases. It is interesting that this parabolic richness is a consequence of the parabolic degeneracy of the generator $e_2^2 = 0$. Indeed for both elliptic and hyperbolic sign in $e_2^2 = \pm 1$ only one matrix (2.9) out of two possible $\begin{pmatrix} 1 & -e_2 \\ \pm e_2 & 1 \end{pmatrix}$ has a non-zero determinant. And only for the degenerate parabolic value $e_2^2 = 0$ both these matrices are non-degenerate!

ACKNOWLEDGMENTS

The first named author is grateful to Prof. S. Plaksa for pointing out the relevance of the book [19] to the present paper. The extensive graphics to this paper was produced with the help of GiNaC [1] computer algebra system. Since this tool is of separate interest we explain its usage by examples from this article in the separate paper [16]. The noweb [20] wrapper for C++ source code is included in the arXiv.org files of both these papers [16, 17].

References

- Christian Bauer, Alexander Frink, Richard Kreckel, and Jens Vollinga. GiNaC is Not a CAS. http://www.ginac.de/. 13
- [2] Marcel Berger. Geometry. II. Universitext. Springer-Verlag, Berlin, 1987. Translated from the French by M. Cole and S. Levy. 7
- [3] Jan Cnops. Hurwitz Pairs and Applications of Möbius Transformations. Habilitation dissertation, Universiteit Gent, Faculteit van de Wetenschappen, 1994. See also [4]. 3, 7
- [4] Jan Cnops. An introduction to Dirac operators on manifolds, volume 24 of Progress in Mathematical Physics. Birkhäuser Boston Inc., Boston, MA, 2002. 3, 7, 13
- [5] Roger Howe and Eng Chye Tan. Non-Abelian Harmonic Analysis: Applications of SL(2, ℝ).
 Universitext. Springer-Verlag, New York, 1992. 3
- [6] A. A. Kirillov. Elements of the theory of representations. Springer-Verlag, Berlin, 1976. Translated from the Russian by Edwin Hewitt, Grundlehren der Mathematischen Wissenschaften, Band 220. 4
- [7] Vladimir V. Kisil. Construction of integral representations for spaces of analytic functions. Dokl. Akad. Nauk, 350(4):446-448, 1996. (Russian) MR 98d:46027. 2
- [8] Vladimir V. Kisil. Towards to analysis in \mathbb{R}^{pq} . In Klaus (ed.) Sprößig, Wolfgang (ed.); Gürlebeck, editor, *Proceedings of Symposium Analytical and Numerical Methods in Quaternionic and Clifford Analysis, June 5–7, 1996, Seiffen, Germany*, pages 95–100. TU Bergakademie Freiberg, Freiberg, 1996. **Zbl** # 882.30030. 2

- [9] Vladimir V. Kisil. A function theory in R^{1,1}. In John Ryan and Daniele Struppa, editors, Dirac operators in analysis (Newark, DE, 1997), volume 394 of Pitman Res. Notes Math. Ser., pages 176-190. Longman, Harlow, 1998. E-print: arXiv:funct-an/9712003.
- [10] Vladimir V. Kisil. How many essentially different function theories exist? In Volker Dietrich, Klaus Habetha, and Gerhard Jank, editors, Clifford Algebras and Applications in Mathematical Physics. Aachen 1996, pages 175–184. Kluwer Academic Publishers, Netherlands, 1998. E-print: clf-alg/kisi9602.
- [11] Vladimir V. Kisil. Analysis in R^{1,1} or the principal function theory. Complex Variables Theory Appl., 40(2):93-118, 1999. E-print: arXiv:funct-an/9712003. MR 2000k:30078. 2, 8, 9, 10, 12
- [12] Vladimir V. Kisil. Relative Convolutions. I. Properties and Applications. Adv. in Math., 147(1):35-73, Oct. 1999. E-print: arXiv:funct-an/9410001. MR 2001h:22012. Zbl # 933.43004. 2
- [13] Vladimir V. Kisil. Wavelets in Banach spaces. Acta Appl. Math., 59(1):79–109, 1999. E-print: arXiv:math/9807141. MR 2001c:43013. 2
- [14] Vladimir V. Kisil. Spaces of analytical functions and wavelets—Lecture notes. E-print: arXiv:math.CV/0204018, 2000–2002. 92 p. 2
- [15] Vladimir V. Kisil. Meeting Descartes and Klein somewhere in a noncommutative space. In A. Fokas, J. Halliwell, T. Kibble, and B. Zegarlinski, editors, *Highlights of Mathematical Physics*, pages 165–189. AMS, 2002. E-print: arXiv:math-ph/0112059.
- [16] Vladimir V. Kisil. An Example of Clifford Algebras Calculations with GiNaC, 2004. E-print: arXiv:cs.MS/0410044. 13
- [17] Vladimir V. Kisil and Debapriya Biswas. Elliptic, parabolic and hyperbolic analytic function theory—0: Geometry of domains. 2004. E-print: arXiv:math.CV/0410399. (To appear). 13
- [18] Serge Lang. $SL_2(\mathbf{R})$, volume 105 of *Graduate Text in Mathematics*. Springer-Verlag, New York, 1985. 3, 4, 10
- [19] Lavrent'ev, M. A. and Shabat, B. V. Problemy gidrodinamiki i ikh matematicheskie modeli. (Russian) [Problems of hydrodynamics and their mathematical models]. Izdat. "Nauka", Moscow, second edition, 1977. MR 56:17392. 2, 13
- [20] Norman Ramsey. Noweb a simple, extensible tool for literate programming. http://www.eecs.harvard.edu/~nr/noweb/. 13
- [21] Irving Ezra Segal. Mathematical Cosmology and Extragalactic Astronomy. Academic Press [Harcourt Brace Jovanovich Publishers], New York, 1976. Pure and Applied Mathematics, Vol. 68. 8
- [22] Michael E. Taylor. Noncommutative harmonic analysis, volume 22 of Mathematical Surveys and Monographs. American Mathematical Society, Providence, RI, 1986. 3, 10

School of Mathematics, University of Leeds, Leeds LS29JT, UK

 $E ext{-}mail\ address: kisilv@maths.leeds.ac.uk} \ URL: http://maths.leeds.ac.uk/~kisilv/$