PLANE PARTITIONS I: A GENERALIZATION OF MACMAHON'S FORMULA

Mihai Ciucu

Institute for Advanced Study School of Mathematics Princeton, NJ 08540

July, 1998

ABSTRACT. The number of plane partitions contained in a given box was shown by MacMahon [8] to be given by a simple product formula. By a simple bijection, this formula also enumerates lozenge tilings of hexagons of side-lengths a, b, c, a, b, c (in cyclic order) and angles of 120 degrees. We present a generalization in the case b=c by giving simple product formulas enumerating lozenge tilings of the regions obtained from a hexagon of side-lengths a, b+k, b, a+k, b, b+k (where k is an arbitrary non-negative integer) and angles of 120 degrees by removing certain triangular regions along its symmetry axis.

1. Introduction

A plane partition is a rectangular array of nonnegative integers with the property that all rows and columns are weakly decreasing. A plane partition $\pi = (\pi_{ij})_{0 \le i < a, 0 \le j < b}$ can be identified with its three dimensional diagram $D_{\pi} = \{(i, j, k) : 0 \le k < \pi_{ij}\}$, and hence can be viewed as an order ideal of \mathbb{N}^3 (an order ideal of a partially ordered set is a subset I such that $x \in I$ and $y \le x$ imply $y \in I$).

Replacing each point of D_{π} by a unit cube centered at it and parallel to the coordinate axes, the diagram of π becomes a stack of unit cubes justified onto the three coordinate planes. By projection on a plane normal to the vector (1,1,1) one obtains that plane partitions whose diagrams fit inside an $a \times b \times c$ box are identified with tilings of a hexagon of side-lengths a, b, c, a, b, c (in cyclic order) and angles of 120 degrees by unit rhombi with angles of 60 and 120 degrees (see [3] or [7] for the details of this bijection); we call such rhombi lozenges and such tilings lozenge tilings.

¹⁹⁹¹ Mathematics Subject Classification. Primary 05A15, 05B45, 05A17. Secondary 52C20, 11P81. Key words and phrases. Plane partitions, lozenge tilings, non-intersecting lattice paths, tiling enumeration, perfect matchings.

The author was supported by a Membership at the Institute for Advanced Study.

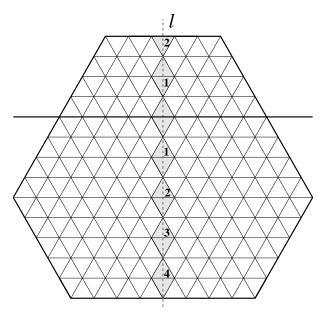


FIGURE 1.1. The hexagon H for a = 5, b = 5 and k = 3.

MacMahon showed [8] that the number of plane partitions contained in an $a \times b \times c$ box (equivalently, the number of lozenge tilings of the corresponding hexagon), with $a \leq b$, equals

$$\frac{(c+1)(c+2)^2\cdots(c+a)^a(c+a+1)^a\cdots(c+b)^a(c+b+1)^{a-1}\cdots(c+b+a-1)}{1\cdot 2^2\cdots a^a\cdot (a+1)^a\cdots b^a\cdot (b+1)^{a-1}\cdots (b+a-1)}.$$

The elegance of this result is very inviting to find generalizations of it. Two natural directions in which attempts have been made are the following. First, one may consider enumerating order ideals of the product of d finite chains, with $d \geq 4$ (the case d = 4 was already considered by MacMahon [9]). Numerical evidence suggests that there is no simple product formula for the answer to this problem, and very little is known about it (see [11, I §11]). Second, taking the point of view of tilings, one may consider the question of counting tilings by unit rhombi of 2d-gons with parallel and congruent opposite sides. Again, there seem to be very few results on this in the literature for $d \geq 4$ (see [4]).

We generalize MacMahon's result in the case b=c by presenting a general family of hexagonal regions with holes on the triangular lattice, such that the number of tilings of each member of this family is given by a simple product formula (examples of regions from this family are shown in Figures 1.2–1.4).

Consider the tiling of the plane by unit equilateral triangles. Define a *region* to be any region of the plane that can be obtained as a finite union of these unit triangles.

Consider the hexagonal region H with side-lengths a, b + k, b, a + k, b, b + k, where k is a nonnegative integer, and suppose H is drawn such that its base is the edge of length a + k (see Figure 1.1 for an example). Then H has a vertical symmetry axis ℓ .

It is easy to see that H contains precisely k more unit triangles pointing upward than unit triangles pointing downward. Since a lozenge always covers one unit triangle of both kinds, it follows that H does not have any tilings for $k \neq 0$.

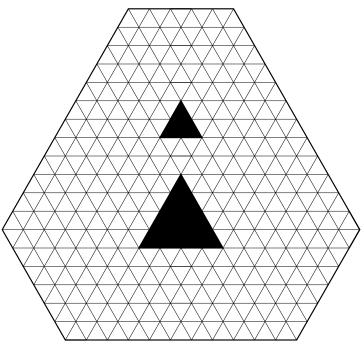


FIGURE 1.2. $H_{(1,2,5,7,8,9)}(5,6,6)$.

This can be resolved by removing some unit triangles from H, so as to restore the balance between up- and down-pointing unit triangles. One natural way to do this, which constituted in fact our motivating example, is to remove an up-pointing triangular region of side-length k from the center of H (the instance k = 1 of this is treated in [2] and corresponds to a problem posed independently by Propp [10] and Kuperberg (private communication)). At least from the viewpoint of our proof, it turns out that it is easier to enumerate tilings of the more general regions defined below.

A triangular subregion of H symmetric with respect to ℓ is called a window. If the vertex opposite the base of a window is above the base we call the window a Δ -window; otherwise we call it a ∇ -window. A window is called even or odd according as its side-length is even or odd.

The unit triangles of H along ℓ can be grouped in pairs forming lozenges — called $rhombic\ vertebrae$ —, except possibly for those such triangles touching the boundary of H, which we call $triangular\ vertebrae$ (instances of both kinds of vertebrae occur in Figure 1.1; the vertebrae are indicated by a shading). The constructions below involve the concept of labeling the vertebrae starting from a reference line — a line of the triangular grid perpendicular to ℓ : by this we mean that we label the vertebrae that fully lie on one fixed side of the reference line starting with 1 for the closest vertebra, 2 for the next, and so on; see Figure 1.1 (in case the reference line is the base of H and the vertebra touching it is triangular, we skip this vertebra and start by labeling the next one by 1).

Suppose k is even. Remove from H some number of even Δ -windows of total size k (the total size of a collection of windows is the sum of the side-lengths of the windows). Since we removed only even windows, each vertebra is either fully removed or fully left in

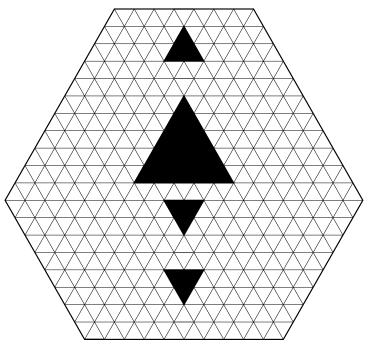


FIGURE 1.3. $H_{(2,4),(3,5)}(7,8,3)$.

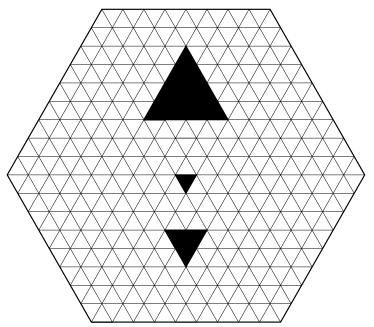


Figure 1.4. $\bar{H}_{(1,3,4),(1,4)}(8,8,1)$.

place. Label the vertebrae of H starting from its base, and suppose the vertebrae in the leftover region have, in increasing order, labels l_1, \ldots, l_n (see Figure 1.2 for an example). Let $\mathbf{l} = (l_1, \ldots, l_n)$. The region obtained from H by removing windows as above may have forced lozenges (e.g., if some of the windows touch). Remove all such forced lozenges and denote the leftover region by $H_1(a, b, k)$.

If k is odd, start, from top to bottom, by removing a number of even Δ -windows, then remove a single odd window (which can be either a Δ - or a ∇ -window) and continue downwards by removing some even ∇ -windows (the set of removed even windows above the odd window, or the set of removed windows below it, or possibly both, may be empty). In this process, observe the restriction that the total size of the Δ -windows is k larger than the total size of the ∇ -windows. Choose the base of the unique odd window as our reference line, and label the vertebrae on both sides of it as indicated above. Suppose the vertebrae below the reference line in the leftover region have, in increasing order, labels l_1, \ldots, l_m , and the ones above it have, in increasing order, labels q_1, \ldots, q_n (note that one or both of these lists may be empty). Let $\mathbf{l} = (l_1, \ldots, l_m)$, $\mathbf{q} = (q_1, \ldots, q_n)$. Remove any forced lozenges, and denote the leftover region by $H_{\mathbf{l},\mathbf{q}}(a,b,k)$ or $\bar{H}_{\mathbf{l},\mathbf{q}}(a,b,k)$, according as the removed odd window was a Δ - or a ∇ -window (Figures 1.3 and 1.4 show an example of each kind).

The regions $H_{\mathbf{l}}(a, b, k)$, $H_{\mathbf{l},\mathbf{q}}(a, b, k)$, and $\bar{H}_{\mathbf{l},\mathbf{q}}(a, b, k)$ are the regions whose number of tilings we determine, thus generalizing the case b = c of MacMahon's result (which is obtained for k = 0).

Before giving the formulas expressing the number of tilings of these regions, we need to define two families of polynomials, both indexed by pairs of lists of positive integers.

For $m, n \geq 0$ define monic polynomials $B_{m,n}(x)$ and $\bar{B}_{m,n}(x)$ by the formulas

$$B_{m,n}(x) = 2^{-mn - m(m-1)/2} (x+n+1)_m (x+n+2)_m$$

$$(x+2)(x+3)^2 \cdots (x+n-1)^2 (x+n)$$

$$\left(x+\frac{3}{2}\right) \left(x+\frac{5}{2}\right)^2 \cdots \left(x+\frac{2n-1}{2}\right)^2 \left(x+\frac{2n+1}{2}\right)$$

$$\prod_{i=1}^n \frac{(x+i)_m}{(x+i+1/2)_m} \prod_{i=1}^m (2x+n+i+2)_{n+i-1}$$

$$(1.1)$$

$$\bar{B}_{m,n}(x) = 2^{-mn - n(n+1)/2} (x+m+1)_n$$

$$(x+1)(x+2)^2 \cdots (x+m-1)^2 (x+m)$$

$$\left(x+\frac{3}{2}\right) \left(x+\frac{5}{2}\right)^2 \cdots \left(x+\frac{2m-3}{2}\right)^2 \left(x+\frac{2m-1}{2}\right)$$

$$\prod_{i=1}^m \frac{(x+i)_n}{(x+i+1/2)_n} \prod_{i=1}^n (2x+m+i+1)_{m+i},$$

$$(1.2)$$

where $(a)_k := a(a+1) \dots (a+k-1)$ is the shifted factorial (in the middle two lines of (1.1) and (1.2), the bases grow by one from each factor to the next, while the exponents increase by one midway through and then decrease by one to the end).

Next, given (possibly empty) lists of strictly increasing positive integers $\mathbf{l} = (l_1, \dots, l_m)$ and $\mathbf{q} = (q_1, \dots, q_n)$, define constants $c_{\mathbf{l},\mathbf{q}}$ and $\bar{c}_{\mathbf{l},\mathbf{q}}$ by setting

$$c_{\mathbf{l},\mathbf{q}} = 2^{\binom{n-m}{2}-m} \prod_{i=1}^{m} \frac{1}{(2l_i)!} \prod_{i=1}^{n} \frac{1}{(2q_i-1)!} \frac{\prod_{1 \le i < j \le m} (l_j-l_i) \prod_{1 \le i < j \le n} (q_j-q_i)}{\prod_{i=1}^{m} \prod_{j=1}^{n} (l_i+q_j)}$$
(1.3)

$$\bar{c}_{\mathbf{l},\mathbf{q}} = 2^{\binom{n-m}{2}-m} \prod_{i=1}^{m} \frac{1}{(2l_i-1)!} \prod_{i=1}^{n} \frac{1}{(2q_i)!} \frac{\prod_{1 \le i < j \le m} (l_j-l_i) \prod_{1 \le i < j \le n} (q_j-q_i)}{\prod_{i=1}^{m} \prod_{j=1}^{n} (l_i+q_j)}.$$
(1.4)

Let $\lambda = \lambda(\mathbf{l})$ and $\mu = \mu(\mathbf{q})$ be the partitions having parts $l_m - m, l_{m-1} - m + 1, \dots, l_1 - 1$ and $q_n - n, q_{n-1} - n + 1, \dots, q_1 - 1$, respectively.

We are now ready to define our polynomials $P_{\mathbf{l},\mathbf{q}}(x)$ and $\bar{P}_{\mathbf{l},\mathbf{q}}(x)$. They are given by the following formulas:

$$P_{\mathbf{l},\mathbf{q}}(x - \lambda_1) = c_{\mathbf{l},\mathbf{q}} B_{m,n}(x)$$

$$\prod_{c \in \lambda} (x - h(c) + m + 1)(x + h(c) + n + 1) \prod_{c \in \mu} (x - h(c) + n + 2)(x + h(c) + m) \tag{1.5}$$

$$\bar{P}_{\mathbf{l},\mathbf{q}}(x - \lambda_1) = \bar{c}_{\mathbf{l},\mathbf{q}} \bar{B}_{m,n}(x)$$

$$\prod_{c \in \lambda} (x - h(c) + m + 1)(x + h(c) + n) \prod_{c \in \mu} (x - h(c) + n + 1)(x + h(c) + m), \tag{1.6}$$

where for a cell c = (i, j) of a partition diagram, h(c) is defined to be i + j (in all formulas above empty products are considered equal to 1).

Denote by $\mathbf{l}^{(i)}$ the list obtained from \mathbf{l} by omitting its *i*-th element, and by $\mathbf{l}-1$ the list obtained from \mathbf{l} by subtracting 1 from each of its elements (in case $l_1 = 1$, $\mathbf{l}-1$ consists of $l_2 - 1, \dots, l_m - 1$).

The main result of this paper is the following.

THEOREM 1.1. The number of lozenge tilings of the regions $H_l(a, b, k)$, $H_{l,q}(a, b, k)$, and $\bar{H}_{l,q}(a, b, k)$ is given by the following formulas:

(a) For k even, we have

$$2^{-m}L(H_{\mathbf{l}}(a,b,k)) = \begin{cases} P_{\emptyset,\mathbf{l}}((a+k-2)/2)\bar{P}_{\mathbf{l}-1,\emptyset}(a/2), & a \text{ even, } l_1 = 1, \\ P_{\emptyset,\mathbf{l}}((a+k-2)/2)P_{\mathbf{l}-1,\emptyset}(a/2), & a \text{ even, } l_1 > 1, \\ P_{\emptyset,\mathbf{l}^{(m)}}((a+k-1)/2)\bar{P}_{\mathbf{l},\emptyset}((a-1)/2), & a \text{ odd.} \end{cases}$$
(1.7)

(b) For k odd, we have

$$2^{-m-n}L(H_{\mathbf{l},\mathbf{q}}(a,b,k)) = \begin{cases} \bar{P}_{\mathbf{l},\mathbf{q}}((a+k-1)/2)P_{\mathbf{q},\mathbf{l}^{(m)}}(a/2), & a \text{ even,} \\ \bar{P}_{\mathbf{l},\mathbf{q}^{(n)}}((a+k)/2)P_{\mathbf{q},\mathbf{l}}((a-1)/2), & a \text{ odd,} \end{cases}$$
(1.8)

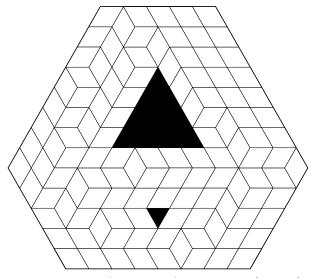


FIGURE 1.5. A tiling of $H_{(1),(1,4,5)}(5,5,3)$.

and

$$2^{-m-n}L(\bar{H}_{\mathbf{l},\mathbf{q}}(a,b,k)) = \begin{cases} P_{\mathbf{l},\mathbf{q}}((a+k-1)/2)\bar{P}_{\mathbf{q},\mathbf{l}^{(m)}}(a/2), & a \text{ even,} \\ P_{\mathbf{l},\mathbf{q}^{(n)}}((a+k)/2)\bar{P}_{\mathbf{q},\mathbf{l}}((a-1)/2), & a \text{ odd.} \end{cases}$$
(1.9)

REMARK 1.2. For $k \neq 0$, the bijection between tilings of our regions and stacks of unit cubes breaks down. Indeed, trying to lift such a tiling to three dimensions one is lead to an "impossible" construction, similar to Penrose's impossible triangle (see Figure 1.5).

In Section 3 we show how to reduce the statement of Theorem 1.1 to the problem of finding the tiling generating function of certain simply-connected regions, defined in Section 2. In Sections 4 and 5 we prove, using an inductive argument, that these tiling generating functions are given by the above-defined polynomials P and \bar{P} . The idea of the proof is very simple: using combinatorial considerations, we deduce recurrence relations for the tiling generating functions of our regions, and we show that the polynomials P and \bar{P} satisfy the same recurrences. This approach, however, raises the question of how could one guess that the tiling generating functions of our regions are given by the intricate formulas (1.1)–(1.6). We explain in Section 6 how this can be done in a conceptual way, using some computer assistance.

2. Two families of regions

We now define two families of regions that will turn out to be closely related to the polynomials P and \bar{P} given by (1.5) and (1.6).

Consider the triangular lattice drawn so that one of the directions of the lattice lines is horizontal. From each point of the lattice, there are six possible steps one can take on the lattice. We call the four non-horizontal steps, according to their approximate cardinal direction, northeast, northwest, southwest and southeast.

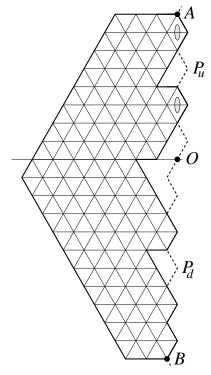


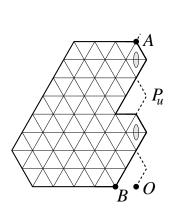
FIGURE 2.1(a). $R_{(2,4,5),(2,4)}(2)$.

Let O be a point of the triangular lattice and consider the infinite lattice paths P_u and P_d that start from O and take alternate steps northeast and northwest, respectively southwest and southeast (these paths are shown in dotted lines in Figure 2.1(a)). We say that two consecutive steps of P_u , the first going northeast and the second northwest, form a bump; similarly, a step southeast followed by a step southwest on P_d form a bump. Label the bumps of P_u and P_d , starting with the ones closest to O, consecutively by $1, 2, \ldots$ Select arbitrary finite subsets of the bumps of P_d and P_u , and suppose their labels, in increasing order, form (possibly empty) lists $\mathbf{l} = (l_1, \ldots, l_m)$ and $\mathbf{q} = (q_1, \ldots, q_n)$. Assume that at least one of \mathbf{l} and \mathbf{q} is non-empty.

Starting from these selected bumps, we define the "right boundary" of a region $R_{\mathbf{l},\mathbf{q}}(x)$ as follows (here x is a non-negative integer on which a lower bound will be imposed below). Call the uppermost and lowermost points on a bump the top and bottom of that bump, respectively. For each selected bump on P_u , draw a horizontal ray to the left of its top, and a ray going southwest from its bottom. For each selected bump on P_d , draw a ray going left from its bottom and a ray going northwest from its top.

By following these rays, we join the selected bumps on P_u in a connected piece: follow the horizontal ray from the top of bump q_i to its intersection point with the ray starting from the bottom b of bump q_{i+1} , and then use the latter ray to reach b. The selected bumps on P_d are connected into a single piece in a similar way.

To join the above two pieces together, we draw a horizontal ray left of O. We follow the ray going southwest from the bottom of the q_1 -th bump of P_u until its intersection with the horizontal ray originating at O. Then we follow this latter ray until it hits the ray going



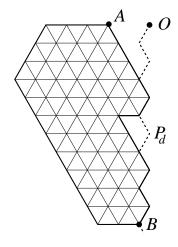


FIGURE 2.1(b). $R_{\emptyset,(2,4)}(4)$.

FIGURE 2.1(c). $R_{(2,4,5),\emptyset}(2)$.

northwest from the top a of the l_1 -th bump of P_d , which we track until we reach a. We have now included all selected bumps in a connected path Q joining the top A of the last selected bump on P_u to the bottom B of the last selected bump on P_d (in case 1 is empty, B is taken to be the intersection of the ray going southwest from the bottom of the first selected bump on P_u with the horizontal through O; for $\mathbf{q} = \emptyset$, A is chosed analogously; see Figures 2.1(b) and 2.1(c)). It is easy to see that this path has $2l_m - m + n + 1$ steps going southeast.

To close the boundary of $R_{\mathbf{l},\mathbf{q}}(x)$, we continue from B by taking x steps left (in case \mathbf{l} is empty, we move left until we are x+1 units from O). Then we head northwest for $2l_m - m + n + 1$ steps, after which we turn and go northeast until we hit the horizontal ray going left from A (see Figure 2.1(a)). Finally, take $x + (l_m - m) - (q_n - n) + 1$ steps east on this ray, until we reach A. It is not hard to see that the length of the southwest portion of this boundary has to match the number of southeast steps on Q in order for the enclosed region to admit lozenge tilings (this follows for example by encoding tilings as families of non-intersecting lattice paths, as described at the beginning of Section 4).

In general we will allow the lozenges in a tiling to be weighted. The weight of a tiling is the product of the weights on its lozenges. The sum of weights of all tilings of a region R is denoted L(R) and is called the tiling generating function of R.

We define $R_{\mathbf{l},\mathbf{q}}(x)$ to be the region enclosed by the above-defined boundary, and with the tile positions fitting in the selected bumps on P_u weighted by 1/2 (i.e., if one of these positions is occupied by a lozenge in some tiling, that lozenge gets weight 1/2 — this will be indicated in our figures by a shaded oval placed on such tile positions; all other tiles get weight 1). Since the top and bottom sides have non-negative length, x satisfies $x \ge \max\{0, q_n - l_m - n + m - 1\}$ (and $x \ge \max\{-1, q_n - n - 1\} = q_n - n - 1$, for $\mathbf{l} = \emptyset$). Define $R_{\emptyset,\emptyset}(x) = \emptyset$ for all x.

Our second family of regions, denoted $\bar{R}_{l,\mathbf{q}}(x)$, is defined almost identically (see Figures 2.2(a)–(c)). The only difference is that, in the construction of the path Q that connects the selected bumps, instead of the horizontal ray starting from O, we use the one starting from the lattice point \bar{O} , one step southwest of O (and, in case \mathbf{l} is empty, when defining the

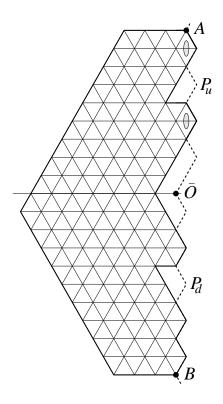


FIGURE 2.2(a). $\bar{R}_{(2,4,5),(2,4)}(3)$.

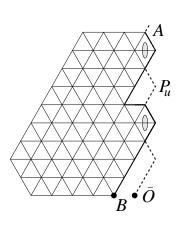


FIGURE 2.2(b). $\bar{R}_{\emptyset,(2,4)}(5)$.

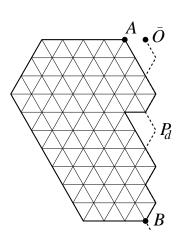


FIGURE 2.2(c). $\bar{R}_{(2,4,5),\emptyset}(3)$.

bottom side of $\bar{R}_{\emptyset,\mathbf{q}}(x)$, we move left until we are x units away from \bar{O}). As a consequence, this path has now one fewer southeast steps than before, and hence we define the southwest boundary of $\bar{R}_{\mathbf{l},\mathbf{q}}(x)$ to have length $2l_m - m + n$. Also, the top side of the enclosed region has now length $x + (l_m - m) - (q_n - n)$. The parameter x satisfies therefore $x \geq \max\{0, q_n - l_m - n + m\}$ (this time the condition on x remains the same for $\mathbf{l} = \emptyset$). Again, we define $\bar{R}_{\emptyset,\emptyset}(x) = \emptyset$ for all x.

The close connection between the above-defined regions and the polynomials P and \bar{P} given by (1.5) and (1.6) is expressed by the following result.

PROPOSITION 2.1. For all lists I and q of strictly increasing positive integers we have

$$L(R_{\mathbf{l},\mathbf{q}}(x)) = P_{\mathbf{l},\mathbf{q}}(x) \tag{2.1}$$

$$L(\bar{R}_{\mathbf{l},\mathbf{q}}(x)) = \bar{P}_{\mathbf{l},\mathbf{q}}(x), \tag{2.2}$$

for all x for which the regions on the left hand side of these equalities are defined.

In the next section we show how the above Proposition implies Theorem 1.1. The proof of Proposition 2.1 is presented in Section 5.

3. Reduction to simply-connected regions

One useful way to approach certain tiling enumeration problems (lozenge tilings in particular) is to biject them with families of non-intersecting lattice paths, and then use the Gessel-Viennot theorem (see e.g. [12, Theorem 1.2] or [5]) to express the number we seek as a determinant. While this could be carried out directly for the regions on the left hand sides of (1.7)–(1.9) that we are concerned with, it turns out that it will be more effective to reduce first our problem to the case of certain simply connected subregions, for the number of tilings of which we can easily obtain recurrences. This reduction can be achieved using the Factorization Theorem for perfect matchings presented in [1, Theorem 1.2].

Let R be a region of the triangular lattice, and suppose R has a vertical symmetry axis ℓ (an example is shown in Figure 3.1). Let P_l and P_r be the two zig-zag lattice paths taking alternate steps northeast and northwest and touching ℓ from left and right, respectively. Group the unit triangles of R crossed by ℓ in sequences of contiguous triangles. These are separated by sequences of triangles of the lattice not contained in R; we call these sequences gaps.

We cut R into two subregions R^+ and R^- as follows. Consider the paths P_l and P_r . Start at top by following P_r to the first gap. After each gap, keep following the path along which we reached it or switch to the other path, according as the gap contains an even or an odd number of unit triangles. Continue this until we reach the bottom of R. Finally, assign weight 1/2 to all tile positions in R that have two sides contained in our cutting path. Define R^+ and R^- to be the regions obtained to the left and right of our cutting path, respectively, and having the above-mentioned lozenge positions weighted by 1/2.

Since we are interested in counting lozenge tilings, we may assume that R has an even number of unit triangles crossed by ℓ (indeed, if this number was odd, the symmetry of R would imply that R contains an odd number of unit triangles, so it would have no lozenge tilings); define the width of R, denoted w(R), to be half this number.

Then the Factorization Theorem for perfect matchings of [1, Theorem 1.2] implies

$$L(R) = 2^{w(R)} L(R^{+}) L(R^{-}).$$
(3.1)

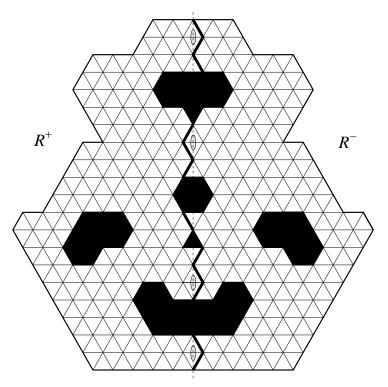


FIGURE 3.1.

Indeed, lozenge tilings of R can be identified with perfect matchings of the dual graph G of R, i.e., the graph whose vertices are the unit triangles of R and whose edges connect precisely those pairs of triangles that share an edge. Since R is symmetric with respect to ℓ , so is G, and all conditions in the hypothesis of [1, Theorem 1.2] are easily seen to be met. We obtain that $M(G) = 2^k M(G^+) M(G^-)$, where G^+ and G^- are certain precisely defined subgraphs, and M(G) denotes the matching generating function of G. However, it is easily checked that G^+ and G^- are exactly the dual graphs of the regions R^+ and R^- , respectively, thus proving (2.1).

Proof of Theorem 1.1. All equalities in the statement of Theorem 1.1 follow directly by applying (2.1) to the regions on the left hand side of (1.7)–(1.9) and using Proposition 2.1. More precisely, in all cases, the absolute value of the exponent in the power of 2 in (1.7)–(1.9) turns out to be the width of the corresponding region, and, by Proposition 2.1, the two factors in the product on the right hand side turn out to be equal to the tiling generating functions of the two regions that arise by applying the Factorization Theorem to our regions.

(a) Take R to be the region $H_1(a, b, k)$, and apply (2.1). Since all the gaps are even, the cutting path determining R^+ and R^- lies fully on the right side of ℓ (this is illustrated in Figures 3.2(a)–(c)). Suppose a is even. Since a + k is also even, this cutting path starts at the midpoint of the top side of R and ends at the midpoint of its base (see Figures 3.2(a) and (b)). Consequently, all unit triangles of R crossed by ℓ can be paired to form rhombic vertebrae. By our definition, these are precisely the l_1 -th, ..., l_m -th vertebrae of the hexagon H enclosed by the outer boundary of R. Therefore, the region R^+ to the left

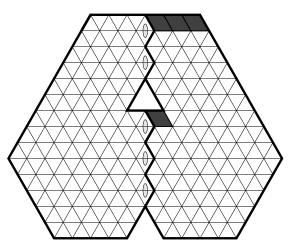


FIGURE 3.2(a). $H_{(2,3,4,6,7)}(6,5,4) \text{ reduces to } \\ R_{\emptyset,(2,3,4,6,7)}(4) \text{ and } R_{(1,2,3,5,6),\emptyset}(3).$

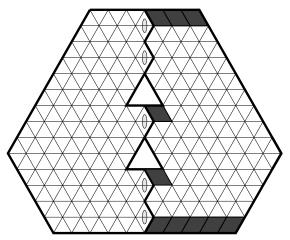
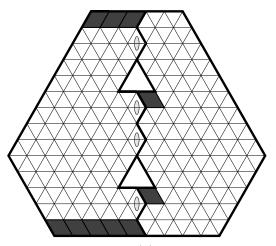


FIGURE 3.2(b). $H_{(1,2,4,6,7)}(6,5,4) \text{ reduces to } R_{\emptyset,(1,2,4,6,7)}(4) \text{ and } \bar{R}_{(1,3,5,6),\emptyset}(3).$



$$\begin{split} & \text{Figure 3.2(c)}. \\ & H_{(1,3,4,6,7)}(5,5,4) \text{ reduces to} \\ & R_{\emptyset,(1,3,4,6)}(4) \text{ and } \bar{R}_{(1,3,4,6,7),\emptyset}(2). \end{split}$$

of the cutting path is precisely $R_{\emptyset,1}((a+k-2)/2)$.

As for the region R^- to the right of the cutting path, suppose first that $l_1 > 1$ (see Figure 3.2(a)). Then it is easy to check that the region obtained from R^- after removing the forced lozenges is precisely $\bar{R}_{(l_1-1,\ldots,l_m-1)}(a/2)$, rotated by 180 degrees. On the other hand, if $l_1 = 1$, because of the different pattern of forced lozenges in R^- (extra forced lozenges on the bottom, as shown in Figure 3.2(b)), the subregion left after removing the forced lozenges is isomorphic to $R_{(l_2-1,\ldots,l_m-1)}(a/2)$. Since the width of R is m, this proves, by Proposition 2.1, the first two equalities in (1.7).

For a odd we proceed similarly. Now the last labeled vertebra of H is a triangular vertebra, and it remains present for all choices of removing even Δ -windows from H

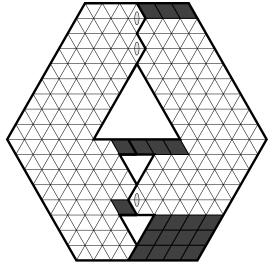


FIGURE 3.3(a). $H_{(2,4),(3,4)}(6,8,1)$ reduces to $\bar{R}_{(2,4),(3,4)}(3)$ and $R_{(3,4),(2)}(3)$.

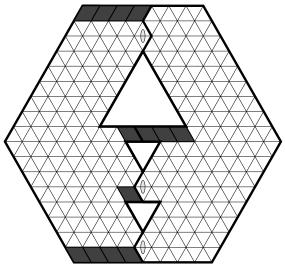


FIGURE 3.3(b). $H_{(2,4),(3,4)}(7,8,1)$ reduces to $\bar{R}_{(2,4),(3)}(4)$ and $R_{(3,4),(2,4)}(3)$.

(see Figure 3.2(c)). By definition, its label is l_m . This fact and an examination of the pattern of forced lozenges in R^+ and R^- explains why, at the indices of the two factors on the right hand side of the third equality in (1.7), the list I appears once with its last entry omitted and once in full. Indeed, because of forced lozenges at the top of R^+ , the triangular vertebra labeled l_m is not relevant for the region obtained from R^+ by removing the forced lozenges. This leftover region is easily seen to be exactly $R_{\emptyset,\mathbf{l}^{(m)}}((a+k-1)/2)$. Furthermore, the region obtained from R^- by removing the forced lozenges is isomorphic to $\bar{R}_{\mathbf{l},\emptyset}((a-1)/2)$, irrespective of the value of l_1 (the difference in this regard from the case a even is explained by the fact that the pattern of forced lozenges in R^- depends on l_1 for a even, but does not for a odd). Since the width of R is m, by Proposition 2.1 this completes the proof of (1.7).

(b) To prove (1.8), take R to be the region $H_{1,\mathbf{q}}(a,b,k)$ and apply (2.1). The resulting cutting path stays on the right of ℓ until it arrives to the odd Δ -window, then it switches to the left of ℓ and stays there until it reaches the bottom of R (this is illustrated in Figures 3.3(a) and (b)).

Recall that our reference line for labeling the vertebrae of H is now the base of the odd removed window; denote it by \mathcal{R} . Suppose a is even. Then the last vertebra below \mathcal{R} is in this case a triangular vertebra, which remains present for all choices of removed windows (see Figure 3.3(a)). The rest of the unit triangles of R crossed by ℓ can be paired to form rhombic vertebrae. By definition, the region R contains precisely the vertebrae labeled l_1, \ldots, l_m below R, and those labeled q_1, \ldots, q_n above R. It is easy to check that the region obtained from R^+ after removing the forced lozenges is precisely $\bar{R}_{1,\mathbf{q}}((a+k-1)/2)$, while the one obtained from R^- after the same procedure is congruent to $R_{\mathbf{q},\mathbf{l}^{(m)}}(a/2)$. Since the width of R is m+n, we obtain by Proposition 2.1 the first equality of (1.8).

If a is odd, a similar analysis shows that R^+ is congruent to $\bar{R}_{\mathbf{l},\mathbf{q}^{(n)}}((a+k)/2)$, and R^-

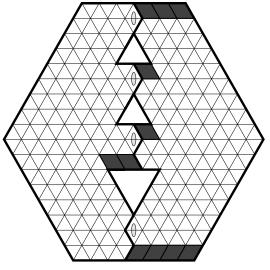


FIGURE 3.4(a). $\bar{H}_{(2,3),(1,3,5)}(6,8,1)$ reduces to $R_{(2,3),(1,3,5)}(3)$ and $\bar{R}_{(1,3,5),(2)}(3)$.

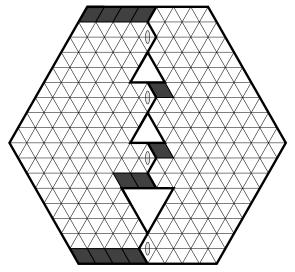


FIGURE 3.4(b). $\bar{H}_{(2),(1,3,5,6)}(7,8,1)$ reduces to $R_{(2),(1,3,5)}(4)$ and $\bar{R}_{(1,3,5,6),(2)}(3)$.

to $R_{\mathbf{q},\mathbf{l}}((a-1)/2)$ (see Figure 3.3(b) for an illustration). Since the width of R is again m+n, Proposition 2.1 implies the second equality of (1.8).

The regions $\bar{H}_{\mathbf{l},\mathbf{q}}(a,b,k)$ are treated in a perfectly similar way (this is illustrated in Figures 3.4(a) and (b)). Again, the regions R^+ and R^- obtained by applying (2.1) turn out to be members of the families of regions defined in Section 2, and applying Proposition 2.1 one arrives at the formulas (1.9). \square

REMARK 3.1. Part (a) of Theorem 1.1 (i.e., the case k even) also follows from Lemma 2.2 of [6]. Indeed, as shown in the next section, it is easy to express the tiling generating functions of the regions R^+ and R^- arising by applying the Factorization Theorem to $H_1(a, b, k)$ as determinants of Gessel-Viennot matrices (see (4.1)). It is also not hard to check that the entries of these matrices are of the form required by [6, Lemma 2.2], which therefore provides explicit product formulas for the value of these determinants.

For k odd on the other hand, the corresponding Gessel-Viennot matrices have a more complicated structure and their determinants cannot be computed by [6, Lemma 2.2].

4. Recurrences for $L(R_{\mathbf{l},\mathbf{q}}(x))$ and $L(\bar{R}_{\mathbf{l},\mathbf{q}}(x))$

Let $\mathbf{l} = (l_1, \ldots, l_m)$ and $\mathbf{q} = (q_1, \ldots, q_n)$ be two (possibly empty) lists of strictly increasing positive integers, and let \mathcal{T} be a tiling of $R_{\mathbf{l},\mathbf{q}}(x)$ (Figure 4.1 shows an example for $\mathbf{l} = (2,3)$, $\mathbf{q} = (2,4)$ and x = 3; a white center on a tile indicates that it is weighted by 1/2). This tiling divides the southwestern boundary of $R_{\mathbf{l},\mathbf{q}}(x)$ into $2l_m - m + n + 1$ unit segments. Starting from these segments, by following the tiles of \mathcal{T} , one obtains paths of rhombi that end on the southwest-facing unit segments on the right boundary of $R_{\mathbf{l},\mathbf{q}}(x)$ (these paths are shaded dark in Figure 4.1). It is clear that these paths are non-intersecting, and it is not hard to see that they completely determine \mathcal{T} . Since along

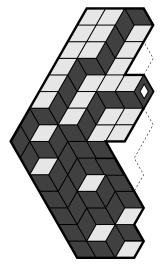


FIGURE 4.1. Encoding a tiling as paths of rhombi.

the paths of rhombi the only possible steps are northeast and east, it is clear that they can be identified with lattice paths on the square lattice \mathbb{Z}^2 taking steps north and east.

We will need the following special case of the Gessel-Viennot theorem for non-intersecting lattice paths (see [5]). All our lattice paths will be on the grid graph \mathbb{Z}^2 , directed so that its edges point east and north. We allow the edges of \mathbb{Z}^2 to be weighted, and define the weight of a lattice path to be the product of the weights on its steps. The weight of an N-tuple of lattice paths is the product of the individual weights of its members. The generating function of a set of N-tuples of lattice paths is the sum of the weights of its elements.

An N-tuple of starting points $\mathbf{u} = (u_1, \dots, u_N)$ is said to be *compatible* with an N-tuple of ending points $\mathbf{v} = (v_1, \dots, v_N)$ if for all i < j and k < l, every lattice path from u_i to v_l intersects each lattice path from u_j to v_k .

THEOREM 4.1 (GESSEL-VIENNOT). Let \mathbf{u} and \mathbf{v} be compatible N-tuples of starting and ending points on the graph \mathbf{Z}^2 oriented as above. Then the generating function for N-tuples of non-intersecting lattice paths joining the starting points to the ending points is

$$\det\left((a_{ij})_{1\leq i,j\leq N}\right),\,$$

where a_{ij} is the generating function for lattice paths from u_i to v_j .

We will find it convenient to view the paths of rhombi directly as lattice paths on \mathbf{Z}^2 , thus bypassing the "extra steps" of bijecting them with lattice paths on a lattice of rhombi with angles of 60 and 120 degrees, and then deforming this to the square lattice. In this context, the "points" of our lattice \mathcal{L} are the southwest-facing edges of the triangular lattice — we call them segments —, and the "lines" of \mathcal{L} are sequences of adjacent rhombi extending horizontally or in the southwest-northeast direction — we call these rows and columns, respectively. The rhombi that make up these rows and columns are called edges of \mathcal{L} .

To coordinatize our lattice, we choose the x-axis to be the bottommost row, and the y-axis to be the leftmost column, intersecting $R_{\mathbf{l},\mathbf{q}}(x)$. Let $N=2l_m-m+n+1$, and label the starting and ending segments of the lattice paths encoding our tiling \mathcal{T} , from bottom to top, by u_1, \ldots, u_N and v_1, \ldots, v_N , respectively.

Weight by 1/2 the edges of \mathcal{L} corresponding to tile positions weighted by 1/2 in $R_{\mathbf{l},\mathbf{q}}(x)$. Weight all other edges of \mathcal{L} inside $R_{\mathbf{l},\mathbf{q}}(x)$ by 1, and the edges outside $R_{\mathbf{l},\mathbf{q}}(x)$ by 0. By Theorem 4.1 and the above-mentioned bijection between tilings and lattice paths, we obtain that

$$L(R_{\mathbf{l},\mathbf{q}}(x)) = \det\left((a_{ij})_{1 \le i,j \le N}\right),\tag{4.1}$$

where a_{ij} is the generating function for lattice paths from u_i to v_j .

Suppose $m \leq n$. Then expanding this determinant along the last row turns out to give us a recurrence relation for $L(R_{\mathbf{l},\mathbf{q}}(x))$.

Lemma 4.2. For $m \leq n$, we have

$$L(R_{\mathbf{l},\mathbf{q}}(x)) = \sum_{k=1}^{n} (-1)^{n-k} C_k L(R_{\mathbf{l},\mathbf{q}^{(k)}}(x)) + (-1)^n \delta_{mn} L(\bar{R}_{\mathbf{l},\mathbf{q}}(x)), \tag{4.2}$$

where δ_{mn} is the Kronecker symbol and

$$C_k = {x + l_m + q_k \choose 2q_k + m - n} + \frac{1}{2} {x + l_m + q_k \choose 2q_k + m - n - 1}.$$
 (4.3)

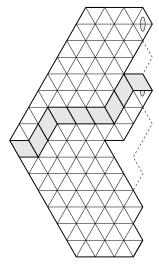
Proof. Let A be the matrix in (4.1). Expanding the determinant in (4.1) along the last row we obtain

$$L(R_{\mathbf{l},\mathbf{q}}(x)) = \sum_{k=0}^{N-1} (-1)^k a_{N,N-k} \det(A^{N,N-k}), \tag{4.4}$$

where A^{ij} is the matrix obtained from A by deleting row i and column j.

We claim that at most the first n+1 terms in the sum (4.4) are nonzero. Indeed, recall that $a_{N,N-k}$ is the generating function for lattice paths on \mathcal{L} going from the segment u_N to the segment v_{N-k} . It follows from our construction of $R_{\mathbf{l},\mathbf{q}}(x)$ that there is a unique segment s on its right boundary contained in the row immediately below O, and s is facing southeast. The y-coordinates of the segments u_N and s work out to be, in our coordinatization, $2l_m - m + n$ and $2l_m$, respectively. Since our paths on \mathcal{L} take steps northeast and east, and $m \leq n$, we see that a path starting at u_N will end, on the right boundary of $R_{\mathbf{l},\mathbf{q}}(x)$, at some segment above s, or, possibly, in case m = n, at s itself (see Figures 4.2(a), 4.3(a) and 4.4(a)). Since there are precisely n segments above s on the right boundary of $R_{\mathbf{l},\mathbf{q}}(x)$ (one corresponding to each selected bump on P_u), this proves our claim (and also implies $s = v_{N-n}$).

Furthermore, it is easy to determine the exact value of $a_{N,N-k}$ for $k \leq n$. It follows from the previous paragraph that $a_{N,N-n} = 0$ unless m = n, in which case $a_{N,N-n} = 1$ (this



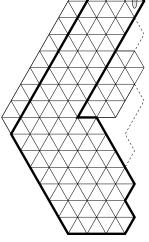


FIGURE 4.2(a).

FIGURE 4.2(b).

accounts for the Kronecker symbol in (4.2)). For $1 \le k \le n$, $a_{N,N-n+k}$ is the generating function of lattice paths going from u_N to v_{N-n+k} . In our system of coordinates it turns out that we have

$$u_N = (0, 2l_m - m + n)$$

$$v_{N-n+k} = (x + l_m - q_k - m + n + 1, 2q_k + 2l_m), \quad \text{for } 1 \le k \le n.$$

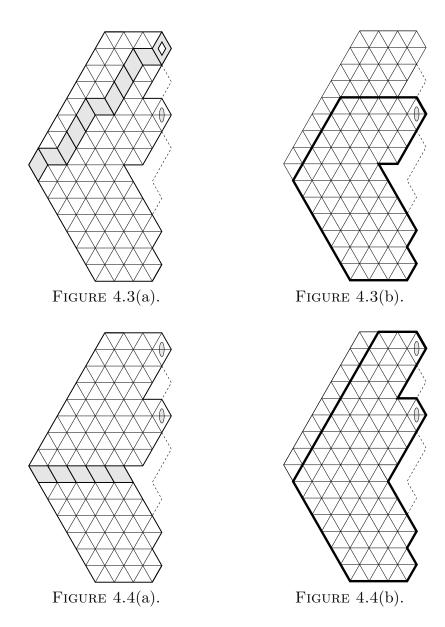
Partitioning the lattice paths from u_N to v_{N-n+k} in two classes according to the direction of their last step we obtain that $a_{N,N-n+k} = C_k$, with C_k given by (4.3). Replacing the upper summation limit in (4.4) by n and then replacing the summation index k by n-k we obtain from (4.4) that

$$L(R_{\mathbf{l},\mathbf{q}}(x)) = \sum_{k=1}^{n} (-1)^{n-k} C_k \det(A^{N,N-n+k}) + (-1)^n \delta_{mn} \det(A^{N,N-n}). \tag{4.5}$$

To complete the proof of the Lemma, we show that the determinants on the right hand side of (4.5) are equal to the corresponding tiling generating functions on the right hand side of (4.2).

More precisely, we claim that, for $1 \leq k \leq n$, we have $\det(A^{N,N-n+k}) = L(R_{\mathbf{l},\mathbf{q}^{(k)}}(x))$. Indeed, by Theorem 4.1 it follows that $\det(A^{N,N-n+k})$ is equal to the generating function of (N-1)-tuples of non-intersecting lattice paths starting at u_1, \ldots, u_{N-1} and ending at $v_1, \ldots, v_{N-n+k-1}, v_{N-n+k+1}, \ldots, v_N$. However, by the bijection between tilings and lattice paths, this is precisely the generating function for tilings of $R_{\mathbf{l},\mathbf{q}^{(k)}}(x)$ (for $\mathbf{l} = (2,3)$, $\mathbf{q} = (2,4)$, this is illustrated in Figures 4.2 and 4.3; the starting and ending segments of the paths on the left are omitted, leading to the regions on the right).

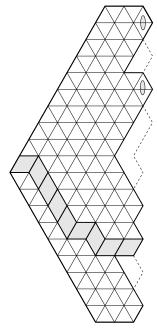
Similarly, one sees that $\det(A^{N,N-n}) = L(\bar{R}_{\mathbf{l},\mathbf{q}}(x))$. Indeed, $\det(A^{N,N-n})$ is the generating function for (N-1)-tuples of non-intersecting lattice paths going from u_1, \ldots, u_{N-1}

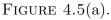


to $v_1, \ldots, v_{N-n-1}, v_{N-n+1}, \ldots, v_N$, respectively. In this case the corresponding region has the same sets of selected bumps as $R_{\mathbf{l},\mathbf{q}}(x)$, but its boundary around O is changed so that it becomes precisely $\bar{R}_{\mathbf{l},\mathbf{q}}(x)$) (see Figures 4.4(a) and (b)). This completes the proof of the Lemma. \square

The above result gives a recurrence relation for $L(R_{\mathbf{l},\mathbf{q}}(x))$ when $m \leq n$. Note that this assumption was indeed necessary: for m > n there are additional non-zero terms in the sum (4.4), and the regions they can be associated to are *not* part of our families R and \bar{R} . To deal with the case m > n we use the "symmetry" of $R_{\mathbf{l},\mathbf{q}}(x)$: we encode its tilings by non-intersecting lattice paths starting on its northwestern side and taking steps southeast and east. This leads us to the following result.

Lemma 4.3. For m > n, we have





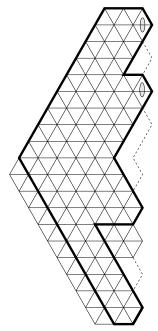


FIGURE 4.5(b).

$$L(R_{\mathbf{l},\mathbf{q}}(x)) = \sum_{k=1}^{m-1} (-1)^{m-k} D_k L(R_{\mathbf{l}^{(k)},\mathbf{q}}(x-1)) + D_m L(R_{\mathbf{l}^{(m)},\mathbf{q}}(x+l_m-l_{m-1}-1)), (4.6)$$

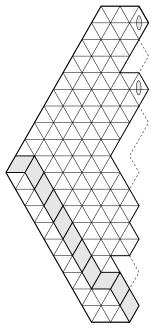
where

$$D_k = {x + l_m + l_k - m + n + 1 \choose 2l_k - m + n + 1}.$$
(4.7)

Proof. We proceed in the same fashion as in the proof of Lemma 4.2. First, we change the definition of the lattice \mathcal{L} so that its points (called again segments) are the unit edges of the triangular lattice facing northwest, and the lines (still called rows and columns) are sequences of adjacent unit rhombi extending horizontally and in the northwest-southeast direction. We choose the x- and y-axis to be the topmost row and the leftmost column intersecting $R_{\mathbf{l},\mathbf{q}}(x)$, respectively. Since the northwestern side of $R_{\mathbf{l},\mathbf{q}}(x)$ has length $2q_n + m - n$, a tiling of $R_{\mathbf{l},\mathbf{q}}(x)$ is encoded by this many non-intersecting lattice paths in \mathcal{L} . Let $N = 2q_n + m - n$ and label the starting and ending segments of these lattice paths, from top to bottom, by u_1, \ldots, u_N and v_1, \ldots, v_N , respectively.

Formula (4.1) holds also with this new definitions of \mathcal{L} , u_i and v_i . Expanding the determinant on its right hand side along the last row we obtain

$$L(R_{\mathbf{l},\mathbf{q}}(x)) = \sum_{k=0}^{N-1} (-1)^k a_{N,N-k} \det(A^{N,N-k}), \tag{4.8}$$



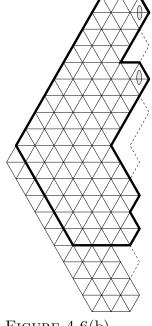


FIGURE 4.6(a).

FIGURE 4.6(b).

where the entries of A are now defined in terms of the new u_i 's and v_i 's.

We claim that all terms in this sum except for the first m are 0. Indeed, denote by s the unique segment in the right boundary of $R_{\mathbf{l},\mathbf{q}}(x)$ contained in the row immediately above O. The y-coordinates of u_N and s in \mathcal{L} are $2q_n+m-n-1$ and $2q_n-1$, respectively. Since m>n, and our paths take steps southeast and east, it follows that the path starting at u_N ends at a segment below s on the right boundary of $R_{\mathbf{l},\mathbf{q}}(x)$ (this is illustrated in Figures 4.5(a) and 4.6(a) for $\mathbf{l}=(2,3,5)$, $\mathbf{q}=(2,4)$ and x=2). There are exactly m such segments, one for each selected bump on P_d . So $a_{Nk}=0$ unless $k \in \{N-m+1,\ldots,N\}$, which proves our claim.

For $1 \leq k \leq m$, the exact value of $a_{N,N-m+k}$ follows from the coordinates of u_N and v_{N-m+k} . Since we have

$$u_N = (0, 2q_n + m - n - 1)$$

$$v_{N-m+k} = (x + l_m - l_k, 2l_k + 2q_n), \quad \text{for } 1 \le k \le m,$$

we obtain that $a_{N,N-m+k} = D_k$, where D_k is given by (4.7). Therefore, replacing the upper summation limit in (4.8) by m-1 and then replacing the summation index k by m-k, (4.8) becomes

$$L(R_{\mathbf{l},\mathbf{q}}(x)) = \sum_{k=1}^{m-1} (-1)^{m-k} D_k \det(A^{N,N-m+k}) + D_m \det(A^{NN}).$$
 (4.9)

To complete the proof of the Lemma, we show that the determinants on the right hand side of (4.9) are equal to the corresponding tiling generating functions on the right hand side of (4.6).

We claim that, for $1 \leq k \leq m-1$, we have $\det(A^{N,N-m+k}) = L(R_{\mathbf{l}^{(k)},\mathbf{q}}(x-1))$. Indeed, by Theorem 4.1, $\det(A^{N,N-m+k})$ is equal to the tiling generating function for (N-1)-tuples of non-intersecting lattice paths in \mathcal{L} starting at u_1, \ldots, u_{N-1} and ending at $v_1, \ldots, v_{N-m+k-1}, v_{N-m+k+1}, \ldots, v_N$. By the bijection between tilings and lattice paths, this is precisely the generating function for tilings of $R_{\mathbf{l}^{(k)},\mathbf{q}}(x-1)$. (The change in the parameter x is a new ingredient that was not present in the case $m \leq n$; this is due to the change of our coordinate system in the present case. Figure 4.5 illustrates this for k=2.)

Similarly, one sees that $\det(A^{N,N}) = L(R_{\mathbf{l}^{(m)},\mathbf{q}}(x+l_m-l_{m-1}-1))$. Indeed, $\det(A^{N,N})$ is the generating function for (N-1)-tuples of non-intersecting lattice paths going from u_1, \ldots, u_{N-1} to v_1, \ldots, v_{N-1} , respectively. The corresponding region is the portion of $R_{\mathbf{l},\mathbf{q}}(x)$ consisting of the unit triangles in and above the row containing v_{N-1} , and to the right of the column containing u_N (see Figure 4.6). This is readily seen to be exactly $R_{\mathbf{l}^{(m)},\mathbf{q}}(x+l_m-l_{m-1}-1)$), thus completing the proof. \square

We will also need the analogs of the above two Lemmas for the regions $\bar{R}_{\mathbf{l},\mathbf{q}}(x)$.

Lemma 4.4. For m < n, we have

$$L(\bar{R}_{\mathbf{l},\mathbf{q}}(x)) = \sum_{k=1}^{n} (-1)^{n-k} \bar{C}_k L(\bar{R}_{\mathbf{l},\mathbf{q}^{(k)}}(x)), \tag{4.10}$$

where

$$\bar{C}_k = \binom{x + l_m + q_k}{2q_k + m - n + 1} + \frac{1}{2} \binom{x + l_m + q_k}{2q_k + m - n}.$$
(4.11)

Proof. Let \mathcal{L} be as in the proof of Lemma 4.2. The southwestern side of $\bar{R}_{\mathbf{l},\mathbf{q}}(x)$ has length $N=2l_m-m+n$. Encode the tilings of $\bar{R}_{\mathbf{l},\mathbf{q}}(x)$ as N-tuples of non-intersecting lattice paths on \mathcal{L} . Order their starting and ending points from bottom to top and express their number as a determinant by Theorem 4.1. Using the same reasoning as in the proof of Lemma 4.2, it follows that only the last n entries in the last row of this determinant are nonzero. These are easily seen to be equal to the numbers \bar{C}_k given by (4.11). Expand this determinant along the last row. Using arguments similar to those in the proof of Lemma 4.2, the order N-1 minors in the determinant expansion can be interpreted as tiling generating functions of regions from the \bar{R} -family, and one obtains (4.10). \square

Lemma 4.5. For $m \geq n$, we have

$$L(\bar{R}_{\mathbf{l},\mathbf{q}}(x)) = \sum_{k=1}^{m-1} (-1)^{m-k} \bar{D}_k L(\bar{R}_{\mathbf{l}^{(k)},\mathbf{q}}(x-1)) + \bar{D}_m L(\bar{R}_{\mathbf{l}^{(m)},\mathbf{q}}(x+l_m-l_{m-1}-1)) + (-1)^m \delta_{mn} L(R_{\mathbf{l},\mathbf{q}}(x-1)),$$

$$(4.12)$$

where δ_{mn} is the Kronecker symbol and

$$\bar{D}_k = \binom{x + l_m + l_k - m + n}{2l_k - m + n}. (4.13)$$

Proof. Choose \mathcal{L} to be as in the proof of Lemma 4.3. The northwestern side of $\bar{R}_{1,\mathbf{q}}(x)$ has length $N=2q_n+m-n+1$. Encode the tilings of $\bar{R}_{1,\mathbf{q}}(x)$ as N-tuples of non-intersecting lattice paths on \mathcal{L} . Order their starting and ending points from bottom to top and express their number as a determinant by Theorem 4.1. By arguments similar to those in the proof of Lemma 4.3, it follows that only the last $m+\delta_{mn}$ terms in the last row of this determinant are nonzero. More precisely, it turns out that the (m+1)-st to last entry in the last row is δ_{mn} , and the subsequent entries are given by (4.13). Expand the determinant along the last row. In analogy to the situation in the proof of Lemma 4.3, it turns out that the minors of order N-1 in this expansion are equal to tiling generating functions of regions belonging to the \bar{R} - and R-families. Precise identification of these regions leads to (4.12). (Note that, except for the last term on the right hand side of (4.12), the shift in the parameter x is precisely the same as in the case of Lemma 4.3. The last term does not have a correspondent in (4.6) because there we didn't allow m=n.) \square

Finally, to successfully carry out the inductive evaluation of our tiling generating functions, we need to pay attention to their behaviour when \mathbf{l} , \mathbf{q} and x are on the "boundary" (i.e., \mathbf{l} or \mathbf{q} is empty, or x takes on the minimum value for which our regions are defined). By definition, we take $L(R_{\emptyset,\emptyset}(x)) = 1$ and $L(\bar{R}_{\emptyset,\emptyset}(x)) = 1$, for all x (empty regions have precisely one tiling).

In the recurrences (4.2), (4.6), (4.10) and (4.12), the value of the argument in the terms on the right hand side is at least as large as one less the value of the argument on the left hand side. Therefore, if at least one of \mathbf{l} and \mathbf{q} is nonempty, these recurrences can be applied as long as the argument x on their left hand side is not minimum possible — i.e., for (4.2) and (4.6), if x is strictly larger than $\max\{0, q_n - l_m - n + m - 1\}$ ($\max\{-1, q_n - n - 1\} = q_n - n - 1$, in case $\mathbf{l} = \emptyset$), and, for (4.10) and (4.12), if x is strictly larger than $\max\{0, q_n - l_m - n + m\}$.

When x does take on its minimum possible value, we can express the tiling generating functions of our regions as shown in the following two Lemmas.

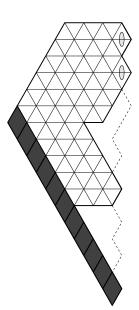
LEMMA 4.6. (a) Suppose $l_m - m + 1 \ge q_n - n$. Then for $l \ne \emptyset$ we have

$$L(R_{\mathbf{l},\mathbf{q}}(0)) = L(R_{\mathbf{l}^{(m)},\mathbf{q}}(l_m - l_{m-1} - 1)). \tag{4.14}$$

(b) Let $l_m - m + 1 \le q_n - n$. Then we have

$$L(R_{\mathbf{l},\mathbf{q}}(q_n - l_m - n + m - 1)) = \frac{1}{2}L(R_{\mathbf{l},\mathbf{q}^{(n)}}(q_n - l_m - n + m - 1)). \tag{4.15}$$

Proof. Recall that, for $\mathbf{l} \neq \emptyset$, the lengths of the base and top side of $R_{\mathbf{l},\mathbf{q}}(x)$ are x and $x + (l_m - m) - (q_n - n) + 1$, respectively. The assumption in (a) implies therefore that the base is at most as long as the top side. Thus, by setting x = 0 we obtain a valid





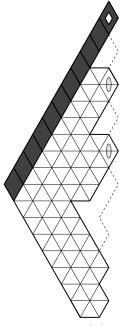


FIGURE 4.7(b).

region, which has all the lozenges along its southwestern side forced (see Figure 4.7(a) for an illustration). The leftover region is readily identified to be $R_{\mathbf{l}^{(m)},\mathbf{q}}(l_m-l_{m-1}-1)$.

Consider now part (b). Our assumption implies that the top side is shorter than or equal to the base. Indeed, for $\mathbf{l} \neq \emptyset$ this follows from the above paragraph. For $\mathbf{l} = \emptyset$, the top side has length $x - (q_n - n) + 1$, and the base has length $x - q_1 + 2$. Therefore, it follows that the top side is at most as long as the base also in this case.

By setting $x = q_n - l_m - n + m - 1$ the top side shrinks to a point and we obtain a valid region whose lozenges along the northwestern side are forced (see Figure 4.7(b)). The leftover region is easily seen to be $R_{\mathbf{l},\mathbf{q}^{(n)}}(q_n - l_m - n + m - 1)$. Since the top forced tile has weight 1/2 and the others have weight 1, we obtain (4.15). \square

LEMMA 4.7. (a) Suppose $l_m - m \ge q_n - n$. Then for $\mathbf{l} \ne \emptyset$ we have

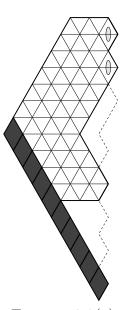
$$L(\bar{R}_{\mathbf{l},\mathbf{q}}(0)) = L(\bar{R}_{\mathbf{l}^{(m)},\mathbf{q}}(l_m - l_{m-1} - 1)). \tag{4.16}$$

(b) Suppose $l_m - m \le q_n - n$. Then for $\mathbf{q} \ne \emptyset$ we have

$$L(\bar{R}_{\mathbf{l},\mathbf{q}}(q_n - l_m - n + m)) = \frac{1}{2}L(\bar{R}_{\mathbf{l},\mathbf{q}^{(n)}}(q_n - l_m - n + m)). \tag{4.17}$$

Proof. For $\mathbf{l} \neq \emptyset$, the lengths of the base and top side of $R_{\mathbf{l},\mathbf{q}}(x)$ are x and $x + (l_m - m) - (q_n - n)$, respectively. Therefore, the assumption in (a) implies that the base is at most as long as the top side. Thus, by setting x = 0 we obtain a valid region, which has all the lozenges along its southwestern side forced (see Figure 4.8(a)). It is not hard to see that the leftover region is precisely $\bar{R}_{\mathbf{l}^{(m)},\mathbf{q}}(l_m - l_{m-1} - 1)$.

For part (b), note that our assumption implies that the top side is at most as long as the base. Indeed, we have already seen this for $\mathbf{l} \neq \emptyset$. For $\mathbf{l} = \emptyset$, the top side and the base



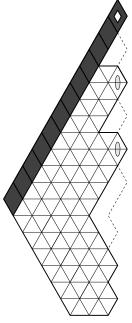


FIGURE 4.8(a).

FIGURE 4.8(b).

have lengths $x - (q_n - n)$ and $x - q_1 + 1$, respectively. Therefore, the top side is as least as long as the base in this case as well.

By setting $x = q_n - l_m - n + m$, the top side shrinks to a point and we obtain a valid region whose lozenges along the northwestern side are forced (see Figure 4.8(b)). The leftover region is readily seen to be $\bar{R}_{1,\mathbf{q}^{(n)}}(q_n - l_m - n + m)$. Since the top forced tile has weight 1/2 and all others have weight 1, this proves (4.17). \square

5. Proof of Proposition 2.1

In this section we show that the polynomials $P_{\mathbf{l},\mathbf{q}}(x)$ and $\bar{P}_{\mathbf{l},\mathbf{q}}(x)$ satisfy the same recurrences as $L(R_{\mathbf{l},\mathbf{q}}(x))$ and $L(\bar{R}_{\mathbf{l},\mathbf{q}}(x))$. Then we deduce Proposition 2.1 by induction on $l_m + n + x$.

Rewrite formulas (1.5) and (1.6) as follows:

$$P_{\mathbf{l},\mathbf{q}}(x) = c_{\mathbf{l},\mathbf{q}} B_{m,n}(x + l_m - m) \prod_{i=1}^{m} \prod_{j=i}^{l_i - 1} (x + l_m - j)(x + l_m - m + n + j + 2)$$

$$\prod_{i=1}^{n} \prod_{j=i}^{q_i - 1} (x + l_m - m + n - j + 1)(x + l_m + j + 1)$$

$$\bar{P}_{\mathbf{l},\mathbf{q}}(x) = \bar{c}_{\mathbf{l},\mathbf{q}} \bar{B}_{m,n}(x + l_m - m) \prod_{i=1}^{m} \prod_{j=i}^{l_i - 1} (x + l_m - j)(x + l_m - m + n + j + 1)$$

$$\prod_{i=1}^{n} \prod_{j=i}^{q_i - 1} (x + l_m - m + n - j)(x + l_m + j + 1).$$
(5.2)

Lemma 5.1. For $m \leq n$, we have

$$P_{\mathbf{l},\mathbf{q}}(x) = \sum_{k=1}^{n} (-1)^{n-k} C_k P_{\mathbf{l},\mathbf{q}^{(k)}}(x) + (-1)^n \delta_{mn} \bar{P}_{\mathbf{l},\mathbf{q}}(x),$$
 (5.3)

where δ_{mn} is the Kronecker symbol and C_k is given by (4.3).

Proof. The outline of our proof is the following. Dividing both sides of (5.3) by $C_nP_{1,\mathbf{q}}(x)$, the terms on the right hand side turn out to become ratios of linear polynomials in x, all having the same numerator. Dividing through further by this common numerator, the identity to be checked becomes the partial fraction decomposition of the rational function on the left hand side. Since the denominator of the latter is a product of distinct linear polynomials in x, this identity can be readily verified.

The expression on the right hand side of (4.3) giving C_k can be rewritten as

$$C_k = \frac{(2x+2l_m-m+n+2)(x+l_m-q_k-m+n+2)_{2q_k+m-n-1}}{2(2q_k+m-n)!}.$$
 (5.4)

The left hand side. We have

$$\frac{P_{\mathbf{l},\mathbf{q}}}{C_{n}P_{\mathbf{l},\mathbf{q}^{(n)}}} = \frac{c_{\mathbf{l},\mathbf{q}}}{c_{\mathbf{l},\mathbf{q}^{(n)}}} \frac{2(2q_{n}+m-n)!}{(2x+2l_{m}-m+n+2)(x+l_{m}-q_{n}-m+n+2)_{2q_{n}+m-n-1}} \cdot \frac{\prod_{i=1}^{m} \prod_{j=i}^{l_{i}-1} (x+l_{m}-j)(x+l_{m}-m+n+j+2)}{\prod_{i=1}^{m} \prod_{j=i}^{l_{i}-1} (x+l_{m}-j)(x+l_{m}-m+n+j+1)} \cdot \frac{\prod_{i=1}^{n} \prod_{j=i}^{q_{i}-1} (x+l_{m}+j+1)(x+l_{m}-m+n-j+1)}{\prod_{i=1}^{n-1} \prod_{j=i}^{q_{i}-1} (x+l_{m}+j+1)(x+l_{m}-m+n-j)} \cdot \frac{B_{m,n}(x+l_{m}-m)}{B_{m,n-1}(x+l_{m}-m)}$$

$$\frac{2^{\binom{n-m}{2}-m+1}}{2^{\binom{n-m-1}{2}-m}} (2q_n+m-n)! \\
\cdot \prod_{i=1}^{m} \frac{1}{(2l_i)!} \prod_{i=1}^{n} \frac{1}{(2q_i-1)!} \frac{\prod_{1 \leq i < j \leq m} (l_j-l_i) \prod_{1 \leq i < j \leq n} (q_j-q_i)}{\prod_{i=1}^{m} \prod_{j=1}^{n} (l_i+q_j)} \\
\cdot \prod_{i=1}^{m} \frac{1}{(2l_i)!} \prod_{i=1}^{n-1} \frac{1}{(2q_i-1)!} \frac{\prod_{1 \leq i < j \leq m} (l_j-l_i) \prod_{1 \leq i < j \leq n-1} (q_j-q_i)}{\prod_{i=1}^{m} \prod_{j=1}^{n-1} (l_i+q_j)} \\
\cdot \prod_{i=1}^{m} \frac{x+l_m-m+n+l_i+1}{x+l_m-m+n+i+1} \prod_{i=1}^{n-1} \frac{x+l_m-m+n-i+1}{x+l_m-m+n-q_i+1} \\
\cdot \prod_{j=n}^{q_n-1} (x+l_m+j+1)(x+l_m-m+n-j+1) \\
\cdot \frac{1}{2^{m+n}} (2x+2l_m-m+n+2)_{m+n} \prod_{i=0}^{m-1} \frac{x+l_m+n-i+1}{x+l_m+n-i+1/2}, (5.5)$$

where we used the (easily checked) fact that

$$\frac{B_{m,n}(x)}{B_{m,n-1}(x)} = \frac{1}{2^{m+n}} (2x + m + n + 2)_{m+n} \prod_{i=0}^{m-1} \frac{x + m + n - i + 1}{x + m + n - i + 1/2}.$$
 (5.6)

After cancelling out common factors in the numerator and denominator of (5.5), and then rearranging the remaining factors, we obtain

$$\frac{P_{\mathbf{l},\mathbf{q}}}{C_n P_{\mathbf{l},\mathbf{q}^{(n)}}} = \frac{(2q_n + m - n)!}{(2q_n - 1)!} \frac{\prod_{i=1}^{n-1} (q_n - q_i)}{\prod_{i=1}^{m} (l_i + q_n)} \cdot \frac{(2x + 2l_m - m + n + 2)_{n-m}}{(2x + 2l_m - m + n + 2)} \frac{\prod_{i=1}^{m} (x + l_m + l_i - m + n + 1)}{\prod_{i=1}^{n-1} (x + l_m - q_i - m + n + 1)}.$$
(5.7)

The terms in the sum on the right hand side. Using (5.1) and (5.2) we obtain

$$\frac{C_{k}P_{l,\mathbf{q}^{(k)}}}{C_{n}P_{l,\mathbf{q}^{(n)}}} = \frac{c_{l,\mathbf{q}^{(k)}}}{c_{l,\mathbf{q}^{(n)}}} \frac{(2q_{n}+m-n)!}{(2q_{k}+m-n)!} \frac{(x+l_{m}-q_{k}-m+n+2)_{2q_{k}+m-n-1}}{(x+l_{m}-q_{n}-m+n+2)_{2q_{n}+m-n-1}} \cdot \frac{\prod_{i=k}^{n-1} \prod_{j=i}^{q_{i+1}-1} (x+l_{m}+j+1)(x+l_{m}-m+n-j)}{\prod_{i=k}^{n-1} \prod_{j=i}^{q_{i+1}-1} (x+l_{m}+j+1)(x+l_{m}-m+n-j)}$$

$$= \frac{(2q_{n}+m-n)!}{(2q_{k}+m-n)!}$$

$$\vdots \frac{\prod_{i=1}^{m} \frac{1}{(2l_{i})!} \prod_{i=1,i\neq k}^{n} \frac{1}{(2q_{i}-1)!} \frac{\prod_{1\leq i< j\leq m} (l_{j}-l_{i}) \prod_{1\leq i< j\leq n,i,j\neq k} (q_{j}-q_{i})}{\prod_{i=1}^{m} \prod_{j=1,j\neq k}^{n} (l_{i}+q_{j})}$$

$$\vdots \frac{\prod_{i=1}^{m} \frac{1}{(2l_{i})!} \prod_{i=1}^{n-1} \frac{1}{(2q_{i}-1)!} \frac{\prod_{1\leq i< j\leq m} (l_{j}-l_{i}) \prod_{1\leq i< j\leq n-1} (q_{j}-q_{i})}{\prod_{i=1}^{m} \prod_{j=1}^{n-1} (l_{i}+q_{j})}$$

$$\vdots \frac{(x+l_{m}-q_{k}-m+n+2)_{2q_{k}+m-n-1}}{(x+l_{m}-q_{n}-m+n+2)_{2q_{n}+m-n-1}}$$

$$\vdots \prod_{i=k}^{n-1} \prod_{j=q_{i}}^{q_{i+1}-1} (x+l_{m}+j+1)(x+l_{m}-m+n-j).$$
(5.8)

By cancelling out common factors and regrouping one obtains

$$\frac{C_k P_{\mathbf{l},\mathbf{q}^{(k)}}}{C_n P_{\mathbf{l},\mathbf{q}^{(n)}}} = \frac{(2q_k - 1)!}{(2q_n - 1)!} \frac{(2q_n + m - n)!}{(2q_k + m - n)!} \prod_{i=1}^m \frac{l_i + q_k}{l_i + q_n} \cdot \frac{\prod_{i=1, i \neq k}^{n-1} (q_n - q_i)}{\prod_{i=1, i \neq k}^{k-1} (q_k - q_i) \prod_{i=k+1}^{n-1} (q_i - q_k)} \frac{x + l_m - q_n - m + n + 1}{x + l_m - q_k - m + n + 1}.$$
(5.9)

The last term on the right hand side. Since for $m \neq n$ this term is 0, assume m = n. We have

$$\frac{\bar{P}_{l,q}}{C_{n}P_{l,q^{(n)}}} = \frac{\bar{c}_{l,q}}{c_{l,q^{(n)}}} \frac{2(2q_{n})!}{(2x+2l_{n}+2)(x+l_{n}-q_{n}+2)_{2q_{n}-1}} \\
\cdot \frac{\prod_{i=1}^{n} \prod_{j=i}^{l_{i}-1} (x+l_{n}-j)(x+l_{n}+j+1)}{\prod_{i=1}^{n} \prod_{j=i}^{l_{i}-1} (x+l_{n}-j)(x+l_{n}+j+1)} \\
\cdot \frac{\prod_{i=1}^{n} \prod_{j=i}^{q_{i}-1} (x+l_{n}-j)(x+l_{n}+j+1)}{\prod_{i=1}^{n-1} \prod_{j=i}^{q_{i}-1} (x+l_{n}-j)(x+l_{n}+j+1)} \\
\cdot \frac{\bar{B}_{n,n}(x+l_{n}-j)(x+l_{n}+j+1)}{B_{n,n-1}(x+l_{n}-n)} \\
= \frac{2^{\binom{0}{2}-n+1}}{2^{\binom{-1}{2}-n}} (2q_{n})! \\
\cdot \frac{\prod_{i=1}^{n} \frac{1}{(2l_{i}-1)!} \prod_{i=1}^{n} \frac{1}{(2q_{i})!} \frac{\prod_{1\leq i < j \leq n} (l_{j}-l_{i}) \prod_{1\leq i < j \leq n} (q_{j}-q_{i})}{\prod_{i=1}^{n} \prod_{j=1}^{n} (l_{i}+q_{j})} \\
\cdot \frac{\prod_{i=1}^{n} \frac{1}{(2l_{i})!} \prod_{i=1}^{n-1} \frac{1}{(2q_{i}-1)!} \frac{\prod_{1\leq i < j \leq n} (l_{j}-l_{i}) \prod_{1\leq i < j \leq n-1} (q_{j}-q_{i})}{\prod_{i=1}^{n} \prod_{j=1}^{n-1} (l_{i}+q_{j})} \\
\cdot \frac{\prod_{j=n}^{q_{n}-1} (x+l_{n}-j)(x+l_{n}+j+1)}{(2x+2l_{n}+2)(x+l_{n}-q_{n}+2)_{2q_{n}-1}} \\
\cdot (x+l_{n}-n+1)_{2n}, \tag{5.10}$$

where we have used the equality

$$\frac{\bar{B}_{n,n}(x)}{B_{n,n-1}(x)} = (x+1)_{2n},\tag{5.11}$$

which can be readily checked. Simplifying and rearranging in (5.10) leads to

$$\frac{\bar{P}_{\mathbf{l},\mathbf{q}}}{C_n P_{\mathbf{l},\mathbf{q}^{(n)}}} = \frac{l_1 \cdots l_n}{q_1 \cdots q_{n-1}} \frac{\prod_{i=1}^{n-1} (q_n - q_i)}{\prod_{i=1}^{n} (l_i + q_n)} \frac{x + l_n - q_n + 1}{x + l_n + 1}.$$
 (5.12)

By (5.7), (5.9) and (5.12), it follows that the statement of the Lemma is equivalent to the following rational function identity:

$$\frac{(2q_n + m - n)!}{(2q_n - 1)!} \frac{\prod_{i=1}^{n-1} (q_n - q_i)}{\prod_{i=1}^{m} (l_i + q_n)} \cdot \frac{(2x + 2l_m - m + n + 2)_{n-m}}{(2x + 2l_m - m + n + 2)} \frac{\prod_{i=1}^{m} (x + l_m + l_i - m + n + 1)}{\prod_{i=1}^{n} (x + l_m - q_i - m + n + 1)}$$

$$= \sum_{k=1}^{n} (-1)^{n-k} \frac{\alpha_k}{x + l_m - q_k - m + n + 1} + \delta_{mn} \frac{\beta}{x + l_n - q_n + 1}, (5.13)$$

where α_k and β are given by

$$\alpha_k = \frac{(2q_k - 1)!}{(2q_n - 1)!} \frac{(2q_n + m - n)!}{(2q_k + m - n)!} \frac{\prod_{i=1}^m (l_i + q_k)}{\prod_{i=1}^m (l_i + q_n)} \frac{\prod_{i=1}^{n-1} (q_n - q_i)}{\prod_{i=1}^{k-1} (q_k - q_i) \prod_{i=k+1}^{n-1} (q_i - q_k)}$$
$$\beta = \frac{l_1 \cdots l_n}{q_1 \cdots q_{n-1}} \frac{\prod_{i=1}^{n-1} (q_n - q_i)}{\prod_{i=1}^n (l_i + q_n)}.$$

However, (5.13) can be regarded as the partial fraction decomposition of the rational function on its left hand side. Since the denominator is factored in distinct linear factors, the values of the constants α_k and β that make (5.13) true can be immediately obtained by suitable specializations of x. It is easy to see that these values are precisely the ones in the above two equalities. \square

LEMMA 5.2. Let D_k , \bar{C}_k and \bar{D}_k be given by (4.7), (4.11) and (4.13).

(a) For m > n, we have

$$P_{\mathbf{l},\mathbf{q}}(x) = \sum_{k=1}^{m-1} (-1)^{m-k} D_k P_{\mathbf{l}^{(k)},\mathbf{q}}(x-1) + D_m P_{\mathbf{l}^{(m)},\mathbf{q}}(x+l_m-l_{m-1}-1).$$
 (5.14)

(b) For m < n, we have

$$\bar{P}_{\mathbf{l},\mathbf{q}}(x) = \sum_{k=1}^{n} (-1)^{n-k} \bar{C}_k \bar{P}_{\mathbf{l},\mathbf{q}^{(k)}}(x).$$
 (5.15)

(c) For $m \geq n$, we have

$$\bar{P}_{\mathbf{l},\mathbf{q}}(x) = \sum_{k=1}^{m-1} (-1)^{m-k} \bar{D}_k \bar{P}_{\mathbf{l}^{(k)},\mathbf{q}}(x-1) + \bar{D}_m \bar{P}_{\mathbf{l}^{(m)},\mathbf{q}}(x+l_m-l_{m-1}-1) + (-1)^m \delta_{mn} P_{\mathbf{l},\mathbf{q}}(x-1).$$
(5.16)

Proof. The identities (5.14)–(5.16) can be proved using the same approach as in the proof of Lemma 5.1. For the first two, we divide through by the last term on the right hand side, and for the third by the second to last. In each of the three cases, the terms on the right hand sides become ratios of linear polynomials, all with the same numerator. Dividing through by this common numerator, the identity to be proved becomes the partial fraction decomposition of the rational function on the left hand side. In all three cases, the denominator of this rational function is a product of distinct linear factors, and thus, as in the proof of Lemma 5.1, the identity is easily checked by suitable specializations of x.

This can be carried out in a straightforward way. The shifts in the arguments in (5.14)–(5.16) are so that the division mentioned above results in great simplification of the involved expressions. The only difference that needs to be pointed out is that we need the following relations, analogous to (5.6) and (5.11), involving the monic polynomials $B_{m,n}$ and $\bar{B}_{m,n}$:

$$\frac{B_{m,n}(x)}{B_{m-1,n}(x)} = \frac{1}{2^{m+n-1}}(x+m+n)(x+m+n+1)(2x+m+n+2)_{m+n-1}$$

$$\cdot \prod_{i=0}^{n-1} \frac{x+m+i}{x+m+i+1/2}$$

$$\frac{\bar{B}_{m,n}(x)}{\bar{B}_{m,n-1}(x)} = \frac{1}{2^{m+n}}(x+m+n)(2x+m+n+1)_{m+n}$$

$$\cdot \prod_{i=0}^{m-1} \frac{x+m+n-i-1}{x+m+n-i-1/2}$$

$$\frac{\bar{B}_{m,n}(x)}{\bar{B}_{m-1,n}(x)} = \frac{1}{2^{m+n}}(2x+m+n+1)_{m+n} \prod_{i=0}^{n-1} \frac{x+m+i+1}{x+m+i+1/2}$$

$$\frac{B_{n,n}(x-1)}{\bar{B}_{n-1,n}(x)} = \frac{(x)_{2n+1}}{x+n}.$$

These are all easily verified directly using the defining formulas for $B_{m,n}$ and $\bar{B}_{m,n}$. \square LEMMA 5.3. We have

$$P_{\mathbf{l},\mathbf{q}}(q_n - l_m - n + m - 1) = \frac{1}{2}P_{\mathbf{l},\mathbf{q}^{(n)}}(q_n - l_m - n + m - 1)$$
$$\bar{P}_{\mathbf{l},\mathbf{q}}(q_n - l_m - n + m) = \frac{1}{2}\bar{P}_{\mathbf{l},\mathbf{q}^{(n)}}(q_n - l_m - n + m),$$

and for $\mathbf{l} \neq \emptyset$ we have

$$P_{\mathbf{l},\mathbf{q}}(0) = P_{\mathbf{l}^{(m)},\mathbf{q}}(l_m - l_{m-1} - 1)$$
$$\bar{P}_{\mathbf{l},\mathbf{q}}(0) = \bar{P}_{\mathbf{l}^{(m)},\mathbf{q}}(l_m - l_{m-1} - 1).$$
31

Proof. For $m \leq n$, from (5.7) and (5.4) one obtains a simple expression for the ratio $P_{\mathbf{l},\mathbf{q}}(x)/P_{\mathbf{l},\mathbf{q}^{(n)}}(x)$. It is readily seen that for $x = q_n - l_m - n + m - 1$ this expression becomes 1/2, thus proving the first equality in the statement of the Lemma in this case. For m > n, one obtains from (5.5) an expression for $P_{\mathbf{l},\mathbf{q}}(x)/(C_nP_{\mathbf{l},\mathbf{q}^{(n)}}(x))$ similar to (5.7). Again, it follows easily that the ratio $P_{\mathbf{l},\mathbf{q}}(x)/P_{\mathbf{l},\mathbf{q}^{(n)}}(x)$ specializes to 1/2 for $x = q_n - l_m - n + m - 1$.

The remaining three equalities are proved similarly, just as the proof of Lemma 5.2 is similar to that of Lemma 5.1. \square

Proof of Proposition 2.1. We proceed by induction on $l_m + n + x$. For $R_{\mathbf{l},\mathbf{q}}(x)$, the minimum possible value of $l_m + n + x$ is -1. In this case \mathbf{l} and \mathbf{q} are necessarily empty, and (2.1) is true by our definitions. For $\bar{R}_{\mathbf{l},\mathbf{q}}(x)$, the minimum value of $l_m + n + x$ is 0. Again, this implies $\mathbf{l} = \mathbf{q} = \emptyset$, and (2.2) follows from our definitions.

Let N > 0 and suppose that (2.1) and (2.2) are true for all \mathbf{l} , \mathbf{q} and x with $l_m + n + x < N$. Consider \mathbf{l} , \mathbf{q} and x so that $l_m + n + x = N$. We claim that (2.2) holds also for these choices of \mathbf{l} , \mathbf{q} and x.

Indeed, assume first that x is not equal to its minimum possible value. Suppose $m \ge n$. By (4.12), $L(\bar{R}_{1,\mathbf{q}}(x))$ can be expressed in terms of tiling generating functions of regions from the \bar{R} - and (in case m=n) R-family. By the induction hypothesis, (2.1) and (2.2) hold for all the regions on the right hand side of (4.12). Then Lemma 5.2(c) implies that (2.2) holds in this case. For m < n, (2.2) follows similarly, from (4.10), the induction hypothesis and Lemma 5.2(b).

Assume now that x is equal to its minimum possible value. Then x equals the value of the argument on the left hand side of either (4.16) or (4.17), and we can express $L(\bar{R}_{1,\mathbf{q}})(x)$ in terms of the tiling generating function of a region from the \bar{R} -family for which the induction hypothesis applies. Therefore, Lemma 5.3 implies that (2.2) holds for $\bar{R}_{1,\mathbf{q}}(x)$ as well.

We now show that (2.1) holds for $l_m + n + x = N$. Assume that x is not equal to its minimum possible value. Suppose $m \leq n$, and apply Lemma 4.2. By the induction hypothesis, (2.1) holds for the regions appearing in the terms of the sum on the right hand side of (4.2). Furthermore, we have seen above that (2.2) holds for $\bar{R}_{l,q}(x)$. Therefore, by Lemma 5.1 we obtain that (2.1) is true for $R_{l,q}(x)$, if $m \leq n$. The case m > n follows analogously, using Lemma 4.3, the induction hypothesis and Lemma 5.2(a).

Finally, if x takes on its minimum possible value, (2.1) follows by (4.14) and (4.15), the induction hypothesis and Lemma 5.3. This completes the proof of Proposition 2.1 by induction. \square

6. The guessing of $L(R_{\mathbf{l},\mathbf{q}}(x))$ and $L(\bar{R}_{\mathbf{l},\mathbf{q}}(x))$

In this section we describe how we arrived at conjecturing that the tiling generating functions for the regions $R_{\mathbf{l},\mathbf{q}}(x)$ and $\bar{R}_{\mathbf{l},\mathbf{q}}(x)$) are given by the polynomials $P_{\mathbf{l},\mathbf{q}}(x)$ and $\bar{P}_{\mathbf{l},\mathbf{q}}(x)$.

We discuss here the case of $\bar{R}_{l,q}(x)$. The region $R_{l,q}(x)$ can be treated similarly.

It is easy to write down explicitly the entries of the matrix in (4.1). This gives an easy way to compute the polynomials $L(\bar{R}_{\mathbf{l},\mathbf{q}}(x))$ by computer, for specific choices of \mathbf{l} and \mathbf{q} . At once, one is striked by the fact that all these polynomials seem to factor in the form

$$L(\bar{R}_{\mathbf{l},\mathbf{q}}(x)) = \bar{c}_{\mathbf{l},\mathbf{q}}F_{\mathbf{l},\mathbf{q}}(x), \tag{6.1}$$

where $\bar{c}_{l,\mathbf{q}}$ is a constant and $F_{l,\mathbf{q}}(x)$ is the product of linear factors of the form (x+t), where t is either an integer or a half-integer.

Moreover, it is easy to conjecture the behaviour of $F_{\mathbf{l},\mathbf{q}}(x)$ under incrementing a single element of \mathbf{l} or \mathbf{q} . Specifically, after some experimenting one soon comes up with the guess that

$$\frac{F_{\mathbf{l}^{|k|},\mathbf{q}}(x)}{F_{\mathbf{l},\mathbf{q}}(x)} = (x - l_k + l_m)(x + l_k + l_m - m + n + 1), \quad \text{for } 1 \le k < m$$
 (6.2)

$$\frac{F_{\mathbf{l}|m>,\mathbf{q}}(x-1)}{F_{\mathbf{l},\mathbf{q}}(x)} = x(x+2l_m - m + n + 1)$$
(6.3)

$$\frac{F_{\mathbf{l},\mathbf{q}^{|k|}}(x)}{F_{\mathbf{l},\mathbf{q}}(x)} = (x + q_k + l_m + 1)(x - q_k + l_m - m + n), \quad \text{for } 1 \le k \le n,$$
 (6.4)

where $\mathbf{l}^{|k>}$ is the list obtained from \mathbf{l} by increasing its k-th element by 1 (so $\mathbf{l}^{|k>}$ is defined only if $l_{k+1} - l_k \geq 2$). These formulas provide us with an explicit guess for $F_{\mathbf{l},\mathbf{q}}$, in terms of $F_{[m],[n]}(x)$, where [m] is the list consisting of $1,\ldots,m$. Furthermore, some experimentation easily leads one to conjecture that $F_{[m],[n]}(x) = \bar{B}_{m,n}(x)$ (where $\bar{B}_{m,n}(x)$ is given by (1.2)).

It is considerably more difficult to guess a formula for the constants $\bar{c}_{l,\mathbf{q}}$ just based on working out examples (this is not surprising, as factorization of integers gives significantly less information than factorization of polynomials). However, it turns out that we do not need to guess the value of these constants: substituting the conjectured expression for $F_{l,\mathbf{q}}$ in (6.1) and using then Lemma 4.7, we obtain (conjectured) recurrences satisfied by the $\bar{c}_{l,\mathbf{q}}$'s.

More precisely, suppose $l_m - m \ge q_n - n$. We may then use (4.16) to relate $\bar{c}_{\mathbf{l},\mathbf{q}}$ to $\bar{c}_{\mathbf{l}^{(m)},\mathbf{q}}$. Carrying this out one arrives at

$$\frac{\bar{c}_{\mathbf{l},\mathbf{q}}}{\bar{c}_{\mathbf{l}^{(m)},\mathbf{q}}} = 2^{m-n-1} \frac{1}{(2l_m - 1)!} \frac{\prod_{i=1}^{m-1} (l_m - l_i)}{\prod_{i=1}^{n} (l_m + q_i)}.$$
 (6.5)

On the other hand, if $l_m - m \leq q_n - n$, we deduce similarly from (4.17) that

$$\frac{\bar{c}_{\mathbf{l},\mathbf{q}}}{\bar{c}_{\mathbf{l},\mathbf{q}^{(n)}}} = 2^{n-m-1} \frac{1}{(2q_n)!} \frac{\prod_{i=1}^{n-1} (q_n - q_i)}{\prod_{i=1}^{m} (q_n + l_i)}.$$
 (6.6)

We can then repeat this procedure for \mathbf{l} and \mathbf{q} replaced by $\mathbf{l}^{(m)}$ and \mathbf{q} or \mathbf{l} and $\mathbf{q}^{(n)}$, depending on which of (4.16) and (4.17) applies. At each iteration we have to look at the initial segments of the lists \mathbf{l} and \mathbf{q} at which we arrived, and compare the difference between their largest entry and their number of entries, before deciding which of (6.5) or (6.6) to apply. However, it is not hard to see that no matter in which order we apply these recurrences, they lead to an expression of the form

$$\bar{c}_{\mathbf{l},\mathbf{q}} = 2^{e(\mathbf{l},\mathbf{q})} \prod_{i=1}^{m} \frac{1}{(2l_i - 1)!} \prod_{i=1}^{n} \frac{1}{(2q_i)!} \frac{\prod_{1 \le i < j \le m} (l_j - l_i) \prod_{1 \le i < j \le n} (q_j - q_i)}{\prod_{i=1}^{m} \prod_{j=1}^{n} (l_i + q_j)},$$

where $e(\mathbf{l}, \mathbf{q})$ is some integer depending on \mathbf{l} and \mathbf{q} . Then after some experimenting one is readily lead to guess that $e(\mathbf{l}, \mathbf{q}) = \binom{n-m}{2} - m$, and we obtain (1.4). It is remarkable how the "weak" conjectures (6.1) and (6.2)–(6.4) lead us, by the "forcing" argument in Lemma 4.7, to the precise (conjectured) formula for $\bar{c}_{\mathbf{l},\mathbf{q}}$.

A similar analysis can be done for $L(R_{\mathbf{l},\mathbf{q}}(x))$, and one arrives at formulas (1.5), (1.1) and (1.3).

Acknowledgments. I wish to thank David Robbins, Dennis Stanton, Enrico Bombieri and Thomas Spencer for useful discussions and for their interest in this work. David Wilson's program VAXMAX for counting perfect matchings was very useful in finding the families of regions $R_{\mathbf{l},\mathbf{q}}(x)$ and $\bar{R}_{\mathbf{l},\mathbf{q}}(x)$.

References

- [1] M. Ciucu, Enumeration of perfect matchings in graphs with reflective symmetry, J. Combin. Theory Ser. A 77 (1997), 67–97.
- [2] M. Ciucu, Enumeration of lozenge tilings of punctured hexagons, J. Combin. Theory Ser. A, to appear (http://www.math.ias.edu/~ciucu/oddhon.ps.gz).
- [3] G. David and C. Tomei, The problem of the calissons, Amer. Math. Monthly 96 (1989), 429–431.
- [4] S. Elnitsky, Rhombic tilings of polygons and classes of reduced words in Coxeter groups. J. Combin. Theory Ser. A 77 (1997), 193–221.
- [5] I. M. Gessel and X. Viennot, Binomial determinants, paths, and hook length formulae, Adv. in Math. 58 (1985), 300–321.
- [6] C. Krattenthaler, Generating functions for plane partitions of a given shape, *Manuscripta Math.* **69** (1990), 173–201.
- [7] G. Kuperberg, Symmetries of plane partitions and the permanent-determinant method, J. Combin. Theory Ser. A 68 (1994), 115–151.
- [8] P. A. MacMahon, Memoir on the theory of the partition of numbers—Part V. Partitions in two-dimensional space, *Phil. Trans. R. S.*, 1911, A.
- [9] P. A. MacMahon, "Combinatory Analysis," vols. 1-2, Cambridge, 1916, reprinted by Chelsea, New York, 1960.
- [10] J. Propp, Twenty open problems on enumeration of matchings, electronic manuscript, December 1996 (http://www-math.mit.edu/~propp/open.ps.gz).
- [11] R. P. Stanley, Ordered structures and partitions, Memoirs of the Amer. Math. Soc., no. 119 (1972).

[12] J. R. Stembridge, Nonintersecting paths, Pfaffians and plane partitions, Adv. in Math. 83 (1990), 96–131.