Algorithmic and Complexity Results for Decompositions of Biological Networks into Monotone Subsystems

Bhaskar DasGupta^{*}

German Andres Enciso^{†‡}

Eduardo Sontag^{†§}

Yi Zhang^{*}

Abstract

A useful approach to the mathematical analysis of large-scale biological networks is based upon their decompositions into monotone dynamical systems. This paper deals with two computational problems associated to finding decompositions which are optimal in an appropriate sense. In graph-theoretic language, the problems can be recast in terms of maximal sign-consistent subgraphs. The theoretical results include polynomial-time approximation algorithms as well as constant-ratio inapproximability results. One of the algorithms, which has a worst-case guarantee of 87.9% from optimality, is based on the semidefinite programming relaxation approach of Goemans-Williamson [20]. The algorithm was implemented and tested on a Drosophila segmentation network and an Epidermal Growth Factor Receptor pathway model, and it was found to perform close to optimally.

^{*}Department of Computer Science, University of Illinois at Chicago, Chicago, IL 60607. Partly supported by NSF grants CCR-0296041, CCR-0206795, CCR-0208749 and IIS-0346973. Email: {dasgupta,yzhang3}@cs.uic.edu.

[†]Department of Mathematics, Rutgers University, New Brunswick, NJ 08903. Email: german.enciso@gmail.com, sontag@math.rutgers.edu.

[‡]Partly supported by NSF grant CCR-0206789 and Dimacs.

[§]Partly supported by NSF grants EIA 0205116 and DMS-0504557.

1 Introduction

In living cells, networks of proteins, RNA, DNA, metabolites, and other species process environmental signals, control internal events such as gene expression, and produce appropriate cellular responses. The field of systems (molecular) biology is largely concerned with the study of such networks, viewed as dynamical systems. One approach to their mathematical analysis relies upon viewing them as made up of subsystems whose behavior is simpler and easier to understand. Coupled with appropriate interconnection rules, the hope is that emergent properties of the complete system can be deduced from the understanding of these subsystems. Diagrammatically, we picture this as in Figure 1, which shows a full system as composed of four subsystems.

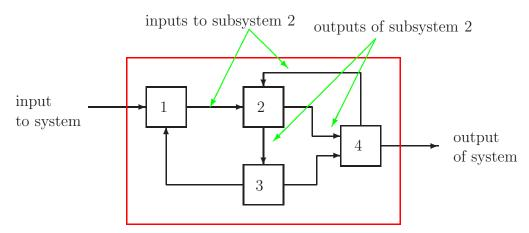


Figure 1: A system composed of four subsystems

A particularly appealing class of candidates for "simpler behaved" subsystems are *monotone* systems, as in [23, 24, 42]. Monotone systems are a class of dynamical systems for which pathological behavior ("chaos") is ruled out. Even though they may have arbitrarily large dimensionality, monotone systems behave in many ways like one-dimensional systems. For instance, in monotone systems, bounded trajectories generically converge to steady states, and there are no stable oscillatory behaviors. More precisely, see below, one must extend the notion of monotone system so as to incorporate input and output channels, as introduced and initially developed in [5]; inputs and outputs are required so that interconnections like those shown in Figure 1 can be defined.

Monotonicity is closely related, as explained later, to positive and feedback loops in systems.

The topic of analyzing the behaviors of such feedback loops is a long-standing one in biology in the context of regulation, metabolism, and development; a classical reference in that regard is the work [33] of Monod and Jacob in 1961. See also, for example, [3, 6, 11, 28, 32, 39, 40, 44, 47].

An interconnection of monotone subsystems, that is to say, an entire system made up of monotone components, may or may not be monotone: "positive feedback" (in a sense that can be made precise) preserves monotonicity, while "negative feedback" destroys it. Thus, oscillators such as circadian rhythm generators require negative feedback loops in order for periodic orbits to arise, and hence are not themselves monotone systems, although they can be decomposed into monotone subsystems (cf. [7]). A rich theory is beginning to arise, characterizing the behavior of non-monotone interconnections. For example, [5] shows how to preserve convergence to equilibria; see also the follow-up papers [4, 15, 18, 19, 26]. Even for monotone interconnections, the decomposition approach is very useful, as it permits locating and characterizing the stability of steady states based upon input/output behaviors of components, as described in [6]; see also the follow-up papers [3, 17, 27].

Moreover, a key point brought up in [45] is that new techniques for monotone systems in many situations allow one to characterize the behavior of an entire system, based upon the "qualitative" knowledge represented by general network topology and the inhibitory or activating character of interconnections, combined with only a relatively *small amount of quantitative* data. The latter data may consist of steady-state responses of components (dose-response curves and so forth), and there is no need to know the precise form of dynamics or parameters such as kinetic constants in order to obtain global stability conclusions.

In Section 2 of this paper, we briefly discuss monotonicity of systems described by ordinary differential equations (the study of monotonicity can be extended to partial differential equations, delay-differential equations, and even more arbitrary dynamical systems, see e.g. [18] in the context of monotone systems with inputs and outputs). We explain there how the study of monotone systems, and more generally of decompositions into monotone systems, relates to a *sign-consistency* property for the graph which describes how each state variable influences each other variable in a given system.

Generally, a graph, whose edges are labeled by "+" or "-" signs (sometimes one writes +1, -1 instead of +, -, or uses respectively activating " \rightarrow " or inhibiting " \dashv " arrows as shown in Figure 2), is

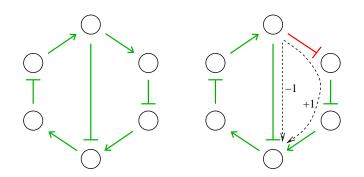


Figure 2: A consistent and an inconsistent graph

said to be *sign-consistent* if all paths between any two nodes have the same net sign, or equivalently, all closed loops have positive parity, i.e. an even number, possibly zero, of negative edges. (For technical reasons, one ignores the direction of arrows, looking only at undirected graphs; see more details in Section 2.) Thus, the first graph in Figure 2 is consistent, but the second one, which differs in just one edge from the first one, is not (two paths with different parity are shown).

When applying decomposition theorems such as those described in [3-6, 15, 17-19, 26, 27, 45], it tends to be the case that the fewer the number of interconnections among components, the easier it is to obtain useful conclusions. One may view a decomposition into interconnections of monotone subsystems as the "pulling out" of "inconsistent" connections among monotone components, the original system being a "negative feedback" loop around an otherwise consistent system, as represented in Figure 3. In this interpretation, the number of interconnections among monotone

┢	consistent	Ь
	"_"	

Figure 3: Pulling-out inconsistent connections

components corresponds to the number of variables being fed-back. In addition, and independently from the theory developed in the above references, one might speculate that nature tends to favor systems that are decomposable into small monotone interconnections, since "negative" feedback loops, although required for homeostasis and for periodic behavior, have potentially destabilizing effects, especially if there are signal propagation delays. Some evidence is provided by work in progress such as [31], where the authors compare certain biological networks and appropriately randomized versions of them and show that the original networks are closer to being consistent, and by [41], where the authors show that, in a Boolean setting, and using a mean-field calculation of sensitivity, networks of Boolean functions behave in a more and more "orderly" fashion the closer that the components are to being monotone.

Thus, we are led to the subject of this paper, namely computing the smallest number of edges that have to be removed so that there remains a consistent graph. For example, for the particular graph shown in Figure 4 the answer is that one edge (the diagonal positive one) suffices, and it is

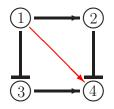


Figure 4: Dropping the diagonal edge gives consistency

worth remarking that no single other edge would suffice.

In this paper, we will study the computational complexity of the question of how many edges must be removed in order to obtain consistency, and we provide a relaxation-based polynomial-time approximation algorithm guaranteed to solve the problem to about 87.9% of the optimum solution, which is based on the semidefinite programming relaxation approach of Goemans-Williamson [20] (A variant of the problem is discussed as well). We also observe that it is not possible to have a polynomial-time algorithm with performance too close to the optimal. While our emphasis is on theory, one of the algorithms was implemented, and we show results of its application to a Drosophila segmentation network and to an Epidermal Growth Factor Receptor pathway model. It turns out that, when applying the algorithm, often the solution is much closer to optimal than the worst-case guarantee of 87.9%, and indeed often gives an optimal solution.

The organization of this paper is as follows.

Section 2 briefly discusses monotonicity. The discussion is self-contained for the purposes of this paper, and references are given to the dynamical systems results that motivate the problem studied here. The connection to consistency is also explained there. Section 3 discusses the associated

graph-theoretic problems and notions of approximability used in the paper, leading to the statement of our main theoretical results in Section 4, which are proved in Section 5. Section 6 contains the mentioned examples of application of the algorithm. Several technical proofs are separately provided in an Appendix.

2 Monotone Systems and Consistency

We will illustrate the motivation for the problem studied here using systems of ordinary differential equations

$$\dot{x} = F(x) \tag{1}$$

(the dot indicates time derivative, and x = x(t) is a vector), although the discussion applies as well to more general types of dynamical systems such as delay-differential systems or certain systems of reaction-diffusion partial differential equations. In applications to biological networks, the component $x_i(t)$ of the vector x = x(t) indicates the concentration of the *i*th species in the model at time *t*. We will restrict attention to models in which the direct effect that one given variable in the model has over another is either consistently inhibitory or consistently promoting. Thus, if protein A binds to the promoter region of gene B, we assume that it does so either to consistently prevent the transcription of the gene or to consistently facilitate it. (Of course, this condition does not prevent protein A from having an indirect influence, through other molecules, perhaps dimmers of A itself, that can ultimately lead to the opposite effect on gene B.) Mathematically, we require that for every $i, j = 1 \dots n, i \neq j$, the partial derivative $\partial F_i/\partial x_j$ be either ≥ 0 at all states or ≤ 0 at all states.

Given any partial order \leq defined on \mathbb{R}^n , a system (1) is said to be monotone with respect to \leq if $x_0 \leq y_0$ implies $x(t) \leq y(t)$ for every $t \geq 0$. Here x(t), y(t) are the solutions of (1) with initial conditions x_0 , y_0 , respectively. Of course, whether a system is monotone or not depends on the partial order being considered, but we one says simply that a system is monotone if the order is clear from the context. Monotonicity with respect to nontrivial orders rules out chaotic attractors and even stable periodic orbits; see [23, 24, 42], and is, as discussed in the introduction, a useful property for components when analyzing larger systems in terms of subsystems. A useful way to define partial orders in \mathbb{R}^n , and the only one to be further considered in this paper, is as follows. Given a tuple $s = (s_1, \ldots, s_n)$, where $s_i \in \{1, -1\}$ for every *i*, we say that $x \leq_s y$ if $s_i x_i \leq s_i y_i$ for every *i*. For instance, the "cooperative order" is the orthant order \leq_s generated by $s = (1, \ldots, 1)$. This is the order \leq defined by $x \leq y$ if and only if $x_i \leq y_i$ for all $i = 1, \ldots, n$. It is not difficult to verify if a system is cooperative with respect to an orthant order; the following lemma, known as "Kamke's condition," is not hard to prove, see [42] for details (also [5] in the more general context of monotone systems with input and output channels).

Lemma 1 Consider an orthant order \leq_s generated by $s = (s_1, \ldots, s_n)$. A system (1) is monotone with respect to \leq_s if and only if

$$s_i s_j \frac{\partial F_j}{\partial x_i} \ge 0, \ i, j = 1 \dots n, \ i \ne j.$$
 (2)

To provide intuition, let us sketch the sufficiency part of the proof for the special case of the cooperative order. Suppose by contradiction that the system is not monotone, and that therefore there is a pair of initial conditions $x_0 \leq y_0$ whose solutions x(t), y(t) cease to satisfy $x(t) \leq y(t)$ at some point. This implies that at a certain critical moment in time t, there is some coordinate i so that $x_i(t^-) < y_i(t^-)$ but $x_i(t^+) > y_i(t^+)$. (This argument is not entirely accurate, but it gives the flavor of the proof.) Thus $x_i(t) = y_i(t)$ for some i and the derivative with respect to time of x_i is larger than that of y_i at time t, meaning that that $F_i(x) > F_i(y)$, where $x = x_i(t)$ and $y = y_i(t)$. However, this cannot happen if F_i is increasing on all the variables x_j except possibly x_i , so that $x \leq y$, $x_i = y_i$ implies $F_i(x) \leq F_i(y)$. An equivalent way to phrase this condition is by ask that $\partial F_i/\partial x_j \geq 0$ at all states for every $i, j, i \neq j$, which is the Kamke condition for the special case of the cooperative order. The name of the order arises because in a monotone system with respect to that order each species promotes or "cooperates" with each other.

A rephrasing of this characterization of monotonicity with respect to orthant orders can be given by looking at the *signed digraph* associated to (1) and defined as follows. Let $V(G) = \{1, \ldots, n\}$. Given vertices i, j, let $(i, j) \in E(G)$ and $f_E(i, j) = 1$ if both $\partial F_j / \partial x_i \ge 0$ and the strict inequality holds at least at one state. Similarly let $(i, j) \in E(G)$ and $f_E(i, j) = -1$ if both $\partial F_j / \partial x_i \le 0$ and the strict inequality holds at least at one state. Finally, let $(i, j) \notin E(G)$ if $\partial F_j / \partial x_i \equiv 0$. Recall that we are assuming that one of the three cases must hold. Now we can define an orthant cone using any function $f_V : V(G) \to \{-1, 1\}$, by letting $x \leq_{f_V} y$ if and only if $f_V(i)x_i \leq f_V(i)y_i$ for all *i*. Given f_V , we define the consistency function $g : E(G) \to \{$ true, false $\}$ by $g(i, j) = f_V(i)f_V(j)f_E(i, j)$. Then, the following analog of Lemma 1 holds.

Lemma 2 Consider a system (1) and an orthant cone \leq_{f_V} . Then (1) is monotone with respect to \leq_{f_V} if and only if $g(i,j) \equiv 1$ on E(G).

Proof. Let $s_i = f_V(i)$, $i = 1 \dots n$. Note that $s_i s_j \partial f_i / \partial x_j = 0$ if $(i, j) \notin E(G)$. For $(i, j) \in E(G)$, it holds that $s_i s_j \partial f_i / \partial x_j \ge 0$ if and only if $s_i s_j f_E(i, j) = 1$, that is, if and only if g(i, j) = 1. The result follows from Lemma 1.

For the next lemma, let the *parity* of a chain in G be the product of the signs (+1, -1) of its individual edges. We will consider in the next result closed *undirected chains*, that is, sequences $x_{i_1} \dots x_{i_r}$ such that $x_{i_1} = x_{i_r}$, and such that for every $\lambda = 1, \dots, r-1$ either $(x_{1,\lambda}, x_{1,\lambda+1}) \in E(G)$ or $(x_{1,\lambda+1}, x_{1,\lambda}) \in E(G)$.

The following lemma (see [14] as well as [43, page 101]) is analogous to the fact from vector calculus that path integrals of a vector field are independent of the particular path of integration if and only if there exists a potential function. Since the result is key to the formulation of the problem being considered, we provide a simple and self-contained proof in an Appendix.

Lemma 3 Consider a dynamical system (1) with associated directed graph G. Then (1) is monotone with respect to some orthant order if and only if all closed undirected chains of G have parity 1.

2.1 Systems with Inputs and Outputs

As we discussed in the introduction, a useful approach to the analysis of biological networks consists of decomposing a given system into an interconnection of monotone subsystems. The formulation of the notion of interconnection requires subsystems to be endowed with "input and output channels" through which information is to be exchanged. In order to address this we consider *controlled* dynamical systems ([46], which are systems with an additional parameter $u \in \mathbb{R}^m$, and which have the form

$$\dot{x} = g(x, u). \tag{3}$$

The values of u over time are specified by means of a function $t \to u(t) \in \mathbb{R}^m$, $t \ge 0$, called an *input* pr control. Thus each input defines a time-dependent dynamical system in the usual sense. To system (3) there is associated a *feedback function* $h : \mathbb{R}^n \to \mathbb{R}^m$, which is usually used to create the closed loop system $\dot{x} = g(x, h(x))$. Finally, if $\mathbb{R}^n, \mathbb{R}^m$ are ordered by orthant orders \leq_{f_V}, \leq_q respectively, we say that the system is monotone if it satisfies (2) for every u, and also

$$q_k f_V(j) \frac{\partial g_j}{\partial u_k} \ge 0$$
, for every k, j (4)

(see also [5].) As an example, let us consider the following biological model of testosterone dynamics [16,34]:

$$\dot{x}_{1} = \frac{A}{K + x_{3}} - b_{1}x_{1}$$

$$\dot{x}_{2} = c_{1}x_{1} - b_{2}x_{2}$$

$$\dot{x}_{3} = c_{2}x_{2} - b_{3}x_{3}.$$
(5)

Drawing the digraph of this system, it is easy to see that it is not monotone with respect to any orthant order, as follows by application of Lemma 3. On the other hand, replacing x_3 in the first equation by u, we obtain a system that is monotone with respect to the orders $\leq_{(1,1,1)}$, $\leq_{(-1)}$ for state and input respectively. Defining $h(x) = x_3$, the closed loop system of this controlled system is none other than (5). The paper [16] shows how, using this decomposition together with the "small gain theorem" from monotone input/output theory ([5]) leads one to a proof that the system does not have oscillatory behavior, even under arbitrary delays in the feedback loop, contrary to the assertion made in [34].

We can carry out this procedure on an arbitrary system (1) with a directed graph G, as follows: given a set E of edges in G, enumerate the edges in E^C as $(i_1, j_1), \ldots, (i_m, j_m)$. For every $k = 1 \ldots m$, replace all appearances of x_{i_k} in the function F_{j_k} by the variable u_k , to form the function g(x, u). Define $h(x) = (x_{i_1}, \ldots, x_{i_m})$. It is easy to see that this controlled system (3) has closed loop (1).

Note that the controlled system (3) generated by the set E as above has, as associated digraph, the sub-digraph of G generated by E. This is because for every k, one has $\partial g_{j_k}(x, u)/\partial x_{i_k} \equiv 0$, i.e., the edge from i_k to j_k has been "erased". Let the set E be called *consistent* if the undirected subgraph of G generated by E has no closed chains with parity -1. Note that this is equivalent to the existence of f_V such that $g \equiv 1$ on E, by Lemma 4 applied to the open loop system (3). If E is consistent, then the associated system (3) itself can also be shown to be monotone: to verify condition (4), simply define each q_k so that (4) is satisfied for k, j_k . Since $\partial g_{j_k}/\partial u_k = \partial F_{j_k}/\partial x_{i_k} \neq 0$, this choice is in fact unambiguous. Conversely, if (3) is monotone with respect to the orthant orders \leq_{f_V} , \leq_q , then in particular it is monotone for every fixed constant u, so that E is consistent by Lemma 3. We thus have the following result.

Lemma 4 Let E be a set of edges of the digraph G. Then E is consistent if and only if the corresponding controlled system (3) is monotone with respect to some orthant orders.

3 Statement of Problem

A natural problem is therefore the following. Given a dynamical system (1) that admits a digraph G, use the procedure above to decompose it as the closed loop of a monotone controlled system (3), while minimizing the number $||E^C||$ of inputs. Equivalently, find f_V such that $P(E_+) = ||E_+||$ is maximized and $P(E_-) = ||E_-|| = ||E_+^C||$ minimized. This produces the following problem formulation.

Problem 1 (Undirected Labeling Problem(*ULP*)) :

An instance of this problem is (G, h), where G = (V, E) is an undirected graph and $h: E \mapsto \{0, 1\}$. A valid solution is a vertex labeling function $f: V \to \{0, 1\}$. Define an edge $\{u, v\} \in E$ to be consistent iff $h(u, v) \equiv (f(u) + f(v)) \pmod{2}$. The objective is then to find a valid solution maximizing |F| where F is the set of consistent edges.

That *ULP* is a correct formulation for our problem is confirmed by the following easy equivalence.

Proposition 1 Consider an instance (G, h) of ULP with an optimal solution having x consistent edges given by a vertex labeling function f. Let D be a set of edges of smallest cardinality that have to be removed such that for the remaining graph, that is the graph $G' = (V, E \setminus D)$ with the same vertex set V but an edge set $E \setminus D$, there exists a vertex labeling function $f': V \to \{0, 1\}$ that makes every edge consistent. Then, x = |E| - |D|. **Proof.** Since f produces a solution of ULP with x consistent edges, exactly |E| - x edges are inconsistent, thus $|D| \le |E| - x$, that is, $x \le |E| - |D|$. Conversely, since there is a solution with |E| - |D| consistent edges, $x \ge |E| - |D|$.

A special case of ULP, namely when h(e) = 1 for all $e \in E$, is the MAX-CUT problem (defined in Section 3.1). Moreover, ULP can be posed as a special type of "constraint satisfaction problem" as follows. We have |E| linear equations over GF(2), one equation per edge and each equation involving exactly two variables, over |V| Boolean variables. The goal is to assign values to the variables to satisfy the maximum number of equations. For algorithms and lower-bound results for general cases of these types of problems, such as when the equations are over GF(p) for an arbitrary prime p > 2, when there are an arbitrary number of variables per equation or when the goal is to minimize the number of unsatisfied equations, see references such as [2, 9, 12, 22] and the references therein.

Given orthant orders \leq_{f_V} and \leq_q for \mathbb{R}^n and \mathbb{R}^m respectively, we say that a feedback function h is positive if $x \leq_{f_V} y$ implies $h(x) \leq_q h(y)$, and that it is negative if $x \leq_{f_V} y$ implies $h(x) \geq_q h(y)$. It can be shown that the closed loop of a monotone system with a positive feedback function is actually itself monotone, so that no system can be produced in this way that was not monotone already. But if h is a negative feedback function, then several results become available which use the methods of monotone systems for systems that are not monotone, see [5, 16, 18]. For the following result, let (\mathcal{C}, \subseteq) be the class of consistent subsets of E(G), ordered under inclusion.

Proposition 2 Let *E* be a consistent set. Then *E* is maximal in (\mathcal{C}, \subseteq) if and only if *h* is a negative feedback function for every f_V such that $g \equiv 1$ on *E*.

Proof. Suppose that E is maximal, and let f_V be such that $g \equiv 1$ on E. Given any edge $(i_k, j_k) \in E^C$, it holds that $g(i_k, j_k) = -1$. Otherwise one could extend E by adding (i_k, j_k) , thus violating maximality. That is, $f_V(i_k)f_V(j_k)f_E(i_k, j_k) = -1$. By monotonicity, it holds that $q_k f_V(j_k)\partial g_{j_k}/\partial u_k \geq 0$, and since $\partial g_{j_k}/\partial u_k = \partial F_{j_k}/\partial x_{i_k}$, it follows necessarily that

$$q_k f_V(j_k) f_E(i_k, j_k) = 1.$$

Therefore it must hold that $q_k = -f_V(i_k)$ for each k, which implies that h is a negative feedback function.

Conversely, if f_V is such that $g \equiv 1$ on E and h is a negative feedback function, then $q_k = -f_V(i_k)$. By the same argument as above, $q_k f_V(j_k) f_E(i_k, j_k) = 1$ for all k by monotonicity. Therefore $g \equiv -1$ on E^C . Repeating this for all admissible f_V , maximality follows.

There is a second, slightly more sophisticated way of writing a system (1) as the feedback loop of a system (3) using an arbitrary set of edges E. Given any such E, define $S(E^c) =$ $\{i \mid \text{there is some } j \text{ such that } (i, j) \in E^c\}$. Now enumerate $S(E^c)$ as $\{i_1, \ldots, i_m\}$, and for each klabel the set $\{j \mid (i_k, j) \in E^c\}$ as j_{k1}, j_{k2}, \ldots . Then for each k, l, one can replace each appearance of x_{i_k} in $F_{j_{kl}}$ by u_k , to form the function g(x, u). Then one lets $h(x) = (x_{i_1}, \ldots, x_{i_m})$ as above. The closed loop of this system (3) is also (1) as before but with the advantage that there are $|S(E^c)|$ inputs, and of course $|S(E^c)| \leq |E^c|$.

If E is a consistent and maximal set, then one can make (3) into a monotone system as follows. By letting f_V be such that $g \equiv 1$ on E, we define the order \leq_{f_V} on \mathbb{R}^n . For every i_k, j_{kl} such that $(i_k, j_{kl}) \in E^C$, it must hold that $f_V(i_k)f_V(j_{kl})f_E(i_k, j_{kl}) = -1$. Otherwise $E \cup \{(i_k, j_{kl})\}$ would be consistent, thus violating maximality. By choosing $q_k = -f_V(i_k)$, equation (4) is therefore satisfied. See the proof of Proposition 2. Conversely, if the system generated by E using this second algorithm is monotone with respect to orthant orders, and if h is a negative function, then it is easy to verify that E must be both consistent and maximal.

Thus the problem of finding E consistent and such that $P(E_{-}) = ||S(E_{-})|| = ||S(E^{C})||$ is smallest, when restricted to those sets that are maximal and consistent (this does not change the minimum $||S(E^{C})||$), is equivalent to the following problem: decompose (1) into the negative feedback loop of an orthant monotone control system, using the second algorithm above, and using as few inputs as possible. This produces the following problem formulation.

Problem 2 (Directed Labeling Problem(*DLP*)) :

An instance of this problem is (G, h) where G = (V, E) is a directed graph and $h: E \to \{0, 1\}$. A valid solution is a vertex labeling function $f: V \to \{0, 1\}$. Define an edge $(u, v) \in E$ to be consistent iff $h(u, v) \equiv (f(u) + f(v)) \pmod{2}$. The objective is then to find a valid solution minimizing |g(E - F)| where $g(C) = \{u \in V \mid \exists y \in V, (u, y) \in C\}$ for any $C \subseteq E$ and F is the set of consistent edges.

3.1 Summary of Key Concepts and Results in Approximation Algorithms

For any $\gamma \geq 1$ (resp. $\gamma \leq 1$), a γ -approximate solution (or simply an γ -approximation) of a minimization (resp., maximization) problem is a solution with an objective value no larger than γ times (resp., no smaller that γ times) the value of the optimum, and an algorithm achieving such a solution is said to have an approximation ratio of γ .

In [38] Papadimitriou and Yannakakis defined the class of MAX-SNP optimization problems and a special approximation-preserving reduction, the so-called *L-reduction*, that can be used to show MAX-SNP-hardness of an optimization problem. The version of the L-reduction that we provide below is a slightly modified but equivalent version that appeared in [10].

Definition 5 [10, 38] Given two optimization problems Π and Π' , we say that Π L-reduces to Π' if there are three polynomial-time procedures T_1, T_2, T_3 and two constants a and b > 0 such that the following two conditions are satisfied: (1) For any instance I of Π , algorithm T_1 produces an instance I' = f(I) of Π' generated from T_1 such that the optima of I and I', OPT(I) and OPT(I'), respectively, satisfy $OPT(I') \leq a \cdot OPT(I)$. (2) For any solution of I' with cost c', algorithm T_2 produces another solution with a cost c'' no worse than c', and algorithm T_3 produces a solution of I of Π with cost c (possibly from the solution produced by T_2) satisfying $|c - OPT(I)| \leq b \cdot |c'' - OPT(I')|$.

An optimization problem is MAX-SNP-*hard* if any problem in MAX-SNP L-reduces to that problem. The importance of proving MAX-SNP-hardness results comes from a result proved by Arora et al. [8] which shows that, assuming $P \neq NP$, for every MAX-SNP-hard minimization (resp., maximization) problem there exists a constant $\varepsilon > 0$ such that no polynomial time algorithm can achieve an approximation ratio better than $1 + \varepsilon$ (resp., better than $1 - \varepsilon$).

A special case of the ULP problem, namely when h(e) = 1 for all $e \in E$, is the well-known MAX-CUT problem. An instance of this problem is an undirected graph G = (V, E). A valid solution is a set $S \subseteq V$. The objective is to find a valid solution that *maximizes* the number of edges $\{u, v\} \in E$ such that $|\{u, v\} \cap S| = 1$. The MAX-CUT problem is known to be MAX-SNP-hard. For further details on these topics, the reader is referred to the excellent book by Vazirani [49].

3.2 Notations and Terminology

The following notations are used in the rest of the paper. V(G) and E(G) are the vertex set and edge set of graph G, respectively, and \widehat{G} is the underlying undirected graph of a directed graph G obtained by ignoring the directions of the edges. For $S \subseteq V$, G(S) denotes the subgraph of Gvertex-induced by S, and $E_{\text{out}}(S) = \{(u, v) \in E(G) \mid u \in S\}$ is the set of out-bound edges of vertices in S. $OPT_P(I)$ denotes the size of an optimal solution for a problem P with instance I. The length of a circuit c with respect to weight function $w: E \mapsto \mathbb{R}$ is defined as $\sum_{e \in c} w(e)$; if no weight function is specified, then w(e) = 1 for all $e \in E$ is assumed.

4 Theoretical Results

Our theoretical results are summarized as follows.

Theorem 6 (a) For some constant $\varepsilon > 0$, it is not possible to approximate in polynomial time the ULP and the DLP problems to within an approximation ratio of $1 - \varepsilon$ and $1 + \varepsilon$, respectively, unless P=NP.

(b) For ULP, we provide a polynomial time α -approximation algorithm where $\alpha \approx 0.87856$ is the approximation factor for the MAX-CUT problem obtained in [20] via semidefinite programming.

(c) For DLP, if d_{in}^{max} denotes the maximum in-degree of any vertex in the graph, then we give a polynomial-time approximation algorithm with an approximation ratio of at most $d_{in}^{max} \cdot O(\log |V|)$.

Our computational results are illustrated in Section 6 by an implementation of the algorithms applied to a 13-node Drosophila segmentation network, as well as to a 200⁺ node recently published network of the Epidermal Growth Factor Receptor pathway.

Remark 1 It should be noted that the complexity of ULP becomes tractable if the network is biased significantly towards excitatory connections. Obviously, if all the edges of the given graph G = (V, E)are labeled 0, then it is possible to label the vertices such that all the edges are consistent. Moreover, given any graph G, it is easy to check in $O((|V| + |E|)^3)$ time if an optimal solution contains all the edges as consistent by solving a set of linear equations via Gaussian elimination. Now, suppose that at most L of the edges of G are labeled 1. Then, obviously at most L inconsistent edges exist in any optimal solution. Thus a straightforward way to solve the problem is to consider all possible subsets of edges in which at most L edges are dropped and checking, for each such subset, if there is an optimal solution that contains all the edges as consistent. The total time taken is $O(|V|^{2L} \cdot (|V| + |E|)^3)$, which is a polynomial in |V| + |E| if L is a constant.

5 Proof of Theorem 6

This section provides the proof of Theorem 6, broken up into a series of technical parts.

5.1 Proof of Theorem 6(a)

Based on the discussion in Section 3.1, it suffices to show that both these problems are MAX-SNPhard. ULP is MAX-SNP-hard since its special case, the MAX-CUT problem, is MAX-SNP-hard. To prove MAX-SNP-hardness of DLP, we need the definitions of the following two problems.

Problem 3 (Node Deletion Problem with Bipartite Property (NDBP)) :

An instance of this problem is an undirected graph G = (V, E). A valid solution is a vertex set $S \subseteq V$, such that G(V - S) is a bipartite graph. The objective is to find a valid solution minimizing |S|.

Problem 4 (Variance of Node Deletion Problem (VNDP**))** An instance of this problem is (G, h) where G = (V, E) is a directed graph and $h: E \to \{0, 1\}$. A valid solutions is a vertex set $S \subseteq$ V with the following property: if $G_S = (V_S, E_S)$ is the graph with $V_S = V$ and $E_S = E - E_{out}(S)$, then \widehat{G}_S is free of odd length circuit with respect to weight function h. The objective is to find a valid solution minimizing |S|.

First, we note that DLP is *equivalent* to VNDP. If one identifies the solution set S in UNDP with the solution set g(E-F) in DLP, then the set of consistent edges F in DLP corresponds to the

 E_S in UNDP since every edge $(u, v) \in F$ satisfying $h(u, v) \equiv (f(u) + f(v)) \pmod{2}$ is equivalent to stating that \widehat{G}_S is free of odd length circuit with respect to weight function h.

Thus, to prove the MAX-SNP-hardness of DLP it suffices to prove that of VNDP. NDBP is known to be MAX-SNP-hard [29]. We provide a *L*-reduction from NDBP to VNDP. For an instance of VNDP with graph G = (V, E), construct an instance of DLP with instance (G', h) as follows (note that G' is a digraph): $V' = V(G') = V \cup \{A_{u,v}, B_{u,v} \mid \{u, v\} \in E\}, E' = E(G') =$ $\{(u, A_{u,v}), (A_{u,v}, B_{u,v}), (v, B_{u,v}) \mid \{u, v\} \in E\}$, and h(e) = 1 for all $e \in E'$ Now, the following holds:

(1) If S is a solution to NDBP, it is also a solution to the generated instance of UNDP. The reason is as follows. Notice that every odd length (resp., even length) circuit C in G corresponds to an odd length (resp., even length) circuit C' in $\widehat{G'}$ with respect to the weight function h. Since G(V-S) is a bipartite graph, it is free of odd length circuits. So for each odd length cycle C of G, there exists $u \in S$ such that the deletion of all out-bound edges of u in G' breaks its corresponding odd length cycle C'.

(2) If S' is a solution to UNDP, then we can construct a solution S of NDBP in the following manner: for each $x \in S'$:

if $x = A_{u,v}$, add u to T; if $x = B_{u,v}$, add v to T; if x = u or x = v, add x to T.

It is now easy to see that since the graph $\widehat{G_{S'}}$ is free of odd length circuit with respect to h, G(V-S) has no odd length circuit either.

Hence, we have $OPT_{UNDP}(G', h) \leq OPT_{NDBP}(G)$. Moreover, given a solution S' of UNDP, we are able to generate a solution S of NDBP such that

$$||S| - OPT_{NDBP}(G)| \le ||S'| - OPT_{UNDP}(G', h)|.$$

Thus, our reduction satisfies the Definition 5 of a L-reduction with a = b = 1.

5.2 Proof of Theorem 6(b)

Our algorithm for ULP uses the semidefinite programming (SDP) technique used by Goemans and Williamson in [20]; hence we use notations and terminologies similar to that used in the paper (readers not very familiar with this technique are also referred to the excellent explanation of this technique in the book by Vazirani [49]). For each vertex $v \in V$, we have a real vector $x_v \in \mathbb{R}^{|V|}$ with $||x_v||_2 = 1$. Then, we can generate from ULP the following vector program (where \cdot denotes the vector inner product):

Solve the following vector program via SDP methods: $\begin{array}{l} maximize \quad \frac{1}{2} \sum\limits_{h(u,v)=1} \left(1 - x_u \cdot x_v\right) + \frac{1}{2} \sum\limits_{h(u,v)=0} \left(1 + x_u \cdot x_v\right) \\ subject \ to: \ \text{for each} \ v \in V \colon x_v \cdot x_v = 1 \ \text{for each} \ v \in V \colon x_v \in \mathbb{R}^{|V|}. \end{array}$ Select a uniformly random vector r in the |V|-dimensional unit sphere and set $f(v) = \begin{cases} 0 \quad \text{if} \ r \cdot x_v \geq 0 \\ 1 \quad \text{otherwise} \end{cases}$

This proof of the claimed approximation performance of the above vector program is obtained by adapting the proof in Section 26.5 of [49] for the MAX-2SAT problem to deal with fact that, in our problem, $a_{ij} = b_{ij} = \frac{1}{2}$ as opposed to a different set of values in [49]. Since there are some subtleties in adapting that proof for readers unfamiliar with this approach, we provide a sketch of the proof in the appendix. The procedure can be derandomized via methods of conditional probabilities (*e.g.*, see [30]).

5.3 Proof of Theorem 6(c)

For an instance of (G, h) of DLP, construct instance (G' = (V', E'), h') as follows:

$$V' = V \cup \{C_{u,v} \mid (u,v) \in E \& h(u,v) = 0\},$$
$$E' = \{e \mid e \in E \& h(e) = 1\} \cup \{(u,C_{u,v}), (C_{u,v},v) \mid (u,v) \in E \& h(u,v) = 0\},$$

and

$$h'(e) = 1$$
 for all $e \in E'$

Note that every odd (resp., even) length circuit in G with respect to weight function h corresponds to an odd (resp., even) length circuit in G' with respect to weight function h', and vice versa. Let Fis a set of consistent edges in (G, h) with a vertex labeling function f. Now, observe the following:

(1) F' is a set of consistent edges in (G', h') with a vertex labeling function f' with f'(x) = f(x)for $x \in V' \cap V$ and $f'(C_{u,v}) = f(u) = f(v)$ for an edge $(u, v) \in F$ with h(u, v) = 0; thus, an edge (u, v) in F correspond to an edge (u, v) in F' if h(u, v) = 1 and correspond to a pair of edges $(u, C_{u,v}), (C_{u,v}, v)$ in F' if h(u, v) = 0.

(2) If $(u, v) \in E - F$ is an inconsistent edge in (G, h), then the edge $(C_{u,v}, v)$ in G' can always be made consistent by choosing $f'(C_{u,v}) = f(v)$.

Thus, if F'' is the set of consistent edges obtained from F following rules (1) and (2) above, then |g(E'-F'')| = |g(E-F)| and thus $OPT_{DLP}(G',h') = OPT_{DLP}(G,h)$. Consider the NDBP problem on $\widehat{G'}$. Any solution to DLP on (G',h') with vertex labeling function f' and set of consistent edges F' cannot contain an odd cycle of consistent edges and thus provides a solution to NDBP on $\widehat{G'}$ of size |g(E'-F')|. Thus, $OPT_{NDBP}(\widehat{G'}) \leq OPT_{DLP}(G',h') = OPT_{DLP}(G,h)$. $OPT_{NDBP}(\widehat{G'})$ can be approximated in polynomial time to within an approximation ratio of $O(\log |V'|)$ [29], *i.e.*, we can find a solution $S_{NDBP}(\widehat{G'})$ in polynomial time such that $|S_{NDBP}(\widehat{G'})| \leq O(\log |V'|) \cdot OPT_{NDBP}(\widehat{G'}) \leq O(\log |V|) \cdot OPT_{DLP}(G,h)$. Now, $S_{DLP}(G,h) = S_{NDBP}(G') \cup \{u \mid \exists v \in S_{NDBP}(G'), (u,v) \in E\}$, is obviously a solution to DLP on (G,h). Remember that d_{in}^{max} denotes the maximum in-degree of any vertex in G. Thus, $|S_{DLP}(G,h)| \leq d_{in}^{max} \cdot |S_{NDBP}(G')| \leq d_{in}^{max} \cdot O(\log |V|) \cdot OPT_{DLP}(G,h)$.

6 Two Examples of Applications of the ULP Algorithm

We have implemented the SDP-based algorithm for calculating approximate solutions of the undirected labeling problem using Matlab, and we illustrate this algorithm with two applications to biological systems. The first application concerns the relatively small-scale 13-variable digraph of a model of the Drosophila segment polarity network. The second application involves a digraph with 300+ variables associated to the human Epidermal Growth Factor Receptor (EGFR) signaling network. This model was published recently and built using information from 242 published papers.

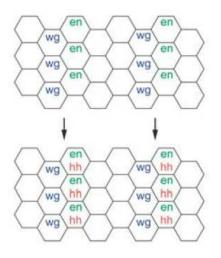


Figure 5: A digram of the Drosophila embryo during early development. A part of the segment polarization process is displayed. Courtesy of N. Ingolia and PLoS [25]

6.1 Drosophila Segment Polarity

An important part of the development of the early Drosophila (fruit fly) embryo is the differentiation of cells into several stripes (or *segments*), each of which eventually gives rise to an identifiable part of the body such as the head, the wings, the abdomen, etc. Each segment then differentiates into a posterior and an anterior part, in which case the segment is said to be *polarized*. (This differentiation process continues up to the point when all identifiable tissues of the fruit fly have developed.) Differentiation at this level starts with differing concentrations of certain key proteins in the cells; these proteins form striped patterns by reacting with each other and by diffusion through the cell membranes.

A model for the network that is responsible for segment polarity [13] is illustrated in Figure 6. As explained above, this model is best studied when multiple cells are present interacting with each other. But it is interesting at the one-cell level in its own right — and difficult enough to study that analytic tools seem mostly unavailable. The arrows with a blunt end are interpreted as having a negative sign in our notation. Furthermore, the concentrations of the membrane-bound and inter-cell traveling compounds PTC, PH, HH and WG(membrane) on all cells have been identified in the one-cell model (so that, say, HH \rightarrow PH is now in the digraph). Finally, PTC acts on the reaction CI \rightarrow CN itself by promoting it without being itself affected, which in our notation means

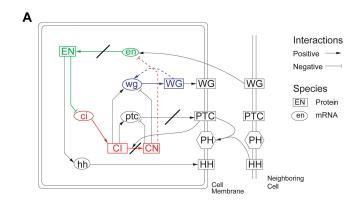


Figure 6: The network associated to the Drosophila segment polarity, as proposed in [13], Courtesy of N. Ingolia and PLoS. The three edges that have been crossed have been chosen in order to let the remaining edges form an orthant monotone system.

 $\mathrm{PTC} \xrightarrow{+} \mathrm{CN} \ and \ \mathrm{PTC} \xrightarrow{-} \mathrm{CI}.$

The Implementation The Matlab implementation of the algorithm on this digraph with 13 nodes and 20 edges produced several partitions with as many as 17 consistent edges. One of these possible partitions simply consists of placing the three nodes ci, CI and CN in one set and all other nodes in the other set, whereby the only inconsistent edges are $CL \xrightarrow{+} wg$, $CL \xrightarrow{+} ptc$, and $PTC \xrightarrow{+} CN$. But note that it is desirable for the resulting open loop system to have as simple remaining loops as possible after eliminating all inconsistent edges. In this case, the remaining directed loops

$$EN \xrightarrow{-} ci \xrightarrow{+} CI \xrightarrow{+} CN \xrightarrow{-} en \xrightarrow{+} EN$$
$$EN \xrightarrow{-} ci \xrightarrow{+} CI \xrightarrow{+} CN \xrightarrow{-} wg \xrightarrow{+} WG \xrightarrow{+} WG (membrane) \xrightarrow{+} en \xrightarrow{+} EN$$

can still cause difficulties.

A second partition which generated 17 consistent edges is that in which EN, hh, CN, and the membrane compounds PTC, PH, HH are on one set, and the remaining compounds on the other. The edges cut are $\text{ptc} \xrightarrow{+} \text{PTC}$, $\text{CI} \xrightarrow{+} \text{CN}$ and $\text{en} \xrightarrow{+} \text{EN}$, each of which eliminates one or several positive loops. By writing the remaining consistent digraph in the form of a cascade, it is easy to see that the only loop whatsoever remaining is wg \leftrightarrow WG; this makes the analysis proposed in [18] easier.

In this relatively low dimensional case we can prove that in fact OPT = 17, as the results below will show.

Lemma 7 Any partition of the nodes in the digraph in Figure 6 generates at most 17 consistent edges.

Proof. From Lemma 3, a simple way to prove this statement is by showing that there are three disjoint cycles with odd weighted length in the network associated to Figure 6 (disjoint in the sense that no edge is part of more than one of the cycles). Such three disjoint cycles exist in this case, and they are CI-CN-wg, CI-ptc-PTC, CN-en-EN-hh-HH-PH-PTC.

Multiple Copies

It was mentioned above that the purpose of this network is to create striped patterns of protein concentrations along multiple cells. In this sense, it is most meaningful to consider a *coupled* collection of networks as it is given originally in Figures 5 and 6. Consider a row of k cells, each of which has independent concentration variables for each of the compounds, and let the cell-to-cell interactions be as in Figure 6 with cyclic boundary conditions (that is, the k-th cell is coupled with the first in the natural way). We show that the results can be extended in a very similar manner as before.

Given a partition f_V of the 1-cell network considered above, let \hat{f}_V be the partition of the k-cell network defined by $\hat{f}_V(\text{en}_i) := f_V(\text{en})$ for every i, etc. Thus \hat{f}_V consists of k copies of the partition f_V in a natural way.

Lemma 8 Let f_V be a partition of the nodes of the 1-cell network with n consistent edges. Then with respect to the partition \hat{f}_V , there are exactly kn consistent edges for the k-cell coupled model.

Proof. Consider the network consisting of k isolated copies of the network, that is, k groups of nodes each of which is connected exactly as in the 1-cell case. Under the partition \hat{f}_V , this network has exactly kn consistent edges. To arrive to the coupled network, it is sufficient to replace all edges of the form (HH_i, PH_i) by (HH_{i+1}, PH_i) and (WG_i, en_i) by (WG_{i+1}, en_i) , $i = 1 \dots k$ (where we

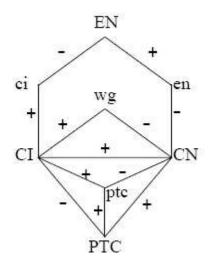


Figure 7: A sub-digraph of the network in Figure 6, using the notation defined in the previous sections. Note that this sub-digraph doesn't include any of the two edges (WGmem,en) and (HH,PH), which connect the networks of different cells in Figure 6; this will be important in the proof of Lemma 9.

identify k + 1 with 1). Since by definition $\hat{f}_V(\text{HH}_{i+1}) = \hat{f}_V(\text{HH}_i)$ and $\hat{f}_V(\text{WG}_{i+1}) = \hat{f}_V(\text{WG}_i)$, the consistency of these edges does not change, and the number of consistent edges therefore remains constant.

In particular, $OPT \ge 17k$ for the coupled system. The following result will establish an upper bound for OPT.

Lemma 9 Any partition of the nodes in the digraph in the k-cell coupled network generates at most 17k consistent edges.

Proof. Consider the signed graph in Figure 7, which is a sub-digraph of the network associated to Figure 6. Since the inter-cell edges (WGmem,en) and (HH,PH) are not in this graph, it follows that there are k identical copies of it in the k-cell model. If it is shown that at least three edges need to be cut in each of these k sub-digraphs, the result follows immediately.

Consider the negative cycle ci-CI-wg-CN-en-EN, which must contain at least one inconsistent edge for any given partition. The remaining edges of the subgraph form a tetrahedron with four negative parity triangles, which cannot all be cut by eliminating any single edge. If follows that no two edges can eliminate all negative parity cycles in this signed graph, and that therefore 20k - 3k = 17k is an upper bound for the number of consistent edges in the k-cell network.

Corollary 10 For the k-cell linearly coupled network described in Figure 6, it holds OPT=17k.

Proof. Follows from the previous two results.

6.2 EGFR Signaling

The protein called *epidermal growth factor* is frequently stored in epithelial tissues such as skin, and it is released when rapid cell division is needed (for instance, it is mechanically triggered after an injury). Its function is to bind to a receptor on the membrane of the cells, aptly called the *epidermal growth factor receptor*. The EGFR, on the inner side of the membrane, has the appearance of a scaffold with dozens of docks to bind with numerous agents, and it starts a reaction of vast proportions at the cell level that ultimately induces cell division.

In their May 2005 paper [37], Oda et al. integrate the information that has become available about this process from multiple sources, and they define a network with 330 known molecules under 211 chemical reactions. The network itself is available from the supplementary material in SBML format (*Systems Biology Markup Language, www.sbml.org*), and will most likely be subject to continuous updates.

The Implementation Each reaction in the network classifies the molecules as reactants, products, and/or modifiers (enzymes). We imported this information into Matlab using the Systems Biology Toolbox, and constructed a digraph G in our notation by letting $\operatorname{sign}(i, j) = 1$ if there exists a reaction in which j is a product and i is either a reactant or a modifier. We let $\operatorname{sign}(i, j) = -1$ if there exists a reaction in which j is a reactant, and i is also either a reactant or a modifier. Similarly $\operatorname{sign}(i, j) = 0$ if the nodes i, j are not simultaneously involved in any given reaction, and $\operatorname{sign}(i, j)$ is undefined (NaN) if the first two conditions above are both satisfied.

An undefined edge can be thought of as an edge that is *both* positive and negative, and it can be dealt with, given an arbitrary partition, by deleting exactly one of the two signed edges so that the remaining edge is consistent. Thus, in practice, one can consider undefined edges as edges with sign 0, and simply add the number of undefined edges to the number of inconsistent edges in the end of each procedure, in order to form the total number of inputs. This is the approach followed here; there are exactly 7 such entries in the digraph G.

The Results After running the algorithm 100 times for this problem, and choosing that partition which produced the highest number of consistent edges, the induced consistent set contained 633 out of 852 edges (ignoring the edges on the diagonal and the 7 undefined edges). See the supplementary material for the relevant Matlab functions that carry out this algorithm. A procedure analogous to that carried out for system (5) allows to decompose the system as the feedback loop of a controlled monotone system using 852 - 633 = 219 inputs. Since the induced consistent set is maximal by definition, Proposition 2 guarantees that the function h is a negative feedback.

Contrary to the previous application, many of the reactions involve several reactants and products in a single reaction. This induces a denser amount of negative and positive edges: even though there are 211 reactions, there are 852 (directed) edges in the 330×330 graph G. It is very likely that this substantially decreases OPT for this system.

The approximation ratio of the SDP algorithm is guaranteed to be at least 0.87 for some r, which gives the estimate $OPT \leq \approx 633/0.87 \approx 728$ (valid to the extent that r has sampled the right areas of the 330-dimensional sphere, but reasonably accurate in practice).

One procedure that can be carried out to lower the number of inputs is a hybrid algorithm involving *out-hubs*, that is, nodes with an abnormally high out-degree. Recall from the description of the *DLP* algorithm that all the out-edges of a node x_i can be potentially cut at the expense of only one input u, by replacing all the appearances of x_i in $f_j(x)$, $j \neq i$, by u. We considered the k nodes with the highest out-degrees, and eliminated all the out-edges associated to these hubs from the reaction digraph to form the graph G_1 . Then we run the *ULP* algorithm on G_1 to find a partition f_V of the nodes and a set of m edges that can be cut to eliminate all remaining negative closed chains. Finally, we put back on the digraph those edges that were taken in the first step, and which are consistent with respect to the partition f_V . The result is a decomposition of the system as the negative feedback loop of a controlled monotone system, using at most k + m edges. An implementation of this algorithm with k = 60 yielded a total maximum number of inputs k + m = 137. This is a significant improvement over the 226 inputs in the original algorithm. Clearly, it would be worthwhile to investigate further the problem of designing efficient algorithms for the *DLP* problem to generate improved hybrid algorithmic approaches. The approximation ratios in Theorem 6(c) are not very satisfactory since d_{in}^{max} and $\log |V|$ could be large factors; hence future research work may be carried out in designing better approximation algorithms.

We conclude with another, more tentative way to drastically reduce the number of inputs necessary to write this system as the negative closed loop of a controlled monotone system. The idea is to make suitable changes of variables in the original system using the mass conservation laws. Such changes of variables are discussed in many places, for example in [50] and [5]. In terms of the associated digraph, the result of the change of variables is often the elimination of one of the closed chains. The simplest target for a suitable change of variables is a set of three nodes that form part of the same chemical reaction, for instance two reactants and one product, or one reactant, one product and one modifier. It is easy to see that such nodes are connected in the associated digraph by an odd length triangle of three edges.

In order to estimate the number of inputs that can potentially be eliminated by suitable changes of variables, we counted pairwise disjoint, odd length triangles in the digraph of the EGFR network. Using a greedy algorithm to find and tag disjoint negative feedback triangles, we found a maximal number of them in the subgraph associated to each of the 211 chemical reactions. Special care was taken so that any two triangles from different reactions were themselves disjoint. After carrying out this procedure we found 196 such triangles in the EGFR network. This is a surprisingly high number, considering that each of these triangles must have been opened in the ULP algorithm implementation above and that therefore each triangle must contain one of the 226 edges cut. To the extent to which most of these triangles can be eliminated by suitable changes of variables, this can yield a much lower number of edges to cut, and it could provide a way to thus stress the underlying structure of the system.

7 Supplementary Material: MATLAB Implementation Files

A set of MATLAB programs have been written to implement the algorithms described in this paper. They can be accessed from the URL http://www.math.rutgers.edu/~sontag/desz_README.html. The appendix contains more details about it.

References

- F. Alizadeh. Interior point methods in semidefinite programming with applications to combinatorial optimization, SIAM Journal on Optimization, 5: 13-51, 1995.
- [2] E. Amaldi and V. Kann. On the approximability of some NP-hard minimization problems for linear systems, ECCC Report TR96-015, 1996
 (available electronically from http://eccc.uni-trier.de/eccc-reports/1996/TR96-015/).
- [3] D. Angeli, J. E. Ferrell Jr. and E. D. Sontag. Detection of multi-stability, bifurcations, and hysteresis in a large class of biological positive-feedback systems, Proc. Nat. Acad. Sci. USA, 101: 1822-1827, 2004.
- [4] D. Angeli, P. De Leenheer and E. D. Sontag. A small-gain theorem for almost global convergence of monotone systems, Systems and Control Letters, 51: 185-202, 2004.
- [5] D. Angeli and E.D. Sontag. Monotone control systems, IEEE Trans. Autom. Control, 48: 1684-1698, 2003.
- [6] D. Angeli and E. D. Sontag. Multistability in monotone I/O systems, Systems and Control Letters, 51: 185-202, 2004.
- [7] D. Angeli and E. D. Sontag. An analysis of a circadian model using the small-gain approach to monotone systems, proceedings of the IEEE Conf. Decision and Control, Paradise Island, Bahamas, Dec. 2004, IEEE Publications, 575-578, 2004.
- [8] S. Arora, C. Lund, R. Motwani, M. Sudan, and M. Szegedy. Proof verification and hardness of approximation problems, Journal of the ACM, 45 (3): 501-555, 1998.

- [9] P. Berman and M. Karpinski. Efficient amplifiers and bounded degree optimization, ECCC Report TR01-053, July 2001 (available electronically from http://eccc.uni-trier.de/eccc-reports/2001/TR01-053/).
- [10] P. Berman, and G. Schnitger. On the complexity of approximating the independent set problem, Information and Computation, 96: 77-94, 1992.
- [11] O. Cinquin and J. Demongeot. Positive and negative feedback: striking a balance between necessary antagonists, J. Theor. Biol., 216: 229-241, 2002,
- [12] N. Creignou, S. Khanna, and M. Sudan. Complexity classifications of Boolean constraint satisfaction problems, SIGACT News, 32 (4), Whole Number 121, Complexity Theory Column 34, 24-33, November 2001.
- [13] G. von Dassaw, E. Meir, E.M. Munro, and G.M. Odell. The segment polarity network is a robust developmental module, Nature 406: 188-192, 2000.
- [14] D. L. DeAngelis, W. M. Post and C. C. Travis. *Positive Feedback in Natural Systems*, Springer-Verlag, New York, 1986.
- [15] G.A. Enciso, H.L. Smith, and E. D. Sontag. Non-monotone systems decomposable into monotone systems with negative feedback, J. of Differential Equations, 2005, to appear.
- [16] G. Enciso and E. Sontag. On the stability of a model of testosterone dynamics, Journal of Mathematical Biology 49: 627-634, 2004.
- [17] G. Enciso and E. D. Sontag. Monotone systems under positive feedback: multistability and a reduction theorem, Systems and Control Letters, 54: 159-168, 2005.
- [18] G. Enciso and E. Sontag. Global attractivity, I/O monotone small-gain theorems, and biological delay systems, Discrete and Continuous Dynamical Systems, to appear.
- [19] T. Gedeon and E. D. Sontag. Oscillation in multi-stable monotone system with slowly varying positive feedback, submitted for publication (abstract in Sixth SIAM Conf. on Control and its Applications, New Orleans, July 2005).

- [20] M. Goemans and D. Williamson. Improved approximation algorithms for maximum cut and satisfiability problems using semidefinite programming, Journal of the ACM, 42 (6): 1115-1145, 1995.
- [21] M. Grötschel, L. Lovász, and A. Schrijver. Geometric Algorithms and Combinatorial Optimization, Springer-Verlag, New York, NY, 1988.
- [22] J. Hastad and S. Venkatesh. On the advantage over a random assignment, proceedings of the 34th annual ACM symposium on Theory of Computing, 43-52, 2002.
- [23] M. Hirsch. Systems of differential equations that are competitive or cooperative II: Convergence almost everywhere, SIAM J. Mathematical Analysis, 16: 423-439, 1985.
- [24] M. Hirsch. Differential equations and convergence almost everywhere in strongly monotone flows, Contemporary Mathematics, 17: 267-285, 1983.
- [25] N. Ingolia. Topology and robustness in the drosophila segment polarity network, Public Library of Science, 2 (6): 0805–0815, 2004.
- [26] P. De Leenheer, D. Angeli and E.D. Sontag. On predator-prey systems and small-gain theorems,
 J. Mathematical Biosciences and Engineering, 2: 25-42, 2005.
- [27] P. De Leenheer and M. Malisoff. Remarks on monotone control systems with multi-valued inputstate characteristics, proceedings of the 44th IEEE Conference on Decision and Control and European Control Conference ECC 05 (Seville, Spain, December 2005), to appear.
- [28] J. Lewis, J.M. Slack and L. Wolpert. Thresholds in development, J. Theor. Biol., 65: 579590, 1977.
- [29] C. Lund and M. Yannakakis. The Approximation of Maximum Subgraph Problems, proceedings of the International Colloquium on Automata, Languages and Programming, Lecture Notes in Computer Science, 700, Springer-Verlag, 1993.
- [30] S. Mahajan and H. Ramesh. Derandomizing semidefinite programming based approximation algorithms, proceedings of the 37th annual IEEE symposium on Foundations of Computer Science, 162-169, 1995.

- [31] A. Maayan, R. Iyengar and E. D. Sontag. A study of almost-sign consistency on biological networks, in preparation.
- [32] H. Meinhardt. Space-dependent cell determination under the control of morphogen gradient, J. Theor. Biol., 74: 307321, 1978.
- [33] J. Monod and F. Jacob. General conclusions: telenomic mechanisms in cellular metabolism, growth, and differentiation, Cold Spring Harbor Symp. Quant. Biol., 26: 389401, 1961.
- [34] J.D. Murray. Mathematical Biology, I: An introduction, New York, Springer, 2002.
- [35] Y. Nesterov and A. Nemirovskii. Self-Concordant Functions and Polynomial Time Methods in Convex Programming, Central Economic and Mathematical Institute, USSR Academy of Science, 1989.
- [36] Y. Nesterov and A. Nemirovskii. Interior Point Polynomial Methods in Convex Programming, Society of Industrial and Applied Mathematics, Philadelphia, PA, 1994.
- [37] K. Oda, Y. Matsuoka, A. Funahashi, H. Kitano. A comprehensive pathway map of epidermal growth factor receptor signaling, Molecular Systems Biology doi:10.1038/msb4100014, 2005.
- [38] C. H. Papadimitriou and M. Yannakakis. Optimization, approximation, and complexity classes, Journal of Computer and System Sciences, 43 (3): 425-440, 1991.
- [39] E. Plathe, T. Mestl and S.W. Omholt. Feedback loops, stability and multistationarity in dynamical systems, J. Biol. Syst., 3: 409413, 1995.
- [40] E. Remy, B. Mosse, C. Chaouiya and D. Thieffry. A description of dynamical graphs associated to elementary regulatory circuits, Bioinformatics, 19 (Suppl. 2): ii172ii178, 2003.
- [41] I. Shmulevich and E.D. Sontag. Order and Distance to Monotonicity in Boolean Networks, in preparation.
- [42] H. L. Smith. Monotone Dynamical Systems, Providence, R.I., AMS 1995.
- [43] H. L. Smith. Systems of ordinary differential equations wich generate an order-preserving flow: A survey of results, SIAM Revews, 30: 87-111, 1988.

- [44] E. H. Snoussi. Necessary conditions for multistationarity and stable periodicity, J. Biol. Syst.,
 6: 39, 1998.
- [45] E. D. Sontag. Some new directions in control theory inspired by systems biology, Systems Biology, 1: 9-18, 2004.
- [46] E. D. Sontag. Mathematical Control Theory: Deterministic Finite Dimensional Systems, Springer, New York, 1990 (Second Edition, 1998).
- [47] R. Thomas. Logical analysis of systems comprising feedback loops, J. Theor. Biol., 73: 631656, 1978.
- [48] P. Vaidya. A new algorithm for minimizing convex functions over convex sets, proceedings of the 30th Annual IEEE Symposium on Foundations of Computer Science, 338-343, 1989.
- [49] V. V. Vazirani. Approximation Algorithms, Springer-Verlag, Berlin, 2001.
- [50] A. I. Volpert, V. A. Volpert, and V. A. Volpert. Traveling Wave Solutions of Parabolic Systems, volume 140 of Translations of Mathematical Monographs, AMS, 2000.

APPENDIX

A More Details on SDP Algorithm

In this appendix, we provide details regarding the proof of the SDP algorithm for Theorem 6(b) described in Section 5.2. The proof method is similar to that used in better-known problems. For simplicity, we do not describe the derandomization methods and provide a proof for the expected approximation ratio only. Define the following notations for convenience:

- The vertex set V of the graph for ULP is simply $\{1, 2, \dots, |V|\};$
- f_{OPT} is an optimal vertex labeling for ULP with F_{OPT} being the set of consistent edges;
- SDP_{OPT} is the maximum value of the objective value of the vector program

maximize
$$\frac{1}{2} \sum_{h(u,v)=1} (1 - x_u \cdot x_v) + \frac{1}{2} \sum_{h(u,v)=0} (1 + x_u \cdot x_v)$$

subject to: for each $v \in V$: $x_v \cdot x_v = 1$
for each $v \in V$: $x_v \in \mathbb{R}^{|V|}$

It is easy to see that $SDP_{OPT} \ge |F_{OPT}|$ as follows. For every $v \in V$ if $f_{OPT}(v) = 0$ then set

$$x_v = (1, \underbrace{0, 0, \dots, 0}_{|V|-1|}),$$

whereas if $f_{\text{OPT}}(v) = 1$ then set

$$x_v = (-1, \underbrace{0, 0, \dots, 0}_{|V|-1|});$$

this provides a solution for the vector program with an objective value of precisely $|F_{\text{OPT}}|$. Thus, it suffices if we prove our claim on the approximation ratio relative to SDP_{OPT}

Next, note that the vector program can indeed be solved by a SDP approach. Let $Y \in \mathbb{R}^{|V| \times |V|}$ be an unknown real matrix with $y_{i,j}$ denoting the $(i, j)^{\text{th}}$ element of Y. It is not difficult to see (via Cholesky decomposition for real symmetric matrices) that the above vector program is equivalent to the following semidefinite programming problem:

$$\begin{aligned} & \text{maximize } \frac{1}{2} \sum_{h(u,v)=1} \left(1 - y_{u,v}\right) + \frac{1}{2} \sum_{h(u,v)=0} \left(1 + y_{u,v}\right) \\ & \text{subject to: for each } v \in V \colon y_{v,v} = 1 \end{aligned}$$

Y is a positive semidefinite matrix

Such a problem can be solved in polynomial time within an additive error of any constant $\varepsilon > 0$ via ellipsoid, interior-point or convex-programming methods [1, 21, 35, 36, 48].

Let $\theta_{u,v}$ denote the angle between the two vectors $x_u, x_v \in \mathbb{R}^{|V|}$ in an optimal solution of the vector program. Then, using standard trigonometric results,

$$SDP_{OPT} = \frac{1}{2} \sum_{h(u,v)=1} (1 - \cos \theta_{u,v}) + \frac{1}{2} \sum_{h(u,v)=0} (1 + \cos \theta_{u,v})$$

Let W be the expected value of the number of consistent edges of ULP after we have performed the randomized rounding step, namely the step:

select a uniformly random vector r in the |V|-dimensional unit sphere;

set
$$f(v) = \begin{cases} 0 & \text{if } r \cdot x_v \ge 0 \\ 1 & \text{otherwise} \end{cases}$$

Then, via linearity of expectation, it follows that

$$E[W] = \sum_{h(u,v)=1} \Pr[f(u) \neq f(v)] + \sum_{h(u,v)=0} \Pr[f(u) = f(v)].$$

Because the vector r was chosen randomly, it is true that

$$\Pr[f(u) \neq f(v)] = \frac{\theta_{u,v}}{\pi} \text{ and } \Pr[f(u) = f(v)] = 1 - \frac{\theta_{u,v}}{\pi}.$$

Thus,

$$E[W] = \sum_{h(u,v)=1} \frac{\theta_{u,v}}{\pi} + \sum_{h(u,v)=0} \left(1 - \frac{\theta_{u,v}}{\pi}\right)$$

$$\geq \Delta \cdot \left[\frac{1}{2} \sum_{h(u,v)=1} \left(1 - \cos \theta_{u,v}\right) + \frac{1}{2} \sum_{h(u,v)=0} \left(1 + \cos \theta_{u,v}\right)\right]$$

$$= \Delta \cdot \text{SDP}_{\text{OPT}}$$

where

$$\Delta = \min\left\{\frac{2}{\pi}\min_{0 \le \theta \le \pi} \frac{\theta}{1 - \cos\theta}, \min_{0 \le \theta \le \pi} \frac{2 - \frac{2\theta}{\pi}}{1 + \cos\theta}\right\}$$

can be shown to satisfy $\Delta > 0.87856$ using elementary calculus.

A.1 Proof of Lemma 3

Proof. Suppose that the system is monotone with respect to \leq_{f_V} , that is,

$$f_V(i)f_V(j)f_E(i,j) = 1$$
 for all $i, j, i \neq j$

(by Lemma 2). Let $V(G) = A \cup B$, where $i \in A$ if $f_V(i) = 1$, and $i \in B$ otherwise. Note that by hypothesis $f_E(i,j) = 1$ if $x_i, x_j \in A$ or if $x_i, x_j \in B$. Also, $f_E(i,j) = -1$ if $x_i \in A$, $x_j \in B$ or vice versa. Noting that every closed chain in G must cross an even number of times between A and B, it follows that every closed chain has parity 1.

Conversely, let all closed chains in G have parity 1. We define a function f_V as follows: consider the partition of V(G) induced by letting $i \sim j$ if there exists an undirected open chain joining i and j. Pick a representative i_k of every equivalence class, and define $f_V(i_k) = 1, k = 1, \ldots, K$. Next, given an arbitrary vertex i and the representative i_k of its connected component, define $f_V(i)$ as the parity (+1 of -1) of any undirected open chain joining i_k with i. To see that this function is well defined, note that any two chains joining i and j can be put together into a closed chain from i_k to itself, which has parity 1 by hypothesis. Thus the parity of both open chains must be the same.

Let now i, j be arbitrary different vertices. If $\partial F_j / \partial x_i \equiv 0$, then (2) is satisfied for i, j; otherwise there is an edge joining i with j. By construction of the "potential" function f_V , it holds that if $f_V(i) = f_V(j)$ then $f_E(i, j) = 1$, i.e., $\partial F_j / \partial x_i \geq 0$, and so (2) holds as well. If $f_V(i) \neq f_V(j)$, then $f_E(i, j) = -1$, i.e. $\partial F_j / \partial x_i \leq 0$. In that case (2) also holds, and the proof is complete.

B Supplementary Material: MATLAB Implementation Files (more details)

A set of MATLAB programs have been written to implement the algorithms described in this paper. They can be accessed from the following URL:

http://www.math.rutgers.edu/~sontag/desz_README.html

The files in this directory are MATLAB functions and scripts in .m format. They can be opened using any text editor, and each contains descriptions regarding its purpose and use. Two useful packages to be used when running these functions are:

- The Systems Biology Toolbox for MATLAB, which allows for networks in SBML format to be imported into the MATLAB environment. This toolbox also allows for processing of the MATLAB structures as well as the creation of SBML format files from MATLAB structures. It can be downloaded at http://sbml.org/.
- 2. The SeDuMi Optimization Toolbox, one of the most popular implementations of the SDP algorithm for MATLAB. It is freely available for download at http://sedumi.mcmaster.ca/.

The most important functions in this directory are listed below:

- (i) ReactionDigraph.m: this function receives a model in SBML format and produces the associated reaction digraph associated to the reaction.
- (ii) RepeatPartition.m: this function produces a partition p which optimizes the number of consistent edges of a given signed digraph G. It implements the SDP-based ULP algorithm.
- (iii) DLPtrim.m: this function implements the hybrid ULP-DLP algorithm mentioned in the end of the discussion of the SGFR network.
- (iv) PlunderNTriangle.m: this function uses a greedy algorithm to eliminate odd parity, pairwise disjoint triangles from a given subgraph of a signed digraph G (to be used in connection to the discussion regarding changes of variables to eliminate inputs in the decomposition).

This figure "odell_network_from_ingolia_cut.jpg" is available in "jpg" format from:

http://arxiv.org/ps/q-bio/0509040v1