# Lagrangian approaches for a class of matching problems

us

## 9th November 2018

# 1 Preliminaries

Matching is important class of combinatorial optimization problems with many real-life applications. Matching problems involve choosing a subset of edges of a graph subject to degree constraints on the vertices. Many alignment problems arising in computational biology are special cases of matching in bipartite graphs. In these problems the vertices of the graph can be nucleotides of a DNA sequence, aminoacids of a protein sequence or secondary structure elements of a protein structure. Unlike classical matching problems, alignment problems have intrinsic order on the graph vertices and this implies extra constraints on the edges. As an example, Fig. 1 shows an alignment of two sequences as a matching in bipartite graph. We can see that the feasible alignments are 1-matchings without crossing edges.

In this paper we deal with the problem of aligning a protein structure template to a query protein sequence of length N, known as protein threading problem. A template is an ordered set of m secondary structure elements (or blocks) of lengths  $l_i$ ,  $i=1,\ldots,m$ . An alignment (or threading) is covering of contiguous sequence areas by the blocks. A threading is called feasible if the blocks preserve their order and do not overlap. A threading is completely determined by the starting positions of all blocks. For the sake of simplicity we will use relative positions. If block i starts at the jth query character, its relative position is  $r_i = j - \sum_{k=1}^{i-1} l_k$ . In this way the possible (relative) positions of each segment are between 1 and  $n = N + 1 - \sum_{i=1}^{m} l_i$  (see Fig. 2(b)). The set of feasible threadings is

$$\mathcal{T} = \{ (r_1, \dots, r_m) \mid 1 \le r_1 \le \dots \le r_m \le n \}.$$

Protein threading problem is a matching problem in a bipartite graph  $(U \cup V, U \times V)$ , where  $U = \{u_1, \ldots, u_m\}$  is the ordered set of blocks and  $V = \{v_1, \ldots, v_n\}$  is the ordered set of relative positions. The threading feasibility conditions can be restated in terms of matching in the following way. A matching  $M \subseteq U \times V$  is feasible if:

- i d(u) = 1,  $u \in U$  (where d(x) is the degree of x). This means that each block is assigned to exactly one position). By the way this implies that the cardinality of each feasible matching is m.
- ii There are no crossing edges, or more precisely, if  $(u_i, v_j) \in M$ ,  $(u_k, v_l) \in M$  and i < k, then  $j \le l$ . This means that the blocks preserve their order and do not overlap. The last inequality is not strict because of using relative positions.

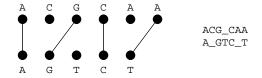
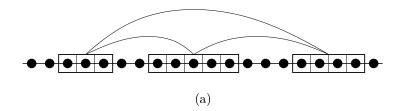


Figure 1: Matching interpretation of sequence alignment problem



abs. position	1	2	3	4	5	6	7	8	9	10	11	12	13	14	15	16	17	18	19	20
rel. position block 1	1	2	3	4	5	6	7	8	9											
rel. position block 2				1	2	3	4	5	6	7	8	9								
rel. position block 3									1	2	3	4	5	6	7	8	9			

V

1 2 3 4 5 6 7 8 9

U

(c)

(b)

Figure 2: (a) Example of alignment of query sequence of length 20 and template containing 3 segments of lengths 3, 5 and 4. (b) Correspondence between absolute and relative block positions. (c) A matching corresponding to the alignment of (a).

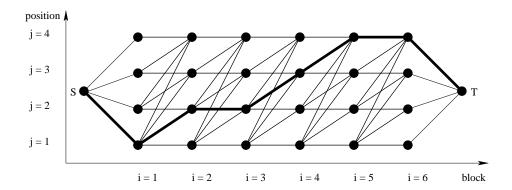


Figure 3: Example of alignment graph. The path in thick lines corresponds to the threading in which the positions of the blocks are 1,2,2,3,4,4.

Note that while (i) is a classical matching constraint, (ii) is specific for the alignment problems and makes them more difficult. Fig. 2(c) shows a matching corresponding to a feasible threading.

An alternative approach is to define the relative positions as  $r_i = j - \sum_{k=1}^{i-1} l_k + i - 1$ . In this case the relative positions of the feasible threadings are related by

$$1 \le r_1 < \dots < r_m \le m + n - 1$$

and the feasible threadings are 1-matchings without crossing edges. A threading is determined by choosing m out of m+n-1 positions and the number of feasible threadings is  $|\mathcal{T}| = {m+n-1 \choose m}$ .

One of the possible ways to deal with alignment problems is to try to adapt the existing matching techniques to the new edge constraints of type (ii). Instead of doing this we propose a new graph model with some nice properties allowing to develop efficient algorithms on the top of it.

We introduce an alignment graph  $G = (U \times V, E)$ . Each vertex of this graph corresponds to an edge of the matching graph. For simplicity we will denote the vertices by  $v_{ij}$ , i = 1, ..., m, j = 1, ..., n and draw them as an  $n \times m$  grid (see Fig. 3). One can connect by edges the pairs of vertices of G which correspond to pairs of noncrossing edges in the matching graph. In this case a feasible threading is an m-clique in G. A similar approach is used in [?]. We introduce only a subset of the above edges, namely the ones that connect vertices from adjacent columns and have the following regular pattern:  $E = \{(v_{ij}, v_{i+1,l}) \mid i = 1, ..., m-1, 1 \le j \le l \le n\}$ . We add two more vertices S and T and edges connecting S to all vertices from the first column and T to all vertices from the last column. Now it is easy to see the one-to-one correspondence between the set of feasible threadings (or matchings) and the set of S-T paths in G. Fig. 3 illustrates this correspondence.

Till now we gave several alternative ways to describe the feasible alignments. Alignment problems in computational biology involve choosing the best of them based on some score function. The simplest score functions associate weights to the edges of the matching graph. For example, this is the case of sequence alignment problems. By introducing alignment graphs similar to the above, classical sequence alignment algorithms, such as Smith-Waterman or Needleman-Wunch, can be viewed as finding shortest S-T paths. When the score functions use structural information, the problems are more difficult and the shortest path model cannot incorporate this information.

The score functions in PTP evaluate the degree of compatibility between the sequence amino acids and their positions in the template blocks. The interactions (or links) between the template blocks are described by the so-called generalized contact map graph, whose vertices are the blocks and whose edges connect pairs of interacting blocks. Let L be the set of these edges:

$$L = \{(i, k) \mid i < k \text{ and blocks } i \text{ and } k \text{ interact}\}$$

Sometimes we need to distinguish the links between adjacent blocks and the other links. Let

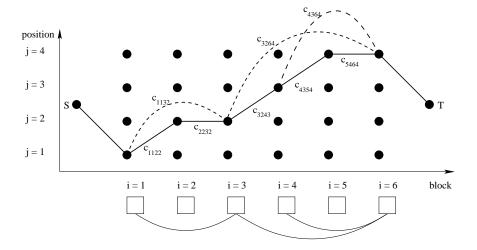


Figure 4: Example of augmented path. The generalized contact map graph is given in the bottom. The x arcs of the S-T path are in solid lines. The activated z-arcs are in dashed lines. The length of the augmented path is equal to the score of the threading (1, 2, 2, 3, 4, 4).

 $R = \{(i,k) \mid (i,k) \in L, \ k-i > 1\}$  be the set of remote (or non-local) links. The links from  $L \setminus R$  are called local links. Without loss of generality we can suppose that all pairs of adjacent blocks interact.

The links between the blocks generate scores which depend on the block positions. In this way a score function of PTP can be presented by the following sets of coefficients

- $c_{ij}$ , i = 1, ..., m, j = 1, ..., n, the score of putting block i on position j
- $d_{ijkl}$ ,  $(i,k) \in L$ ,  $1 \le j \le l \le n$ , the score generated by the interaction between blocks i and k when block i is on position j and block k is on position l.

The coefficients  $c_{ij}$  are some function (usually sum) of the preferences of each query amino acid placed in block i for occupying its assigned position, as well as the scores of pairwise interactions between amino acids belonging to block i. The coefficients  $d_{ijkl}$  include the scores of interactions between pairs of amino acids belonging to blocks i and j. Loops may also have sequence specific scores, included in the coefficients  $d_{i,j,i+1,l}$ .

The score of a threading is the sum of the corresponding score coefficients and PTP is the optimization problem of finding the threading of minimum score. If there are no remote links (if  $R=\emptyset$ ) we can put the score coefficients on the vertices and the edges of the alignment graph and PTP is equivalent to the problem of finding the shortest S-T path. In order to take the remote links into account, we introduce the edges

$$\{(v_{ij}, v_{kl}) \mid (i, k) \in R, \ 1 \le j \le l \le n\}$$

which we will refer as z-edges.

An S-T path is said to activate the z-edges that have both ends on this path. Each S-T path activates exactly |R| z-edges, one for each link in R. The subgraph induced by the edges of an S-T path and the activated z-edges is called augmented path. Thus PTP is equivalent to finding the shortest augmented path in the alignment graph. See Fig. 4

As we will see later, the main advantage of this graph is that some simple alignment problems reduce to finding the shortest S-T path in it with some prices associated to the edges and/or vertices. The last problem can be easily solved by a trivial dynamic programming algorithm of complexity  $O(mn^2)$ . In order to address the general case we need to represent it from graph-theoretical language to an integer programming problem.

# 2 Integer programming formulation

In the PTP network formulation the vertices  $(i,j), j=1,\ldots,n$  will be referred to as ith layer. Each layer corresponds to a structural element, and each vertex in a layer corresponds to a positioning of this element on a query protein. Let  $L\subseteq\{(i,k)\mid 1\le i< k\le m\}$  be the set of inter-layers interactions. The graph with vertices  $\{1,\ldots,m\}$  and edges L is called generalized contact map graph: a link between layers i and k means that the corresponding structural elements are in contact in the 3D structure.

Let  $y_{ij}$  be binary variables associated to the vertices of G.  $y_{ij}$  is one if block i is on position j and zero otherwise. Let  $A_{ik}$  be the  $2n \times \frac{n(n+1)}{2}$  node-arc incidence matrix for the subgraph spanned by the layers i and k,  $(i,k) \in L$ . The submatrix  $A_i^k$ , the first n rows of  $A_{ik}$ , (resp.  $A_k^i$ , the last n rows) corresponds to the layer i (resp. k). To avoid added notation we will use vector notation for the variables  $y_i = (y_{i1}, ..., y_{in}) \in B^n$  where  $B^n$  is the set of n-dimensional binary vectors, with assigned costs  $c_i = (c_{i1}, ..., c_{in}) \in R^n$  and  $z_{ik} = (z_{i1k1}, ..., z_{i1kn}, z_{i2k1}, ..., z_{inkn}) \in B^{\frac{n(n+1)}{2}}$  for  $(i,k) \in L$  with assigned costs  $d_{ik} = (d_{i1k1}, ..., d_{i1kn}, d_{i2k1}, ..., d_{inkn}) \in R^{\frac{n(n+1)}{2}}$ . In the sections below the vector  $d_{ik}$  will be considered as a  $n \times n$  upper triangular matrix, having arbitrarily large coefficients below the diagonal. This slight deviation from the standard definition of an upper triangular matrix is used only for formal definition of some matrix operations.

Now the protein threading problem PTP(L) is defined as:

$$z_{IP}^{L} = v(PTP(L)) = \min\{\sum_{i=1}^{m} c_i y_i + \sum_{(i,k)\in L} d_{ik} z_{ik}\}$$
 (1)

subject to: 
$$y = (y_1, \dots, y_m) \in Y$$
, (2)

$$y_i = A_i^k z_{ik} (i, k) \in L (3)$$

$$y_k = A_k^i z_{ik} (i,k) \in L (4)$$

$$z_{ik} \in B^{\frac{n(n+1)}{2}} \tag{5}$$

where Y is defined by (6)-(8). The shortcut notation v(.) will be used for the optimal objective function value of a subproblem obtained from PTP(L) with some z variables fixed.

# 3 Complexity results

In this section we study the structure of the polytope defined by (2)-(4) and  $z_{ik} \in R_+^{\frac{n(n+1)}{2}}$ , as well the impact of the set L on the complexity of the algorithms for solving the PTP problem. Throughout this section, vertex costs  $c_i$  are assumed to be zero. An edge in the contact graph will be called *local* if it is generated by a neighboring inter-layer interaction (i.e. a link (i, i+1) is presented in the set L). Here below we present four sorts of contact graph that make PTP polynomially solvable.

### 3.1 Contact graph contains only local edges

An important characteristic of the alignment graph in this case is that it has a tight LP description. Let Y be the set defined by the constraints

$$\sum_{i=1}^{n} y_{ij} = 1 i = 1, \dots, m (6)$$

$$\sum_{l=1}^{j} y_{il} - \sum_{l=1}^{j} y_{i+1,l} \ge 0 \qquad i = 1, \dots, m-1, \ j = 1, \dots, n-1$$
 (7)

$$y_{ij} \ge 0$$
  $i = 1, \dots, m, \ j = 1, \dots, n$  (8)

Constraints 6 ensure the feasibility condition (i) and 7 are responsible for (ii). That is why  $Y \cap B^{mn}$  is exactly the set of feasible threadings. The following proposition shows an important and desirable property of the polytope Y.

**Proposition 1** The polytope Y is integral, i.e. it has only integer-valued vertices.

**Proof:** Let A be the matrix of the coefficients in (6), (7) with the columns numbered by the indices of the variables. One can prove that A is totally unimodular (TU) by performing the following sequence of TU preserving transformations.

The final matrix is an unit column that is TU. The assertion follows from A is TU. One could prove the same assertion by showing that an arbitrary feasible solution to (6)-(8) is a convex combination of some integer-valued vertices of Y. The best such vertex (in the sense of an objective function) might be a good approximate solution to a problem whose feasible set is an intersection of Y with additional constraints.

Let y is an arbitrary non-integer solution to (6)-(8). Because of (6), (7) an unit flow  $f = (f_{sj}, f_{(i,k)(i+1,j)})$  i = 1, m-1 j = 1, n in G exist s.t.

$$\sum_{k \le j} f_{(i,k)(i+1,j)} = y_{ij} \ i = 1, m-1 \ f_{sj} = y_{1j} \ j = 1, n$$

By the well known properties of the network flow polytope, the flow f can be expressed as a convex combination of integer-valued unit flows (paths in G). But each such flow corresponds to an integer-valued y, i.e.  $y_{ij} = f_{(i-1,k)(ij)} = 1$ . Thus, the convex combination of the paths that gives f is equivalent to a convex combination of the respective vertices of Y that gives y.

The details for efficiently finding of the set of the vertices participating in the convex combination could be easily stressed by this sketch of the prove.

### 3.2 Contact graph contains no crossing edges

Two links  $(i_1, k_1)$  and  $(i_2, k_2)$  such that  $i_1 < i_2$  are said to be crossing when  $k_1$  is in the open interval  $(i_2, k_2)$ . The case when the contact graph L contains no crossing edges has been mentioned to be polynomially solvable for the first time in [1]. Here we present a different sketch for  $O(n^3)$  complexity of PTP in this case.

If L contains no crossing edges, then PTP(L) can be recursively divided into independent subproblems. Each of them consists in computing all shortest paths between the vertices of two layers i and k, discarding links that are not included in (i,k). Thus the result of this computation is a distance matrix  $D_{ik}$  such that  $D_{ik}(j,l)$  is the optimal length between vertices (i,j) and (k,l). Note that for j > l, as there is no path in the graph,  $D_{ik}(j,l)$  is an arbitrarily large coefficient. Finally, the solution of PTP(L) is the smallest entry of  $D_{1m}$ .

We say that an edge (i, k), i < k is included in the interval [a, b] when  $[i, k] \subseteq [a, b]$ . Let us denote by  $L_{(ik)}$  the set of edges of L included in [i, k]. Then, an algorithm to compute  $D_{ik}$  can be sketched as follows:

<sup>&</sup>lt;sup>1</sup> The 4 indeces i, k, p, j used for arcs labeling follows the convention: tail at vertex (i, k) head at vertex (p, j). Sometimes the brackets will be dropped.

1. if  $L_{(ik)} = \{(i,k)\}$  then the distance matrix is given by

$$D_{ik} = \begin{cases} d_{ik} & \text{if } (i,k) \in L \\ \tilde{0} & \text{otherwise} \end{cases}$$
 (9)

where  $\tilde{0}$  is an upper triangular matrix in the previously defined sense (arbitrary large coefficients below the main diagonal) and having only zeros in its upper part.

2. otherwise as  $L_{(ik)}$  has no crossing edges, there exists some  $s \in [i, k]$  such that any edge of  $L_{(ik)}$  but (i, k) is included either in [i, s] or in [s, k]. Then

$$D_{ik} = \begin{cases} D_{is}.D_{sk} + d_{ik} & \text{if}(i,k) \in L \\ D_{is}.D_{sk} & \text{otherwise} \end{cases}$$
 (10)

where the matrix multiplication is computed by replacing  $(+, \times)$  operations on reals by  $(\min, +)$ .

**Remark 1** If the contact graph has m vertices, and contains no crossing edges, then the problem is decomposed into O(m) subproblems. For each of them, the computation of the corresponding distance matrix is a  $O(n^3)$  procedure (matrix multiplication with  $(\min, +)$  operations). Overall complexity is thus  $O(mn^3)$ . Typically, n is one or two orders of magnitude greater than m, and in practice, this special case is already expensive to solve.

### 3.3 Contact graph is a single star

A set of edges  $L = \{(i_1, k_1), \ldots, (i_r, k_r)\}, k_1 < k_2 < \ldots k_r$  is called a  $star^2$  if it has at least two elements and  $i_t = i_1, t \leq r$ . The arc costs corresponding to the link  $(i, k_s)$  are given by the upper triangular matrix  $d_{ik_s}$ .

The following algebra is used to prove the  $O(n^2)$  complexity of the corresponding PTP.

**Def. 1** Let A, B be two matrices of size  $n \times n$ .  $M = A \otimes B$  is defined by  $M(i, j) = \min_{i \le r \le j} A(i, r) + B(i, j)$ 

In order to compute  $A\otimes B$ , we use the following recursion: let M' be the matrix defined by  $M'(i,j)=\min_{i\leq r\leq j}A(i,r)$ , then

$$M'(i, j) = \min\{M'(i, j - 1), A(i, j)\}, \text{ for all } j > i$$

Finally  $A \otimes B = M' + B$ . From this it is clear that  $\otimes$  multiplication for  $n \times n$  matrices is of complexity  $O(n^2)$ .

**Theorem 1** Let  $L = \{(i, k_1), \ldots, (i, k_r)\}$  be a star. Then  $D_{ik_r} = (\ldots (d_{ik_1} \otimes d_{ik_2}) \otimes \ldots) \otimes d_{ik_r}$ 

**Proof:** The proof follows the basic dynamic programming recursion for this particular case: for the star  $L = \{(i, k_1), \ldots, (i, k_r)\} = L' \bigcup \{(i, k_r)\}$ , we have  $v(L : z_{ijk_rl} = 1) = d_{ijk_rl} + \min_{j \le s \le l} v(L' : z_{ijk_{r-1}s} = 1)$ 

## 3.4 Contact graph is a sequence of independent subproblems

Given a contact graph  $L = \{(i_1, k_1), \dots, (i_r, k_r)\}$ , PTP(L) can be decomposed into two independent subproblems when there exists an integer  $e \in (1, m)$  such that any edge of L is included either in [1, e], either in [e, m]. Let  $I = \{i_1, \dots, i_s\}$  be an ordered set of indices, such that any element of I allows for a decomposition of PTP(L) into two independent subproblems. Suppose additionally that for all  $t \leq s - 1$ , one is able to compute  $D_{i_t i_{t+1}}$ . Then we have the following theorem:

<sup>&</sup>lt;sup>2</sup>This definition corresponds to the case when all edges have their left end tied to a common vertex. Star can be symmetrically defined: i.e. all edges have their right end tied to a common vertex. All proofs require minor modification to fit this case.

**Theorem 2** Let  $p = (p_1, p_2, ..., p_n)$  be obtained by the following matrix-vector multiplication  $p = D_{i_1 i_2} D_{i_2 i_3} ... D_{i_{s-1} i_s} \overline{p}$ , where  $\overline{p} = (0, 0, ..., 0)$  and the scalar product in the matrix-vector multiplication is defined by changing "+" with "min" and "." with "+". Then for all  $i, p_i = v(PTP(L: y_{1i} = 1))$ , and  $v(PTP(L)) = \min\{p_i\}$ .

**Proof:** Each multiplication by  $D_{i_k i_{k+1}}$  in the definition of p is an algebraic restatement of the main step of the algorithm for solving the shortest path problem in a graph without circuits.

**Remark 2** With the notations introduced above, the complexity of PTP(L) for a sequence of such subproblems is  $O(sn^2)$  plus the cost of computing matrices  $D_{i_t i_{t+1}}$ .

From the last two special cases, it can be seen that if the contact graph can be decomposed into independent subsets, and if these subsets are single edges or stars, then there is a  $O(srn^2)$  algorithm, where s is the cardinality of the decomposition, and r the maximal cardinality of each subset, that solves the corresponding PTP.

**Remark 3** As a corollary from proposition 1 we can easily derive than when L is cross free and does not contain stars, the polytope defined by (2)-(4) and  $z_{ik} \in R_{+}^{\frac{n(n+1)}{2}}$  is integer-valued.

# 3.5 About the threading polytope

All of the preceeding polynomiality results were derived without any referring to the LP relaxation of (1)-(5). The reason is that even for a rather simple version of the graph L the polytope  $P_{yz}$  defined by (2)-(5) with (5) changed to :  $0 \le z_{ik} \le 1$  is non-integral. To prove this, let's call the convex hull of the feasible points of (2)-(5), denoted as  $P_{yz}^I$  a threading polytope. We have already seen (indirectly) that if L contains local links only then the threading polytope is  $P_{yz}$ . Recall the one-to-one correspondence between the threadings, defined as points in Y and the paths in graph G. When  $L = \{(i, i+1), i=1, m-1\}$  (this could be always achieved by adding zero costs local z arcs) then (2)-(5) are linear description of a unit flow in G that is an integral polytope. Unfortunately, this happened to be a nesessary condition also.

**Theorem 3** Let  $n \geq 3$  and L contains all local links. Then  $P_{yz}^I = P_{yz}$  if and only if  $R = \emptyset$ 

**Proof:**  $(\Rightarrow)$ 

W.l.o.g. we can take R=(1,3) and m=3, n=3. Then the point  $A=(y_{11}=y_{12}=y_{21}=y_{22}=0.5, y_{32}=0.75, y_{33}=0.25, z_{1121}=z_{2132}=z_{1222}=z_{1232}=0.5, z_{2232}=z_{2233}=z_{1132}=z_{1133}=0.25, ) \in P_{yz}$  and the only eligible (whose convex hull could possibly contains A) integer-valued vertices of  $P_{yz}$  are  $B=(y_{11}=y_{21}=y_{32}=z_{1132}=1)$  and  $C=(y_{12}=y_{22}=y_{32}=z_{1232}=1)$  but A is not in the segment [B,C]. The generalization of this proof for arbitrary  $m,n\geq 3$  and R is almost straighforward.

 $(\Leftarrow)$  follows directly from 1.

This is a kind of negative result seting a limit for relaying on LP to ???

# 4 Lagrangian relaxation

Consider an integer program

$$z_{IP} = \min\{cx : x \in S\}, \text{ where } S = \{x \in Z_+^n : Ax \le b\}$$
 (11)

Relaxation and duality are the two main ways of determining  $z_{IP}$  and upper bounds for  $z_{IP}$ . The linear programming relaxation is obtained by changing the constraint  $x \in \mathbb{Z}_+^n$  in the definition of S by  $x \geq 0$ . The Lagrangian relaxation is very convenient for problems where the constraints can be partitioned into a set of 'simple' ones and a set of 'complicated' ones. Let us assume for example that the complicated constraints are given by  $A^1x \leq b^1$ , where  $A^1$  is  $m \times n$  matrix, while the nice constraints are given by  $A^2x \leq b^2$ . Then for any  $\lambda \in \mathbb{R}_+^n$  the problem

 $z_{LR}(\lambda) = \min_{x \in Q} \{cx + \lambda(b^1 - A^1x)\}$ , where  $Q = \{x \in Z_+^n : A^2x \le b^2\}$  is the Lagrangian relaxation of (11), i.e.  $z_{LR}(\lambda) \le z_{IP}$  for each  $\lambda \ge 0$ . The best bound can be obtained by solving the Lagrangian dual  $z_{LD} = \max_{\lambda \ge 0} z_{LR}(\lambda)$ . It is well known that relations  $z_{IP} \ge z_{LD} \ge z_{LP}$  hold.

An even better relaxation, called *cost-splitting*, can be obtained by applying Lagrangian duality to the reformulation of (11) given by

$$z_{IP} = \min cx^1 \tag{12}$$

subject to: 
$$A^1x^1 \le b^1$$
,  $A^2x^2leqb^2$ , (13)

$$x^1 - x^2 = 0 (14)$$

$$x^1 \in Z_+^n, \quad x^2 \in Z_+^n,$$
 (15)

Taking  $x^1 - x^2 = 0$  as the complicated constraint, we obtain the Lagrangian dual of (12)-(15)

$$z_{IP} = \max_{u} \{ \min_{c} c^{1} x^{1} + \min_{c} c^{2} x^{2} \}$$
 (16)

subject to: 
$$A^1 x^1 \le b^1$$
,  $A^2 x^2 \le b^2$ , (17)

$$x^1 \in Z_+^n, \quad x^2 \in Z_+^n,$$
 (18)

where  $u = c^2, c^1 = c - u$ .

In both relaxations in order to find  $z_{LD}$  or  $z_{csd}$  one has to look for the maximum of a concave piece-wise linear function. This appeals for using the s.c. sub-gradient optimization technique. For the function  $z_{LR}(\lambda)$ , the vector  $s^t = b^1 - A^1 x^t$ , where  $x^t$  is an optimal solution to  $\min_{Q} \{cx + \lambda^t (b^1 - A^1 x)\}$ , is a subgradient at  $\lambda^t$ . The analog of steepest ascent method for maximizing a function is following subgradient algorithm:

- (Initialization): Choose a starting point  $\lambda^0$ ,  $\Theta_0$  and  $\rho$ . Set t=0 and find a subgradient  $s^t$ .
- While  $s^t \neq 0$  and t < iter max number do  $\{\lambda^{t+1} = \lambda^t + \Theta_t s^t; t \leftarrow t+1; \text{ find } s^t\}$

This program stops either when  $s^t = 0$ , (in which case  $\lambda^t$  is an optimal solution) or after a fixed number of iterations. Our scheme for selecting  $\{\Theta_t\}$  is  $\Theta_t = \Theta_0 \rho^t$  where  $0 < \rho < 1$ .

# 5 Lagrangian relaxation

Relying on complexity results from section 3, we show now how to apply Lagrangian relaxationtakin as the complicating constraints Eqs. (3)-(4). The constraint  $y_i = A_i^k z_{ik}$  (res  $y_k = A_k^i z_{ik}$ ) insures that y-variables and z-variables select the same position for block i (resp. block k), and that is what makes PTP a hard problem. For each link in the contact graph, we decide to relax one of the two constraints. This means that for any link (i, k), the position of exactly one of the blocks i and k, as specified by z-variables, can be chosen freely. More formally let  $\{L_{\alpha}, L_{\beta}\}$  be a partition of the contact graph. The relaxation of PTP is obtained by replacing Eqs. (3)-(4) with:

$$y_i = A_i^k z_{ik} (i,k) \in L_\alpha (19)$$

$$y_k = A_k^i z_{ik} (i,k) \in L_\beta (20)$$

and changing the objective function to:

$$z_{LR}(\lambda) = \min_{y,z} \left\{ \sum_{i=1}^{m} c_i y_i + \sum_{(i,k) \in L} d_{ik} z_{ik} + \sum_{(i,k) \in L_{\alpha}} \lambda_{ik} (y_k - A_k^i z_{ik}) + \sum_{(i,k) \in L_{\beta}} \lambda_{ik} (y_i - A_i^k z_{ik}) \right\}$$

By rearranging the terms in 5:

$$z_{LR}(\lambda) = \min_{y,z} \left\{ \sum_{i=1}^{m} c_i(\lambda) y_i + \sum_{(i,k)\in L} d_{ik}(\lambda) z_{ik} \right\}$$

with:

$$c_i(\lambda) = c_i + \sum_{(i,k)\in L_\alpha} \lambda_{ik} + \sum_{(k,i)\in L_\beta} \lambda_{ki}$$
(21)

$$d_{ik}(\lambda) = d_{ik} - \sum_{(i,k)\in L_{\alpha}} \lambda_{ik} A_i^k - \sum_{(i,k)\in L_{\beta}} \lambda_{ik} A_k^i$$
(22)

(23)

To make the relaxation tighter, we include monotonicity constraints on z-variables. Denoting  $u=(1,\ldots,n),$ 

$$uA_i^k z_{ik} \le uA_k^i z_{ik} \tag{24}$$

$$uA_{k_1}^i z_{ik_1} \le uA_{k_2}^i z_{ik_2}$$
  $(i, k_1), (i, k_2) \in L_{\alpha}, \ k1 < k2$  (25)

$$uA_{i_1}^k z_{i_1k} \le uA_{i_2}^k z_{i_2k}$$
  $(i_1, k), (i_2, k) \in L_\beta, \ k1 < k2$  (26)

#### Solving the relaxation 5.1

Let  $y \in Y$  be an optimal path in the alignment graph. Supposing  $y_{ij} = 1$  (block i is at position j) we can derive all  $z_{ik_1}, \ldots, z_{ik_r}$  for  $(i, k_1), \ldots, (i, k_r) \in L_{\alpha}$ , by solving:

$$g_{ij}^{\alpha} = \min_{l_1 < \dots < l_r} d_{ijk_1l_1} + \dots + d_{ijk_rl_r}$$

This can be computed by a basic dynamic programming routine. More precisely the vector  $g_i^{\alpha}$ is obtained by performing the operation  $(\dots(d_{ik_1}\otimes d_{ik_2})\otimes\dots)\otimes d_{ik_r}$  described in paragraph 3.3. Symmetrically,  $z_{k_1i}, \ldots, z_{k_ri}$  for  $(k_1, i), \ldots, (k_r, i) \in L_\beta$ , solving:

$$g_{ij}^{\beta} = \min_{l_1 \le \dots \le l_r} d_{k_1 l_1 ij} + \dots + d_{k_r l_r ij}$$

Then, the optimal relaxed solution can be found by solving the recurrence:

$$f_{(i+1)l} = \min\{f_{il}, f_{(i+1)l}\} + c_{(i+1)l} + g_{(i+1)l}^{\alpha} + g_{(i+1)l}^{\beta}$$

#### 6 Cost splitting

In order to apply the results from the previous section, we need to find a suitable partition of L into  $L^1 \bigcup L^2 ... \bigcup L^t$  where each  $L^s$  induces an easy solvable  $PTP(L^s)$ , and to use the s.c. cost-splitting variant of the Lagrangian duality. Now we can restate (1)- (5) equivalently as:

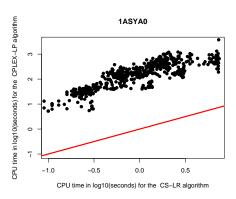
$$v_{ip}^{L} = \min \left\{ \sum_{s=1}^{t} \left( \sum_{i=1}^{m} c_{i}^{s} y_{i}^{s} + \sum_{(i,k) \in L^{s}} d_{ik} z_{ik} \right) \right\}$$
 (27)

subject to: 
$$y_i^1 = y_i^s$$
,  $s = 2, t$  (28)

$$y^{s} = (y_{1}^{s}, ...y_{m}^{s}) \in Y,$$
  $s = 1, ..., t$   $(29)$   
$$y_{i}^{s} = A_{i}z_{ik}, y_{k}^{s} = A_{k}z_{ik}$$
  $s = 1, ..., t$   $(i, k) \in L^{s}$   $(30)$ 

$$y_i^s = A_i z_{ik}, \quad y_k^s = A_k z_{ik} \qquad s = 1, \dots, t \qquad (i, k) \in L^s$$
 (30)

$$z_{ik} \in B^{\frac{n(n+1)}{2}}$$
  $s = 1, \dots, t$   $(i, k) \in L^s$  (31)



Plot of time in seconds with CS-LR algorithm on the x-axis and the LP algorithm from [2] on the y-axis. Both algorithms compute approximated solutions for 962 threading instances associated to the template 1ASYA0 from the FROST database. The linear curve in the plot is the line y=x. What is observed is a significant performance gap between the algorithms. For example in a point (x,y)=(0.5,3) CS-LR is  $10^{2.5}$  times faster than LP relaxation.

Figure 5: Cost-Splitting Lagrangian Relaxation versus LP Relaxation

Taking (28) as the complicating constraints, we obtain the Lagrangian dual of PTP(L):

$$v_{csd} = \max_{\lambda} \min_{y} \sum_{s=1}^{t} (\sum_{i=1}^{m} c_i^s(\lambda) y_i^s + \sum_{(i,k) \in L^s} d_{ik} z_{ik}) = \max_{\lambda} \sum_{s=1}^{t} v_{ip}^{L^s}(\lambda)$$
(32)

subject to (29), (30) and (31).

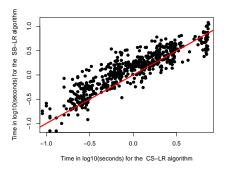
The Lagrangian multipliers  $\lambda^s$  are associated with the equations (28) and  $c_i^1(\lambda) = c_i^1 + \sum_{s=2}^t \lambda^s$ ,  $c_i^s(\lambda) = c_i^s - \lambda^s$ ,  $s = 2, \ldots, t$ . The coefficients  $c_i^s$  are arbitrary (but fixed) decomposition (cost-split) of the coefficients  $c_i$ , i.e. given by  $c_i^s = p_s c_i$  with  $\sum p_s = 1$ . From the Lagrangian duality theory follows  $v_{lp} \leq v_{csd} \leq v_{ip}$ . This means that for each PTP instance s.t.  $v_{lp} = v_{ip}$  holds  $v_{csd} = v_{ip}$ . By applying the subgradient optimization technique ([13]) in order to obtain  $v_{csd}$ , one need to solve t problems  $v_{ip}^{L^s}(\lambda)$  (see the definition of  $v_{ip}^{L^s}$ ) for each  $\lambda$  generated during the subgradient iterations. As usual, the most time consuming step is  $PTP(L^s)$  solving, but we have demonstrated its  $O(n^2)$  complexity in the case when  $L^s$  is a union of independent sheaves and single links. More details concerning the actual implementation are given in Appendix  $\ref{eq:condition}$ ?

# 7 Experimental results

The numerical results presented in this section were obtained on an Intel(R) Xeon(TM) CPU 2.4 GHz, 2 GB RAM, RedHat 9 Linux. The behavior of the algorithm was tested by computing the same distributions as given in [3] (for the purpose of comparison), plus few extra-large instances based on real-life data generated by FROST (Fold Recognition Oriented Search Tool) software [9]. The MIP models were solved using CPLEX 7.1 solver [7].

In our first computational experiment we focus on computing score distributions phase and we study the quality of the approximated solutions given by three PTP algorithms. Five distributions are associated to any 3D template in the FROST database. They are computed by threading the template with sets of non related protein sequences having length respectively equal to: -30%, -15%, 0%, +15%, +30% of the template length. Any of these sets contains approximately 200 sequences.

Hence, computing a score distribution in the FROST database requires solving approximately 1000 sequence-to-template alignments. Only two values will be finally used: these are the score values obtained at the 1st and at the 3rd quartiles of the distribution (denoted respectively by  $q_{25}$  and  $q_{75}$ ). FROST uses the following scheme: the raw score (RS) (i.e. the score obtained when a given query is aligned with the template) is normalized according to the formula  $NS = \frac{q_{75} - RS}{q_{75} - q_{25}}$ . Only the value NS (called normalized score) is used to evaluate the relevance of the computed raw score to the considered distribution.



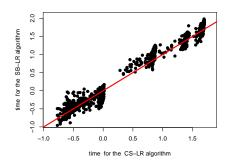


Figure 6: Plot of time in seconds with CS-LR (Cost-Splitting Lagrangian Relaxation) algorithm on the x-axis versus SB-LR (Stefan Balev's Lagrangian Relaxation) algorithm [3] on the y-axis concerning score distributions of two templates. Both the x-axis and y-axis are in logarithmic scales. The linear curve in the plot is the line y=x. Left: The template 1ASYA (the one referenced in [3]) has been threaded with 962 sequences. Right: 1ALO\_0 is one of the templates yielding the biggest problem instances when aligned with the 704 sequences associated to it in the database. We observe that although CS-LR is often faster than SB-LR, in general the performance of both algorithms is very close.

We conducted the following experiment. For the purpose of this section we chose a set of 12 non-trivial templates. 60 distributions are associated to them. We first computed these distributions using an exact algorithm for solving the underlying PTP problem. The same distributions have been afterwords computed using the approximated solutions obtained by any of the three algorithms here considered. By approximated solution we mean respectively the following: i) for a MIP model this is the solution given by the LP relaxation; ii) for SB-LR (Stefan Balev's Lagrangian Relaxation) algorithm this is the solution obtained for 500 iterations (the upper bound used in [3]). Any exit with less than 500 iterations is a sign that the exact value has been found; iii) for the Cost-Splitting Lagrangian Relaxation algorithm (CS-LR) this is the solution obtained either for 300 iterations or when the relative error between upper and lower bound is less than 0.001.

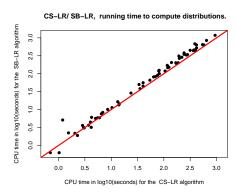
We use the MYZ integer programming model introduced in [2]. It has been proved faster than the MIP model used in the package RAPTOR [17] which was well ranked among all non-meta servers in CAFASP3 (Third Critical Assessment of Fully Automated Structure Prediction) and in CASP6 (Sixth Critical Assessment of Structure Prediction). Because of time limit we present here the results from 10 distributions only<sup>3</sup>. Concerning the 1st quartile the relative error between the exact and approximated solution is  $3 \times 10^{-3}$  in two cases over all 2000 instances and less than  $10^{-6}$  for all other cases. Concerning the 3rd quartile, the relative error is  $10^{-3}$  in two cases and less than  $10^{-6}$  for all other cases.

All 12125 alignments for the set of 60 templates have been computed by the other two algorithms. Concerning the 1st quartile, the exact and approximated solution are equal for all cases for both (SB-LR and CS-LR) algorithms. Concerning the 3rd quartile and in case of SB-LR algorithm the exact solution equals the approximated one in all but two cases in which the relative error is respectively  $10^{-3}$  and  $10^{-5}$ . In the same quartile and in case of CS-LR algorithm the exact solution equals the approximated one in 12119 instances and the relative error is  $7 \times 10^{-4}$  in only 6 cases.

Obviously, this loss of precision (due to computing the distribution by not always taking the optimal solution) is negligible and does not degrade the quality of the prediction. We therefore conclude that the approximated solutions given by any of above mentioned algorithm can be successfully used in the score distributions phase.

Our second numerical experiment concerns running time comparisons for computing approximated solutions by LP, SB-LR and CS-LR algorithms. The obtained results are summarized on figures 5, 6 and 7. Figure 5 clearly shows that CS-LR algorithm significantly outperforms the LP relaxation. Figures 6 and 7 illustrate that CS-LR is mostly faster than SB-LR algorithm. Time

<sup>&</sup>lt;sup>3</sup>More data will be solved and provided for the final version.



Plot of time in seconds with CS-LR algorithm on the x-axis and the SB-LR algorithm on the y-axis. Each point corresponds to the total time needed to compute one distribution determined by approximately 200 alignments of the same size. 61 distributions have been computed which needed solving totally 12125 alignments. Both the x-axis and y-axis are in logarithmic scales. The linear curve in the plot is the line y=x. CS-LR is consistently faster than SB-LR algorithm.

Figure 7: CS-LR versus SB-LR: recapitulation plot concerning 12125 alignments.

sensitivity with respect to the size of the problem is given in Fig. 7.

## 8 Conclusion

The results in this paper confirm once more, that integer programming approach is well suited to solve protein threading problem. Here, we proposed a cost-splitting approach, and derived a new Lagrangian dual formulation for this problem. This approach compares favorably with the Lagrangian relaxation proposed in [3]. It allows to solve huge instances<sup>4</sup>, with solution space of size up to  $O(10^{77})$ , within a few minutes.

The results lead us to think that even better performance could be obtained by relaxing additional constraints, relying on the quality of LP bounds. In this manner, the relaxed problem will be easier to solve. This is the subject of our current work.

## References

- [1] T. Akutsu and S. Miyano. On the approximation of protein threading. *Theoretical Computer Science*, 210:261–275, 1999.
- [2] R. Andonov, S. Balev and N. Yanev, Protein Threading Problem: From Mathematical Models to Parallel Implementations, INFORMS Journal on Computing, 2004, 16(4), pp. 393-405
- [3] Stefan Balev, Solving the Protein Threading Problem by Lagrangian Relaxation, WABI 2004, 4th Workshop on Algorithms in Bioinformatics, Bergen, Norway, September 14 17, 2004
- [4] D. Fischer, http://www.cs.bgu.ac.il/~dfishcer/CAFASP3/, Dec. 2002
- [5] A. Caprara, R. Carr, S. Israil, G. Lancia and B. Walenz, 1001 Optimal PDB Structure Alignments: Integer Programming Methods for Finding the Maximum Contact Map Overlap Journal of Computational Biology, 11(1), 2004, pp. 27-52
- [6] H. J. Greenberg, W. E. Hart, and G. Lancia. Opportunities for combinatorial optimization in computational biology. *INFORMS Journal on Computing*, 16(3), 2004.
- [7] Ilog cplex. http://www.ilog.com/products/cplex
- [8] R. Lathrop, The protein threading problem with sequence amino acid interaction preferences is NP-complete, Protein Eng., 1994; 7: 1059-1068

 $<sup>^4</sup>$ Solution space size of  $O(10^{40})$  corresponds to a MIP model with  $4 \times 10^4$  constraints and  $2 \times 10^6$  variables [20].

- [9] A. Marin, J.Pothier, K. Zimmermann, J-F. Gibrat, FROST: A Filter Based Recognition Method, Proteins, 2002 Dec 1; 49(4): 493-509
- [10] T. Lengauer. Computational biology at the beginning of the post-genomic era. In R. Wilhelm, editor, Informatics: 10 Years Back 10 Years Ahead, volume 2000 of Lecture Notes in Computer Science, pages 341–355. Springer-Verlag, 2001.
- [11] G. Lancia. Integer Programming Models for Computational Biology Problems. J. Comput. Sci. & Technol., Jan. 2004, Vol. 19, No.1, pp.60-77
- [12] R.H. Lathrop and T.F. Smith. Global optimum protein threading with gapped alignment and empirical pair potentials. J. Mol. Biol., 255:641-665, 1996.
- [13] G. L. Nemhauser and L. A. Wolsey. Integer and Combinatorial Optimization. Wiley, 1988.
- [14] V. Poirriez, A. Marin, R. Andonov, J-F. Gibrat. FROST: Revisited and Distributed, HiCOMB 2005, Fourth IEEE International Workshop on High Performance Computational Biology, April 4, 2005, Denver, CO
- [15] R: A language and environment for statistical computing, R Foundation for Statistical Computing, Vienna, Austria, 2004, http://www.R-project.org
- [16] J.C. Setubal, J. Meidanis, Introduction to computational molecular biology, 1997, Chapter 8: 252-259, Brooks/Cole Publishing Company, 511 Forest Lodge Road, Pacific Grove, CA 93950
- [17] J. Xu, M. Li, G. Lin, D. Kim, and Y. Xu. RAPTOR: optimal protein threading by linear programming. *Journal of Bioinformatics and Computational Biology*, 1(1):95–118, 2003.
- [18] Y. Xu and D. Xu. Protein threading using PROSPECT: design and evaluation. *Proteins:* Structure, Function, and Genetics, 40:343–354, 2000.
- [19] N. Yanev and R. Andonov. Solving the protein threading problem in parallel. In *HiCOMB* 2003 Second IEEE International Workshop on High Performance Computational Biology, 2003, Avril, Nice, France
- [20] N. Yanev and R. Andonov, Parallel Divide and Conquer Approach for the Protein Threading Problem, Concurrency and Computation: Practice and Experience, 2004; 16: 961-974



