Superconductivity as a consequence of an ordering of the electron gas zero-point oscillations

B. V. Vasiliev

1 Introduction

Superconductivity was experimentally discovered about 100 years ago. Its theoretical explanation was the object of many studies. But so far the superconductivity is not be totally understandable. The existing theories of superconductivity describe the general properties of superconductors: their behavior in magnetic fields, features of the behavior near the critical temperature, etc. But they are not applicable to the determination of specific properties of individual superconductors.

Therefore it is expedient to consider ways of constructing such a model of superconductivity, which would allow to describe the critical properties of individual superconductors.

2 Should superconductivity be considered as Bose-Einstein condensation?

The phenomenon of the Bose-Einstein condensation has some peculiarities.

This condensate is an ordered state of bosons. Therefore, the evaporation of condensate into the normal state should be classified as the order-disorder transition with its characteristic features.

In addition, the condensate of electrically charged particles can be destroyed at a heating and at the application of a sufficiently strong magnetic field. Therefore, between the critical temperature and the critical magnetic field of the condensate in this case there is a relationship, which must manifests itself in superconductors, if the superconductivity arises from the Bose-Einstein condensation

Let consider these questions more detail.

2.1 The Bose-Einstein distribution

In electron gas, all energy levels up to the Fermi level at T=0 are filled by electrons. In a superconductor, electrons near the Fermi level, are combined in pairs. Let us consider the two-level system in which at T=0 these pairs occupy the energy level, which is lying on Δ_0 below the Fermi-energy. This level with

energy $\mathcal{E}_F - \Delta_0$ is basic for bosons - carriers of superconductivity. It is filled by N_0 particles in a singlet state with zero total momentum and zero spin.

Additionally, there is the level with energy $\mathcal{E}_F + \Delta_0$. It is filled by N_1 bosons in the excited triplet state with spin S = 1.

The population of these levels is determined by the Bose-Einstein distribution:

$$N_j = \frac{1}{e^{(\varepsilon_j - \mu)/kT} - 1}. (1)$$

Where ε_j is energy of jth level, μ is the chemical potential.

This distribution is characterized by the fact that at T=0 when $\varepsilon=0$, all particles fall into the Bose-Einstein condensate at the ground state

$$\lim_{kT \to 0} \frac{1}{e^{(-\mu)/kT} - 1} = N_0. \tag{2}$$

It is satisfied at the condition

$$\mu = -\frac{kT}{N_0},\tag{3}$$

i.e. at

$$\mu \cong 0. \tag{4}$$

The destruction of superconductivity at $T \to T_c$ occurs due to the fact that bosons b_0 break, turning in a pair of fermions (electrons):

$$b_0 \to 2e.$$
 (5)

Thus, the system consisting of a condensate of bosons is not closed. Its density depends on temperature.

2.2 The temperature dependence of the energetic distribution of bosons

Let us assume that at a given temperature $T < T_c$ in accordance with Eq.(1), there are N_0 particles on the basic level in the singlet state and N_1 in the excited state

It is important to note that the level of the Fermi-energy lies exactly between the basic and excited levels of bosons, so there should be a reaction in which these bosons split into electrons:

$$b_0 + b_1 \rightleftharpoons 4e.$$
 (6)

These bosons can not be included in the condensate if they are participating in this reaction, because virtually they are fermions. The Bose-Einstein condensate can be formed only by the particles which make up the difference between the

¹The question of the pairing of electrons in the triplet state with spin 1 has been discussed in the literature repeatedly before. See, eg, [1].

populations of levels N_0-N_1 . In dimensionless form, this difference defines the order parameter:

$$\Psi = \frac{N_0}{N_0 + N_1} - \frac{N_1}{N_0 + N_1}.\tag{7}$$

In the theory of superconductivity, by definition, the order parameter is determined by the value of the energy gap

$$\Psi = \Delta_T / \Delta_0 \tag{8}$$

At taking a counting of energy from the level ε_0 , we obtain

$$\frac{\Delta_T}{\Delta_0} = \frac{N_0 - N_1}{N_0 + N_1} \approx \frac{e^{2\Delta_T/kT} - 1}{e^{2\Delta_T/kT} + 1} = th(2\Delta_T/kT). \tag{9}$$

Passing to dimensionless variables $\delta \equiv \frac{\Delta_T}{\Delta_0}$, $t \equiv \frac{kT}{kT_c}$ $\beta \equiv \frac{\Delta_0}{kT_c}$ we have

$$\delta = \frac{e^{\beta \delta/t} - 1}{e^{\beta \delta/t} + 1} = th(\beta \delta/t). \tag{10}$$

This equation describes the temperature dependence of the energy gap in the spectrum of bose-particles. It coincides in form with other equations describing other physical phenomena, which are also characterized by the existence of the temperature dependence of order parameters [4],[5]. For example, such as the concentration of the superfluid component in liquid helium or the spontaneous magnetization of ferromagnetic materials. This equation is common for all order-disorder transitions (the phase transitions of type-II in the Landau classification).

The solution of this equation, obtained by the iteration method, is shown in Fig.(1).

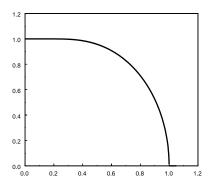


Figure 1: The temperature dependence of the value of gap in the energetic spectrum of bosons calculated on Eq.(10).

This decision is very accurately coincides with the known transcendental equation of the BCS, which was obtained by the integrating of the phonon spectrum, and is in a quite satisfactory agreement with the measurement data.

After numerical integrating we can obtain the averaging value of the gap:

$$\langle \Delta \rangle = \Delta_0 \int_0^1 \delta dt = 0.852 \ \Delta_0 \ . \tag{11}$$

2.3 The relationship between the critical parameters of boson condensate

2.3.1 The condition of the existence of the condensate

At a heating, the electrons obtain the kinetic energy. The increasing of the kinetic energy is accompanied by growth of the energy of the magnetic fields generated by moving electrons.

To find the relation between the parameters characterizing the conditions of the existence of Bose-condensate of electrons, let us consider the auxiliary problem of the relationship of these two energies.

The estimation of the ratio of magnetic and kinetic energies of straight and slowly moving electron

With the using of formulas of [2], let us estimate the ratio of the magnetic and kinetic energy of the electron (the charge of e and the mass m_e) at the

moving rectilinearly with velocity $v \ll c$.

The density of the electromagnetic field momentum is expressed by the equation:

$$\mathbf{g} = \frac{1}{4\pi c} [\mathbf{E}\mathbf{H}] \tag{12}$$

At the moving with velocity \mathbf{v} , the electric charge carrying the electric field with intensity E creates a magnetic field

$$\mathbf{H} = \frac{1}{c} [\mathbf{E} \mathbf{v}] \tag{13}$$

with the density of the electromagnetic field momentum (at $v \ll c$)

$$\mathbf{g} = \frac{1}{4\pi c^2} [\mathbf{E}[\mathbf{v}\mathbf{E}]] = \frac{1}{4\pi c^2} (\mathbf{v}E^2 - \mathbf{E}(\mathbf{v} \cdot \mathbf{E}))$$
(14)

As a result, the momentum of the electromagnetic field of a moving electron

$$\mathbf{G} = \int_{V} \mathbf{g} dV = \frac{1}{4\pi c^{2}} \left(\mathbf{v} \int_{V} E^{2} dV - \int_{V} \mathbf{E} E v \cos\theta dV \right)$$
 (15)

Where the integrals are taken over the entire space, which is occupied by particle fields, and ϑ is the angle between the particle velocity and the radius vector of the observation point. At the calculating the last integral in the condition of the axial symmetry with respect to \mathbf{v} , the contributions from the components of the vector \mathbf{E} , which is perpendicular to the velocity, cancel each other for all pairs of elements of the space, if they located diametrically opposite on the magnetic force line. Therefore according to Eq.(15), the component of the field which is collinear to \mathbf{v}

$$\frac{E \cos \vartheta \cdot \mathbf{v}}{v} \tag{16}$$

can be taken instead of the vector \mathbf{E} . Taking this into account, going over to spherical coordinates and integrating over angles, we obtain

$$\mathbf{G} = \frac{\mathbf{v}}{4\pi c^2} \int_r^\infty E^2 \cdot 4\pi r^2 \, dr \tag{17}$$

If to limit the integration of the field by the Compton electron radius $r_C = \frac{\hbar}{m_e c}$, then $v \ll c$, we obtain:

$$\mathbf{G} = \frac{\mathbf{v}}{4\pi c^2} \int_{r_C}^{\infty} E^2 \cdot 4\pi r^2 \, dr = \frac{\mathbf{v}}{c^2} \frac{e^2}{r_C}.$$
 (18)

In this case at taking into account Eq.(13), the magnetic energy of a slowly moving electron is equal to:

$$\mathcal{E}_H = \frac{vG}{2} = \frac{v^2}{c^2} \frac{e^2}{2r_C} = \alpha \frac{m_e v^2}{2},\tag{19}$$

²Such effects as the pair generation force us to consider the radius of the "quantum electron" as approximately equal to Compton radius [3].

where $\alpha = \frac{e^2}{\hbar c} = \frac{1}{137}$ - the fine structure constant.

The condition of the existence of the condensate

Because we are interested by the description of the behavior of electrons in metals, it is necessary to take into account that in this case, the electron mass may differ from the free electron mass value m_e .

Under critical conditions, electrons have a critical velocity v_c and the critical momentum $p_c = m_e v_c$.

According to quantum mechanics, the momentum of a particle is associated with the phase of the wave function of particle ϑ with the relation:

$$p = \hbar \nabla \vartheta. \tag{20}$$

We will assume that the condition for the condensate existence is the equation of phases of the wave functions at the boundaries of the region in which the particle is localized:

$$\Lambda \nabla \vartheta = 2\pi. \tag{21}$$

Where

$$\Lambda = n^{-1/3},\tag{22}$$

n is the pairs density into the condensate and

$$\Lambda_0 = n_0^{-1/3} \tag{23}$$

is the density at T=0.

Under this assumption the condition of existence of the condensate would be consistent with the equality of the linear size of the volume in which the particle is localized, and its de Broglie wave:

$$p_c \Lambda_0 = 2\pi \hbar. \tag{24}$$

2.3.2 The relationship between the critical parameters of a superconductor

From the last equalities we can receive relation between the boson energy and the localization length of its particles (at T=0):

$$\Delta_0 = 2\alpha \frac{p_c^2}{2m_2} = \frac{\alpha}{2m_2} \left(\frac{2\pi\hbar}{\lambda_0}\right)^2. \tag{25}$$

Where $m_2 = 2m_e$ is the boson mass. Hence the particle density of the boson condensate at T = 0:

$$n_0 = \frac{1}{\Lambda_0^3} = \left(\frac{m_e}{2\pi^2 \alpha \hbar^2} \Delta_0\right)^{3/2}.$$
 (26)

To convert the Bose-condensate in the normal state, we must to put up the half of its particles into the excited state (the gap collapses under this condition).

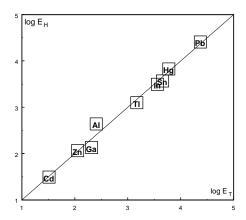


Figure 2: The comparison of the critical energy densities \mathcal{E}_T (Eq.(27)) and \mathcal{E}_H (Eq.(28)) for the type I superconductors.

To do this, taking into account (11), the unit volume of condensate should get the energy:

$$\mathcal{E}_T \approx \frac{1}{2} n_0 \langle \Delta_0 \rangle \approx \frac{0.85}{2} \left(\frac{m_e}{2\pi^2 \alpha \hbar^2} \right)^{3/2} \Delta_0^{5/2}, \tag{27}$$

On the other hand, we can get the normal state of an electrically charged condensate at an applying of a magnetic field with the density of energy:

$$\mathcal{E}_H = \frac{H_c^2}{8\pi}.\tag{28}$$

At the equating \mathcal{E}_T and \mathcal{E}_H , we obtain:

$$\frac{1}{2}n_0\langle\Delta_0\rangle = \frac{H_c^2}{8\pi} \tag{29}$$

and

$$\Delta_0 = \left(\frac{2\alpha\pi^2\hbar^2}{m_e}\right)^{3/5} \left(\frac{H_c^2}{0.85 \ 4\pi}\right)^{2/5}.\tag{30}$$

The comparison of the critical energy densities \mathcal{E}_T and \mathcal{E}_H for type I superconductors are shown in Fig.(2). The obtained agreement between energies \mathcal{E}_T (Eq.(27))and \mathcal{E}_H (Eq.(28)) can be considered as quite satisfactory for type I superconductors [6],[7]. Especially at taking into account that, we used the approximate value of the magnetic energy of the moving electron at the calculations. A similar comparison of data for type-II superconductors gives the results

differ in approximately two times. The correction this calculation, apparently, has not make sense. The purpose of these calculations was to show that the description of superconductivity as the effect of the Bose-Einstein condensation is in accordance with the available experimental data. And this goal can be considered quite reached.

3 The critical temperature of superconductor and its electronic specific heat

3.1 The electron states density and specific heat

Let us consider the process of heating the electron gas in a metal. At a heating, the electrons from levels slightly below the Fermi-energy are raised to higher levels. As a result, the levels closest to the Fermi level, from which at low temperature electrons was forming bosons, become vacant.

At critical temperature T_c , all electrons from the levels of energy bands from $\mathcal{E}_F - \Delta$ to \mathcal{E}_F are moved to higher levels (and the gap collapses). At this temperature superconductivity is destroyed completely.

This band of energy can be filled by N_{Δ} particles:

$$N_{\Delta} = 2 \int_{\mathcal{E}_F - \Delta}^{\mathcal{E}_F} F(\mathcal{E}) D(\mathcal{E}) d\mathcal{E}. \tag{31}$$

Where $F(\mathcal{E}) = \frac{1}{e^{\frac{2}{\tau}} + 1}$ is the Fermi-Dirac function, $D(\mathcal{E})$ is number of states per an unit energy interval, deuce front of the integral arises from the fact that there are two electron at each energy level.

To find the density of states $D(\mathcal{E})$, one needs to find the difference in energy of the system at T=0 and finite temperature:

$$\Delta \mathcal{E} = \int_0^\infty F(\mathcal{E}) \mathcal{E} D(\mathcal{E}) d\mathcal{E} - \int_0^{\mathcal{E}_F} \mathcal{E} D(\mathcal{E}) d\mathcal{E}.$$
 (32)

At calculation of the density of states $D(\mathcal{E})$, we must take into account that two electrons can be placed on each level. Thus, from the expression of the Fermi-energy

$$\mathcal{E}_F = (3\pi^2)^{2/3} \frac{\hbar^2}{2m_e} n_e^{2/3} \tag{33}$$

we obtain

$$D(E_F) = \frac{1}{2} \cdot \frac{dn_e}{d\mathcal{E}_F} = \frac{3n_e}{4\mathcal{E}_F} = \frac{3\gamma}{2k^2\pi^2},$$
 (34)

where

$$\gamma = \frac{\pi^2 k^2 n_e}{4\mathcal{E}_F} = \frac{1}{2} \cdot \left(\frac{\pi}{3}\right)^{3/2} \left(\frac{k}{\hbar}\right)^2 m_e n_e^{1/3}$$
 (35)

is the Sommerfeld constant ³.

At the using of similar arguments, we can calculate the number of electrons, which populate the levels in the range from $\mathcal{E}_F - \Delta$ to \mathcal{E}_F . For an unit volume of material, Eq.(31) can be rewritten as:

$$n_{\Delta} = 2kT \cdot D(\mathcal{E}_F) \int_{-\frac{\Delta_0}{kT_{-}}}^{0} \frac{dx}{(e^x + 1)}.$$
 (36)

At taking into account that for superconductors $\frac{\Delta_0}{kT_c} = 1.76$, as a result of numerical integration we obtain

$$\int_{-\frac{\Delta_0}{kT}}^{0} \frac{dx}{(e^x + 1)} = [x - \ln(e^x + 1)]_{-1.76}^{0} \approx 1.22.$$
 (37)

Thus, the density of electrons, which throw up above the Fermi level in a metal at temperature $T=T_c$ is

$$n_e(T_c) \approx 2.44 \left(\frac{3\gamma}{k^2 \pi^2}\right) k T_c.$$
 (38)

Where the Sommerfeld constant γ is related to the volume unit of the metal.

4 The Sommerfeld constant and critical temperature superconductors

4.1 The type-I superconductors

The performed calculations make it possible to find the direct dependence of the critical temperature superconductor from the electronic specific heat - the experimentally measurable parameter of a solid-state.

The density of superconducting carriers at T = 0 has been calculated earlier (Eq.(26)).

The comparison of the values n_0 and $n_e(T_c)$ is given in the Table(4.1.1) in Fig.(3). (The necessary data for superconductors are taken from the tables [6], [7]).

 $^{^3}$ It should be noted that because on each level can be placed two electrons, the expression for the Sommerfeld constant Eq.(35) contains the additional factor 1/2 in comparison with the usual formula in the literature [5]

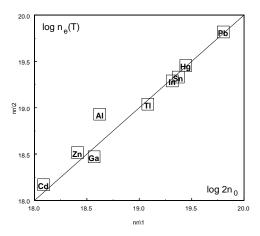


Figure 3: The comparison of the number of superconducting carriers at T=0 with the number of thermally activated electrons at $T=T_c$.

superconductor	n_0	$n_e(T_c)$	$2n_0/n_e(T_c)$
Cd	$6.11 \cdot 10^{17}$	$1.48 \cdot 10^{18}$	0.83
Zn	$1.29 \cdot 10^{18}$	$3.28 \cdot 10^{18}$	0.78
Ga	$1.85 \cdot 10^{18}$	$2.96 \cdot 10^{18}$	1.25
Al	$2.09 \cdot 10^{18}$	$8.53 \cdot 10^{18}$	0.49
Tl	$6.03 \cdot 10^{18}$	$1.09 \cdot 10^{19}$	1.10
In	$1.03 \cdot 10^{19}$	$1.94 \cdot 10^{19}$	1.06
Sn	$1.18 \cdot 10^{19}$	$2.14 \cdot 10^{19}$	1.10
Hg	$1.39 \cdot 10^{19}$	$2.86 \cdot 10^{19}$	0.97
Pb	$3.17 \cdot 10^{19}$	$6.58 \cdot 10^{19}$	0.96

Table (4.1.1). The comparison of the number of superconducting carriers at T = 0 with the number of thermally activated electrons at $T = T_c$.

From the data obtained above, one can see that the condition of destruction of superconductivity after heating for superconductors of type I can really be written as the equation:

$$n_e(T_c) \simeq 2n_0 \tag{39}$$

Eq.(39) gives us the possibility to express the critical temperature of the superconductor through its Sommerfeld constant:

$$\Delta_0 \simeq C\gamma^2,\tag{40}$$

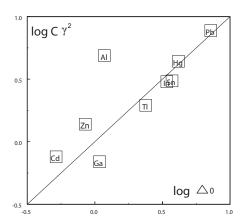


Figure 4: The comparison of the calculated values of critical temperature superconductors with measurement data. On abscissa the measured values of the critical temperature superconductors of type I are shown, on the vertical axis the function $C\gamma^2$ defined by Eq.(40) is shown.

where the constant

$$C \approx 31 \frac{\pi^2}{k} \left[\frac{\alpha \hbar^2}{k m_e} \right]^3 \approx 6.55 \cdot 10^{-22} \frac{K^4 cm^6}{erg}.$$
 (41)

The comparison of the temperature calculated by Eq.(40) (corresponding to complete evaporation of electrons with energies in the range from $\mathcal{E}_F - \Delta_0$ up to \mathcal{E}_F) and the experimentally measured critical temperature superconductors is given in Table (4.1.2) and in Fig.(4).

superconductors	T_c (measur),K	$\gamma, \frac{erg}{cm^3K^2}$	$T_c({ m calc}), K$	$\frac{T_c(calc)}{T_c(meas)}$
			Eq.(40)	
Cd	0.517	532	0.77	1.49
Zn	0.85	718	1.41	1.65
Ga	1.09	508	0.70	0.65
Tl	2.39	855	1.99	0.84
In	3.41	1062	3.08	0.90
Sn	3.72	1070	3.12	0.84
Hg	4.15	1280	4.48	1.07
Pb	7.19	1699	7.88	1.09

Table (4.1.2). The comparison of the calculated values of critical temperature superconductors with measurement data.

At taking into account Eqs.(35) and (33), we can express the value of the Fermi energy through the measured Sommerfeld constant:

$$\mathcal{E}_F(\gamma) = \frac{p_F^2(\gamma)}{2m_e} \simeq \left(\frac{12\gamma}{k^2}\right)^2 \left(\frac{\hbar^2}{2m_e}\right)^3 \tag{42}$$

and rewrite the value of the gap:

$$\Delta_0 \approx 1.7\pi^2 \alpha^3 \mathcal{E}_F(\gamma). \tag{43}$$

For further calculations, it is convenient to express the de Broglie's wavelength of an Fermi's electron through the Sommerfeld constant:

$$\lambda_F = \frac{2\pi\hbar}{p_F(\gamma)} \simeq \frac{\pi}{3} \cdot \frac{k^2 m_e}{\hbar^2 \gamma}.$$
 (44)

4.2 The estimation of properties of type-II superconductors

The situation is different in the case of type-II superconductors.

In this case the measurements show that these metals have the electronic specific heat on an order of magnitude greater than the calculation based on free electron gas gives.

The peculiarity of these metals associated with the specific structure of their ions. They are transition metals with unfilled inner d-shell (see Table 4.2).

It can be assumed that this increasing of the electronic specific heat of these metals should be associated with a characteristic interaction of free electrons with the electrons of the unfilled d-shell.

superconductors	electron shells	
Ti	$3d^2 \ 4s^2$	
V	$3d^3 \ 4s^2$	
Zr	$4d^2 \ 5s^2$	
Nb	$4d^3 \ 5s^2$	
Mo	$4d^4 \ 5s^2$	
Tc	$4d^5 \ 5s^2$	
Ru	$4d^6 \ 5s^2$	
La	$5d^1 \ 6s^2$	
Hf	$5d^2 \ 6s^2$	
Ta	$5d^3 6s^2$	
W	$5d^4 6s^2$	
Re	$5d^5 6s^2$	
Os	$5d^6 6s^2$	
Ir	$5d^7 6s^2$	

Table (4.2). The electron shells of elementary type-II superconductors.

Since the heat capacity of the ionic lattice of metals at low temperatures under consideration is negligible, only the electronic subsystem is active the thermally.

At T = 0, the maximum kinetic energy has the electrons at the Fermi level. When heated, these electrons gain additional kinetic energy:

$$\mathcal{E}_k = \frac{m_e v^2}{2},\tag{45}$$

Only fraction of the heating energy transferred to the metal is consumed to increase the kinetic energy of the electron gas in transition metals.

Another part of the energy will be spent on the magnetic interaction of a moving electron.

At a contact with the electron d-shells, a moving free electron induces on it the magnetic field of the order of value:

$$H \approx \frac{e}{r_c^2} \frac{v}{c}.\tag{46}$$

The magnetic moment of d-electron is approximately equal to the Bohr magneton. Therefore the energy of magnetic interaction between the moving electron of conductivity and the d-electron is approximately equal to:

$$\mathcal{E}_{\mu} \approx \frac{e^2}{2r_c} \frac{v}{c}.\tag{47}$$

This energy is not connected with the process of destruction of superconductivity.

Whereas in metals with filled d-shell (type-I superconductors), the whole energy of the heating increases the kinetic energy of conductivity electrons, only a small part of the heating energy is spent on it in transition metals:

$$\frac{\mathcal{E}_k}{\mathcal{E}_\mu + \mathcal{E}_k} \approx \frac{1}{\alpha^{3/2}} \sqrt{\frac{2\Delta_0}{m_e c^2}}.$$
 (48)

Therefore, whereas the dependence of the gap in type-I superconductors from the heat capacity is defined by Eq.(40), it is necessary to take into account the relation Eq.(48) in type-II superconductors for the determination of this gap dependence. As a result of this estimation, we obtain:

$$\Delta_0 \simeq C\gamma^2 \left(\frac{\mathcal{E}_k}{\mathcal{E}_\mu + \mathcal{E}_k}\right) \simeq \frac{2}{m_e c^2} \left(\frac{6\pi\alpha^{3/4}\hbar^3}{k^2 m_e^{3/2}}\right)^4 \gamma^4. \tag{49}$$

The comparing of the results of these calculations with the measurement data (Fig.(5)) shows that for the majority of type II superconductors the estimation Eq.(49) can be considered quite satisfactory.

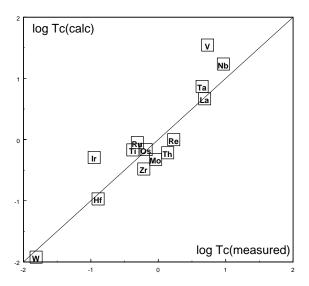


Figure 5: The comparison of the calculated values of critical temperatures for type II superconductors (Eq.(49)) with measurement data.

4.3 Alloys and high-temperature superconductors

To understand the mechanism of high temperature superconductivity is important to establish whether the high- T_c ceramics are the I or II type superconductors, or they are a special class of superconductors.

To address this issue, one can use the above established dependence of critical parameters from the electronic specific heat and the fact that the specific heat of superconductors I and II types are differing considerably.

There are some difficulty on this way - one do not known confidently the density of the electron gas in high-temperature superconductors. However, the density of atoms in metal crystals does not differ too much. It facilitates the solution of the problem of a distinguishing of I and II types superconductors at using of Eq.(40).

For the I type superconductors at using this equation, we get the quite satisfactory estimation of the critical temperature (as was done above, see Fig.4). For the type-II superconductors this assessment gives overestimated value due to the fact that their specific heat has additional term associated with the polarization of d-electrons.

Indeed, such analysis gives possibility to share all of superconductors into two groups, as is evident from the figure (6).

It is generally assumed to consider alloys Nb_3Sn and V_3Si as the type-II superconductors. The fact seems quite normal that they are placed in close surroundings of Nb. Some excess of the calculated critical temperature over

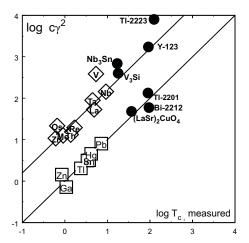


Figure 6: The comparison of the calculated parameter $C\gamma^2$ with the measurement critical temperatures of elementary superconductors and some superconducting compounds.

the experimentally measured value for ceramics $Ta_2Ba_2Ca_2Cu_3O_{10}$ can be attributed to the fact that the measured heat capacity may make other conductive electrons, but nonsuperconducting elements (layers) of ceramics. It is not a news that it, as well as ceramics $YBa_2Cu_3O_7$, belongs to the type-II superconductors. However, ceramics (LaSr)₂Cu₄, Bi-2212 and Tl-2201, according to this figure should be regarded as type-I superconductors, which is somewhat unexpected.

5 The superconductivity and zero-point oscillations

Above analysis shows that the critical temperature of superconductor is associated with its Sommerfeld's constant, ie it is determined by electronic properties and does not detect any effect of electron-phonon interaction on the phenomenon of superconductivity. Additionally, the superconductivity should be viewed as a phenomenon of Bose-Einstein condensation of the electron gas. All of this show that the superconductivity is the effect of electronic interactions. It is therefore necessary to return to consideration of the isotope effect in superconductors, which was the experimental basis for the construction of the phonon model of superconductivity.

5.1 The isotopic effect and the phonon mechanism of electron pairing

Since 50-ies it is generally accepted to describe the phenomenon of superconductivity by BCS theory, which assumes that the Cooper pairing of electrons is a result of to electron-phonon interaction. It is generally accepted to think that the electron-phonon interaction is unique mechanism which can give a correct description for superconductivity phenomenon since the isotope effect exists. Indeed, if an effect depends on the ion mass, it is essential to think that it is based on some oscillator (phonon) process. But it must be noted that the quantitative explanation of the isotope-effect is complicated by the fact that for some superconductors masses of the isotope are effecting on the critical temperature, and in some - no, and the degree of this influence is not always the same. With a few I type superconductors the situation is easier - for them this effect can be considered as equal. This - Zn, Sn, In, Hg, Pb. For them, the isotope-effect can be described by the relation:

$$\sqrt{M_i}T_c = const, \tag{50}$$

Where M_i is the isotope mass.

It is important that an another explanation for the isotopic effect in superconductors can be given. In the last decades it has shown experimentally that the isotopic substitution in metals can directly lead to a change of the crystal cells parameters. It is the consequence of the fact that the zero-point oscillations of atoms in some crystal lattices are anharmonic (and they are harmonic in another crystals). It leads to the dependence of the electron density from the isotopic mass, i.e. it changes the Fermi-energy and other important characteristics of an electronic system of metals and thus it may affect on the properties of the superconductor.

As it is following from the results of measurements which was carried out on Ge, Si, diamond and light metals, such as Li [8], [9], ⁴ there are root dependence of force constants from the mass of the isotope, which is required for the Eq.(50). The same dependence of force constants from the mass of the isotope was found in the tin [10]. Unfortunately, there are no direct measurements of an influence of the isotopic substitution on the electronic properties of metals, such as the electronic specific heat and the Fermi-energy.

Nevertheless, it seems that the existence of influence of isotope substitution on the critical temperature of the superconductors is not necessarily to be clearly indicated on the work of the phonon mechanism in the formation of pairs. They can be coupled by other interactions, and isotopic substitution causes a changing in the Fermi-energy and thus it can affect on the critical parameters of the superconductor.

 $^{^4}$ Researchers prefer to use crystals, where the isotope-effects are large and it is easier to obtain appropriate results

5.2 Zero-point oscillation and superconductivity

5.2.1 The I type superconductivity

The electron with the energy \mathcal{E}_F is fixed inside a cell with linear dimension λ_F . If to consider the ions system as a positive background uniformly spread over cells, the electron inside the cell has potential energy:

$$\mathcal{E}_p \approx -\frac{e^2}{\lambda_F}.\tag{51}$$

Beside it, because the electron motion is limited by the considered cell, it will perform inside the cell the zero-point oscillations with an amplitude of a_0 and with the energy:

$$\mathcal{E}_k \approx \frac{1}{2} \frac{\hbar^2}{m_e a_0^2}.\tag{52}$$

In accordance with the virial theorem [11], if a particle executes a finite motion, its potential energy \mathcal{E}_p should be associated with its kinetic \mathcal{E}_k by the simple relation $|\mathcal{E}_p| = 2\mathcal{E}_k$. In this regard, we find that the amplitude of the zero-point oscillations of the electron in the cell:

$$a_0 \approx \sqrt{2\lambda_F a_B}.$$
 (53)

Where $a_B = \frac{\hbar^2}{m_e e^2}$ is Bohr radius, λ_F is determined by Eq(44).

These zero-point oscillation forms the oscillating electric dipole moment of the electron with the amplitude value:

$$d_{\Omega} = e \cdot a_0. \tag{54}$$

5.2.2 The interaction of zero-point oscillation

Starting from the quantization condition of the zero-point oscillation

$$m_e a_0^2 \Omega_0 = \frac{\hbar}{2},\tag{55}$$

one can determine their frequency:

$$\Omega_0 = \frac{e^2}{\hbar \lambda_F}.\tag{56}$$

The electron interaction via their dipole moments should lead at sufficiently low temperatures to a coherent state of the zero-point oscillations. As result, the particle interaction energy drops on the value:

$$\Delta_0 \approx \frac{d_{\Omega}^2}{\Lambda_0^3}.\tag{57}$$

Where Λ_0 is the length of the localization of pairs of electrons with the Fermi energy (Eq.(23)).

Hence, in view of Eqs.(23), (26) and (44), the energy gap in the superconductor, which arises due to ordering the zero-point oscillations of the electron gas, is equal to:

$$\Delta_0 \approx 1.3\pi^2 \alpha^3 \mathcal{E}_F. \tag{58}$$

Where $\mathcal{E}_F(\gamma)$ is determined through the specific heat by Eq.(42). The value of the gap (58) agrees well with value of the gap defined by the Eq.(43), which was derived from thermodynamic considerations.

5.3 The zero-point oscillations and the critical magnetic field

With using of Eqs.(29) and (57), we can express the gap through the critical magnetic field and the magnitude of the oscillating dipole moment:

$$\Delta_0 \approx \frac{1}{2} \ e \ a_0 \ H_c. \tag{59}$$

The properties of zero-point oscillations of the electrons should not be depended on the characteristics of the mechanism of association and the existence of electron pairs. Therefore, one should expect that this equation should be valid for type I superconductors, as well as for type-II superconductors (for type-II superconductor $H_c = H_{c1}$ is the first critical field)

A satisfaction of this condition is illustrated on the Fig. (7).

6 Conclusion

It is generally accepted to thought that the existence of the isotope effect in superconductors leaves only one way for the phenomenon of superconductivity explanation - based on the phonon mechanism. However, there are experimental data for believing that the isotope effect in superconductors may be a consequence of another effect, and therefore a nonphonon mechanism may be in the basis of the superconductivity.

A satisfactory agreement with the measured data can be obtained if we consider the superconductivity of both - type-I and type-II - as a result of ordering zero-point oscillations of the electrons.

The evaluations show that the critical parameters of superconductors are depending on the Sommerfeld constant (or the Fermi-energy) and does not depend on the electron-phonon interaction.

The temperature dependence of the energy gap determined by the mechanism, which is standard for the order-disorder transitions.

There are the both - I and II - type superconductors among the high-temperature superconducting ceramics.

The general conclusion which is obtained from agreement of calculation results and measuring data in that, the superconductivity of elementary metals is result of ordering of their electron systems, ie it is based on the nonphonon mechanism.

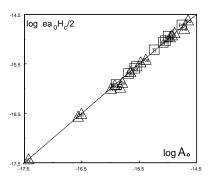


Figure 7: The comparison of the calculated energy of the superconducting pairs in the critical magnetic field with the value of the superconducting gap. On this figure are marked: triangles - type-II superconductors, squares - type-I superconductors. On vertical axis - logarithm of the product of the calculated value of the oscillating moment of the electron on the critical magnetic field is plotted. On abscissa - the value of the gap is shown.

7 Comment.

The λ -transition and zero-point oscillations of helium

The main features of the mechanisms which is working in superfluid helium became clear decades ago due to investigations of L.D.Landau, R.Feinmah and other [12], [13]. However, a physical mechanism of the superfluid state forming is still unexplained.

It is possible to evaluate the process of the zero-point oscillations ordering as a mechanism which can lead to the superfluidity in liquid helium. An atom He executes zero-point oscillations inside a cell where it is localized in the liquid. The amplitude of oscillation is approximately equals to linear dimension of this cell. The frequency of zero-point oscillations can be determined from the quantization condition. We can estimate the time during which neighboring atoms are facing at the cell boundary. At this collision the force of inertia will be periodically applied to a nucleus. It will induce the periodical shift of the nucleus relatively to the center of the negative charge of the electron shell, ie it leads to the generation of the oscillating electric dipole moment of an atom. The interaction of these moments can leads to the ordering of zero-point oscillations below critical temperature. The estimation of this temperature for He-4 gives approximately 1K. In helium-3 is necessary to order not only the zero-point oscillations

but also the nuclear moments. The evaluation of the critical temperature for this case gives about 1mK, which is consistent with measurements.

As result of these evaluations we can conclude that the mechanism of ordering of zero-point oscillations can lead to the superfluidity of helium.

References

- [1] Chervonko E.: Acta Phys. Pol. 32, n. 3, p. 335-358 (1967)
- [2] Abragam-Becker: Teorie der Elektizität, Band 1, Leupzig-Berlin, (1932)
- [3] Albert Messiah: Quantum Mechanics (Vol. II), North Holland, John Wiley and Sons. (1966)
- [4] Landau L.D. and Lifshits E.M.: Statistical Physics, 1, 3rd edition, Oxford:Pergamon, (1980)
- [5] Kittel Ch.: Introduction to Solid State Physics, Wiley (2005)
- [6] Pool Ch.P.Jr: Handbook of Superconductivity, Academic Press, (2000)
- [7] Ketterson J.B., Song S.N.: Superconductivity, CUP, (1999)
- [8] Kogan V.S.: Physics-Uspekhi, **78** 579 (1962)(in Russian)
- [9] Inyushkin A.V.: Chapter 12 in "Isotops" (reductor Baranov V.Yu), Phys-MathLit, 2005 (In Russian).
- [10] Wang D.T. et al: Phys.Rev.B, 56, N 20, p 13167(1997).
- [11] Vasiliev B.V. and Luboshits V.L.: Physics-Uspekhi, 37, 345, (1994)
- [12] Landau L.D.: JETP, 11, 592 (1941)
- [13] Feynman R.: Statstical Mechanics, Addison Wesley (1981).