MASSIVE BLACK HOLES IN STELLAR SYSTEMS: 'QUIESCENT' ACCRETION AND LUMINOSITY

M. VOLONTERI¹, M. DOTTI², D. CAMPBELL¹ & M. MATEO¹,

Draft version November 5, 2018

ABSTRACT

Only a small fraction of local galaxies harbor an accreting black hole, classified as an active galactic nucleus (AGN). However, many stellar systems are plausibly expected to host black holes, from globular clusters to nuclear star clusters, to massive galaxies. The mere presence of stars in the vicinity of a black hole provides a source of fuel via mass loss of evolved stars. In this paper we assess the expected luminosities of black holes embedded in stellar systems of different sizes and properties, spanning a large range of masses. We model the distribution of stars and derive the amount of gas available to a central black hole through a geometrical model. We estimate the luminosity of the black holes under simple, but physically grounded, assumptions on the accretion flow. Finally we discuss the detectability of 'quiescent' black holes in the local Universe.

1. INTRODUCTION

Dynamical evidence indicates that massive black holes with masses in the range $M_{BH} \sim 10^6 - 10^9 \,\mathrm{M_{\odot}}$ ordinarily dwell in the centers of most nearby galaxies (Ferrarese & Ford 2005). The evidence is particularly compelling in the case of our own galaxy, hosting a central black hole with mass $\simeq 4 \times 10^6 M_{\odot}$ (e.g., Schödel et al. 2003; Ghez et al. 2005). Massive black holes with smaller masses exist as well. For example, the Seyfert galaxies, POX 52 and NGC 4395, are thought to contain massive black holes with mass ~ $10^5 M_{\odot}$ (Barth et al. 2004; Peterson et al. 2005). Low mass black holes might also exist in dwarf galaxies, for instance in Milky Way satellites. If these black holes exist they can help us understand the process that formed the seeds of the massive holes we detect in much larger galaxies (Van Wassenhove et al. 2010). Black holes in massive galaxies have a high probability that the central black hole is not "pristine", that is, it has increased its mass by accretion or mergers. Dwarf galaxies undergo instead a quieter merger history, and as a result, if they host black holes, they still retain some "memory" of the original seed mass distribution (Volonteri et al. 2008).

The dynamical-mass estimates indicate that, across wide range, central black hole mass are about 0.1%a of the spheroidal component of the host galaxy, with a possible mild dependence on mass (Magorrian et al. 1998; Marconi & Hunt 2003; Häring & Rix 2004). A tight correlation is also observed between the massive black hole mass and the stellar velocity dispersion of the hot stellar component ("M- σ ", Ferrarese & Merritt 2000; Gebhardt et al. 2000; Tremaine et al. 2002; Graham 2008; Gültekin et al. 2009). Lauer et al. (2007)suggest that at least some of these correlations break down at the largest galaxy and black hole masses (but see Bernardi et al. 2007; Tundo et al. 2007; Graham 2008). One unanswered question is whether this symbiosis extends down to the lowest galaxy and black hole masses (Greene et al.

2008), due to changes in the accretion properties (Mathur & Grupe 2005), dynamical effects (Volonteri 2007), or a cosmic bias (Volonteri & Natarajan 2009; Van Wassenhove et al. 2010).

It has also been proposed (e.g., Portegies Zwart et al. 2004; Gürkan et al. 2004) that black holes of intermediate mass (between the stellar mass range, \sim few tens M_{\odot} , and the supermassive black hole range, $\gtrsim 10^5 M_{\odot}$), can form in the center of dense young star clusters. It is proposed that the formation of the black hole is fostered by the tendency of the most massive stars to concentrate into the cluster core through mass segregation. The merging of main-sequence stars via direct physical collisions can enter into a runaway phase, forming a very massive star, which can then collapse to form a black hole (Begelman & Rees 1978; Ebisuzaki et al. 2001; Miller & Hamilton 2002; Portegies Zwart & McMillan 2002; Portegies Zwart et al. 2004; Freitag et al. 2006b,a; Gürkan et al. 2004, 2006). Observational evidences for intermediate mass black holes in globular clusters are scant (e.g., van der Marel & Anderson 2010; Pasquato 2010, and references therein). Dynamical measurements are hampered by the small size of the sphere of influence of these black holes, and only four candidates have currently been identified, in M15, M54, G1 and ω Centauri (Gerssen et al. 2002; Ibata et al. 2009; Gebhardt et al. 2005; Noyola et al. 2008). The radio and X-ray emission detected from G1 make this cluster the strongest candidate, although alternative explanations, such as an X-ray binary are possible (Ulvestad et al. 2007; Pooley & Rappaport 2006).

'Massive' black holes (more massive than stellar mass black holes) are therefore expected to be widespread in stellar systems, from those of the lowest to highest mass. Only a small fraction of these massive black holes are active at levels that are expected for AGNs, and, indeed, most massive black holes at the present day are 'quiescent'. However, because MBHs are embedded in stellar systems, they are unlikely to ever become completely inactive. A massive black hole surrounded by stars could be accreting material, either stripped from a companion star or available as recycled material via mass loss of evolved stars. (Ciotti & Ostriker 1997). Quataert (2004)

 ¹ University of Michigan, Astronomy Department, Ann Arbor, MI, 48109
² Max Planck Institute for Astrophysics, Karl-Schwarzschild-

² Max Planck Institute for Astrophysics, Karl-Schwarzschild-Str. 1, 85741 Garching, Germany

model the gas supply in the central parsec of the Galactic center due to the latter process. Winds from massive stars can provide $\sim 10^{-3}\,M_\odot yr^{-1}$ of gas, with a few percent, $\sim 10^{-5}\,M_\odot yr^{-1}$, of the gas flowing in toward the central massive black hole. Quataert (2004) shows that the observed luminosity from Sgr A* can indeed be explained by relatively inefficient accretion of gas originating from stellar winds.

Elliptical galaxies with quiescent massive black holes, systems for which we have both accurate massive black hole masses and data about their surroundings, hint that stellar winds may be a significant source of fuel for the massive black hole. The hot gas of the interstellar medium, lending itself to X-ray observations, cannot be the sole source of fuel for at least some massive black holes. In particular, some massive black holes are brighter than one would expect for inefficient accretion. but significantly less bright than for normal accretion (Soria et al. 2006a). The X-ray luminosity can vary by \sim 3 orders of magnitude displaying no relationship between massive black hole mass or the Bondi accretion rate (Pellegrini 2005). It is likely that warm gas that has not yet been thermalized or virialized originating from stellar winds and supernovae from near the massive black hole provides a significant amount of material for accretion, possibly an order of magnitude larger than the Bondi accretion rate of hot interstellar medium gas alone (Soria et al. 2006b).

We attempt in this paper a simple estimate of how much recycled gas is available for accretion onto a massive black hole in different stellar systems, from globular clusters to galaxies, including dwarf spheroidals, nuclear star clusters in the cores of late type galaxies and early type normal galaxies. We show that the amount of fuel available to massive black holes through stellar winds in quiescent galaxies is indeed meager, and unless extreme conditions are met, X-ray detection of massive black holes in globular clusters and low-mass galaxies is expected to be uncommon.

2. Method

2.1. Stellar models

To model the accretion rate, we must choose 3dimensional stellar distributions for the various stellar systems we consider here. For globular clusters and dwarf spheroidals we assume the stars to be distributed following a Plummer profile:

$$\rho(r) = \frac{3}{4\pi} \frac{M_{\text{stellar}}}{a^3} \left(1 + \frac{r^2}{a^2}\right)^{-5/2},\qquad(1)$$

where $a = R_{\text{eff}}$ is the core radius.

Early type galaxies and nuclear clusters are modeled as Hernquist spheres:

$$\rho(r) = \frac{M_{\text{stellar}}}{2\pi} \frac{r_h}{r(r+r_h)^3},\tag{2}$$

where the scale length $r_h \approx R_{\rm eff}/1.81$. To fully define the stellar systems we have only to relate the stellar mass, $M_{\rm stellar}$, to the effective radius, $R_{\rm eff}$.

For globular clusters, we recall that simulations by Baumgardt et al. (2005, 2004) suggest that globular clusters with massive black holes have relatively large cores $a \sim 1-3$ pc (see also Trenti et al. 2007). Consistent results were found using Monte Carlo simulations (Umbreit et al. 2009) and in analytical models (Heggie et al. 2007). The core radii (where measured) of globular clusters hosting intermediate mass black hole candidates, are roughly consistent with the values we considered, ranging from approx 0.5 pc in M15 (Gerssen et al. 2002, core radius from the catalog presented in Harris et al. 2010³), up to few pc in omega Centauri (Noyola et al. 2008).

For early type galaxies, we adopt the fits by Shen et al. (2003) for stellar-mass vs effective radius in Sloan Digital Sky Survey galaxies:

$$R_{\rm eff} = 2.5 \left(\frac{M_{\rm stellar}}{4 \times 10^{10} \,\mathrm{M}_{\odot}}\right)^{0.56} \,\mathrm{kpc.} \tag{3}$$

The scatter is roughly 0.2 dex for stellar masses between $10^8 M_{\odot}$ and $10^{10} M_{\odot}$: $\sigma_{\ln R} = 0.34 + 0.13/[1 + (M_{\text{stellar}}/4 \times 10^{10} M_{\odot})].$

We note that for 5 galaxies (NGC 4697, NGC 3377, NGC 4564, NGC 5845, NGC 821) where measurements of the effective radius are available (along with stellar masses, black hole masses, and gas density- see Soria et al. (2006a) and Marconi & Hunt (2003)) the fits derived by Shen et al. (2003) provide values of the effective radius roughly 55% times larger than the measured value. This is likely due to Shen et al. (2003) definition of effective radius as the radius enclosing 50 per cent of the Petrosian flux. This definition differs from the standard definition of projected radius enclosing half of the total luminosity. We therefore scale the fit for early type galaxies by a factor of 0.55 for consistency. As shown below (Fig. 3) this small correction does not influence the accretion rate we derive.

For dwarf spheroidals, we fit the data presented in Walker et al. (2009, 2010). We assume a constant massto-light ratio of two for the visible component, and derive stellar masses from the total luminosities:

$$R_{\rm eff} = 0.93 \left(\frac{M_{\rm stellar}}{10^7 \,\mathrm{M}_{\odot}}\right)^{0.36} \,\mathrm{kpc},\tag{4}$$

where the uncertainties in the slope and in the normalization are 0.06 and 0.2 dex respectively. Finally for nuclear clusters we fit the stellar mass vs effective radius data presented in Seth et al. (2008), leading to:

$$R_{\rm eff} = 7.9 \times 10^{-3} \left(\frac{M_{\rm stellar}}{10^7 \,\rm M_{\odot}}\right)^{0.17} \,\rm kpc, \qquad (5)$$

where the uncertainties in the slope and in the normalization are 0.05 and 0.3 dex respectively. These scalings are shown in Figure 1.

2.2. Geometrical model

We develop here a simple geometrical model to estimate the accretion rate onto a massive black hole in a stellar system, fueled by mass loss from stars (Quataert et al. 1999). If a star is located at a distance r from the massive black hole, and if it produces an isotropic wind, with velocity v_{wind} , only the fraction

³ http://physwww.physics.mcmaster.ca/ harris/mwgc.dat

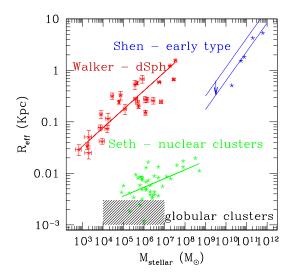


FIG. 1.— Relationship between half-mass radii and stellar mass for different galaxy morphological types. For dwarf spheroidals and nuclear clusters we show the data along with our best fit. For elliptical galaxies we show the effective radii of 5 galaxies from Soria et al. (2006a), along with Shen et al. (2003) fit and a correction of a factor 0.55. We include as a shaded area the range in half-mass radii and stellar mass adopted for globular clusters.

of gas which passes within the accretion radius of the massive black hole,

$$R_{\rm acc} = 2GM_{\rm BH} / (v_{\rm wind}^2 + \sigma^2 + c_s^2),$$
 (6)

can be accreted (ignoring gravitational focusing). Here $\sigma^2 = GM_{\text{stellar}}/(2.66r_h)$ is the velocity dispersion of the stellar system at the half-mass radius. For a Hernquist profile, where the density in the inner region $\rho \propto r^{-1}$, the velocity dispersion decreases towards the center. Estimating σ at the half mass radius gives a conservative lower limit to the accretion radius, and hence the accretion rate. Following Miller & Hamilton (2002), we assume that in equation 6 the sound speed $c_s = 10 \,\mathrm{km \, s^{-1}}$, and, $v_{\text{wind}} = 50 \,\mathrm{km \, s^{-1}}$ as reference values, although we study the effect that a different v_{wind} has on our model (see Figure 2).

If $\sigma \gg v_{\rm wind}$, $R_{\rm acc}$ depends only on the properties of the potential well of the stellar distribution, not on the wind properties. In particular, $R_{\rm acc} \simeq M_{\rm BH}R_{\rm eff}/M_{\rm stellar} \simeq 10^{-3}R_{\rm eff}$ if $M_{\rm stellar} = 10^3M_{BH}$. Note that, at fixed black hole mass, the more massive the galaxy, the smaller $R_{\rm acc}$ is, as the scaling of $R_{\rm eff}$ with $M_{\rm stellar}$ is a power law with exponent less than one (see, e.g., equation 3). On the other hand, if $\sigma \ll v_{\rm wind}$, $R_{\rm acc}$ depends only on the wind velocity. These two limits are apparent in Figures 2 and 3, and they will be discussed in the next section.

Geometrical considerations suggest that, for $r > R_{acc}$:

$$\dot{M}_{\rm acc,*} = \frac{1}{2} \dot{M}_{*} \left[1 - \left(1 - \frac{R_{\rm acc}^2}{r^2} \right)^{1/2} \right],$$
 (7)

where M_* is the mass loss rate from the star. If the star lies within $R_{\rm acc}$, we consider $\dot{M}_{\rm acc,*} = \dot{M}_*$. Eq. (7) implicitly assumes that the stars have a spherically simmetric distribution and that their velocity field (and, as a consequence, the velocity field of the wind) is isotropic. In a rotating stellar system, the presence of net angular momentum of the gas can change the accretion rate onto the black hole (e.g., Cuadra et al. 2008). A study of the dependence of the accretion rate on the degree of rotational support of the stellar distribution is beyond the scope of this paper.

The total contribution from all stars is found by integrating over the density profile of the stellar system:

$$\dot{M}_{\rm acc} = \int_{R_{\rm acc}}^{\infty} 4\pi r^2 \frac{\rho(r)}{\langle m_* \rangle} \dot{M}_{\rm acc,*} dr, \qquad (8)$$

where $\langle m_* \rangle$ is the mean stellar mass and ρ is given by eq. (1) and (2). The normalization in eq. (8) is given by the cumulative mass loss rate of all the stars in the stellar structure, that we estimate following Ciotti et al. (1991):

$$\dot{M}_{\rm gal} = 1.5 \times 10^{-11} \,\mathrm{M_{\odot}yr^{-1}} \frac{L_B}{L_{B,\odot}} \left(\frac{t_*}{15 \,\mathrm{Gyr}}\right)^{-1.3},$$
 (9)

where t_* is the age of the stellar population, and L_B is the total luminosity of the stellar system. We set $t_* = 5$ Gyr for dSphs and nuclear star clusters, and $t_* = 12$ Gyr for early type galaxies and globular clusters. We derive B-band luminosities from stellar masses assuming a mass-to-light ratio of 5 in the B-band.

We obtain an upper limit of the luminosity of the massive black hole by assuming that the whole $\dot{M}_{\rm acc}$ is indeed accreted by the massive black hole.

2.3. Accretion rate and luminosity

Figure 2 shows the resulting accretion rate for a central massive black hole in different stellar systems, where we assume that the massive black hole mass scales with the mass of stellar component, $M_{\rm BH} = 10^{-3} M_{\rm stellar}$ (Marconi & Hunt 2003; Häring & Rix 2004), and we have considered $v_{\rm wind}$ a free parameter. We have assumed that $R_{\rm eff}$ scales exactly with $M_{\rm stellar}$ following the relationships discussed above. Note that for high values of the stellar masses in early-type galaxies and nuclear star clusters, the accretion rate and $R_{\rm acc}$ do not depend on the wind velocities. In these cases $\sigma \gg v_{\rm wind}$, and the accretion rate depends only on the properties of the host stellar structure and on the black hole mass (see the discussion of Equation 6 above).

In Figure 3 we instead fix $v_{\rm wind}$, and allow for a scatter in the mass-size relationship. For globular clusters we assume $R_{\rm eff} = 1$ pc; $R_{\rm eff} = 2$ pc and $R_{\rm eff} = 4$ pc. For galaxies, the middle curve shows the best fit $R_{\rm eff}$ for a given stellar mass value (Equations 1, 2 and 3), the top curves assume that $R_{\rm eff}$ is half the best fit value, and the bottom curves assume that $R_{\rm eff}$ is twice the best fit value. We have assumed $M_{\rm stellar} = 10^5 - 10^7 M_{\odot}$ for globular clusters, $M_{\rm stellar} = 10^5 - 10^8 M_{\odot}$ for dwarf spheroidals and nuclear star clusters, and $M_{\rm stellar} = 10^8 - 10^{11} M_{\odot}$ for early type galaxies, limiting our investigation to the mass ranges probed by Shen et al. (2003); Walker et al. (2009); Seth et al. (2008). In this plot the $v_{\rm wind} \gg \sigma$ limit of Equation 6 becomes evident: at low stellar masses, for every type of stellar distribution but for the early type galaxies, $R_{\rm acc}$ does not depend on $R_{\rm eff}$, and it is determined only by the BH mass and the assumed

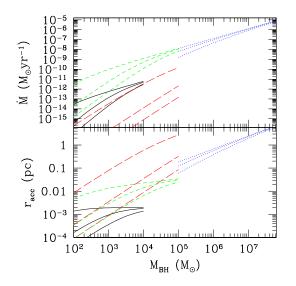


FIG. 2.— Top panel: accretion rate, in solar masses per year, onto a black hole in a stellar system with $M_{\rm stellar} = 10^3 M_{BH}$. In each set of curves the wind velocity varies from 100 km s⁻¹ (bottom) to 50 km s⁻¹ (middle) to 10 km s⁻¹ (top). Solid curves: globular clusters. Long-dashed curves: dwarf spheroidals. Short-dashed curves: nuclear star clusters. Dotted curves: early-type galaxies. Bottom panel: accretion radius for the same systems.

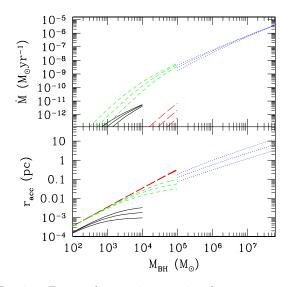


FIG. 3.— Top panel: accretion rate, in solar masses per year, onto a black hole in a stellar system with $M_{\rm stellar} = 10^3 M_{BH}$. In each set of curves we vary the size of the stellar system. For globular clusters we assume $R_{\rm eff} = 1$ pc (top); $R_{\rm eff} = 2$ pc (middle); $R_{\rm eff} = 4$ pc (bottom). For galaxies, the middle curve shows the best fit $R_{\rm eff}$ at a given stellar mass (Equations 4, 5 and 6), the top curves assume that $R_{\rm eff}$ is half the best fit value, the bottom curves that $R_{\rm eff}$ is twice the best fit value. The wind velocity is fixed at 50 km s⁻¹. Solid curves: globular clusters. Long-dashed curves: dwarf spheroidals. Short-dashed curves: nuclear star clusters. Dotted curves: early-type galaxies. Bottom panel: accretion radius for the same systems.

 v_{wind} . The early type galaxies generate deeper potential wells, never reaching the $v_{\text{wind}} \gg \sigma$ limit.

The bolometric luminosity of the massive black hole can be written as:

$$L_{\rm bol} = \epsilon \dot{M} c^2 , \qquad (10)$$

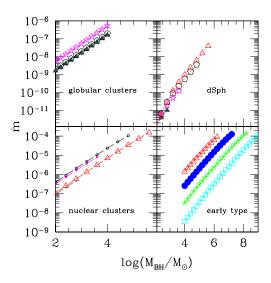


FIG. 4.— Accretion rate, in Eddington units, of massive black holes in different stellar systems. Top right: dwarf spheroidals; bottom right=early type galaxies; bottom left=nuclear clusters; top left=globular clusters. Gray filled triangles: $M_{\rm stellar} = 10^5 M_{\odot}$; magenta stars= $M_{\rm stellar} = 10^6 M_{\odot}$; black pentagons = $M_{\rm stellar} = 10^7 M_{\odot}$; red empty triangles= $M_{\rm stellar} = 10^8 M_{\odot}$; blue dots= $M_{\rm stellar} = 10^9 M_{\odot}$; green asterisks= $M_{\rm stellar} = 10^{10} M_{\odot}$; cyan squares= $M_{\rm stellar} = 10^{11} M_{\odot}$. The mass-size relationship is given by Equations 4, 5 and 6. We assume $R_{\rm eff} = 2$ for globular clusters. The wind velocity is $v_{\rm wind} = 50 \,{\rm km\,s^{-1}}$.

where ϵ represents the fraction of the accreted mass that is radiated away. The nature of the accretion process, and the consequent value of ϵ , is rather uncertain. AGNs accrete through accretion discs with a high efficiency ($\epsilon \sim 0.1$). Supermassive BHs at the centers of quiescent galaxies, including the Milky Way, can have luminosities as low as $\sim 10^{-9} - 10^{-8}$ of their Eddington values (e.g. Loewenstein et al. (2001)), and well below the luminosity one would estimate assuming $\epsilon \sim 0.1$.

Following Merloni & Heinz (2008) we define $\lambda \equiv L_{\rm bol}/L_{\rm Edd}$, where $L_{\rm bol}$ is the bolometric luminosity and $L_{\rm Edd} = 4\pi G M_{\rm BH} m_{\rm p} c/\sigma_{\rm T} \simeq 1.3 \times 10^{38} (M_{\rm BH}/M_{\odot})$ erg s⁻¹ is the Eddington luminosity. We write the radiative efficiency, ϵ , as a combination of the accretion efficiency, η , that depends only on the location of the innermost stable circular orbit⁴, here assumed to be $\eta = 0.1$, and of a term, $\eta_{\rm acc}$, that depends on the properties of the accretion flow itself: $\epsilon = \eta \eta_{\rm acc}$. We also define $\dot{m} = \eta \dot{M} c^2/L_{\rm Edd}$.

For 'radiatively efficient' accretion, $\eta_{\rm acc} = 1$. To estimate the X-ray luminosity, we apply a simple bolometric correction, and assume that the X-ray luminosity is a fraction $\eta_{\rm X}$ of the bolometric luminosity. Ho et al. (1999) suggest that for low-luminosity AGN, with Eddington rates between 10^{-6} and 10^{-3} the luminosity on the [0.5-10] keV band represents a fraction 0.06-0.33 of the bolometric luminosity. We assume here $\eta_{\rm X} = 0.1$, so that $L_{\rm X} = \eta_{\rm X} \epsilon \dot{M}c^2$, where $\epsilon = \eta = 0.1$. We refer to this model as 'radiatively efficient'.

⁴ If the viscous torque vanishes at the innermost stable circular orbit, then η is a function of BH spin only, ranging from $\eta \simeq 0.057$ for Schwarzschild (non-spinning) black holes to $\eta \simeq 0.42$ for maximally rotating Kerr black holes.

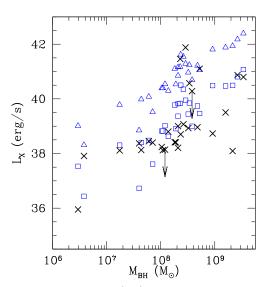


FIG. 5.— X-ray luminosity (top) of massive black holes in 29 nearby elliptical galaxies. Crosses and upper limits are from from Pellegrini (2010), where we select only black holes with dynamical mass measurement. Triangles: "radiatively efficient" model. Squares: "radiatively inefficient" model.

Since the accretion rates we find are very sub-Eddington, we assume, in a second model, that the accretion flow is optically thin and geometrically thick. In this state the radiative power is strongly suppressed (e.g., Narayan & Yi 1994; Abramowicz et al. 1988). Merloni & Heinz (2008) suggest that this transition occurs at $\dot{m} < \dot{m}_{\rm cr} = 3 \times 10^{-2}$, and that $\eta_{\rm acc} = (\dot{m}/\dot{m}_{\rm cr})$, so that $\epsilon = \eta (\dot{m}/\dot{m}_{\rm cr})$. The X-ray luminosity is therefore: $L_{\rm X} = \eta_{\rm X} \epsilon \dot{M}c^2$, where again $\eta_{\rm X} = 0.1$. We refer to this model as "radiatively inefficient".

In Figure 4 we show the accretion rate, in Eddington units, when we assume $\eta = 0.1$. Hereafter we vary the mass of the massive black hole from $100 \,\mathrm{M}_{\odot}$ to $10^4 \,\mathrm{M}_{\odot}$ for globular clusters, since there is no firm conclusion that massive black holes' masses scale with the mass of the stellar component as $M_{\rm BH} = 10^{-3} M_{\rm stellar}$. For galaxies we assume instead an upper limit to the massive black hole mass corresponding to $M_{\rm BH} = 2 \times 10^{-2} M_{\rm stellar}$, a lower limit of $100 \,\mathrm{M}_{\odot}$ for dSph and nuclear clusters and a lower limit of $10^4 \,\mathrm{M}_{\odot}$ for early type galaxies.

We complete the exercise by adding observational results for a sample of 29 early type galaxies where both dynamical black hole mass and X-ray luminosity (Pellegrini 2010)⁵ are available (see also Soria et al. 2006a; Gültekin et al. 2009). 24 of these galaxies also report the stellar mass of the bulge (Marconi & Hunt 2003). For those galaxies where the bulge mass is unavailable we derive stellar masses from B-band magnitudes. For these galaxies we also derive B-band luminosities directly from L_V (Gültekin et al. 2009), assuming B - V = 1 (Coleman et al. 1980), and we check that our choice of a mass-to-light ratio of 5 agrees well with this complementary technique to derive L_B .

Figure 5 compares the luminosities we predict for these galaxies to the measured X-ray luminosity of the galaxies (or upper limits). In agreement with the conclusions of Pellegrini (2005) and Soria et al. (2006b) the radiatively inefficient case best fits the luminosity of most systems, except the most luminous ones. Overall, even the radiatively inefficient case slightly overestimates the luminosity, at least at the high mass end, and we find that, for instance, $\eta_{\rm X} = 0.03$ provides a much better fit. As discussed by Pellegrini (2010) there seems to be a smooth transition between radiatively inefficient and radiatively efficient accretion.

We also estimate the X-ray luminosities for Milky Way dSphs with stellar mass > 10^5 M_{\odot} , where we use directly R_{half} and M_{stellar} from Walker et al. (2010). We assume in one case that $M_{\text{BH}} = 10^{-3} M_{\text{stellar}}$, and in another case that black holes have a fixed massive black hole mass of 10^5 M_{\odot} , based on models presented in Van Wassenhove et al. (2010). We note that in all these cases the X-ray luminosities for massive black holes in dwarf galaxies are below $10^{35} \text{erg s}^{-1}$. Figure 6 summarizes our primary results; predicted X-ray luminosities for different stellar systems.

3. DISCUSSION

We have developed a simple model to estimate the level of accretion fueled by recycled stellar winds on black holes hosted in stellar systems of different types. Let us examine the various assumptions of our models to question if our approach is too conservative. To model the accretion rate we need (1) a stellar density profile, (2) physical size and mass of a system, (3) a total mass loss from stars (which depends on their age and luminosity), and (4) a velocity of stellar wind.

Regarding points (3) and (4), we note that our choice of stellar ages and mass-to-light ratios are already quite optimistic (except for the case of globular clusters and early type galaxies, but we note that our results for globulars are consistent with the estimate of Miller & Hamilton 2002), and for most massive black holes in massive stellar systems the wind velocity is not highly influential. Regarding point (2), we can see from Fig. 3 that the relationship between size and radius does not have a very strong effect on our results. More interesting is point (1). As long as the wind velocity is larger than the velocity dispersion of a galaxy, the amount of available gas will increase if the density profile is steeper. For instance, an ideal density profile is an isothermal sphere (possibly singular) where the velocity dispersion is constant while the central density increases towards the center. In such case the size of the accretion radius, and the accretion rate, are maximized (see Equations 6 and 7).

One of our goals was to assess the detectability of putative massive black holes in Milky Way dSphs. If they exist they provide valuable information on the process that formed the seeds of the massive holes we detect in much larger galaxies (Van Wassenhove et al. 2010). Figure 6 suggests that such black holes would be elusive, as the expected luminosities are often even less than those of X-ray binaries. Regarding the three points discussed above, in the case of dSphs, the observed stellar density profiles are very shallow and the central stellar densities

⁵ The sample of Pellegrini (2010) comprises 112 galaxies with measured X-ray luminosity. For systems that do not have dynamical black hole mass measurement, Pellegrini (2010) derives black hole masses from the M- σ relation. We limit our analysis to those galaxies that have a direct black hole mass measurement to avoid adding additional uncertainties, especially below $M_{\rm BH} = 10^7 {\rm ~M}_{\odot}$, where the M- σ relation is less secure. We note, however, that the results we discuss hold for the whole sample.

low, of order of at most a few stars per cubic parsec (Irwin & Hatzidimitriou 1995). We therefore consider the choice of a steeper profile inappropriate. The analytical fit of the mass-size relationship (eq. 4) could be inaccurate, but as we show in Fig. 6, where we model specific galaxies using their measured masses and radii, we find that the luminosities are in very good agreement with what we find using the analytical fit. Finally, even assuming a wind velocity $v_{\text{wind}} = 10 \text{ km s}^{-1}$ the luminosities are always below 10^{38} erg/s , even pushing the stellar age to 1 Gyr.

On the other hand, our model could indeed be too conservative for the case of nuclear star clusters. These systems have a wide spread in stellar ages (e.g., Carollo et al. 2001) and they exhibit steep density profiles (see Kormendy & Kennicutt (2004) for a comprehensive review). Decreasing the typical stellar age to 1 Gyr increases the luminosity by about a factor 10, while modeling the density profile as a singular isothermal sphere increases the luminosity by several orders of magnitude, with black holes with masses $> 10^4 \,\mathrm{M}_{\odot}$ hosted in nuclear clusters with mass $> 10^7 M_{\odot}$ attaining luminosities $> 10^{38}$ erg/s. At luminosities below $> 10^{38}$ erg/s the contamination from X-ray binaries is high (Gallo et al. 2010 and references therein) and we consider this to be a 'safe' threshold for black hole detection. Surveys built in the same spirit of AMUSE-Virgo and AMUSE-field, with a limiting luminosity of order $> 10^{38}$ erg/s are likely to provide an excellent venue to test our models.

We would like to thank E. Gallo and D. Maitra for fruitful discussions, and M. Walker for clarifications on his data.

REFERENCES

- Abramowicz, M. A., Czerny, B., Lasota, J. P., & Szuszkiewicz, E. 1988, ApJ, 332, 646
- Barth, A. J., Ho, L. C., Rutledge, R. E., & Sargent, W. L. W. 2004, ApJ, 607, 90
- Baumgardt, H., Makino, J., & Hut, P. 2005, ApJ, 620, 238
- Baumgardt, H., Portegies Zwart, S. F., McMillan, S. L. W., Makino, J., & Ebisuzaki, T. 2004, in Astronomical Society of the Pacific Conference Series, Vol. 322, The Formation and Evolution of Massive Young Star Clusters, ed.
- H. J. G. L. M. Lamers, L. J. Smith, & A. Nota, 459-+
- Begelman, M. C. & Rees, M. J. 1978, MNRAS, 185, 847
- Bernardi, M., Sheth, R. K., Tundo, E., & Hyde, J. B. 2007, ApJ, 660.267
- Carollo, C. M., Stiavelli, M., de Zeeuw, P. T., Seigar, M., & Dejonghe, H. 2001, ApJ, 546, 216
- Ciotti, L., D'Ercole, A., Pellegrini, S., & Renzini, A. 1991, ApJ, 376, 380
- Ciotti, L., & Ostriker, J. P. 1997, ApJ, 487, L105
- Coleman, G. D., Wu, C., & Weedman, D. W. 1980, ApJS, 43, 393
- Cuadra, J., Nayakshin, S., & Martins, F. 2008, MNRAS, 383, 458
- Ebisuzaki, T., Makino, J., Tsuru, T. G., Funato, Y., Portegies
- Zwart, S., Hut, P., McMillan, S., Matsushita, S., Matsumoto, H., & Kawabe, R. 2001, ApJL, 562, L19
- Ferrarese, L. & Ford, H. 2005, Space Science Reviews, 116, 523
- Ferrarese, L. & Merritt, D. 2000, ApJ, 539, L9
- Freitag, M., Gürkan, M. A., & Rasio, F. A. 2006a, MNRAS, 368, 141
- Freitag, M., Rasio, F. A., & Baumgardt, H. 2006b, MNRAS, 368, 121
- Gebhardt, K. et al. 2000, ApJ, 539, L13
- Gebhardt, K., Rich, R. M., & Ho, L. C. 2005, ApJ, 634, 1093
- Gerssen, J., van der Marel, R. P., Gebhardt, K., Guhathakurta, P., Peterson, R. C., & Pryor, C. 2002, AJ, 124, 3270
- Ghez, A. M., Salim, S., Hornstein, S. D., Tanner, A., Lu, J. R., Morris, M., Becklin, E. E., & Duchêne, G. 2005, ApJ, 620, 744 Graham, A. W. 2008, ApJ, 680, 143
- Greene, J. E., Ho, L. C., & Barth, A. J. 2008, ApJ, 688, 159
- Gültekin, K., Richstone, D. O., Gebhardt, K., Lauer, T. R.,
- Tremaine, S., Aller, M. C., Bender, R., Dressler, A., Faber, S. M., Filippenko, A. V., Green, R., Ho, L. C., Kormendy, J., Magorrian, J., Pinkney, J., & Siopis, C. 2009a, ApJ, 698, 198
- Gültekin, K., Cackett, E. M., Miller, J. M., Di Matteo, T., Markoff, S., & Richstone, D. O. 2009b, ApJ, 706, 404
- Gürkan, M. A., Fregeau, J. M., & Rasio, F. A. 2006, ApJ, 640, L39
- Gürkan, M. A., Freitag, M., & Rasio, F. A. 2004, ApJ, 604, 632
- Häring, N. & Rix, H.-W. 2004, ApJ, 604, L89
- Harris, W. E. 2010, arXiv:1012.3224
- Heggie, D. C., Hut, P., Mineshige, S., Makino, J., & Baumgardt, H. 2007, PASJ, 59, L11
- Ibata, R., et al. 2009, ApJ, 699, L169
- Irwin, M. & Hatzidimitriou, D. 1995, MNRAS, 277, 1354 Kormendy, J. & Kennicutt, Jr., R. C. 2004, ARA&A, 42, 603

- Lauer, T. R., Faber, S. M., Richstone, D., Gebhardt, K., Tremaine, S., Postman, M., Dressler, A., Aller, M. C., Filippenko, A. V., Green, R., Ho, L. C., Kormendy, J.,
 - Magorrian, J., & Pinkney, J. 2007, ApJ, 662, 808
- Loewenstein, M., Mushotzky, R. F., Angelini, L., Arnaud, K. A., & Quataert, E. 2001, ApJ, 555, L21
- Magorrian, J. et al. 1998, AJ, 115, 2285
- Marconi, A. & Hunt, L. K. 2003, ApJ, 589, L21
- Mathur, S. & Grupe, D. 2005, ApJ, 633, 688
- Merloni, A. & Heinz, S. 2008, MNRAS, 388, 1011
- Miller, M. C. & Hamilton, D. P. 2002, MNRAS, 330, 232
- Narayan, R. & Yi, I. 1994, ApJ, 428, L13
- Noyola, E., Gebhardt, K., & Bergmann, M. 2008, ApJ, 676, 1008
- Pasquato, M. 2010, arXiv:1008.4477
- Pellegrini, S. 2005, ApJ, 624, 155 Pellegrini, S. 2010, ApJ, 717, 640
- Peterson, B. M., Bentz, M. C., Desroches, L., Filippenko, A. V., Ho, L. C., Kaspi, S., Laor, A., Maoz, D., Moran, E. C., Pogge,
 R. W., & Quillen, A. C. 2005, ApJ, 632, 799
- Pooley, D., & Rappaport, S. 2006, ApJ, 644, L45
- Portegies Zwart, S. F., Baumgardt, H., Hut, P., Makino, J., & McMillan, S. L. W. 2004, Nature, 428, 724
- Portegies Zwart, S. F. & McMillan, S. L. W. 2002, ApJ, 576, 899 Quataert, E. 2004, ApJ, 613, 322
- Quataert, E., Narayan, R., & Reid, M. J. 1999, ApJ, 517, L101
- Schödel, R., Ott, T., Genzel, R., Eckart, A., Mouawad, N., & Alexander, T. 2003, ApJ, 596, 1015
- Seth, A., Agüeros, M., Lee, D., & Basu-Zych, A. 2008, ApJ, 678, 116
- Shen, S., Mo, H. J., White, S. D. M., Blanton, M. R., Kauffmann, G., Voges, W., Brinkmann, J., & Csabai, I. 2003, MNRAS, 343, 978
- Soria, R., Fabbiano, G., Graham, A. W., Baldi, A., Elvis, M., Jerjen, H., Pellegrini, S., & Siemiginowska, A. 2006a, ApJ, 640, 126
- Soria, R., Graham, A. W., Fabbiano, G., Baldi, A., Elvis, M., Jerjen, H., Pellegrini, S., & Siemiginowska, A. 2006b, ApJ, 640, 143
- Tremaine, S. et al. 2002, ApJ, 574, 740
- Trenti, M., Ardi, E., Mineshige, S., & Hut, P. 2007, MNRAS, 374,
- Tundo, E., Bernardi, M., Hyde, J. B., Sheth, R. K., & Pizzella, A. 2007, ApJ, 663, 53
- Ulvestad, J. S., Greene, J. E., & Ho, L. C. 2007, ApJ, 661, L151
- Umbreit, S., Fregeau, J. M., & Rasio, F. A. 2009, arXiv:0910.5293
- van der Marel, R. P., & Anderson, J. 2010, ApJ, 710, 1063
- Van Wassenhove, S., Volonteri, M., Walker, M. G., & Gair, J. R. 2010, MNRAS, 408, 1139
- Volonteri, M. 2007, ApJ, 663, L5
- Volonteri M., Lodato G., Natarajan P., 2008, MNRAS, 383, 1079
- Volonteri, M. & Natarajan, P. 2009, MNRAS, 400, 1911
- Walker, M. G., Mateo, M., Olszewski, E. W., Peñarrubia, J., Wyn Evans, N., & Gilmore, G. 2009, ApJ, 704, 1274

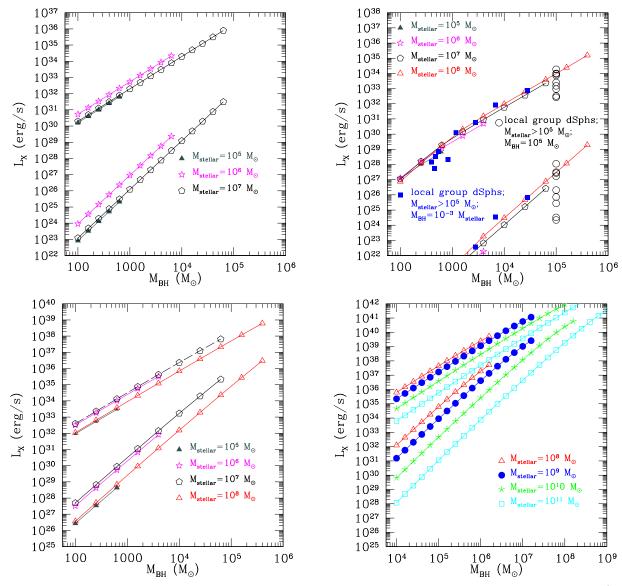


FIG. 6.— X-ray luminosity of massive black holes in different stellar systems, assuming a radiatively efficient accretion flow (top series of curves) and a radiatively inefficient accretion flow (bottom series of curves). The wind velocity is $v_{\rm wind} = 50 \,\rm km \, s^{-1}$. Top-left: globular clusters. Top-right: dwarf spheroidals. (Squares: luminosity we derive for dSphs with stellar mass > 10⁵ M_☉ assuming massive black holes with mass 10^{-3} times the stellar mass, and using dynamical masses and radii from Walker et al. 2009. Open circles: luminosity a $M_{\rm BH} = 10^5 \,\rm M_{\odot}$ massive black hole would have in the same galaxies). Bottom-left: nuclear clusters. Bottom-right: early-type galaxies. Gray filled triangles: $M_{\rm stellar} = 10^5 \,M_{\odot}$; magenta stars: $M_{\rm stellar} = 10^6 \,M_{\odot}$; black pentagons: $M_{\rm stellar} = 10^7 \,M_{\odot}$; red empty triangles: $M_{\rm stellar} = 10^8 \,M_{\odot}$; blue dots: $M_{\rm stellar} = 10^9 \,M_{\odot}$; green asterisks: $M_{\rm stellar} = 10^{10} \,M_{\odot}$; cyan squares: $M_{\rm stellar} = 10^{11} \,M_{\odot}$. We have assumed $M_{\rm stellar} = 10^5 - 10^7 \,M_{\odot}$ for globular clusters; $M_{\rm stellar} = 10^5 - 10^7 \,M_{\odot}$ for globular clusters; $M_{\rm stellar} = 10^5 - 10^7 \,M_{\odot}$ for early type galaxies, limiting our investigation to the mass ranges probed by Shen et al., Walker et al. and Seth et al.

-. 2010, ApJ, 710, 886

