Microscopic reasoning for the non-linear stochastic models of long-range memory

A. Kononovicius, V. Gontis*

Vilnius University, Institute of Theoretical Physics and Astronomy, A. Goštauto 12, 01108 Vilnius, Lithuania

Abstract

We extend Kirman's model by introducing variable event time scale. The proposed flexible time scale is equivalent to the variable trading activity observed in financial markets. Stochastic version of the extended Kirman's agent based model is compared to the non-linear stochastic model of long-range memory in financial markets. Agent based model providing matching macroscopic description serves as a microscopic reasoning of the earlier proposed stochastic model exhibiting power law statistics.

Keywords: microfoundations, agent based models, stochastic models, financial markets, long-range memory

1. Introduction

Computational modeling of complex systems [1] has become a rapidly developing method of doing science [2]. This approach is indispensable when microscopic nature of interactions is unambiguously defined. Nevertheless in the prevailing majority of social systems microscopic nature of interactions has to be deduced from the macroscopic behavior of the whole system.

There are two major types of financial market models - microscopic, most usually agent based, and macroscopic, usually based on stochastic calculus as most common choice in phenomenological description of complex systems. Agent based models (ex. [3, 4, 5]) come from the basic ideas about behavior inside the system. Resulting models can be rather simple [5] or not so [4]. No matter the complexity of description there are still no agent based models, which would be able to sufficiently mimic empirical data [3]. In contrast, stochastic models (ex. [6, 7]) are being derived directly from the empirical data, thus reproducing observed statistical features, so-called stylized facts [8, 9]. The drawback of stochastic models is the lack of direct insights into the microscopic nature of replicated dynamics. Bridging between these two very different approaches one could propose model successful in both - theory and practice.

^{*}Corresponding author

 $[\]label{lem:email$

Top-down approach, starting from stochastic and moving towards agent based models, seems to be a very formidable task, as macro-behavior of complex system can not be understood as simple superposition of varying micro-behaviors. In case of sophisticated agent based models [3] bottom-up approach provides too many opportunities. But there is a wide selection of rather simple agent based models (ex. [5]), whose stochastic treatment can be directly obtained from the microscopic description [10].

In this contribution we consider the opportunity to generalize Kirman's ant colony model [5] with the intention to modify microscopic approach to the financial market [10] reproducing main stylized facts of this complex system. In Section 2 we briefly introduce Kirman's ant colony model, propose its generalization and derive stochastic model for population dynamics. Next, in Section 3, we introduce return, modulating return and propose single stochastic model for the modulating return. In Section 4 we compare generalized Kirman's model with stochastic description of financial markets analyzed in [7, 11]. Conclusion and discussion of future prospects are given in Section 5.

2. Kirman's model and its stochastic treatment

In his seminal paper, [5], Kirman noticed that entomologists and economists observe similar patterns in rather different systems. If there are two identical food sources available to ants in a colony, majority of ants still tend to use only a single food source at any given time. Furthermore, switches to the new food source occur despite the fact that food sources remain identical.

Interestingly enough human crowd behavior tends to be quite similar, at least in statistical sense. There are observations that majority of people tend to choose more popular product, than less popular, despite both being of a similar quality. The article [5] also cites numerous works, which speculate that herding behavior might be related to the endogenous fluctuations of asset price.

Taking discussed empirical observations into account Kirman proposed a Markovian chain with the following transition probabilities:

$$p(X \to X + 1) = (N - X)(\sigma_1 + hX)\Delta t, \tag{1}$$

$$p(X \to X - 1) = X[\sigma_2 + h(N - X)]\Delta t, \tag{2}$$

where N is a total number of agents (i.e. ants, traders or etc.) in the system (i.e. colony, market or etc.), X is a number of agents choosing one option (i.e. food source, trading strategy), while N-X use another option, Δt is a very short time step, for which $p(X \to X+1)+p(X \to X-1) \leq 1$ holds. In the above transition probabilities h terms describe herding behavior, as intrinsic property of agents themselves. While σ_i terms describe individual transitions, which are assumed to be motivated by the attractiveness of the other option.

Kirman also gathered empirical evidence that the aforementioned behavioral patterns are observed in ant colonies with very different populations - from tens to millions of ants. This is most probably true in socio-economic scenarios. Thus it would be convenient to obtain a model description in the continuous limit, i.e. unrelated to N. One can assume

that N approaches infinity securing continuity of $x = \frac{X}{N}$, in such case transition rates are expressed as follows:

$$\pi^{+}(x) = (1-x)\left[\frac{\sigma_1}{N} + hx\right], \tag{3}$$

$$\pi^{-}(x) = x \left[\frac{\sigma_2}{N} + h(1-x) \right]. \tag{4}$$

Evidently the above are related to the original transition probabilities, Eqs. (1) and (2), as $p(X \to X \pm 1) = N^2 \pi^{\pm}(x) \Delta t$.

Using one-step process formalism [12] one can compactly express Master equation via one-step operators, \mathbf{E} and \mathbf{E}^{-1} :

$$\partial_t \omega(x,t) = N^2 \left\{ (\mathbf{E} - 1)[\pi^-(x)\omega(x,t)] + (\mathbf{E}^{-1} - 1)[\pi^+(x)\omega(x,t)] \right\}.$$
 (5)

As one-step operators act on continuous functions one can expand them using Taylor series up to the second order terms. After doing so one would obtain Fokker-Plank equation:

$$\partial_t \omega(x,t) = -\partial_x [A(x)\omega(x,t)] + \frac{1}{2}\partial_x^2 [B(x)\omega(x,t)], \tag{6}$$

where in the limit of large N,

$$A(x) = N(\pi^{+}(x) - \pi^{-}(x)) = \sigma_1(1 - x) - \sigma_2 x, \tag{7}$$

$$B(x) = \pi^{+}(x) + \pi^{-}(x) = 2hx(1-x) + \frac{\sigma_{1}}{N}(1-x) + \frac{\sigma_{2}}{N}x \approx 2hx(1-x).$$
 (8)

This Fokker-Planck equation corresponds to the stochastic differential equation [13]:

$$dx = \left[\varepsilon_1(1-x) - \varepsilon_2 x\right] dt_s + \sqrt{2x(1-x)} dW_s, \tag{9}$$

where we have introduced dimensionless time scale, $t_s = ht$, and accordingly scaled the original model's parameters, $\varepsilon_i = \frac{\sigma_i}{h}$. Eq. (9), in non-dimensionless form, was originally derived in slightly different manner by Alfarano et al. in [10].

3. Stochastic Kirman's model for return in the financial markets

As Kirman's model describes two state dynamics one must define two types of agents acting inside the market in order to relate Kirman's model to financial markets. Currently, the most common choice is assuming that agents can be either fundamentalists or noise traders [3].

Fundamentalists are assumed to be long term investors who have fundamental knowledge, which is quantified as fundamental price, $P_f(t)$, of the traded stock. Thus their excess demand, $D_f(t)$, is shaped by their long term expectations [10]:

$$D_f(t) = N_f(t) \ln \frac{P_f(t)}{P(t)}, \tag{10}$$

where $N_f(t)$ is a number of fundamentalists inside the market and P(t) is a current market price. Being long term investors fundamentalists assume that P(t) will converge towards $P_f(t)$ at least in a long run. Therefore if $P_f(t) > P(t)$, fundamentalists will expect that P(t)will grow in future and consequently they will buy the stock $(D_f(t) > 0)$. In the opposite case, $P_f(t) < P(t)$, they will expect decrease of P(t) and for this reason they will sell the stock $(D_f(t) < 0)$.

Noise traders on the other hand are short term investors who estimate future price based on its recent movements. As there is a wide selection of technical trading strategies, one can simply assume that average noise traders demand is based on the mood, $\xi(t)$, [10]:

$$D_c(t) = -r_0 N_c(t) \xi(t), \tag{11}$$

where $D_c(t)$ is a total excess demand of noise trader group, $N_c(t)$ is a number of chartist inside the market and r_0 can be seen as a relative noise trader impact factor.

Price and, later, return can be introduced into the model by applying Walrassian scenario. One can assume that trading in the market occurs trough the market maker, who sets a fair price. As fair price should stabilize market, sum of all groups' excess demands must be equal to zero:

$$D_f(t) + D_c(t) = N_f(t) \ln \frac{P_f(t)}{P(t)} - r_0 N_c(t) \xi(t) = 0,$$
(12)

$$P(t) = P_f(t) \exp \left[r_0 \frac{N_c(t)}{N_f(t)} \xi(t) \right], \tag{13}$$

where without loosing generality one can assume that fundamental price remains constant, $P_f(t) = P_f$. Therefore return in selected time window T is given by:

$$r(t) = \ln \frac{P(t)}{P(t-T)} = r_0 \left[\frac{x(t)}{1 - x(t)} \xi(t) - \frac{x(t-T)}{1 - x(t-T)} \xi(t-T) \right], \tag{14}$$

where we have set that $\frac{N_c(t)}{N} = x$ and $\frac{N_f(t)}{N} = 1 - x$. Alfarano et al. simplified the above by assuming that x(t) is slower process than $\xi(t)$ [10], obtaining adiabatic approximation of return:

$$r(t) = r_0 \frac{x(t)}{1 - x(t)} \zeta(t), \tag{15}$$

where $\zeta(t) = \xi(t) - \xi(t-T)$. If $\zeta(t)$ is modeled using spin-noise model, as in [10], then $\frac{x(t)}{1-x(t)}$ can be seen as a measure of volatility. absolute return.

Besides directly linking Kirman dynamics to the financial market scenario, we see a possibility to extend Kirman's model by using financial markets as an inspiration. It is known that trading activity (i.e. event rate) in financial markets is non-constant, while the original Kirman's transition probabilities, Eqs. (1) and (2), assume that agents meet (i.e. events occur) at a constant rate. As derivation of stochastic differential equation does not

depend on the explicit form of $\pi^{\pm}(x)$ (see previous section), we can easily introduce our extension directly to the Eq. (9):

$$dx = \left[\varepsilon_1(1-x) - \frac{\varepsilon_2 x}{\tau(x)}\right] dt_s + \sqrt{\frac{2x(1-x)}{\tau(x)}} dW_s, \tag{16}$$

where $\tau(x)$ adjusts time scale, of microscopic events, according to the current macroscopic system state, x. Note that ε_1 is not divided by $\tau(x)$ - it is a consequence of assumed rationality of fundamentalists, namely their individual behavior should not be influenced by the current trades.

Using Ito formula for variable substitution, which can be found in [13], one can obtain stochastic differential equation for absolute return, $y = \frac{x(t)}{1-x(t)}$:

$$dy = \left[\varepsilon_1 + y \frac{2 - \varepsilon_2}{\tau(y)}\right] (1 + y) dt_s + \sqrt{\frac{2y}{\tau(y)}} (1 + y) dW_s.$$
 (17)

Note that absolute return, y in the above, serves as a measure of volatility in the financial markets. It is known that volatility has long-range memory and correlates with trading activity and has probability density function with power law tail [8].

4. Comparison with selected stochastic models

In this contribution we study the case of $\tau(y) = y^{-\alpha}$. This selection might be backed by the fact that trading activity has positive correlation with volatility. In such case obtained stochastic differential equation, Eq. (17), in the limit of $y \gg 1$ is very similar to the stochastic models discussed in [7, 11].

In series of papers, see [11] for the most recent discussion and relevant past references, stochastic differential equation,

$$dy = \left(\eta - \frac{\lambda}{2}\right) y^{2\eta - 1} dt + y^{\eta} dW, \tag{18}$$

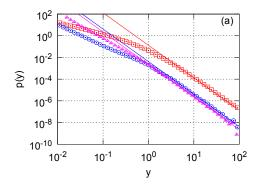
was introduced as a class of stochastic differential equations providing solutions with power law statistics. It was shown that spectral density of stochastic variable defined by Eq. (18) is a power law:

$$S(f) \sim \frac{1}{f^{\beta}}, \quad \beta = 1 + \frac{\lambda - 3}{2(\eta - 1)}.$$
 (19)

Stationary probability density function p(y) of the aforementioned variable y is a power law as well

$$p(y) \sim y^{-\lambda}. (20)$$

Note that one has to introduce diffusion restriction, at least from the side of small values, of y in Eq. (18).



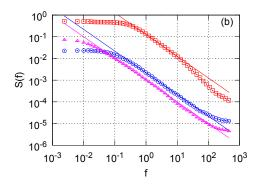


Figure 1: Numerically calculated PDF (a) and power spectral density (b) in three distinct cases, $\alpha = 0$ (red squares), $\alpha = 1$ (blue circles) and $\alpha = 2$ (magenta triangles), of variable y defined by Eq. (17). Other model parameters were set as follows: $\varepsilon_1 = 0$, $\varepsilon_2 = 2 - \alpha$. Solid curves are analytical fits, Eqs. (24) and (25), for modelic results: (a) $\lambda = 3$ (red, blue, magenta), (b) $\beta = 1$ (red, blue, magenta).

In the limit of large $y, y \gg 1$, we can consider only the highest powers in Eq. (17). In such case Eq. (17) becomes:

$$dy = (2 - \varepsilon_2)y^{2+\alpha}dt_s + \sqrt{2y^{3+\alpha}}dW_s.$$
 (21)

Direct comparison of Eqs. (18) and (21) gives:

$$\eta = \frac{3+\alpha}{2},$$

$$\lambda = \varepsilon_2 + \alpha + 1.$$
(22)

$$\lambda = \varepsilon_2 + \alpha + 1. \tag{23}$$

Consequently we expect stochastic variable y defined by Eq. (17) to have power law stationary probability density function,

$$p(y) \sim y^{-\varepsilon_2 - \alpha - 1},$$
 (24)

and power law spectral density,

$$S(f) \sim \frac{1}{f^{\beta}}, \quad \beta = 1 + \frac{\varepsilon_2 + \alpha - 2}{1 + \alpha}.$$
 (25)

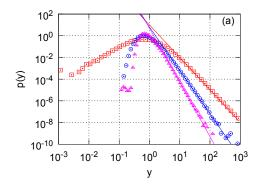
By using explicit form of spectral density, Eq. (25), we have reproduced 1/f noise in three distinct cases of Eq. (17) (see Fig. 1).

If we linearize drift function of Eq. (17) with the respect to return (i.e. set $\varepsilon_2 = 2$), we obtain stochastic differential equation (once again in the limit $y \gg 1$),

$$dy = \varepsilon_1 y dt_s + \sqrt{2y^{3+\alpha}} dW_s. \tag{26}$$

which is similar to the generalized CEV process considered in [7]:

$$dy = aydt + by^{\eta}dW, (27)$$



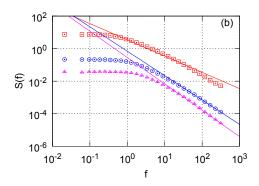


Figure 2: Numerically calculated PDF (a) and power spectral density (b) of y defined by Eq. (17) with linear drift function in three distinct cases, $\alpha = 0$ (red squares), $\alpha = 1$ (blue circles) and $\alpha = 2$ (magenta triangles). Model parameters were set as follows: $\varepsilon_1 = 2$, $\varepsilon_2 = 2$. Solid curves are analytical fits, Eqs. (28) and (29), for modelic results: (a) $\lambda = 3$ (red), $\lambda = 4$ (blue), $\lambda = 5$ (magenta), (b) $\beta = 1$ (red), $\beta = 1.5$ (blue), $\beta = 1.66$ (magenta).

which is noted to be a special case of Eq. (18), when exponential restriction of diffusion is applied. Though comparison with this special case is important on its own as this equation generalizes some stochastic models used in risk management. Theoretical prediction of PDF and spectral density for y defined by Eq. (27), is given by [7]:

$$p(y) \sim y^{-3-\alpha},\tag{28}$$

$$p(y) \sim y^{-3-\alpha}, \tag{28}$$

$$S(f) \sim \frac{1}{f^{\beta}}, \quad \beta = 1 + \frac{\alpha}{1+\alpha}, \tag{29}$$

where we have used previously set relation between model parameters η and α , Eq. (22). As one can see in Fig. 2 these predictions are also correct for y defined by Eq. (17), in case of $\varepsilon_2 = 2$.

5. Conclusions and future work

In this contribution we have started from a simple agent based model and obtained stochastic model for absolute return, Eq. (17). We found that obtained macroscopic model of absolute return is similar, in the limit of large values, $y \gg 1$, to the empirically derived stochastic models considered in [7, 11]. We have backed discussed analytical insights numerically - analytical predictions obtained in [7, 11] fit modelic results very well.

As considered stochastic model, Eq. (17), was obtained from Kirman's agent based model, Kirman dynamics can be seen as a microscopic explanation of some very general non-linear stochastic models and, thus, statistical properties, namely long-range memory and fat tails, observed in actual financial markets. The exponents of power law statistics, λ and β , can be adjusted by introducing feedback between the macroscopic system state, y, and the rate of microscopic events $1/\tau(y)$, where $\tau(y) = y^{-\alpha}$.

Basing ourselves on this simple model we can further work on replication of more sophisticated statistical properties of return, namely fractured spectral density, and modeling of trading activity.

References

- [1] M. Waldrop, Complexity: The emerging order at the edge of order and chaos, Simon and Schuster, New York, 1992.
- [2] R. Axelrod, Advancing the art of simulation in the social sciences, Complexity 3 (2) (1998) 16–32.
- [3] M. Cristelli, L. Pietronero, A. Zaccaria, Critical overview of agent-based models for economics, in: Proceedings of the School of Physics "E. Fermi", course CLXXVI, Varenna, 2010.
- [4] T. Lux, M. Marchesi, Scaling and criticality in a stochastic multi-agent model of a financial market, Nature 397 (1999) 498–500.
- [5] A. P. Kirman, Ants, rationality, and recruitment, Quarterly Journal of Economics 108 (1993) 137–156.
- [6] V. Gontis, J. Ruseckas, A. Kononovicius, A non-linear stochastic model of return in financial markets, in: C. Myers (Ed.), Stochastic Control, Scyio, 2010.
 - URL http://www.intechopen.com/articles/show/title/a-non-linear-double-stochastic-model-of-return
- [7] S. Reimann, V. Gontis, M. Alaburda, Interplay between positive feedback in the generalized cev process, Physica A 390 (8) (2011) 1393–1401.
 - URL http://arxiv.org/abs/1008.0568
- [8] R. Cont, Empirical properties of asset returns: Stylized facts and statistical issues, Quantitave Finance 1 (2001) 1–14.
- [9] J. P. Bouchaud, M. Potters, Theory of financial risks and derivative pricing, Cambridge University Press, New York, 2004.
- [10] S. Alfarano, T. Lux, F. Wagner, Estimation of agent-based models: The case of an asymmetric herding model, Computational Economics 26 (1) (2005) 19–49.
- [11] J. Ruseckas, B. Kaulakys, 1/f noise from nonlinear stochastic differential equations, Physical Review E 81 (2010) 031105.
 URL http://arxiv.org/abs/1002.4316
- [12] N. G. van Kampen, Stochastic process in Physics and Chemistry, North Holland, Amsterdam, 1992.
- [13] C. W. Gardiner, Handbook of stochastic methods, Springer, Berlin, 1997.