Sub-Kelvin Parametric Feedback Cooling of a Laser-Trapped Nanoparticle

Jan Gieseler¹, Bradley Deutsch³, Romain Quidant^{1,2} and Lukas Novotny³

¹ ICFO-Institut de Ciencies Fotoniques, Mediterranean Technology Park, 08860 Castelldefels (Barcelona), Spain

² ICREA-Institució Catalana de Recerca i Estudis Avançats, 08010 Barcelona, Spain and

³ Institute of Optics, University of Rochester, Rochester, NY 14627, USA

(Dated: July 23, 2018)

We optically trap a single nanoparticle in high vacuum and cool its three spatial degrees of freedom by means of active parametric feedback. Using a *single* laser beam for both trapping and cooling we demonstrate a temperature compression ratio of four orders of magnitude. The absence of a clamping mechanism provides robust decoupling from the heat bath and eliminates the requirement of cryogenic precooling. The small size and mass of the nanoparticle yield high resonance frequencies and high Q-factors along with low recoil heating, which are essential conditions for ground state cooling and for low decoherence. The trapping and cooling scheme presented here opens new routes for testing quantum mechanics with mesoscopic objects and for ultrasensitive metrology and sensing.

PACS numbers: 42.50.Wk, 62.25.Fg, 07.10.Pz

The interaction between light and matter sets ultimate limits on the accuracy of optical measurements. Vladimir B. Braginsky predicted that the finite response time of light in an optical interferometer can lead to mechanical instabilities [1] and impose limits on the precision of laser-based gravitational interferometers. Later, it was demonstrated that this "dynamic backaction mechanism" can be used to reduce the oscillation amplitude of a mechanical system and to effectively cool it below the temperature of the environment [2–7] and even to its quantum ground state [8]. In addition to the fascinating possibility of observing the quantum behavior of a mesoscopic system, many applications have been proposed for such systems ranging from detection of exotic forces [9-11] to the generation of non-classical states of light and matter [12, 13].

Most of the mechanical systems studied previously are directly connected to their thermal environment, which imposes limits to thermalization and decoherence. As a consequence, clamped systems require cryogenic A laser-trapped particle in ultrahigh vacuum, by contrast, has no physical contact to the environment [14, 15], which makes it a promising system for ground state cooling even at room temperatures [12, 13]. Cooling of micron-sized particles to milli-Kelvin temperatures has recently been achieved by applying an active optical feedback inspired by atom cooling experiments [16]. A particle is trapped by two counter-propagating beams and cooling is performed with three additional laser beams via radiation pressure. However, because light scattering leads to recoil heating there is a limit for the lowest attainable temperature. Eliminating recoil heating as the limiting factor for ground state cooling requires considerably smaller mechanical systems, such as single dielectric nanoparticles [12, 13]. Here we demonstrate for the first time optical trapping in high vacuum of a fused silica nanoparticle of radius $R \sim 70 \,\mathrm{nm}$. Additionally,

we employ a novel cooling scheme based on the optical gradient force to cool its motional degrees of freedom from room temperature to $\sim 50\,\mathrm{mK}$ (compression factor of $\sim 10^4$).

In our experiments we use a laser beam of wavelength $\lambda=1064\,\mathrm{nm}$ ($\sim100\,\mathrm{mW}$), focused by an NA=0.8 lens mounted in a vacuum chamber. A single nanoparticle is trapped by means of the optical gradient force, which points towards the center of the trap for all translational degrees of the nanoparticle (c.f. Fig. 1). For particles much smaller than the wavelength, the polarizability scales as $\alpha \propto R^3$ and the gradient force dominates over the scattering force. Scattered light from the particle is measured interferometrically with three separate photodetectors that render the particle's motion in the

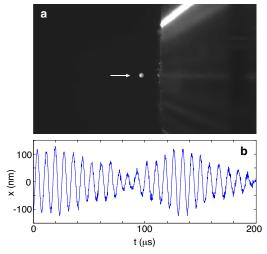


FIG. 1: **Trapping of a nanoparticle.** (a) Photograph of light scattered from a trapped silica nanoparticle (arrow). The object to the right is the outline of the objective that focuses the trapping laser. (b) Time trace of the particle's x coordinate (transverse to the optical axis) at 2 mBar pressure.

x, y, and z directions. This phase-sensitive detection scheme makes use of balanced detection and yields a noise floor of $\sim 1.2\,\mathrm{pm}/\sqrt{\mathrm{Hz}}$. Fig. 1 shows a photograph of a trapped nanoparticle along with a typical time trace of the particle's x coordinate. Trapping times of more 60 hours have been achieved at pressures below $10^{-5}\,\mathrm{mBar}$ indicating that the particle's internal temperature does not affect the center of mass motion and that melting of the particle is not a concern.

To control and stabilize the particle's motion in the optical trap we implemented an active feedback loop. All three spatial degrees of freedom are controlled with the same laser used for trapping. To cool the centerof-mass motion of the particle we employ a parametric feedback scheme, similar to parametric amplification of laser fields [17] and stabilization of nanomechanical oscillators [18]. After trapping a single nanoparticle at ambient temperature and pressure we evacuate the vacuum chamber in order to reach the desired vacuum At ambient pressure the particle's motion is dominated by the viscous force (Stokes force) due to the random impact of gas molecules. However, as shown in Fig. 1(b), the inertial force dominates in a vacuum of a few millibars as the particle's motion becomes ballistic [19].

Parametric feedback is activated as soon as we enter the ballistic regime. In a time-domain picture, the feedback loop hinders the particle's motion by increasing the trap stiffness whenever the particle moves away from the trap center and reducing it when the particle falls back toward the trap. In the frequency domain, this corresponds to a modulation at twice the trap frequency with an appropriate phase shift. Our parametric feedback is fundamentally different from previous active feedback schemes based on radiation pressure [20]. Radiation pressure acts only along the direction of beam propagation and therefore requires a separate cooling laser for every oscillation direction [16]. In contrast, the gradient force points towards the center of the trap, thus allowing us to cool all three directions with a single laser beam.

Fig. 2 illustrates our parametric feedback mechanism. To obtain a signal at twice the oscillation frequency we multiply the particle's position x(t) with it's time derivative. The resulting signal $x(t)\dot{x}(t)$ is then phase-shifted by a controlled amount in order to counteract the particle's oscillation. Note that depending on the latency of the feedback loop we can achieve damping or amplification of the particle's oscillation. In the absence of active feedback, the particle's oscillation naturally locks to the modulation phase in such a way as to achieve amplification [17]. Cooling therefore requires active feedback to adjust the modulation phase constantly.

In our cooling scheme, frequency doubling and phase

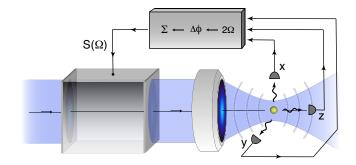


FIG. 2: Principle of parametric feedback cooling. The center-of-mass motion of a laser-trapped nanoparticle in ultrahigh vacuum is measured interferometrically with three detectors, labeled x, y, and z. Each detector signal is frequency doubled and phase shifted. The sum of these signals is used to modulate the intensity of the trapping beam.

shifting is done independently for each of the photodetector signals x, y and z. Since the three directions are spectrally separated (see Fig. 3b), there is no cross-coupling between the three signals, that is, modulating one of the signals does not affect the other signals. Therefore, it is possible to sum up all three feedback signals and use the result to drive a single Pockels cell that modulates the power P of the trapping laser. Thus, using a single beam we are able to effectively cool all spatial degrees of freedom.

For small oscillation amplitudes, the trapping potential is harmonic and the three spatial dimensions are decoupled. Each direction can be characterized by a frequency Ω_0 , which is defined by the particle mass m and the trap stiffness $k_{\rm trap}$ as $\Omega_0 = \sqrt{k_{\rm trap}/m}$. The equation of motion for the particle's motion in x direction (polarization direction) is

$$\ddot{x}(t) + \Gamma_0 \dot{x}(t) + \Omega_0^2 x(t) = \frac{1}{m} [F_{\text{fluct}}(t) + F_{\text{opt}}(t)], (1)$$

where $F_{\rm fluct}$ is a random Langevin force that satisfies $\langle F_{\rm fluct}(t) F_{\rm fluct}(t') \rangle = 2m\Gamma_0 \, k_B T \, \delta(t-t')$ according to the fluctuation-dissipation theorem. $F_{\rm opt}(t) = \Delta k_{\rm trap}(t) \, x(t)$ is a time-varying, non-conservative optical force introduced by parametric feedback. It leads to shifts $\delta\Gamma$ and $\delta\Omega$ in the particle's natural damping rate Γ_0 and oscillation frequency Ω_0 , respectively. Similar equations and considerations hold for the particle's motion in y and z directions.

We first consider the particle's dynamics with the feedback loop deactivated. For small oscillation amplitudes, the particle experiences a harmonic trapping potential with a trap stiffness $k_{\rm trap}$, which is a linear function of P. In the paraxial and dipole approximations (small particle limit, weak focusing) the transverse trap stiffness is calculated as

$$k_{\text{trap}} = 4\pi^3 \frac{\alpha P}{c\varepsilon_o} \frac{\text{NA}^4}{\lambda^4},$$
 (2)

where NA is the numerical aperture of the focused beam, λ is the wavelength, and α is the particle polarizability. A similar expression holds for the longitudinal trap stiffness. For the parameters used in our experiments we find that the particle's oscillation frequency in x direction is $f_0^{(x)} = (k_{\rm trap}/m)^{1/2}/(2\pi) = 120\,{\rm kHz}$. For the axial oscillation frequency we find $f_0^{(z)} = 37\,{\rm kHz}$ and for the y direction we measure $f_0^{(y)} = 134\,{\rm kHz}$. The different oscillation frequencies in x and y directions originate from the symmetry of the laser focus [21]. The linear dependence of the trap stiffness on laser power has been verified for all three directions and is shown in Fig. 3(a). In Fig. 3(b) we show the spectral densities of the x, y, and z motions recorded at a pressure of $P_{\rm gas} = 6.3\,{\rm mBar}$.

Once a particle has been trapped, the interaction with the background gas thermalizes its energy with the environment and, according to the fluctuation-dissipation theorem, damps the particle's motion with the rate Γ_0 in Eq. (1). From kinetic theory we find that [16, 22]

$$\Gamma_0 = \frac{6\pi\eta R}{m} \frac{0.619}{0.619 + \text{Kn}} (1 + c_K) ,$$
 (3)

where $c_K = 0.31 \text{Kn}/(0.785 + 1.152 \text{Kn} + \text{Kn}^2)$, η is the viscosity coefficient of air and $\text{Kn} = \bar{l}/R$ is the Knudsen number. When the mean free path $\bar{l} \propto 1/P_{\text{gas}}$ is much larger than the radius of the particle, Γ_0 becomes proportional to P_{gas} . Fig. 4 shows the measured value of Γ_0 for all three directions as a function of pressure. For a pressure of $P_{\text{gas}} = 10^{-5} \, \text{mBar}$ we measure a

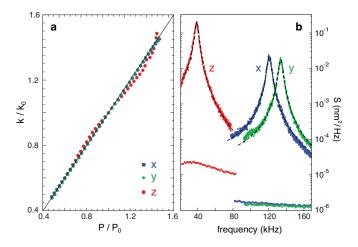


FIG. 3: Trap stiffness and spectral densities. (a) Normalized trap stiffness in the $x,\,y,\,$ and z directions as a function of normalized laser power. Dots are experimental data and the solid line is a linear fit. (b) Spectral densities of the $x,\,y,\,$ and z motions. The trapped particle has a radius of $R=69\,\mathrm{nm}$ and the pressure is $P_{\mathrm{gas}}=6.3\,\mathrm{mBar}$. The resonance frequencies are $f_0=37\,\mathrm{kHz},\,120\,\mathrm{kHz}$ and $134\,\mathrm{kHz},\,$ respectively. The dashed curves are fits according Eq. (4) and the data on the bottom correspond to the noise floor.

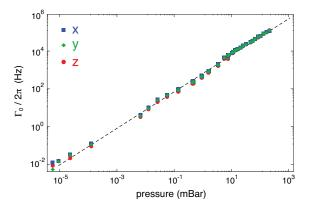


FIG. 4: Damping rate as a function of gas pressure. The damping rate Γ_0 decreases linearly with pressure P_{gas} . The dashed line is a fit according to Eq. (3).

damping of $\Gamma_0 = 10 \,\mathrm{mHz}$, which corresponds to an unprecedented quality factor of $Q = 10^7$. In ultrahigh vacuum ($P_{\mathrm{gas}} = 10^{-9} \,\mathrm{mBar}$), the quality factor will reach values as high as $Q \sim 10^{11}$.

Activation of the parametric feedback loop gives rise to additional damping $\delta\Gamma$ and a frequency shift $\delta\Omega$. The resulting spectral line shapes are defined by the power spectral density $S_x(\Omega)$, which follows from Eq. (1) as

$$S_{x}(\Omega) = \int_{-\infty}^{\infty} \langle x(t)x(t-t')\rangle e^{-i\Omega t'} dt'$$

$$= \frac{\Gamma_{0} k_{B} T / (\pi m)}{([\Omega_{0} + \delta\Omega]^{2} - \Omega^{2})^{2} + \Omega^{2} [\Gamma_{0} + \delta\Gamma]^{2}}.$$
(4)

Integrating both sides over Ω yields the mean square displacement

$$\langle x^2 \rangle = \langle x(0) x(0) \rangle = \frac{k_B T}{m(\Omega_0 + \delta \Omega)^2} \frac{\Gamma_0}{\Gamma_0 + \delta \Gamma} .$$
 (5)

According to the equipartition principle, the center-of-mass temperature $T_{\rm cm}$ follows from $k_{\rm B}$ $T_{\rm cm} = m (\Omega_0 + \delta\Omega)^2 \langle x^2 \rangle$. Considering that $\delta\Omega \ll \Omega_0$ we obtain

$$T_{\rm cm} = T \frac{\Gamma_0}{\Gamma_0 + \delta \Gamma} \,, \tag{6}$$

where T is the equilibrium temperature in the absence of the parametric feedback ($\delta\Gamma=0$). Thus, the temperature of the oscillator can be raised or lowered, depending on the sign of $\delta\Gamma$ in Eq. (6).

The experimental results of parametric feedback cooling are shown in Fig. 5, which depicts the dependence of the center-of-mass temperature $T_{\rm cm}$ on pressure. The cooling action of the feedback loop competes with reheating due to collisions with air molecules, ultimately setting a minimum achievable temperature for each pressure value. Since the area under the lineshape defined in Eq. (4) is proportional to $T_{\rm cm}$, feedback cooling not

only increases the linewidth but also lowers the signal amplitude until it reaches the noise floor. Nevertheless, we are able to reach temperatures of $T_{\rm cm} \sim 50\,\rm mK$ while maintaining the particle in the trap.

The here introduced trapping and cooling technique represents an important step towards ground state cooling. In the quantum limit, a mechanical oscillator exhibits discrete states separated in energy by $\hbar(\Omega_0 + \delta\Omega) \sim \hbar\Omega_0$. The mean thermal occupancy is

$$\langle n \rangle = \frac{k_B T_{\rm cm}}{\hbar \Omega_0} \,. \tag{7}$$

In order to resolve the quantum ground state we require $\langle n \rangle < 1$. For a 120 kHz oscillator, this condition implies $T_{\rm cm} \sim 6 \,\mu{\rm K}$. According to Eq. (6), a low pressure implies a low damping rate and thus, extrapolating Fig. 5a, we find that this temperature will be reached at ultrahigh vacuum $(10^{-11} \,\mathrm{mBar})$, provided that the particle oscillation can be measured and the feedback remains operational. Alternatively, lower occupancy can be reached at higher pressures by an increase of the feedback gain. Laser power noise introduces fluctuations in the trap stiffness and therefore in the mechanical oscillation frequency. We believe that the resulting random phase error in the feedback loop is the current limiting factor in cooling. This phase error can be minimized by using background suppression and laser stabilization techniques [23]. The noise floor in our measurements is currently $1.2 \,\mathrm{pm}/\sqrt{\mathrm{Hz}}$.

In feedback cooling, the particle's position has to

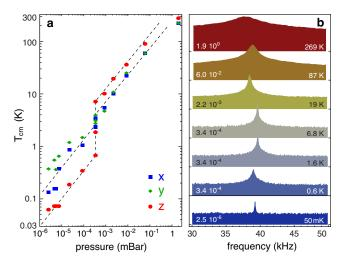


FIG. 5: Parametric feedback cooling. (a) Dependence of the center-of-mass temperature $T_{\rm cm}$ on pressure. The cooling rate (the slope of the dashed lines) is similar for the different directions x, y and z. The feedback gain has been increased at a pressure of $\sim 0.3\,\mu{\rm Bar}$ causing a kink in the curves. (b) Spectra of the z motion evaluated for different pressures and temperatures $T_{\rm cm}$. The area under the curves is proportional to $T_{\rm cm}$. The numbers in the figure indicate the pressure in mBar.

be measured in order to operate the feedback loop. Measurement uncertainty of x, y, and z introduced by shot-noise therefore limits the lowest attainable temperature $T_{\rm cm}$. The measurement accuracy is fundamentally limited by the standard quantum limit, which follows from the uncertainty principle $\Delta x \Delta p \geq \hbar/2$, where $\Delta p = \Delta n \, \hbar \, k$, Δn being the uncertainty in photon number and $k = 2 \pi / \lambda$. For shot noise $\Delta n \propto N^{1/2}$, where N is the mean photon number $N = P\Delta t / (\hbar k c)$. In terms of the bandwidth $B = 1/\Delta t$ we obtain $\Delta x > [\hbar \ c \ \lambda \ B / (8\pi \ P)]^{1/2}$. Thus, the measurement uncertainty is determined by the bandwidth B and the signal power P at the detector. For a $R \sim 70 \,\mathrm{nm}$ nanoparticle and the parameters used in our experiments we find $\Delta x \geq 6.7 \,\mathrm{pm}$, which corresponds to a centerof-mass temperature of $T_{\rm cm} = 7.1 \,\mu{\rm K}$. Thus, in absence of back action, parametric feedback should allow us to cool a laser-trapped nanoparticle close to its quantum ground state.

Evidently, the measurement uncertainty Δx can be reduced by increasing the signal power at the detector, for example by higher laser power or by using a larger particle size R and hence a larger scattering cross-section $\sigma_{\rm scatt} = k^4 |\alpha|^2/(6\pi \varepsilon_o^2)$. However, strong scattering introduces recoil heating, which destroys the coherent particle motion. In analogy to atomic trapping, the transition rate $\Gamma_{\rm recoil}$ between consecutive harmonic oscillator states is calculated as [12, 24]

$$\Gamma_{\text{recoil}} = \frac{2}{5} \left[\frac{\hbar k^2 / 2m}{\Omega_0} \right] \left[\frac{I_0 \, \sigma_{\text{scatt}}}{\hbar \omega} \right] ,$$
 (8)

where I_o is the laser intensity at the focus. The last term in brackets corresponds to the photon scattering rate. Comparing Γ_{recoil} with the frequency of a center-of-mass oscillation Ω_0 we find that in the current configuration there is only one recoil event per ~ 10 oscillations. Thus, the trapped nanoparticle can coherently evolve for many oscillation periods. The number of coherent oscillations in between recoil events N_{osc} scales with the ratio $(\lambda/R)^3$, so small particles and long wavelengths are favorable.

Our discussion highlights the tradeoff between measurement uncertainty and recoil heating. A nanoparticle of size of $R \sim 70\,\mathrm{nm}$ is a good compromise between the two limiting factors. Notice that Γ_{recoil} and the photon scattering rate differ by a factor of $\sim 10^{-9}$, and hence most of the scattered photons do not alter the center-of-mass state of the particle. The possibility of observing the particle without destroying its quantum coherence is a critical advantage over atomic trapping and cooling experiments. Finally, parametric cooling should work even without continuously tracking x(t) as long as the frequency and the phase of the center-of-mass oscillation are known.

In conclusion, we have demonstrated that an optically

trapped nanoparticle in high vacuum can be efficiently cooled in all three dimensions by a parametric feedback scheme. The parametric feedback makes use of a single laser beam and is therefore not limited by alignment inaccuracies of additional cooling lasers. Theoretical considerations show that center-of-mass temperatures close to the quantum ground state are within reach. To fully exploit the quantum coherence of a laser-trapped nanoparticle, parametric feedback cooling can be combined with passive dynamical back-action cooling [25], for example by use of optical cavities [12, 26] or electronic resonators [27]. The results shown here also hold promise for ultrasensitive detection and sensing [9]. The ultrahigh quality factors and small oscillation amplitudes yield force sensitivities on the order of $10^{-20} \,\mathrm{N}/\sqrt{Hz}$ [28], which outperforms most other ultrasensitive force measurement techniques by orders of magnitude, and can find applications for the detection of single electron or nuclear spins [29], Casimir forces and vacuum friction, phase transitions, and non-Newtonian gravity-like forces [9].

This research was funded by the U.S. Department of Energy (grant DE-FG02-01ER15204), by Fundació Privada CELLEX, and ERC-Plasmolight (# 259196). We thank Mathieu Juan and Vijay Jain for valuable input and help.

Correspondence and requests for materials should be addressed to L.N. (email: lukas.novotny@rochester.edu) or R.Q. (email: romain.quidant@icfo.es)

- V. B. Braginsky, Measurement of Weak Forces in Physics Experiments (University of Chicago Press, Chicago, 1977).
- [2] C. Höhberger Metzger and K. Karrai, "Cavity cooling of a microlever," Nature 432, 1002–1005 (2004).
- [3] P. F. Cohadon, A. Heidmann, and M. Pinard, "Cooling of a mirror by radiation pressure," Phys. Rev. Lett. 83, 3174–3177 (1999).
- [4] O. Arcizet, P. F. Cohadon, T. Briant, M. Pinard, and A. Heidman, "Radiation-pressure cooling and optomechanical instability of a micromirror," Nature 444, 71–74 (2006).
- [5] S. Gigan, H. R. Bohm, M. Paternostro, F. Blaser, G. Langer, J. B. Hertzberg, K. C. Schwab, D. Bauerle, M. Aspelmeyer, and A. Zeilinger, "Self-cooling of a micromirror by radiation pressure," Nature 444, 67–70 (2006).
- [6] A. Schliesser, P. Del'Haye, N. Nooshi, K. J. Vahala, and T. J. Kippenberg, "Radiation pressure cooling of a micromechanical oscillator using dynamical backaction,," Phys. Rev. Lett. 97, 243905 (2006).
- [7] K. Usami, A. Naesby, T. Bagci, B. M. Nielsen, J. Liu, S. Stobbe, P. Lodahl, and E. S. Polzik, "Optical cavity cooling of mechanical modes of a semiconductor

- nanomembrane," Nature Physics 8, 168–172 (2012).
- [8] J. Chan, T. P. M. Alegre, A. H. Safavi-Naeini, J. T. Hill, A. Krause, S. Gröblacher, M. Aspelmeyer, and O. Painter, "Laser cooling of a nanomechanical oscillator into its quantum ground state," Nature 478, 89–92 (2011).
- [9] A. A. Geraci, S. B. Papp, and J. Kitching, "Short-range force detection using optically cooled levitated microspheres," Phys. Rev. Lett. 105, 101101 (2010).
- [10] O. Romero-Isart, A. C. Pflanzer, M. L. Juan, R. Quidant, N. Kiesel, M. Aspelmeyer, and J. I. Cirac, "Optically levitating dielectrics in the quantum regime: Theory and protocols," Physical Review A 83, 013803 (2011).
- [11] A. Manjavacas and F. García de Abajo, "Vacuum friction in rotating particles," Phys. Rev. Lett. 105, 1–4 (2010).
- [12] D. E. Chang, C. A. Regal, S. B. Papp, D. J. Wilson, J. Ye, O. Painter, H. J. Kimble, and P. Zoller, "Cavity opto-mechanics using an optically levitated nanosphere," Proceedings of the National Academy of Sciences 107, 1005–1010 (2010).
- [13] O. Romero-Isart, M. L. Juan, R. Quidant, and J. I. Cirac, "Toward quantum superposition of living organisms," New Journal Of Physics 12, 033015 (2010).
- [14] A. Ashkin and J. M. Dziedzic, "Optical levitation in high-vacuum," Appl. Phys. Lett. 28, 333–335 (1976).
- [15] A. Ashkin and J. M. Dziedzic, "Feedback stabilization of optically levitated particles," Appl. Phys. Lett. 30, 202– 204 (1977).
- [16] T. Li, S. Kheifets, and M. G. Raizen, "Millikelvin cooling of an optically trapped microsphere in vacuum," Nature Physics 7, 527–530 (2011).
- [17] A. Yariv, Quantum Electronics (John Wiley, New York, 1989), 3rd ed.
- [18] L. G. Villanueva, R. B. Karabalin, M. H. Matheny, E. Kenig, M. C. Cross, and M. L. Roukes, "A nanoscale parametric feedback oscillator," Nano Lett. 11, 5054– 5059 (2011).
- [19] T. Li, S. Kheifets, D. Medellin, and M. Raizen, "Measurement of the instantaneous velocity of a Brownian particle," Science 328, 1673 (2010).
- [20] M. Poggio, C. Degen, H. Mamin, and D. Rugar, "Feedback cooling of a cantilever's fundamental mode below 5 mK," Physical Review Letters 99, 17201 (2007).
- [21] L. Novotny and B. Hecht, Principles of Nano-Optics (Cambridge University Press, Cambridge, 2006).
- [22] G. A. Beresnev, S. A. Chernyak, and V. G. Fomyagin, "Motion of a spherical particle in a rarefied gas. Part 2. Drag and thermal polarization," J. Fluid Mech. 219, 405–421 (1990).
- [23] F. Seifert, P. Kwee, M. Heurs, B. Willke, and K. Danz-mann, "Laser power stabilization for second-generation gravitational wave detectors," Opt. Lett. 31, 2000–2002 (2006)
- [24] J. I. Cirac, R. Blatt, P. Zoller, and W. D. Phillips, "Laser cooling of trapped ions in a standing wave," Phys. Rev. A 46, 2668–2681 (1992).
- [25] T. J. Kippenberg and K. J. Vahala, "Cavity optomechanics," Opt. Expr. 15, 17172–17205 (2007).
- [26] E. Verhagen, S. Deléglise, S. Weis, A. Schliesser, and T. J. Kippenberg, "Quantum-coherent coupling of a mechanical oscillator to an optical cavity mode," Nature 482, 63–67 (2012).
- [27] J. D. Teufel, T. Donner, D. Li, J. W. Harlow, M. S. Allman, K. Cicak, A. J. Sirois, J. D. Whittaker, K. W.

- Lehnert, and R. W. Simmonds, "Sideband cooling of micromechanical motion to the quantum ground state," Nature 475, 359-363 (2011).
- [28] B. C. Stipe, H. J. Mamin, T. D. Stowe, T. W. Kenny, and D. Rugar, "Noncontact friction and force fluctuations between closely spaced bodies," Phys. Rev. Lett. 87, 801
- (2001).
- [29] D. Rugar, R. Budakian, H. Mamin, and B. Chui, "Single spin detection by magnetic resonance force microscopy," Nature **430**, 329–332 (2004).