Simulating Quantum Fields with Cavity QED

Sean Barrett,¹ Klemens Hammerer,^{2,3} Sarah Harrison,^{4,2} Tracy E. Northup,⁵ and Tobias J. Osborne²

¹QOLS, Blackett Laboratory, Imperial College London, London SW7 2BW, United Kingdom.

²Institute for Theoretical Physics, Leibniz University, 30167 Hannover, Germany.

³Institute for Gravitational Physics, Leibniz University, 30167 Hannover, Germany.

⁴Department of Mathematics, Royal Holloway, University of London, Egham, TW20 OEX, United Kingdom.

⁵Institut für Experimentalphysik, Universität Innsbruck, 6020 Innsbruck, Austria

As the realization of a fully operational quantum computer remains distant, *quantum simulation*, whereby one quantum system is engineered to simulate another, becomes a key goal of great practical importance. Here we report on a variational method exploiting the natural physics of cavity QED architectures to simulate strongly interacting quantum fields. Our scheme is broadly applicable to any architecture involving tunable and strongly nonlinear interactions with light; as an example, we demonstrate that existing cavity devices could simulate models of strongly interacting bosons. The scheme can be extended to simulate systems of entangled multicomponent fields, beyond the reach of existing classical simulation methods.

Modeling interacting many-particle systems classically is a challenging yet tractable problem. However, in the quantum regime, it becomes rapidly intractable, owing to the dramatic increase in the number of variables required to describe the system. Feynman [1] realized that an alternate approach would be to exploit quantum mechanics to carry out simulations beyond the reach of classical computers. This idea was the basis of Lloyd's simulation algorithm [2], a procedure for a *digital* quantum computer to simulate the dynamics of a strongly interacting quantum system. In contrast, there is also an *analogue* approach to quantum simulation, where the simulator's Hamiltonian is tailored to match that of the simulated system [3]. The complementary aspects of the analogue and digital methods, reviewed in Refs. [3–7], have led to a host of recent experiments [8–15].

To date, most experimental implementations of quantum simulation algorithms have been focussed on the task of simulating quantum lattice systems, with comparatively less attention paid to systems with continuous degrees of freedom. The archetypal example of a quantum system with a continuous degree of freedom is the quantum field. Currently, quantum simulations of quantum field theories have relied on discretization of the dynamical degrees of freedom. One body of recent theoretical work is focussed on the analogue simulation of discretized quantum fields, using cold atoms in optical lattices [16]. Complementing this are proposals for digital quantum simulation on a universal quantum computer of the zerotemperature [17] and thermal [18] dynamics of non-abelian gauge theories and, more recently, a digital quantum simulation [19] of scattering processes of a discretized $\lambda \phi^4$ quantum field.

In this paper we report on an *analogue* algorithm to simulate the ground-state physics of a one-dimensional strongly interacting quantum field using the *continuous* output of a cavity-QED apparatus. Our method involves no discretization of the dynamical degrees of freedom; the simulation register is the continuous electromagnetic output mode of the cavity. We argue that our approach is already realizable with state-of-the-art cavity-QED technology.

We concentrate on simulating quantum fields modelling collections of strongly interacting bosons in one spatial di-

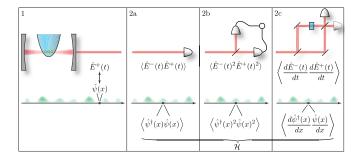


FIG. 1: (1) The output field $\hat{E}^+(t)$ of a cavity-QED system is identified with a bosonic quantum field $\hat{\psi}(x)$. Since optical detection schemes correspond to expectation values of quantum-field operators, $\langle \hat{\mathcal{H}} \rangle$ can be estimated via independent measurements of the cavity field. For example, the operators \hat{N} , \hat{W} , and \hat{T} of Eq. (1) are determined, respectively, from measurements of (2a) the output-field intensity, (2b) Hanbury Brown and Twiss correlations, and (2c) an interferometer with variable path length.

mension. These systems are compactly described in second quantization using the quantum field annihilation and creation operators $\hat{\psi}(x)$ and $\hat{\psi}^{\dagger}(x)$, which obey the canonical commutation relations $[\hat{\psi}(x), \hat{\psi}^{\dagger}(y)] = \delta(x-y)$. The task is to determine the ground state of a given field-theoretic Hamiltonian $\hat{\mathcal{H}}(\hat{\psi}, \hat{\psi}^{\dagger})$. The prototypical form of a translation-invariant Hamiltonian is

$$\hat{\mathcal{H}} = \int (\hat{T} + \hat{W} + \hat{N}) \, dx \tag{1}$$

where $\hat{T} = \frac{d\hat{\psi}^{\dagger}(x)}{dx} \frac{d\hat{\psi}(x)}{dx}$, $\hat{W} = \int w(x-y)\hat{\psi}^{\dagger}(x)\hat{\psi}^{\dagger}(y)\hat{\psi}(y)\hat{\psi}(x)\,dy$, and $\hat{N} = -\mu\hat{\psi}^{\dagger}(x)\hat{\psi}(x)$ describe the kinetic energy, two-particle interactions with potential w(x-y), and the chemical potential, respectively. We emphasize that our approach works in principle for arbitrary translation-invariant Hamiltonians $\hat{\mathcal{H}}$ that are finite sums of polynomials of creation/annihilation operators and their derivatives.

The apparatus proposed to simulate the ground-state physics of $\hat{\mathcal{H}}$ is a single-mode cavity coupled to the quantum degrees of freedom of some intracavity medium (Fig. 1); our

proposal is not tied to the specific nature of the medium, so long as one or more tunable nonlinear interactions are present that are sufficiently strong at the single-photon level. Below we consider the example of a single trapped atom coupled to the cavity via dipole transitions. The system is described by a Hamiltonian $\hat{H}_{\rm sys}(\lambda)$ that depends on a set of controllable parameters λ , for example, externally applied fields. When the cavity is driven, either directly through one of its mirrors or indirectly through the medium, the intracavity field relaxes to a stationary state, and the cavity emits a steady-state beam of photons in a well-defined mode.

The crucial idea underlying our proposal is to regard the steady-state cavity output as a continuous register recording a *variational* quantum state $|\Psi(\lambda)\rangle$ of a one-dimensional quantum field with control parameters λ *as* the variational parameters. This representation is chosen so that the spatial location x of the simulated translation-invariant field is identified with the value of the time-stationary cavity output mode exiting the cavity at time t = x/s. The arbitrary scaling parameter s is included in the set of variational parameters λ . We complete this identification by equating the annihilation operator $\hat{\psi}(x)$ of the simulated quantum field with the field operator $\hat{E}^+(t)$ for the positive-frequency electric field of the cavity output mode[39], via $\hat{\psi}(x) = \hat{E}^+(t)/\sqrt{s}$.

Recall that the variational method proceeds by minimizing the average energy density of the variational state $f(\lambda) = \langle \Psi(\lambda)|\hat{T} + \hat{W} + \hat{N}|\Psi(\lambda)\rangle$ over the variational parameters λ . A key point in our scheme is that — with the identification of the field operators $\hat{E}^+(t)$ and $\hat{\psi}(x)$ in hand — the value of $f(\lambda)$ can be determined from standard optical measurements on the cavity output field, namely the measurement of *Glauber correlation functions* [20]. This result is easily seen for the Hamiltonian of Eq. (1). Thanks to the linearity of the expectation value, we can separately measure $\langle \hat{T} \rangle$, $\langle \hat{W} \rangle$, and $\langle \hat{N} \rangle$. The expectation value of the chemical potential term corresponds to a function of the *intensity* of the output beam via $\langle \hat{N} \rangle = -\frac{\mu}{s} \langle \hat{E}^-(t)\hat{E}^+(t) \rangle$. The kinetic energy term $\langle \hat{T} \rangle$ corresponds to the limit

$$\begin{split} \langle \hat{T} \rangle &= \lim_{\epsilon_1, \epsilon_2 \to 0} \frac{1}{s^3 \epsilon_1 \epsilon_2} \Big(g^{(1)}(t + \epsilon_1, t + \epsilon_2) - g^{(1)}(t + \epsilon_1, t) \\ &- g^{(1)}(t, t + \epsilon_2) + g^{(1)}(t, t) \Big), \end{split}$$

where $g^{(1)}(t_1,t_2) = \langle \hat{E}^-(t_1)\hat{E}^+(t_2)\rangle$; this quantity can be estimated by choosing a finite but small value for ϵ_1 and ϵ_2 . The final term $\langle \hat{W} \rangle$ depends on two-point spatial correlation functions $\langle \hat{\psi}^{\dagger}(x)\hat{\psi}^{\dagger}(y)\hat{\psi}(y)\hat{\psi}(x)\rangle$, which translate to measurements of $g^{(2)}(t_1,t_2) = \langle \hat{E}^-(t_1)\hat{E}^-(t_2)\hat{E}^+(t_2)\hat{E}^+(t_1)\rangle$. The detection schemes to estimate all terms are presented in Fig. 1. It is straightforward to identify measurement setups corresponding to third [21] and higher order correlation functions. This ultimately allows general Hamiltonians $\hat{\mathcal{H}}(\hat{\psi},\hat{\psi}^{\dagger})$ to be measured.

Once $f(\lambda)$ has been experimentally estimated for a given λ , the next step is to apply the variational method to minimize $f(\lambda)$. Minimization is carried out by adaptively tuning the parameters λ and iteratively reducing $f(\lambda)$, for example, using a standard numerical gradient-descent method. Once the op-

timum choice of λ is found, the resulting cavity output field is a variational approximation to the ground state of $\hat{\mathcal{H}}$, and relevant observables of the field theory can be directly measured using the detection schemes of Fig. 1. We emphasize that this optimization may be performed experimentally without theoretically calculating the cavity-QED system dynamics; indeed, it is not necessary to accurately characterize $H_{\rm sys}$ or its relation to the adjustable parameters λ .

Why should the stationary output of a cavity-QED apparatus be an expressive class capable of capturing the groundstate physics of strongly interacting fields? In the Appendix we show that such states are of continuous matrix product state (cMPS) type, a variational class of quantum field states generalizing matrix product states (MPS) [22] which have been recently introduced for the classical simulation of both nonrelativistic and relativistic quantum fields [23, 24]. MPS have enjoyed unparalleled success in the study of strongly correlated phenomena in one dimension in conjunction with the density matrix renormalization group (DMRG) [25, 26]. It turns out that all quantum field states admit a cMPS description, providing a compelling argument for their utility as a variational class [27]. Crucially, the cMPS formalism turns out to be identical to the input/output formalism of cavity QED [28]. This identification was anticipated in [23, 29] and is further elucidated in the Appendix. It implies that quantum field states emerging from a cavity are of cMPS type and thus fulfill the necessary conditions for being a suitable and expressive class of variational quantum states.

Even though cavity-QED output states are of cMPS type, can a realistic system in the presence of decoherence reproduce the relevant physics of a strongly interacting quantum field? As a test case, we demonstrate that the paradigmatic cavity-QED system, comprising a single trapped atom coupled to a high-finesse cavity mode, is capable of simulating the ground-state physics of an equally paradigmatic field, namely, the Lieb-Liniger model [30]. This model describes hard-core bosons with a delta-function interaction and is given by Eq. (1) with $w(x-y) = v\delta(x-y)$, where v describes the interaction strength. Our simulator consists of a two-level atom interacting with one cavity mode, described (in a suitable rotating frame) by the on-resonance Jaynes-Cummings Hamiltonian

$$\hat{H}_{svs} = g(\hat{\sigma}^{+}\hat{a} + \hat{\sigma}^{-}\hat{a}^{\dagger}) + \Omega(\hat{\sigma}^{+} + \hat{\sigma}^{-}), \tag{2}$$

where $\hat{\sigma}^+$ is the atomic raising operator and \hat{a} is the cavity photon annihilation operator, g the atom–cavity coupling, and Ω the laser drive. The cavity-QED Hamiltonian \hat{H}_{sys} can be realized in various experimental architectures [31–33]. Here we choose the example of a trapped calcium ion in an optical cavity, with which tunable photon statistics have previously been demonstrated [34], and we show in the Appendix how g and Ω can function as variational parameters.

In an experiment, to measure the variational energy density $f(\lambda)$, the output beam would be allowed to relax to steady state, the intensity I, $g^{(1)}$, and $g^{(2)}$ functions estimated as depicted in Fig. 1, and $f(\lambda)$ finally estimated from postprocessing this data. Note that the test model chosen here is simple enough to admit a *classical* simulation; however, as we describe, it is conceivable that more complex simulators

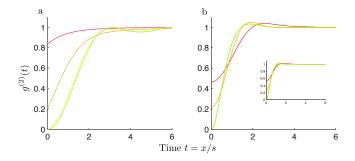


FIG. 2: Two-particle correlations in the Lieb-Liniger model are reproduced in simulations of an ion-trap cavity experiment. This critical model exhibits a transition between the superfluid regime for $v \approx 0$ and the *Tonks-Girardeau* regime for $v \gg 0$, which is seen in the value of the correlation function at t = 0. (a) The Lieb-Liniger ground state is simulated for interaction strengths v ={0.07 (red), 3.95 (orange), 60.20 (yellow), 625.95 (green)}, and correlation functions $\langle \hat{\psi}^{\dagger}(0)\hat{\psi}^{\dagger}(x)\hat{\psi}(x)\hat{\psi}(0)\rangle$ calculated as in [23] using 338 variational parameters. (b) Two-photon correlation functions $g^{(2)}(t)$ for an experiment with the parameters of [35]. Although there are visible differences, with just three variational parameters $\{g, \Omega, s\}$ the transition in the correlation functions is approximately reproduced. It is worth emphasizing how unusual it is for a variational calculation with only a few parameters to reproduce anything more than the coarsest features of a correlation function, e.g., if mean-field theory is used one does not obtain nontrivial correlators. Strikingly, the transition in (a) is captured even in the presence of realistic decay channels (inset). Note that this transition is analogous to that observed in [34].

will outperform the best classical methods. We performed a simulation for the experimental parameters of [35]. Exploiting a simple gradient-descent method, we find the values of $\lambda = \{g, \Omega, s\}$ that minimize $f(\lambda)$ for a given value of v. This procedure is then repeated over a range of v values of interest, and the corresponding optimized values of λ are then used to compute quantities of interest, e.g., spatial-correlation functions as shown in Fig. 2. Remarkably, we find that just these three variational parameters $\lambda = (g, \Omega, s)$, when varied in the experimentally feasible parameter regime of Refs. [34, 35] in the presence of losses, allow for a quantum simulation of Lieb-Liniger ground-state physics.

This simulation of an ion-cavity system includes both cavity decay (at rate κ) and decay of the ion due to spontaneous emission (at rate γ). Cavity decay does not function as a decoherence channel in our scheme but is rather an essential element of the cMPS formalism. In contrast, spontaneous emission and other losses and decoherence set the limit for the timescale over which coherent dynamics can be observed. For our present example, we show in the Appendix that the regime of strong cooperativity $C=g^2/\kappa\gamma\gtrsim 1$ is sufficient to allow a simulation of the Lieb-Liniger model despite detrimental losses. While equivalent conditions must be determined on a case-to-case basis, we expect that nontrivial quantum simulations in cavity QED will not be possible in the weak-coupling regime.

A natural question is when our scheme would provide a practical advantage over classical computers in the simulation of quantum fields. We expect this to be the case in particular for the simulation of fields with multiple components, or species of particles, with canonical field-annihilation operators $\hat{\psi}_{\alpha}(x), \ \alpha=1,2,\ldots,N.$ This situation arises in at least two settings: firstly, for vector bosons in gauge theories with gauge group SU(N), and secondly, in the nonrelativistic setting of cold atomic gases with multiple species. Variational calculations using cMPS fail in these settings, as the number of variational parameters must scale as $D\sim 2^N$. On the other hand, in a cavity-QED quantum simulation multiple output fields are naturally accessible via polarization or higher order cavity modes, and at the same time large effective Hilbert space dimensions can be achieved, e.g., with trapped ions or atoms. With $N\gtrsim 10$, substantial practical speedups are already expected with respect to the classical cMPS algorithm, which requires a number of operations scaling as $2^{3\times N}$.

The output of a cavity-QED apparatus admits a natural interpretation as a variational class of quantum-field states. We have demonstrated that this allows an analogue quantum simulation procedure for strongly correlated physics using current technology. This result opens up an entirely new perspective for all cavity-QED systems which exhibit sufficiently strong nonlinearities at the single-photon level. This includes not only optical cavities coupled to atoms, but also superconducting circuits with super-strong coupling to solid state quantum systems [36], as well as other systems achieving a high optical depth without cavities, such as atomic ensembles. Looking further afield, since the input/output and cMPS formalisms generalize in a natural way to fermionic settings [37], our simulation procedure might be applicable to cavity-like microelectronic settings involving fermionic degrees of freedom. We hope our work will inspire explorations of these promising directions.

Acknowledgments

We acknowledge helpful conversations and comments by Jens Eisert, Frank Verstraete, Ignacio Cirac, Bernhard Neukirchen, Jutho Haegeman, Konstantin Friebe, Jukka Kiukas and Reinhard Werner. This work was supported by the Centre for Quantum Engineering and Space-Time Research (QUEST), the ERC grant QFTCMPS, the Austrian Science Fund (FWF), the European Commission (AQUTE), the Engineering and Physical Sciences Research Council (EPSRC) and through the FET-Open grant MALICIA (265522).

Appendix

Continuous Matrix Product States and Cavity QED

The matrix product state formalism has recently been generalized to the setting of quantum fields in [23, 24] giving rise to *continuous matrix product states* (cMPS). These states refer to one-dimensional bosonic fields with annihilation and creation operators $\hat{\psi}_{\alpha}(x)$ and $\hat{\psi}_{\alpha}^{\dagger}(x)$ (such that $[\hat{\psi}_{\alpha}(x), \hat{\psi}_{\beta}^{\dagger}(x)] =$

 $\delta_{\alpha\beta}\delta(x-y)$), and are defined as

$$|\Psi\rangle = \operatorname{tr}_{aux}\{\hat{U}\}|\Omega\rangle,$$
 (3)

where $|\Omega\rangle$ denotes the vacuum state of the quantum field and

$$\hat{U} = \mathcal{P} \exp \left(\int_{-\infty}^{\infty} dx \hat{H}_{\text{cMPS}}(x) \right).$$

Here ${\mathcal P}$ denotes path ordering, and the (non Hermitian) Hamiltonian is

$$\hat{H}_{\text{cMPS}}(x) = \hat{Q} \otimes \mathbb{1} + \sum_{\alpha} \hat{R}_{\alpha} \otimes \hat{\psi}_{\alpha}^{\dagger}(x)$$
 (4)

with \hat{Q} and \hat{R}_{α} being $D \times D$ matrices acting on an auxiliary system of dimension D. tr_{aux} in Eq. (3) is the trace over this auxiliary system.

As was shown in [23] an equivalent representation of the state $|\Psi\rangle$ as defined in Eq. (3) is given by

$$\hat{\rho} \propto \lim_{x_0, x_1 \to \infty} \operatorname{tr}_{aux} \left\{ \hat{U}(x_0, x_1) | \Omega \rangle \langle \Omega | \otimes | \psi \rangle \langle \psi | \hat{U}^{\dagger}(x_0, x_1) \right\}$$
 (5)

where

$$\hat{U}(x_0, x_1) = \mathcal{P} \exp\left(\int_{x_0}^{x_1} dx \hat{H}_{cMPS}(x)\right),$$

and $|\psi\rangle$ is an arbitrary state of the auxiliary system, which plays the role of a boundary condition at x_0 . The two states in (3) and (5) are equivalent in the sense that they give rise to identical expectation values for normal- and position-ordered expressions of field operators $\langle \hat{\psi}^{\dagger}(y_1) \dots \hat{\psi}^{\dagger}(y_n) \hat{\psi}(y_{n+1}) \dots \hat{\psi}(y_m) \rangle$, see [23]. Note that the trace in (5) is a proper partial trace over the auxiliary system (in contrast to the trace in (3)).

Consider, on the other hand, a cavity with several relevant modes described by annihilation/creation operators \hat{a}_{α} , $\hat{a}_{\beta}^{\dagger}$ (such that $[\hat{a}_{\alpha},\hat{a}_{\beta}^{\dagger}]=\delta_{\alpha\beta}$) which are coupled to some intracavity medium via a system Hamiltonian \hat{H}_{sys} . Moreover, each cavity is coupled to a continuum of field modes $([\hat{a}_{\alpha}(\omega),\hat{a}_{\beta}^{\dagger}(\bar{\omega})]=\delta(\omega-\bar{\omega})\delta_{\alpha\beta})$ through one of its end mirrors. (The generalization to the case of double-sided cavities, or ring cavities with several outputs per mode is immediate.) The total Hamiltonian for the cavities, the intracavity medium, and the outside field is

$$\begin{split} \hat{H}_{cQED}(t) &= \hat{H}_{sys} \otimes \mathbb{1} \\ &+ i \sum_{\alpha} \int d\omega \, \sqrt{\frac{\kappa_{\alpha}(\omega)}{2\pi}} \left(\hat{a}_{\alpha} \otimes \hat{a}_{\alpha}^{\dagger}(\omega) e^{-i\omega t} - \text{h.c.} \right). \end{split}$$

This Hamiltonian is written in an interaction picture with respect to the free energy of the continuous fields, and it is taken in a frame rotating at the resonance frequencies of the cavities. In the interaction picture and rotating frame each integral extends over a band width of frequencies around the respective cavity frequencies. In the optical domain the Born-Markov approximation, which assumes $\kappa_{\alpha}(\omega) = \text{const.}$ in the

relevant band width, holds to an excellent degree. In this case it is common to define time-dependent operators $\hat{E}_{\alpha}^{+}(t) = \int d\omega / \sqrt{2\pi} \, \hat{a}_{\alpha}(\omega) \exp(-i\omega t)$, which fulfill $[\hat{E}_{\alpha}^{+}(t), \hat{E}_{\beta}^{-}(t')] = \delta(t-t')$. As in the main text, these operators correspond to the electric field components at the cavity output, and are defined such that $\langle \hat{E}^{-}(t)\hat{E}^{+}(t)\rangle$ denotes the flux of photons per second. The Hamiltonian then is

$$\hat{H}_{cQED}(t) = \hat{H}_{sys} \otimes \mathbb{1} + i \sum_{\alpha} \sqrt{\kappa_{\alpha}} \left(\hat{a}_{\alpha} \otimes \hat{E}_{\alpha}^{-}(t) - \text{h.c.} \right).$$

If the outside field modes are in the vacuum, standard quantum optical calculations [38] show that this Hamiltonian is equivalent to an *effective* non-Hermitian Hamiltonian

$$\hat{H}_{cQED}(t) = \hat{H}_{sys} \otimes \mathbb{1} - i \sum_{\alpha} \frac{\kappa_{\alpha}}{2} \hat{a}^{\dagger}_{\alpha} \hat{a}_{\alpha} \otimes \mathbb{1} + i \sum_{\alpha} \sqrt{\kappa_{\alpha}} \hat{a}_{\alpha} \otimes \hat{E}^{-}_{\alpha}(t).$$

When this is compared to Eq. (4) the identification of the formalism of cMPS and cavity QED is immediate. If we assume that the field and the cavity system is in a state $|\Omega\rangle\otimes|\psi\rangle$ at some initial time t_0 the final state of the field outside the cavity at time t_1 is given by expression (5), when we identify x = st, and $\hat{H}_{cMPS}(x) = -i\hat{H}_{cQED}(x/s)$, that is

$$\hat{\psi}(x) = \frac{1}{\sqrt{s}} \hat{E}_{\alpha}^{+}(t), \quad \hat{R}_{\alpha} = \sqrt{\frac{\kappa_{\alpha}}{s}} \hat{a}_{\alpha}, \quad \hat{Q} = -\frac{i}{s} \hat{H}_{sys} - \sum_{\alpha} \frac{\hat{R}_{\alpha}^{\dagger} \hat{R}_{\alpha}}{2},$$
(6)

with an arbitrary scaling factor s. Therefore, the state of the output modes of a cavity is always a continuous matrix product state. Formally these states are cMPS with an infinite-dimensional auxiliary system $D \to \infty$. However, due to energy constraints, the dimensions of the cavity system are effectively finite. The relevant dimension of the cavity Hilbert space then sets the dimension D of the auxiliary system in the cMPS formalism.

Quantum Simulation with a Single Trapped Ion

In order to show that the experimental parameters of Ref. [35] would be sufficient for a simulation of the Lieb-Liniger model, we model the electronic structure of 40 Ca⁺ as a lambda-type atom with ground, excited, and metastable states S, P, and D (Fig. 3). A classical Raman field Ω' at frequency $\omega_{\Omega'}$ drives the S-P transition, and the cavity is coupled with strength g_0 to the P-D transition. The S-D transition lies in the optical range and is also driven directly via a laser with Rabi frequency Ω at frequency ω_{Ω} . In the interaction picture, the system Hamiltonian can be written as

$$\begin{split} H_I &= (\omega_{SD} - \omega_{\Omega'}) |D\rangle \langle D| + (\omega_{SP} - \omega_{\Omega}) |P\rangle \langle P| \\ &+ (\omega_c - \omega_{\Omega} + \omega_{\Omega'}) \hat{a}^{\dagger} \hat{a} \\ &+ \left[(g_0 |D\rangle \langle P| \hat{a} + \Omega |D\rangle \langle S| + \Omega' |P\rangle \langle S|) + \text{h.c.} \right], \end{split}$$

where ω_{SD} and ω_{SP} are the S-D and S-P transition frequencies, ω_c is the cavity frequency, and \hat{a} is the cavity-photon

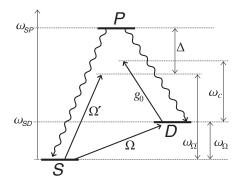


FIG. 3: Three-level model of a 40 Ca $^{+}$ ion, with electronic levels S, P, and D; cavity coupling strength g_0 ; laser Rabi frequencies Ω and Ω' ; electronic frequencies ω_{SD} and ω_{SP} ; cavity frequency ω_c ; laser frequencies ω_{Ω} and $\omega_{\Omega'}$; and detuning Δ .

annihilation operator. Both the Raman field and cavity are detuned from resonance, and their frequencies are chosen to satisfy a Raman resonance condition that couples the *S* and *D* states:

$$\omega_c = \omega_{SP} - \omega_{SD} - \Delta$$
$$\omega_{O'} = \omega_{SP} - \Delta + \Omega'^2 / \Delta,$$

where Δ is the detuning from resonance and Ω'^2/Δ is a Starkshift compensation term. In addition, we set $\omega_{\Omega} = \omega_{SD} + \Omega'^2/\Delta$ to couple the *S* and *D* states directly on resonance.

Under the condition that the excited state P is weakly populated, adiabatic elimination of this state allows the system Hamiltonian to be written in the form of Eq. 2, where $g = \Omega' g_0/\Delta$. Tuning the variational parameters $g, \Omega \in \lambda$ thus consists of tuning the strengths of the two classical fields Ω' and Ω .

In addition to cavity decay at rate κ , a second decay channel in the experiment is spontaneous emission from the P state, either to the D state, interpreted as spontaneous decay in the effective two-level system, or to the S state, interpreted as phase decoherence. Both channels can be included within the input-output formalism. Finally, there are overall losses associated with scattering and absorption in cavity mirrors, detection path optics, and photon-counter efficiency. However, while these losses reduce the efficiency with which photon correlations are detected, they do not otherwise affect the system dynamics.

Measurement schemes 2a and 2b of Fig. 1 are just the standard laboratory techniques of photon detection and Hanbury-Brown and Twiss interferometry. Measurement scheme 2c represents an interferometer with variable path length that is used to estimate the derivative of the quantum field in the kinetic energy term $\langle \hat{T} \rangle$. Length shifts on the mm scale correspond to ps values of ϵ_1 and ϵ_2 in the estimation of $\langle \hat{T} \rangle$; as these values are six orders of magnitude smaller than the relevant timescales of the experiment, they are considered sufficiently small.

In the ion-cavity experiment of Ref. [35], $g_0 = 2\pi \times 1.43$ MHz, $\Delta = 2\pi \times 400$ MHz, $\kappa = 2\pi \times 50$ kHz, $\gamma_{PS} = 1.43$

 $2\pi \times 10.7$ MHz, and $\gamma_{PD} = 2\pi \times 0.7$ MHz; note that the cavity and atom decay rates are given as half-widths. Typical values of Ω' range from $2\pi \times (1-100$ MHz), while values of Ω range from $2\pi \times (0.001-5$ MHz). In the detuned system, the effective excited-state decay is given by $\gamma_{\rm eff} \approx \gamma (\Omega'/\Delta)^2$, where $\gamma = \gamma_{PS} + \gamma_{SD}$. By making the appropriate substitutions for g and $\gamma_{\rm eff}$, we see that the cooperativity is independent of detuning and Rabi frequency:

$$C = g^2/2\kappa\gamma_{\text{eff}} = g_0^2/2\kappa\gamma = 1.8$$

As discussed below, the regime $C \gtrsim 1$ is sufficient to allow Lieb-Liniger simulations.

Quantum Variational Algorithm

As an exemplary test case we demonstrated that the cavity QED system comprising a single trapped atom strongly coupled to a single high-finesse cavity mode is capable of simulating the ground-state physics of the Lieb-Liniger model. The atom-cavity system is described (in a suitable rotating frame) by the on-resonance Jaynes-Cummings Hamiltonian

$$H_{sys} = g(\hat{\sigma}^{+}\hat{a} + \hat{\sigma}^{-}\hat{a}^{\dagger}) + \Omega(\hat{\sigma}^{+} + \hat{\sigma}^{-}), \tag{7}$$

where $\hat{\sigma}^+$ is the atomic raising operator and \hat{a} is the cavity-photon annihilation operator, g the atom cavity coupling, and Ω the laser drive. Photons leak out of the cavity with leakage rate κ , and it is assumed that, in a real experiment, this output light can be measured by various detection setups.

The Lieb-Liniger model, with Hamiltonian

$$\hat{\mathcal{H}} = \int_{-\infty}^{\infty} (\hat{T} + \hat{W} + \hat{N}) dx$$

$$= \int_{-\infty}^{\infty} \left[\frac{d\hat{\psi}^{\dagger}(x)}{dx} \frac{d\hat{\psi}(x)}{dx} + v \,\hat{\psi}^{\dagger}(x) \hat{\psi}^{\dagger}(x) \hat{\psi}(x) - \mu \hat{\psi}^{\dagger}(x) \hat{\psi}(x) \right] dx,$$

describes hard-core bosons with contact interaction of strength ν . We performed variational optimizations for a range of values for ν . We did this using a simple gradient-descent minimization of the average energy density $f(\lambda) = \langle \Psi(\lambda)|\hat{T} + \hat{W} + \hat{N}|\Psi(\lambda)\rangle$. Using the parameters that minimize $f(\lambda)$ we then calculate other quantities of interest, such as correlation functions for the simulated ground state field. We have focussed on a gradient-descent algorithm for clarity; in practice a more sophisticated optimization procedure using the time-dependent variational principle, or conjugate gradients, could be used.

Our variational parameters $\lambda = (g, \Omega, s)$ enter $f(\lambda)$ as follows. The expectation value of the energy density in the Lieb-Liniger model is

$$f(\lambda; \nu, \mu) = \langle \hat{T} \rangle + \langle \hat{W} \rangle + \langle \hat{N} \rangle$$

where each term may be written in terms of the experimentally observed correlation functions via the correspondence $\hat{\psi}(x)$ =

 $\hat{E}^+(t)/\sqrt{s}$, giving

$$\begin{split} \langle \hat{T} \rangle &= \lim_{\epsilon_1, \epsilon_2 \to 0} \frac{1}{s^3 \epsilon_1 \epsilon_2} \left(g^{(1)}(t+\epsilon_1, t+\epsilon_2) - g^{(1)}(t+\epsilon_1, t) \right. \\ &\left. - g^{(1)}(t, t+\epsilon_2) + g^{(1)}(t, t) \right) \,, \\ \langle \hat{W} \rangle &= \frac{v}{s^2} g^{(2)}(t, t) \,, \\ \langle \hat{N} \rangle &= -\frac{\mu}{s} g^{(1)}(t, t) \,, \end{split}$$

where $g^{(1)}(t_1,t_2) = \langle \hat{E}^-(t_1)\hat{E}^+(t_2)\rangle$ and $g^{(2)}(t_1,t_2) = \langle \hat{E}^-(t_1)\hat{E}^-(t_2)\hat{E}^+(t_2)\hat{E}^+(t_1)\rangle$. In an experimental simulation, these correlation functions would be measured directly in the laboratory, and the results would be fed back into a classical computer performing the optimization algorithm. However, for the purposes of our proof-of-principle simulation, we calculate the correlation functions directly by means of the input-output formalism. Making use of the cavity input-output relation $\hat{E}^+(t) = \hat{E}^+_{(in)}(t) + \sqrt{\kappa}\hat{a}(t)$, where $\hat{E}^+_{(in)}(t)$ denotes the field impinging on the cavity at time t (which is assumed to be in the vacuum state), the expectation value may be written [23]

$$f(\lambda; \nu, \mu) = \operatorname{tr}\left\{ \left(\left[\hat{Q}, \hat{R} \right] \right)^{\dagger} \left[\hat{Q}, \hat{R} \right] \hat{\rho}_{ss} \right\} + \nu \operatorname{tr}\left\{ \left(\hat{R}^{\dagger} \right)^{2} \hat{R}^{2} \hat{\rho}_{ss} \right\} - \mu \operatorname{tr}\left\{ \hat{R}^{\dagger} \hat{R} \hat{\rho}_{ss} \right\}$$

where \hat{R} and \hat{Q} are defined in Eq. (6), and $\hat{\rho}_{ss}$ is the unique steady state of the atom-cavity system, satisfying

$$\frac{d\hat{\rho}_{ss}}{dt} = -i\left[\hat{H}_{sys}, \hat{\rho}_{ss}\right] + \kappa \hat{a}\hat{\rho}_{ss}\hat{a}^{\dagger} - \frac{\kappa}{2}\left[\hat{a}^{\dagger}\hat{a}, \hat{\rho}_{ss}\right] = 0.$$

Note that above, we write $f(\lambda; v, \mu)$ to highlight the dependence of f on v and μ . Hereafter we set $\mu = 1$ and minimize $f(\lambda; v, \mu)$ for a range of different values of v. Solutions for other values of μ can be obtained by means of a scaling transformation, as described in [23].

The general outline of the algorithm to determine our optimum values of the variational parameters λ , for a given choice of v and μ , is thus:

initialize *tol* (tolerance), and ϵ (step size)

initialize λ to an arbitrary value **repeat**

set $\lambda' = \lambda$ calculate $\nabla f(\lambda; v, \mu)$ update experimental parameters as $\lambda \leftarrow \lambda - \epsilon \nabla f(\lambda; v, \mu)$ calculate $f(\lambda'; v, \mu)$ and $f(\lambda; v, \mu)$ **until** $|f(\lambda; v, \mu) - f(\lambda'; v, \mu)| < tol$

Note that in our simulation, $\nabla f(\lambda; v, \mu)$ is estimated numerically by evaluating $f(\lambda + \Delta_i; v, \mu)$ for small values of Δ_i , while in an experiment, $\nabla f(\lambda; v, \mu)$ is found with the aid of measurements of $\langle \hat{T} \rangle$, $\langle \hat{W} \rangle$, and $\langle \hat{N} \rangle$.

Strong Coupling for Quantum Simulations

We want to show that the regime of strong cooperativity $C = g^2/2\kappa\gamma \gtrsim 1$ emerges as a natural requirement for quantum simulations of the Lieb-Liniger model by means of a single trapped ion. The Lieb-Liniger model exhibits nontrivial variations (Friedel oscillations) of the two-point correlation function on a length scale $\xi = \langle \hat{\psi}(x) \hat{\psi}^{\dagger}(x) \rangle^{-1}$. This length scale in the simulated model translates to a time scale over which the stationary output field (as the simulating register) should exhibit similar nontrivial features. From the previously established scaling rule one finds that the required time scale is $\tau = \xi/s = \langle \hat{E}^{-}(t)\hat{E}^{+}(t)\rangle^{-1}$. By means of the cavity inputoutput relations one can relate the output photon flux to the mean intracavity photon number $\langle \hat{E}^{-}(t)\hat{E}^{+}(t)\rangle = \kappa \langle \hat{a}^{\dagger}\hat{a}\rangle$. In the bad cavity limit $\kappa \gg g$, as is the case for the parameter regime considered above, the cavity mode can be adiabatically eliminated. In this case $\langle a^{\dagger}a \rangle \simeq (g/\kappa)^2$, such that $\tau = \kappa/g^2$.

On the other hand, the characteristic decoherence time of the ion is determined by the spontaneous emission rate 2γ . Beyond a time $1/2\gamma$ the second order correlation function $g^{(2)}$ will be trivial. We therefore demand $\tau \lesssim 1/2\gamma$ which is equivalent to the requirement of a large cooperativity $C \gtrsim 1$. In general we expect that the characteristic scales of the field model to be simulated can be always translated to certain strong-coupling requirements for the simulating system.

- [1] R. P. Feynman, Int. J. Theor. Phys. 21, 467 (1982).
- [2] S. Lloyd, Science 273, 1073 (1996).
- [3] I. Buluta, F. Nori, Science 326, 108 (2009).
- [4] A. Aspuru-Guzik, P. Walther, Nat. Phys. 8, 285 (2012)
- [5] I. Bloch et al. Nat. Phys. **8**, 267 (2012)
- [6] M. Johanning et al. J. Phys. B **42**, 154009 (2009)
- [7] M. Lewenstein et al., Adv. Phys. **56**, 243 (2007)
- [8] A. Friedenauer et al., Nat. Phys. 4, 757 (2008).
- [9] R. Gerritsma et al., Nature **463**, 68 (2010).
- [10] K. Kim et al., Nature 465, 590 (2010).
- [11] B. P. Lanyon et al., Nat. Chem. 2, 106 (2010).
- [12] J. T. Barreiro et al., Nature 470, 486 (2011); B. Lanyon et al., Science 334, 57 (2011)
- [13] E. Haller et al., Nature 466, 597 (2010);

- [14] J. Simon et al., Nature 472, 307 (2011).
- [15] R. Islam et al., Nat. Commun. 2, 377 (2011).

- [17] T. Byrnes and Y. Yamamoto, Phys. Rev. A 73, 022328 (2006).
- [18] K. Temme, T. J. Osborne, K. G. Vollbrecht, D. Poulin, and F. Verstraete, Nature 471, 87 (2011).
- [19] S. Jordan, K. S. M. Lee, J. Preskill, Science 336, 1130 (2012); S. Jordan, K. S. M. Lee, J. Preskill, http://arxiv.org/abs/1112.4833 (2011).

^[16] L. Lepori, G. Mussardo, A. Trombettoni, EPL 92, 50003 (2010); F. L. Semiao, and M. Paternostro, Quant. Inf. Proc. 11, 67 (2011); A. Bermudez et al., Phys. Rev. Lett. 105, 190404 (2010); J. I. Cirac, P. Maraner, J. K. Pachos, Phys. Rev. Lett. 105 190403 (2010); E. Kapit, E. Mueller, Phys. Rev. A 83, 033625 (2011).

- [20] R. J. Glauber, Phys. Rev. 130, 2529 (1963).
- [21] M. Koch et al., Phy. Rev. Lett. 107, 023601 (2011)
- [22] M. Fannes, B. Nachtergaele, R. F. Werner, Commun. Math. Phys. 144, 443 (1992); F. Verstraete, J. I. Cirac, V. Murg, Adv. Phys. 57, 143 (2008); J. I. Cirac, F. Verstraete, J. Phys. A: Math. Theor. 42, 504004 (2009); U. Schollwöck, Annals of Physics 326, 96 (2011).
- [23] F. Verstraete, J. I. Cirac, Phys. Rev. Lett. 104, 190405 (2010);
 T. J. Osborne, J. Eisert and F. Verstraete, Phys. Rev. Lett. 105, 260401 (2010).
- [24] J. Haegeman, J. I. Cirac, T. J. Osborne, H. Verschelde, F. Verstraete, Phys. Rev. Lett. 105, 251601 (2010); PoS FacesQCD 029 (2010).
- [25] S. R. White, Phys. Rev. Lett. 69, 2863-2866 (1992).
- [26] U. Schollwöck, Rev. Mod. Phys. 77, 259 (2005).
- [27] D. Jennings and T. J. Osborne, to appear.
- [28] M. J. Collett and C. W. Gardiner, Phys. Rev. A 30, 1386 (1984).
- [29] C. Schön et al., Phys. Rev. Lett. 95, 110503 (2005); C. Schön et al., Phys. Rev. A 75, 032311 (2007)
- [30] E. H. Lieb and W. Liniger, Phys. Rev. 130, 1605 (1963).
- [31] J. M. Raimond, M. Brune, M., S. Haroche, Rev. Mod. Phys. 73,

- 565 (2001).
- [32] R. Miller, T. E. Northup, K. M. Birnbaum, A. Boca, A. D. Boozer, H. J. Kimble, J. Phys. B 3, S551 (2005).
- [33] S. M. Girvin, M. H. Devoret, R. J. Schoelkopf, Phys. Scr. T137, 014012 (2009).
- [34] F. Dubin, C. Russo, H. G. Barros, A. Stute, C. Becher, P. O. Schmidt, R. Blatt, Nat. Phys. 6, 350 (2010).
- [35] A. Stute, B. Casabone, B. Brandstätter, D. Habicher, P. O. Schmidt, T. E. Northup, R. Blatt, Appl. Phys. B, doi:10.1007/s00340-011-486-0 (2011).
- [36] D. Bozyigit, C. Lang, L. Steffen, J. M. Fink, C. Eichler, M. Baur R. Bianchetti, P. J. Leek, S. Filipp, M. P. da Silva, A. Blais, A. Wallraff, Nat. Phys. 7, 154 (2011).
- [37] H. B. Sun et al. Phys. Rev. B 59, 10748 (1999); C. P. Search et al., Phys. Rev. A 66, 043616 (2002); C. W. Gardiner, Opt. Comm. 243, 57 (2004)
- [38] C. W. Gardiner and Peter Zoller, Quantum Noise, Springer-Verlag (1991, 2000, 2004)
- [39] We define $\hat{E}^+(t)$ in units such that $\langle \hat{E}^-(t)\hat{E}^+(t)\rangle$ corresponds to the mean number of photons exiting the cavity per unit time.