Formation of Magnetic Microphases in Ca₃Co₂O₆

Y. Kamiya¹ and C. D. Batista¹

¹Theoretical Division, Center for Nonlinear Studies, Los Alamos National Laboratory, Los Alamos, New Mexico 87545, USA

(Dated: November 11, 2018)

We study a frustrated quantum Ising model relevant for $Ca_3Co_2O_6$ that consists of a triangular lattice of weakly-coupled ferromagnetic (FM) chains. According to our quantum Monte Carlo (QMC) simulations, the chains become FM and form a three-sublattice "up-up-down" structure for $T \le T_{CI}$. In contrast, long-period spin-density-wave (SDW) *microphases* are stabilized along the chains for $T_{CI} < T < T_c$. Our mean field solutions reveal a quasi-continuous temperature dependence of the SDW wavelength, implying the existence of metastable states that explain the very slow dynamics observed in $Ca_3Co_2O_6$. We also discuss implications of microphases for the related multiferroic compounds Ca_3CoMnO_6 and Lu_2MnCoO_6 .

PACS numbers: 75.10.Jm 75.25.-j 75.40.Mg

Introduction.—Geometric frustration, low-dimensionality, and quantum fluctuations can lead to exotic phase transitions and states of matter [1, 2] such as the field-induced magnetization plateaus of $SrCu_2(BO_3)_2$ [3–5], the spin-driven "nematic" transition in pnictides [6–9], and dimensional reduction in BaCuSi₂O₆ [10, 11]. Ca₃Co₂O₆ is another example comprising a triangular lattice of FM Ising chains coupled by weak antiferromagnetic (AFM) exchanges. This compound exhibits field-induced magnetization steps whose heights depend on the field sweep history and rate [12–16]. We will show that this out-of-equilibrium behavior has its roots in exotic equilibrium properties that can be extended to the related multiferroic compound Ca₃Co_{2-x}Mn_xO₆ [17–22].

The Co³⁺ ions (Co II) on the trigonal prism sites of Ca₃Co₂O₆ contain $3d^6$ localized electrons that generate an S = 2 spin with large Ising-like anisotropy [23–26]. These ions form a triangular lattice of FM Ising chains along the *c*-axis (Fig. 1) and the structure comprises three sublattices of layers stacked along the *c*-axis in an *ABCABC*... configuration. Although the AFM inter-chain couplings J_2 and J_3 [27] [Fig. 1(a)] are an order of magnitude smaller than the intrachain FM exchange, $|J_1| = 2 \times 10$ K [23, 27], we will show that they strongly affect the intra-chain spin correlations over a window of temperatures below T_c .

The initial interest in Ca₃Co₂O₆ was triggered by the observation of out-of-equilibrium magnetization steps measured below $\sim 8 \text{ K}$ and $\sim 3.6 \text{ T}$ that appear at regular field intervals. Previous works invoked a "rigid-chain model": every chain is replaced by a single Ising spin by assuming $T \ll |J_1|$ [28–32]. Each spin of the resulting triangular lattice Ising model (TLIM), represents the magnetization of the whole chain and it is flipped if $g\mu_B H$ overcomes its molecular field. Within this simplified framework, the regular field intervals result from the equally-spaced discrete molecular field spectrum [28]. However, this 2D scenario was challenged by the recent discovery of long-wavelength intra-chain spindensity-wave (SDW) ordering below $T_c \simeq 25 \text{ K}$ [16, 33, 34]. Motivated by this discovery, Chapon initiated the study of a more realistic 3D lattice model by using a random-phase approximation (RPA) which is only valid close to $T = T_c$ [35].

By combining QMC simulations and mean field (MF) solu-

tions of the 3D quantum Ising model relevant for $Ca_3Co_2O_6$, we reproduce most of the measured zero-field properties. A sequence of soliton lattices that lead to the observed SDW order appears for $T_{CI} < T < T_c$ through the competition between intra- and inter-chain couplings. While the transverse field stabilizes a ferrimagnetic (FIM) up-up-down (UUD) state below T_{CI} via order-by-disorder [36], very small longer-range exchange couplings, not included in our model, should be responsible for the actual T = 0 ordering of $Ca_3Co_2O_6$ [37]. Our MF solutions show that the ordering wave-vector changes quasi-continuously as a function of T, implying the existence of many competing metastable states. Even though the modulation wavelength increases for lower T and the rigid-chain picture is apparently applicable for $T < T_{\rm CI}$, the relaxation is known to be extremely slow and practically never complete [16]. According to our results, the observed slow dynamics for $T \leq 10 \text{ K}$ [16] is a direct consequence of the multiple SDW microphases that appear for $T_{\rm CI} < T < T_c$. This exotic regime can only be captured by solving the 3D model beyond the RPA [35].

Model.—We use a pseudospin-1/2 to represent the lowest energy doublet ($S^z = \pm 2$) of the Co II ions. The Hamiltonian

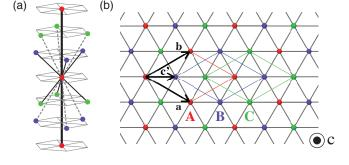


FIG. 1. (Color online) (a) Exchange couplings between the Co II ions: The FM coupling J_1 (a thick solid line) and the AFM couplings J_2 (thin solid lines) and J_3 (dash lines). The lines within layers are projections of the inter-chain couplings. (b) The lattice projected on the *ab* plane. Each dot represents a chain.

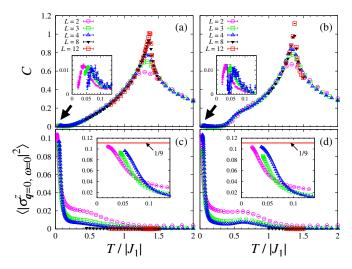


FIG. 2. (Color online) Upper panels show the specific heat while lower panels show $|\sigma_{q=0,\omega=0}^z|^2$ for $J_2 = J_3 = 0.1|J_1|$ and $\Gamma = 0.3|J_1|$. OBC (PBC) is imposed in the *c* direction in (a) and (c) [(b) and (d)]. The arrows indicate a tiny anomaly in the low-*T* regime. The insets provide enlarged views.

is [34, 35]

$$\mathcal{H} = \sum_{\langle ij\rangle} J_{ij}\sigma_i^z\sigma_j^z - H\sum_i \sigma_i^z - \Gamma\sum_i \sigma_i^x, \qquad (1)$$

where σ_i is the vector of Pauli matrices for the ion *i* on the 3D lattice shown in Fig. 1, $J_{ij} = J_1$ for nearest-neighbor (NN) sites along chains, and $J_{ij} = J_2(J_3)$ for NN sites on NN (next-NN) layers [Fig. 1(a)]. Previous measurements indicate that J_1 is FM ($J_1 < 0$) while $J_2, J_3 \ll |J_1|$ are AFM [14]. $H = g_c \mu_B S B$ is the external magnetic field along the *c*-axis (g_c is the gyromagnetic factor), while the transverse field is included for accelerating the QMC relaxation and removing the macroscopic ground state degeneracy without invoking smaller and unknown longer-range exchange couplings. We will assume $J_2 = J_3 = 0.1|J_1|$, $\Gamma = 0.3|J_1|$, and H = 0 unless otherwise specified [38].

We use the continuous-time QMC method [39, 40] to compute the thermodynamic phase diagram. There is no sign problem because the frustrated terms are diagonal. The clusters can expand along each chain and the imaginary-time (τ) direction. The weight factors due to J_2 and J_3 appear in the cluster-flip attempt. We use the replica exchange method [41] for the lowest-*T* simulations [42]. The simulated lattice has $L \times L \times L_c$ unit cells with $L_c = 10L$ ($N_{layer} \equiv 3L_c$ layers).

Figures 2(a) and 2(b) show the specific heat *C* obtained from our QMC simulations for periodic (PBC) and open boundary conditions (OBC) along the *c*-axis, while PBC are applied in the *a* and *b* directions. There are three different regimes. The λ peak at $T_c \simeq 1.4|J_1|$ indicates a 3D phase transition from a paramagnetic phase to an ordered state. In addition, there are two different ordered regimes below T_c separated by a tiny peak at $T \leq 0.1|J_1|$, which we will refer to as intermediate- and low-*T* regimes. While the position of this peak exhibits moderate size dependence, the consistent shift towards higher *T* for larger values of *L* implies robustness of the lowest-*T* phase against size effects. The sensitivity of C(T) to the boundary conditions along the *c*-axis for $T \leq T_c$ is caused by a mismatch between the wave-vectors of the finite size lattice and the optimal SDW wave-vector in the intermediate-*T* regime. In what follows we adopt OBC along the *c*-axis because it is more convenient for detecting modulations with wavelength comparable to N_{layer} (see below).

FIM state in the low-T regime.—We will first discuss the state of equilibrium in the low-*T* regime. If $\Gamma = T = 0$, every chain is FM and the ground state subspace has the well-known massive degeneracy of the TLIM [43]. The lowest order correction to the ground state energy is $O(\Gamma^2)$. We introduce the hexagonal plaquette variables $\tau^z_{(\mu)i} \equiv (1/2) \sum_{\langle ij \rangle_{\mu}} \sigma^z_j$ with $\langle ij \rangle_{\mu}$ denoting sites connected by J_{μ} ($\mu = 2, 3$). Since any unperturbed ground state satisfies $\sigma^z_i \tau^z_{(\mu)i} = -|\tau^z_{(\mu)i}|$ and $\tau^z_{(2)i} = \tau^z_{(3)i} \equiv \tau^z_i$, the energy cost of flipping a spin of the ion *i* is $\Delta E_i = 4|J_1| + 4\bar{J}|\tau^z_i|$, where $\bar{J} \equiv (J_2 + J_3)/2$. Therefore, the leading non-trivial contribution to the second-order effective Hamiltonian, $\mathcal{H}_2^{\text{eff}} = -\sum_i \Gamma^z / \Delta E_i$, is

$$\mathcal{H}_{2}^{\text{eff}} = -\frac{\Gamma^{2} \bar{J}^{2}}{4|J_{1}|^{3}} \sum_{i} |\tau_{i}^{z}|^{2} + O\left(\frac{\Gamma^{2} \bar{J}^{3}}{|J_{1}|^{4}}\right) + \text{const.}$$
(2)

Here we have used that the projection of $\sum_i |\tau_i^z|$ in the unperturbed ground state subspace is a constant. Consequently, the lowest-order non-trivial effective interaction is a FM coupling between the next-NN chains that stabilizes the three-sublattice UUD state of FM chains. This FIM state has a spontaneous magnetization at 1/3 of the saturation value. To verify this numerically, we calculate $\langle |\sigma_{q=0,\omega=0}^z|^2 \rangle = \langle |N^{-1}\beta^{-1}\sum_i \int_0^\beta d\tau \sigma_i^z(\tau)|^2 \rangle$. Figures 2(c) and (d) show that $\langle |\sigma_{q=0,\omega=0}^z|^2 \rangle$ approaches $(1/3)^2 = 1/9$ in the low-*T* regime in agreement with our analytical result. The corresponding ordering temperature coincides with the tiny anomaly in *C*(*T*).

SDW order in the intermediate-T regime.—We will next discuss the most important intermediate-T regime. Figure 3 shows the equal-time structure factor S(q) = $N^{-1}\sum_{ij} e^{-i\mathbf{q}\cdot(\mathbf{r}_i-\mathbf{r}_j)} \langle \sigma_i^z \sigma_i^z \rangle$ slightly below T_c (at $T = 1.3|J_1|$), which was extracted from the major peak of C(T). The Bragg peak at $q_3 = Q_3$ is slightly shifted from $q_3 = 2\pi/3$ indicating modulated spin ordering along the *c*-axis [Fig. 3 (a)], while Fig. 3(b) clearly shows that each layer is FM. This is a three-sublattice SDW order with a relative phase shift of $2\pi/3$; the numerical results are consistent with $\langle \sigma_{i\nu}^z \rangle \approx$ $a\cos(q'r_{i,3} + \phi_v)$ ($v \in \{A, B, C\}$) in the single-harmonic approximation, where $q' \equiv Q_3 - 2\pi/3$, $r_{i,3}$ is the layer index of site *i*, and $\phi_C - \phi_B = \phi_B - \phi_A = 2\pi/3$. The very small value of |q'| implies that the modulation period is very long: $2\pi |q'|^{-1} \simeq 3 \times 10^2$ at $T = 1.3 |J_1|$. These features become even more evident in the correlation functions of average moments per layer $m_l = L^{-2} \sum_{i; r_{i,3}=l} \sigma_i^z$ (Fig. 4). The abrupt decay close to the edges is a consequence of OBC. Although larger systems are necessary to determine the precise T-dependence of q', the obtained long-period modulation is in excellent agreement with recent experiments [16, 33, 34].

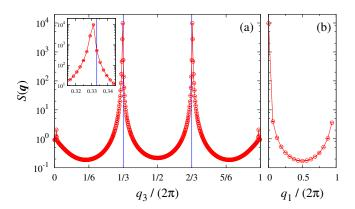


FIG. 3. (Color online) S(q) at $T = 1.3|J_1|$ for $J_2 = J_3 = 0.1|J_1|$, $\Gamma = 0.3|J_1|$, L = 16 ($N_{layer} = 480$) and OBC along the *c*-axis. The vertical lines in (a) indicate $q_3 = 2\pi/3$ and $4\pi/3$, and the inset shows an enlarged view around $q_3 = 2\pi/3$. The wave-vector is varied as (a) $q = (0, 0, q_3)$ and (b) $q = (q_1, 0, Q_3)$. Error bars are smaller than the symbol size. The line is a guide to the eye.

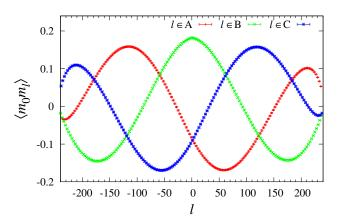


FIG. 4. (Color online) $\langle m_0 m_l \rangle$ for the same J_2 , J_3 , Γ , T, and L as in Fig. 3. OBC are imposed in the *c* direction and the center layer of the simulated lattice is chosen as l = 0.

We now discuss the origin of the SDW and note that this ordering does not appear in apparently similar lattices. For example, hexagonal lattice Ising systems, such as CsCoCl₃ and CsCoBr₃, exhibit the partially-disordered AFM state for intermediate T, even though they are also realizations of weaklycoupled Ising FM chains that form a triangular lattice [44]. The crucial difference is in the connectivity of the inter-chain couplings: while the hexagonal lattice contains frustrated loops only within each layer, J_2 and J_3 connect spins on different layers (Fig. 1) and consequently compete against the dominant intra-chain coupling J_1 .

Our numerical results suggest a natural MF approximation. We assume that each layer is FM as it is indicated by our QMC simulation. Indeed, the intra-layer effective FM coupling is induced not only by Γ but also by thermal fluctuations (it appears in the second-order contribution of a high-*T* expansion). In fact, our MC simulations show that the microphases still exist over an extended window of temperatures even in absence of the transverse field. As expected, this phenomenon is entirely driven by the classical exchange interaction between

Ising variables on a particular type of geometrically frustrated lattice. Therefore, we will take $\Gamma = 0$ in what follows. The MF equations for the magnetization of each layer are

$$\langle m_l \rangle = \tanh \beta h_l \tag{3}$$

with $h_l = -J_1(\langle m_{l+3} \rangle + \langle m_{l-3} \rangle) - 3J_2(\langle m_{l+1} \rangle + \langle m_{l-1} \rangle) 3J_3(\langle m_{l+2} \rangle + \langle m_{l-2} \rangle)$. The wave-vector Q_c of the highest-T ordered phase is given by the minimum of $J_{MF}(q) = 2J_1 \cos 3q +$ $6J_2 \cos q + 6J_3 \cos 2q$, and $T_c = -J_{MF}(Q_c)$ [35]. If J_2 and J_3 are AFM, any finite inter-chain coupling leads to incommensurate SDW ordering at $T = T_c$ [35]. The MF solution for $T < T_c$ is obtained by solving Eq. (3) numerically. Figure 5 shows $q'(T) \equiv Q(T) - 2\pi/3$ (Q is the ordering vector) obtained by imposing PBC and by varying N_{layer} up to 2000 $(J_2 = J_3 = 0.1|J_1|)$. The q'(T) curve is qualitatively similar to the ones obtained for the ANNNI model [45]. However, we are not aware of any unambiguous realization of this prototypical model in Mott insulators. The a' = 0 phase (FM chains) stabilized at the lowest temperatures is the UUD FIM state obtained from our analytical approach and from the QMC simulations. This state becomes unstable for $T > T_{CI} \approx 2.171 |J_1|$ (the overestimation of T_{CI} is expected for a MF approximation), above which q'(T) changes quasi-continuously. The obtained amplitude |q'| is small in the entire regime, in agreement with experiments [16, 33, 34] and with our QMC results. The optimal states are determined through close competition among many metastable states. This also implies that the fine structure of q'(T) should be very sensitive to small additional couplings that are not included in our model. However, the quasi-continuous change of q'(T) is a robust feature.

A continuum approximation of our MF theory (analogous to Ref. 46) shows that the SDW phase corresponds to a quasicontinuous sequence of microphases driven by entropic effects stabilizing a finite concentration of solitons (kinks) along the chains. The solitons form domain walls perpendicular to the *c*-axis. They crystallize into a lattice and the mean separation λ between walls determines $q' \propto \lambda^{-1}$. The value of λ is controlled by a balance between the chemical potential of soli-

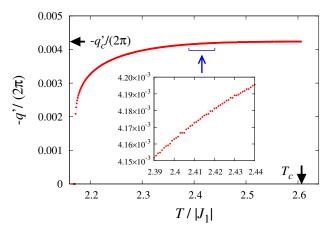


FIG. 5. (Color online) q'(T) obtained from the MF theory ($J_2 = J_3 = 0.1|J_1|$). The inset shows an enlarged view.

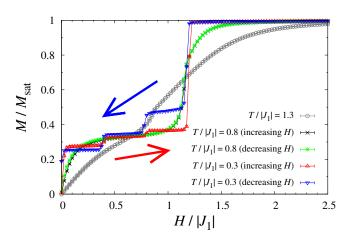


FIG. 6. (Color online) Magnetization curve obtained by using a relaxation process described in the text, for $J_2 = J_3 = 0.1|J_1|$, $\Gamma = 0.3|J_1|$, L = 12 ($N_{\text{layer}} = 360$), and OBC in the *c* direction.

tons and an effective repulsive interaction that decays exponentially in the distance between solitons [46]. The outcome of this balance is that λ diverges logarithmically in $T - T_{CI}$ [our result (Fig. 5) reproduces this behavior]. A number of metastable states appear in this regime with different modulation periods. They are separated by free energy barriers associated with the creation/annihilation and redistribution of magnetic domain walls. These barriers give the dominant contribution to the observed slow dynamics because the relevant relaxation modes are suppressed at low T.

Magnetization curve.—Finally, we present M(H) obtained in a simulated relaxation process in the realistic 3D model. We equilibrate the system at a given T for H = 0 and then increase H gradually. We take 10^4 steps at each value of H, which is insufficient for equilibration at $T \ll T_c$. After reaching a sufficiently high field, we go back to H = 0 in the same way and stop. For $H \neq 0$, we only allow clusters to expand in the τ direction, which corresponds to a classical single spin flip when $\Gamma = 0$. Although our dynamics is different from the real dynamics, our results reproduce the main experimental observations, except for the less clear steps that appear at the highest-fields (above $\sim 3.6 \text{ T}$) [12–16]. As is shown in Fig. (6), slightly below T_c ($T = 1.3|J_1|$), we only find a small feature suggesting a 1/3 plateau, which becomes more pronounced at $T = 0.8|J_1|$ accompanied by small hysteresis. Steps at regular magnetic field intervals appear at $T = 0.3|J_1|$, which is still inside the SDW phase for H = 0. The reproduction of equidistant steps in the relaxation dynamics supports the notion of metastability of the observed low-T states. The heights of the steps obtained with the 3D model differ from the values obtained with the rigid-chain model [28–32].

Conclusions.—We reproduced the temperature dependent SDW state that was reported by recent neutron diffraction experiments in Ca₃Co₂O₆. More importantly, we showed that the SDW phase arises from a crystallization of domain walls that results in a large number of competing metastable states for $T_{\text{CI}} < T < T_c$. By uncovering these microphases in

Ca₃Co₂O₆, we explained the origin of the extremely slow relaxation of the Bragg peaks [16]. Disorder induced pinning of the domain walls that exist in the microphases also provides a natural explanation of the observed linear-*T* contribution in Ca₃Co₂O₆ [47]. Order-by-disorder induced by a small transverse field leads to a FIM phase in the low-*T* regime. However, this result does not explain the recent observation of an order-order transition to a different commensurate phase [37]. Therefore, although the FIM state is the ground state of Eq. (1), other subtle perturbations, such as intra-layer AFM exchange interactions between next-NN chains, must be included to explain the actual T = 0 ordering of Ca₃Co₂O₆.

From our results we predict that microphases should also exist in the related multiferroic compounds Lu₂MnCoO₆ [48] and Ca₃Co_{2-x}Mn_xO₆ ($x \approx 1$) [17–22]. Since magnetic domain walls carry an internal electric dipole moment in these materials [49], the microphases should be sensitive to an external electric field that introduces a bias between walls with opposite electric polarizations. Indeed, the dielectric constant of both compounds exhibits a broad peak below T_c [19, 48]. We propose that this peak arises from the long-wavelength modulation of the electric dipole moments induced by different crystallization of magnetic domain walls (microphases).

We thank S.-W. Cheong and T. Suzuki for valuable discussions. The numerical work was done in supercomputers of NERSC. Work at LANL was performed under the auspices of the U.S. DOE contract No. DE-AC52-06NA25396 through the LDRD program.

- C. Lacroix, P. Mendels, and F. Mila, eds., *Introduction to Frustrated Magnetism: Materials, Experiments, Theory* (Springer-Verlag, Berlin Heidelberg, 2011).
- [2] H. Diep, ed., *Frustrated Spin Systems* (World Scientific, Singapore, 2004).
- [3] H. Kageyama, K. Yoshimura, R. Stern, N. V. Mushnikov, K. Onizuka, M. Kato, K. Kosuge, C. P. Slichter, T. Goto, and Y. Ueda, Phys. Rev. Lett. 82, 3168 (1999).
- [4] K. Kodama, M. Takigawa, M. Horvatic, C. Berthier, H. Kageyama, Y. Ueda, S. Miyahara, F. Becca, and F. Mila, Science 298, 395 (2002).
- [5] S. E. Sebastian, N. Harrison, P. Sengupta, C. D. Batista, S. Francoual, E. Palm, T. Murphy, N. Marcano, H. A. Dabkowska, and B. D. Gaulin, Proc. Natl. Acad. Sci. USA **105**, 20157 (2008).
- [6] C. Xu, M. Müller, and S. Sachdev, Phys. Rev. B 78, 020501(R) (2008).
- [7] C. Fang, H. Yao, W.-F. Tsai, J.-P. Hu, and S. A. Kivelson, Phys. Rev. B 77, 224509 (2008).
- [8] Y. Kamiya, N. Kawashima, and C. D. Batista, Phys. Rev. B 84, 214429 (2011).
- [9] R. M. Fernandes, A. V. Chubukov, J. Knolle, I. Eremin, and J. Schmalian, Phys. Rev. B 85, 024534 (2012).
- [10] S. E. Sebastian, N. Harrison, C. D. Batista, L. Balicas, M. Jaime, P. A. Sharma, N. Kawashima, and I. R. Fisher, Nature (London) 441, 617 (2006).
- [11] C. D. Batista, J. Schmalian, N. Kawashima, P. Sengupta, S. E. Sebastian, N. Harrison, M. Jaime, and I. R. Fisher, Phys. Rev.

Lett. 98, 257201 (2007).

- [12] H. Kageyama, K. Yoshimura, K. Kosuge, H. Mitamura, and T. Goto, J. Phys. Soc. Jpn. 66, 1607 (1997).
- [13] H. Kageyama, K. Yoshimura, K. Kosuge, M. Azuma, M. Takano, H. Mitamura, and T. Goto, J. Phys. Soc. Jpn. 66, 3996 (1997).
- [14] A. Maignan, C. Michel, A.C. Masset, C. Martin, and B. Raveau, Eur. Phys. J. B 15, 657 (2000).
- [15] V. Hardy, M. R. Lees, O. A. Petrenko, D. M. Paul, D. Flahaut, S. Hébert, and A. Maignan, Phys. Rev. B 70, 064424 (2004).
- [16] T. Moyoshi and K. Motoya, J. Phys. Soc. Jpn. 80, 034701 (2011).
- [17] Y. J. Choi, H. T. Yi, S. Lee, Q. Huang, V. Kiryukhin, and S.-W. Cheong, Phys. Rev. Lett. **100**, 047601 (2008).
- [18] T. Lancaster, S. J. Blundell, P. J. Baker, H. J. Lewtas, W. Hayes, F. L. Pratt, H. T. Yi, and S.-W. Cheong, Phys. Rev. B 80, 020409 (2009).
- [19] Y. J. Jo, S. Lee, E. S. Choi, H. T. Yi, W. Ratcliff, Y. J. Choi, V. Kiryukhin, S. W. Cheong, and L. Balicas, Phys. Rev. B 79, 012407 (2009).
- [20] V. Kiryukhin, S. Lee, W. Ratcliff, Q. Huang, H. T. Yi, Y. J. Choi, and S.-W. Cheong, Phys. Rev. Lett. **102**, 187202 (2009).
- [21] R. Flint, H.-T. Yi, P. Chandra, S.-W. Cheong, and V. Kiryukhin, Phys. Rev. B 81, 092402 (2010).
- [22] Z. W. Ouyang, N. M. Xia, Y. Y. Wu, S. S. Sheng, J. Chen, Z. C. Xia, L. Li, and G. H. Rao, Phys. Rev. B 84, 054435 (2011).
- [23] S. Aasland, H. FjellvÅg, and B. C. Hauback, Solid State Communications 101, 187 (1997).
- [24] E. V. Sampathkumaran, N. Fujiwara, S. Rayaprol, P. K. Madhu, and Y. Uwatoko, Phys. Rev. B 70, 014437 (2004).
- [25] K. Takubo, T. Mizokawa, S. Hirata, J.-Y. Son, A. Fujimori, D. Topwal, D. D. Sarma, S. Rayaprol, and E.-V. Sampathkumaran, Phys. Rev. B 71, 073406 (2005).
- [26] T. Burnus, Z. Hu, M. W. Haverkort, J. C. Cezar, D. Flahaut, V. Hardy, A. Maignan, N. B. Brookes, A. Tanaka, H. H. Hsieh, H.-J. Lin, C. T. Chen, and L. H. Tjeng, Phys. Rev. B 74, 245111 (2006).
- [27] R. Frésard, C. Laschinger, T. Kopp, and V. Eyert, Phys. Rev. B 69, 140405 (2004).
- [28] Y. B. Kudasov, Phys. Rev. Lett. 96, 027212 (2006).
- [29] X. Yao, S. Dong, H. Yu, and J. Liu, Phys. Rev. B 74, 134421 (2006).

- [30] Y. B. Kudasov, A. S. Korshunov, V. N. Pavlov, and D. A. Maslov, Phys. Rev. B 78, 132407 (2008).
- [31] R. Soto, G. Martínez, M. N. Baibich, J. M. Florez, and P. Vargas, Phys. Rev. B 79, 184422 (2009).
- [32] M. H. Qin, K. F. Wang, and J. M. Liu, Phys. Rev. B 79, 172405 (2009).
- [33] S. Agrestini, C. Mazzoli, A. Bombardi, and M. R. Lees, Phys. Rev. B 77, 140403 (2008).
- [34] S. Agrestini, L. C. Chapon, A. Daoud-Aladine, J. Schefer, A. Gukasov, C. Mazzoli, M. R. Lees, and O. A. Petrenko, Phys. Rev. Lett. 101, 097207 (2008).
- [35] L. C. Chapon, Phys. Rev. B 80, 172405 (2009).
- [36] J. Villain, R. Bidaux, J. P. Carton, and R. Conte, J. Phys. (Paris)
 41, 1263 (1980); Y. Kamiya, N. Kawashima, and C. D. Batista,
 J. Phys. Soc. Jpn. 78, 094008 (2009).
- [37] S. Agrestini, C. L. Fleck, L. C. Chapon, C. Mazzoli, A. Bombardi, M. R. Lees, and O. A. Petrenko, Phys. Rev. Lett. 106, 197204 (2011).
- [38] $J_2/|J_1|$ and $J_3/|J_1|$ are reasonable choices for Ca₃Co₂O₆ and $J_2 = J_3$ does not imply higher symmetry. Γ should be sufficiently smaller than the major exchange coupling $|J_1|$.
- [39] H. Rieger and N. Kawashima, Eur. Phys. J. B 9, 233 (1999).
- [40] N. Kawashima and K. Harada, J. Phys. Soc. Jpn. 73, 1379 (2004).
- [41] K. Hukushima and K. Nemoto, J. Phys. Soc. Jpn. 65, 1604 (1996).
- [42] The probability for exchanging two replicas (T_i, Γ_i) and (T_j, Γ_j) is $p_{ij} = \min\{1, \exp(\Delta\beta\Delta E_d)[(\beta_j\Gamma_j)/(\beta_i\Gamma_i)]^{\Delta N_k}\}$ with $\Delta\beta \equiv 1/T_i - 1/T_j$. $\Delta E_d \equiv E_{d,i} - E_{d,j}$ ($\Delta N_k \equiv N_{k,i} - N_{k,j}$) is the difference of the diagonal term (total number of kinks in the τ direction).
- [43] G. H. Wannier, Phys. Rev. 79, 357 (1950).
- [44] M. F. Collins and O. A. Petrenko, Can. J. Phys. 75, 605 (1997).
- [45] P. Bak, Rep. Prog. Phys. 45, 587 (1982); W. Selke, Phys. Rep. 170, 213 (1988).
- [46] P. Bak and J. von Boehm, Phys. Rev. B 21, 5297 (1980).
- [47] V. Hardy, S. Lambert, M. R. Lees, and D. McK. Paul, Phys. Rev. B 68, 014424 (2003).
- [48] S. Yáñez-Vilar, E. D. Mun, V. S. Zapf, B. G. Ueland, J. S. Gardner, J. D. Thompson, J. Singleton, M. Sánchez-Andújar, J. Mira, N. Biskup, M. A. Señarís-Rodríguez, and C. D. Batista, Phys. Rev. B 84, 134427 (2011).
- [49] S. Cheong and M. Mostovoy, Nature mater. 6, 13 (2007).