Unified character of correlation effects in unconventional Pu-based superconductors and δ -Pu

A. B. Shick, ^{1, 2} J. Kolorenc, ² J. Rusz, ^{3, 2} P. M. Oppeneer, ³ A. I. Lichtenstein, ⁴ M. I. Katsnelson, ⁵ and R. Caciuffo¹

¹European Commission, Joint Research Centre, Institute for Transuranium Elements, Postfach 2340, D-76125 Karlsruhe, Germany ²Institute of Physics, ASCR, Na Slovance 2, CZ-18221 Prague, Czech Republic ³Dept. of Physics and Astronomy, Uppsala University, Box 516, S-75120 Uppsala, Sweden ⁴University of Hamburg, Jungiusstrasse 9, 20355 Hamburg, Germany ⁵Radboud University Nijmegen, Heyendaalseweg 135, 6525 AJ Nijmegen, The Netherlands (Dated: October 18, 2018)

Electronic structure calculations combining the local-density approximation with an exact diagonalization of the Anderson impurity model show an intermediate $5f^5$ - $5f^6$ -valence ground state and delocalization of the $5f^5$ multiplet of the Pu atom 5f-shell in PuCoIn₅, PuCoGa₅, and δ -Pu. The 5f-local magnetic moment is compensated by a moment formed in the surrounding cloud of conduction electrons. For PuCoGa₅ and δ -Pu the compensation is complete and the Anderson impurity ground state is a singlet. For PuCoIn₅ the compensation is partial and the Pu ground state is magnetic. We suggest that the unconventional d-wave superconductivity is likely mediated by the 5f-states antiferromagnetic fluctuations in PuCoIn₅, and by valence fluctuations in PuCoGa₅.

PACS numbers: 74.70.Tx, 74.45.+c, 74.20.Mn, 74.20.Pq

Providing a consistent description of correlation effects in the electronic structure of elemental actinides and their compounds is a complex problem due to the interplay between the localized and the itinerant nature of the 5f electrons. It is commonly accepted that 5f-electrons in light actinides form rather broad conduction bands whereas for the heavy actinides the 5f states are atomic-like. Johansson [1] described this situation as a "Mott transition in the 5f-electron subsystem" taking place between Pu and Am when moving along the Periodic Table. Katsnelson $et\ al.$ [2] linked the broadening of the 5f band to the "atomic collapse" characterizing the transformation from the high-temperature expanded and the low-temperature compressed phases of Pu.

A quantitative description of the Mott transition in actinides [3] was obtained by the dynamical meanfield theory (DMFT) [4] more than 20 years after the concept was formulated. Further DMFT studies suggested an intermediate-valence nature of the Pu-atom 5f shell [5] and provided justification for the experimentally proved absence of magnetism in δ -Pu [6].

The intermediate-valence and nonmagnetic character of the 5f shell can play an important role in stabilizing the superconducting state exhibited by $PuCoGa_5$ below a critical temperature T_c of 18.5 K. [7–9]. The unconventional character of superconductivity in this compound is now generally accepted but the microscopic mechanism responsible for electron pairing remains unknown. The d-wave symmetry of the superconducting gap in $PuCoGa_5$ has been proven by point-contact spectroscopy experiments [10] that also provided the first spectroscopic measure-

ments of the gap amplitude and its temperature dependence.

Recently, superconductivity has been discovered also in PuCoIn₅ [11], with $T_c = 2.5$ K. The experimental studies of this compound were immediately followed by conventional density functional theory (DFT) calculations in the local-density generalizedgradient approximation (LDA/GGA) [12, 13]. Keeping in mind a well known failure of DFT in the case of δ -Pu [6], it can be expected that LDA/GGA does not provide an accurate description of the electronic structure for this strongly correlated material. A few static mean-field correlated band theory calculations were also performed [12, 14], making use of different flavors of the LDA/GGA plus Coulomb's U (LDA+U) method. While being an improvement over the conventional band theory, the LDA(GGA)+U falls short in describing the itinerant-to-localized crossover of the 5f manifold in δ -Pu [5] and PuCoGa₅ [10].

Here, we report electronic structure calculations of $PuCoIn_5$, $PuCoGa_5$ and δ -Pu performed by combining LDA with the exact diagonalization (ED) [15] of a discretized single-impurity Anderson model [16]. In this approach, the band structure obtained by the relativistic version of the full-potential linearized augmented plane wave method (FP-LAPW) [17] is consistently extended to account for the full structure of the 5f-orbital atomic multiplets and their hybridization with the conduction bands [18].

The starting point of our approach is the multiband Hubbard Hamiltonian [19] $H = H^0 + H^{\text{int}}$. $H^0 = \sum_{i,j,\gamma} H^0_{i\gamma_1,j\gamma_2} c^{\dagger}_{i\gamma_1} c_{j\gamma_2}$, where i,j label lattice sites and $\gamma = (lm\sigma)$ mark spinorbitals $\{\phi_{\gamma}\}$, is the

one-particle Hamiltonian found from *ab initio* electronic structure calculations of a periodic crystal; H^{int} is the on-site Coulomb interaction [19] describing the f-electron correlation. We assume that electron interactions in the s, p, and d shells are well approximated in DFT.

The effects of the interaction Hamiltonian H^{int} on the electronic structure are described by a k-independent one-particle selfenergy $\Sigma(z)$, where z is a (complex) energy. The selfenergy is constructed with the aid of an auxiliary impurity model describing the complete seven-orbital 5f shell. This multi-orbital impurity model includes the full spherically symmetric Coulomb interaction, the spin-orbit coupling (SOC), and the crystal field (CF). The corresponding Hamiltonian can be written as [16]

$$H_{\text{imp}} = \sum_{\substack{kmm'\\\sigma\sigma'}} [\epsilon^{k}]_{mm'}^{\sigma\sigma'} b_{km\sigma}^{\dagger} b_{km'\sigma'} + \sum_{m\sigma} \epsilon_{f} f_{m\sigma}^{\dagger} f_{m\sigma}$$

$$+ \sum_{\substack{mm'\sigma\sigma'\\\sigma\sigma'}} [\xi \mathbf{l} \cdot \mathbf{s} + \Delta_{\text{CF}}]_{mm'}^{\sigma\sigma'} f_{m\sigma}^{\dagger} f_{m'\sigma'}$$

$$+ \sum_{\substack{kmm'\\\sigma\sigma'}} ([V^{k}]_{mm'}^{\sigma\sigma'} f_{m\sigma}^{\dagger} b_{km'\sigma'} + \text{h.c.}) \qquad (1)$$

$$+ \frac{1}{2} \sum_{\substack{mm'm'\\m''\sigma\sigma'}} U_{mm'm''m''} f_{m\sigma}^{\dagger} f_{m'\sigma'}^{\dagger} f_{m''\sigma'} f_{m'''\sigma'},$$

where $f_{m\sigma}^{\dagger}$ creates an electron in the 5f shell and $b_{m\sigma}^{\dagger}$ creates an electron in the "bath" that consists of those host-band states that hybridize with the impurity 5f shell. The energy position ϵ_f of the impurity level, and the bath energies ϵ^k are measured from the chemical potential μ . The parameter ξ specifies the strength of the SOC and $\Delta_{\rm CF}$ is the crystal-field potential at the impurity. The parameter matrices V^k describe the hybridization between the 5f states and the bath orbitals at energy ϵ^k .

The band Lanczos method [15] is employed to find the lowest-lying eigenstates of the many-body Hamiltonian $H_{\rm imp}$ and to calculate the one-particle Green's function $[G_{\rm imp}(z)]_{mm'}^{\sigma \sigma'}$ in the subspace of the f orbitals at low temperature $(k_{\rm B}T=1/500~{\rm eV})$. The self-energy $[\Sigma(z)]_{mm'}^{\sigma \sigma'}$ is then obtained from the inverse of the Green's-function matrix $[G_{\rm imp}]$.

Once the self-energy is known, the local Green's function G(z) for the electrons in the solid,

$$[G(z)]_{\gamma_1 \gamma_2} = \frac{1}{V_{\rm BZ}} \int_{\rm BZ} d^3k \left[z + \mu - H_{\rm LDA}(\mathbf{k}) - \Sigma(z) \right]_{\gamma_1 \gamma_2}^{-1},$$
(2)

is calculated in a single-site approximation as given in [18]. Then, with the aid of the local Green's function G(z), we evaluate the occupation matrix $n_{\gamma_1\gamma_2} = -\frac{1}{\pi} \operatorname{Im} \int_{-\infty}^{E_{\mathrm{F}}} \mathrm{d}z \, [G(z)]_{\gamma_1\gamma_2}$. The matrix $n_{\gamma_1\gamma_2}$

is used to construct an effective LDA+U potential V_U , which is inserted into Kohn–Sham-like equations:

$$[-\nabla^2 + V_{\text{LDA}}(\mathbf{r}) + V_U + \xi(\mathbf{l} \cdot \mathbf{s})]\Phi_{\mathbf{k}}^b(\mathbf{r}) = \epsilon_{\mathbf{k}}^b \Phi_{\mathbf{k}}^b(\mathbf{r}).$$
(3)

These equations are iteratively solved until self-consistency over the charge density is reached. In each iteration, a new Green's function $G_{\rm LDA}(z)$ [which corresponds to G(z) from Eq.(2) with the self-energy Σ set to zero], and a new value of the 5f-shell occupation are obtained from the solution of Eq. (3). Subsequently, a new self-energy $\Sigma(z)$ corresponding to the updated 5f-shell occupation is constructed. Finally, the next iteration is started by evaluating the new local Green's function, Eq.(2).

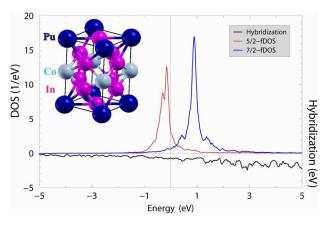


FIG. 1. (Color online) The Pu atom LDA $j=5/2,\,7/2$ projected DOS, and LDA hybridization function $\Delta(\epsilon)=-\frac{1}{\pi}ImTr[G^{-1}(\epsilon+i\delta)]$. The inset shows the PuCoIn₅ crystal structure.

In order to determine the bath parameters V^k and ϵ^k , we assume that the LDA represents the non-interacting model. We then associate the LDA Green's function $G_{LDA}(z)$ with the Hamiltonian of Eq. (1) when the coefficients of the Coulomb interaction matrix are set to zero $(U_{mm'm''m'''}=0)$. The hybridization function $\Delta(\epsilon)$ is then estimated as $\Delta(\epsilon) =$ $-\frac{1}{\pi} \operatorname{Im} \operatorname{Tr}[G_{LDA}^{-1}(\epsilon+i\delta)]$. The curve obtained for $\Delta(\epsilon)$ is shown in Fig. 1, together with the j = 5/2, 7/2projected LDA densities of the f-states. The results also show that the hybridization matrix is, to a good approximation, diagonal in the $\{j, j_z\}$ representation. Thus, we assume the first and fourth terms in the impurity model, Eq. (1), to be diagonal in $\{j, j_z\}$, so that we only need to specify one bath state (six orbitals) with $\epsilon_{j=5/2}^{k=1}$ and $V_{j=5/2}^{k=1}$, and another bath state (eight orbitals) with $\epsilon_{j=7/2}^{k=1}$ and $V_{j=7/2}^{k=1}$. Assuming that the most important hybridization is the one occurring in the vicinity of E_F , the numerical values of the bath parameters $V_{5/2,7/2}^{k=1}$ are found from the relation [20] $\sum_{k} |V_{k}^{j}|^{2} \delta(\epsilon_{k}^{j} - \epsilon) = -\Delta(\epsilon)/N_{f}$ integrated over the

energy interval, $E_F - 0.5$ eV $\leq \epsilon \leq E_F + 0.5$ eV, with $N_f = 6$ for j = 5/2 and $N_f = 8$ for j = 7/2. The bath-state energies $\epsilon_{5/2,7/2}^{k=1}$ shown in Table I are adjusted to approximately reproduce the LDA 5f-state occupations $n_f^{5/2}$ and $n_f^{7/2}$.

TABLE I. 5f-states occupations $n_f^{5/2}$ and $n_f^{7/2}$, and bath state parameters $\epsilon_{5/2,7/2}^1$ (eV), $V_{5/2,7/2}^1$ (eV) for Pu-atom in PuCoIn₅, PuCoGa₅, and δ -Pu from LDA calculations.

Material	$n_f^{5/2}$	$n_f^{7/2}$	$\epsilon_1^{5/2}$	$V_1^{5/2}$	$\epsilon_1^{7/2}$	$V_1^{7/2}$
PuCoIn ₅	4.78	0.39	0.36	0.21	-0.25	0.25
$PuCoGa_5$	4.38	0.76	0.25	0.29	-0.07	0.34
δ -Pu	4.16	0.85	0.33	0.27	-0.01	0.36

In the calculations we used an in-house implementation [21, 22] of the FP-LAPW method that includes both scalar-relativistic and spin-orbit coupling effects. The calculations were carried out assuming a paramagnetic state with crystal structure parameters for $PuCoIn_5$, $PuCoGa_5$, and δ -Pu taken from Refs. [11, 23, 24], respectively. The Slater integrals were chosen as $F_0 = 4.0$ eV, and $F_2 = 7.76$ eV, $F_4 =$ 5.05 eV, and $F_6 = 3.07 \text{ eV}$ [25]. They corresponds to commonly accepted values for Coulomb's U = 4.0eV and exchange J = 0.64 eV. The SOC parameters $\xi = 0.28 \text{ eV}$ for PuCoIn₅ and PuCoGa₅ and 0.29 eV for δ -Pu were determined from LDA calculations. CF effects were found to be negligible and $\Delta_{\rm CF}$ was set to zero. For the double-counting term entering the definition of the LDA+U potential, V_U , we have adopted the fully-localized (or atomic-like) limit (FLL) $V_{dc} = U(n_f - 1/2) - J(n_f - 1)/2$. Furthermore, we set the radii of the atomic spheres to 3.1 a.u. (Pu), 2.3 a.u. (Co), 2.3 a.u. (Ga), and 2.5 a.u. (In). The parameter $R_{Pu} \times K_{max} = 10.54$ determined the basis set size, and the Brillouin zone (BZ) sampling was performed with 1152 k points. The self-consistent procedure defined by Eqs. (1)–(3) was repeated until the convergence of the 5 f-manifold occupation n_f was better than 0.01.

We are now ready to discuss the solution of Eq.(1). For PuCoIn₅, the ground state of the cluster formed by the 5f shell and the bath is given by a superposition of a magnetic sextet (23%) and a non-magnetic singlet (77%), with occupation numbers $\langle n_f \rangle = 5.40$ in the f shell and $\langle n_{bath} \rangle = 8.40$ in the bath states. This ground state is not a singlet and carries a non-zero magnetic moment. For the 5f shell alone, the expectation values of the spin (S_f) , orbital (L_f) and total (J_f) angular moments can be calculated as $\langle \hat{X}_f^2 \rangle = X_f(X_f+1)$ $(X_f=S_f,L_f,J_f)$, giving $S_f=2.27$, $L_f=3.90$, and $J_f=2.09$. The individual components of the moments vanish, $\langle \hat{S}_f^z \rangle = \langle \hat{L}_f^z \rangle = 0$, unless the symmetry is broken by an external magnetic field.

In the case of PuCoGa₅, on the other hand, the hybridized ground state of the impurity is a nonmagnetic singlet with all angular moments of the 5fbath cluster equal to zero (S = L = J = 0). It consists of $\langle n_f \rangle = 5.30 f$ states and $\langle n_{bath} \rangle = 8.70$ bath states. In a pictorial way, we can imagine that the magnetic moment of the 5f shell (for which we get $S_f = 2.18$, $L_f = 4.05, J_f = 2.43$) is completely compensated by the moment carried by the electrons in the conduction band. As the value of the 5f magnetic moment fluctuates in time, because of the intermediate-valence electronic configuration, this compensation must be understood as dynamical in nature. The same situation is realized in δ -Pu ($S_f = 2.11, L_f = 4.21, J_f = 2.62$), whose ground state is found to be a nonmagnetic singlet with $\langle n_f \rangle = 5.21$ and $\langle n_{bath} \rangle = 8.79$.

The 5f-orbital density of states (DOS) obtained from Eq. (2) for the three investigated compounds is shown in Fig. 2. Below the Fermi energy E_F the DOS exhibits the three-peak structure typical for Pu and for a number of its compounds, and its shape is in good agreement with experimental photoemission spectra. It can be noticed that the multiplets for the atomic f^6 configuration ($f^6 \to f^5$ transition, lying closer to E_F) are better resolved than for the f^5 part of the spectrum ($f^5 \to f^4$ transition).

Comparison with previous LDA+Hubbard-I (HIA) calculation for δ -Pu [18], and PuCoGa₅ [26] shows that the three-peak manifold lying above 2 eV binding energy has a slight upright shift towards E_F . At binding energies around 4 eV, the LDA+HIA peaks are substantially modified, and in the LDA+ED calculations they are spread over a \sim 3 eV energy interval. These changes in the DOS are induced by the hybridization and suggest partial delocalization of the f^5 multiplet. This is a situation suggested first by Hanzawa [27] in intermediate-valence rare-earth compounds such as SmS or SmB₆, where fluctuations occur between two atomic-like 4f configurations. Here, the 5f states remain localized for the f^6 configuration but become itinerant for the f^5 one.

As the many-body resonances lying closer to the Fermi energy are produced by $f^6 \to f^5$ multiplet transitions, they are in a way analogs to the Racah peaks, specific transitions between Racah multiplets [28] of f^n and $f^{n\pm 1}$. On the other hand, these structures determine the metallic character of the investigated materials that can therefore be considered as a realization of a Racah metal, situated between the two limiting cases represented by fully localized intermediate-valence rare-earth compounds and metallic systems (e.g., nickel) with a non-integer number of d electrons.

Both PuCoGa₅ and δ -Pu display a temperatureindependent magnetic susceptibility at low temperatures [6, 29]. Analogous to the intermediate-valence rare-earth compounds [30], the magnetic susceptibil-

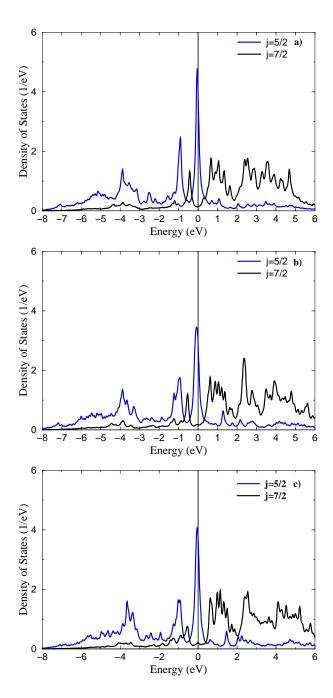


FIG. 2. (Color online) f-electron density of states (DOS, j = 5/2, 7/2 projected) for the Pu atom in PuCoIn₅ (a), PuCoGa₅ (b) and δ -Pu (c).

ity is anticipated to behave as $\chi \sim 1/(T+T_{fc})$, where the temperature T_{fc} describes fluctuations between the 5f and conduction band electron states. T_{fc} corresponds indeed to the broadening of the quasiparticle resonance near E_F due to valence fluctuations [31]. As the ground state of the impurity is a singlet, we estimate T_{fc} using a renormalized perturbation theory of the Anderson model [16], $T_{fc} = -\frac{\pi^2}{4}Z[\Delta(E_F)/N_f]$, where $[\Delta(E_F)/N_f]$ is the hybridization per orbital

at E_F , and Z is a quasiparticle weight, $Z=(\mathrm{Tr}[N(E_F)(1-\frac{d\Sigma(\epsilon)}{d\epsilon})|_{\epsilon=E_F}]/\,\mathrm{Tr}[N(E_F)])^{-1}$. We get $T_{fc}=72$ meV (~850 K) for PuCoGa₅ and $T_{fc}=63$ meV (~750 K) for δ -Pu. Since T_{fc} is high, χ remains constant for $T\ll T_{fc}$, as observed experimentally for PuCoGa₅ and δ -Pu. The situation is different in the case of PuCoIn₅ where the ground state of the impurity is not a pure singlet due to weaker hybridization. Consequently, the temperature dependence of χ is expected to be more pronounced.

The electronic specific-heat coefficient can be estimated as $\gamma = \frac{\pi^2}{3} k_B^2 \operatorname{Tr}[N(E_F)(1 - \frac{d\Sigma(\omega)}{d\omega})|_{\omega=0}]$. For δ -Pu, we get ≈ 44 mJ K⁻² mol⁻¹, in very good agreement with experimental data. For PuCoGa₅, we get ≈ 43 mJ K⁻² mol⁻¹ which is smaller than the experimental value of 80–100 mJ K⁻² mol⁻¹. For PuCoIn₅, the estimated γ value of ≈ 52 mJ K⁻² mol⁻¹ is even further away from the experimental value of ≈ 180 mJ K⁻² mol⁻¹. In this case, it is difficult to obtain an accurate value for γ due to the sharp DOS peak in the vicinity of E_F (see Fig. 2). When taken right at the DOS peak position, the γ value of 95 mJ K⁻² mol⁻¹ is obtained. Also, note that a possible enhancement of

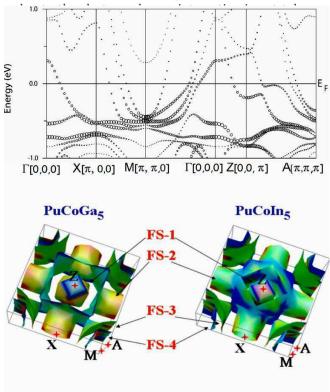


FIG. 3. (Color online)(Top) The band structure with f-weight fatbands for PuCoIn₅, and (bottom) the Fermi surface of PuCoGa₅ and PuCoIn₅ obtained from LDA+ED calculations. The shade of colors encodes the size of the energy gradient.

Figure 3 shows the band structure and the corre-

sponding Fermi Surface (FS) for PuCoIn₅, calculated from the solutions of Eq. (3), which represents an extended LDA+U static-mean-field band structure with the 5f-states occupation matrix obtained from the local impurity Greens function Eq.(2). For comparison, Fig. 3 shows also the FS for PuCoGa₅ (Fig. S2 of Ref. [10]). Close similarities in the band structure of the two compounds are immediately apparent. Both are compensated multiband metals, as the Fe-based superconductors, and for both materials the f bands move away from the Fermi level when the Coulomb-U is included, as can be seen by examining the fweighted fatbands. The Fermi surfaces are composed by four sheets (1-4), one that is hole-like (FS-1) and three that are electron-like (FS-2,3,4). The Fermi velocities ratio $\langle v_{x,y}^2 \rangle^{\frac{1}{2}} / \langle v_z^2 \rangle^{\frac{1}{2}}$ of 1.54 for PuCoIn₅, and 1.55 for PuCoGa₅ are calculated in reasonable agreement with the experimental anisotropy ratio of the critical field H_{c2} , 2 – 2.3 for PuCoIn₅, and indicate a two-dimensional character of the electronic structure.

DFT electronic structure calculations for Pu-based 115 material have recently been reported by Ronning et al. [13] and Zhu et al. [12] Their analysis of the DFT band structure and FS (see, e.g., Figs. 3 and 4 of Ref. [12]) indicated two possible superconducting gap symmetries, the so-called $s\pm$ and $d_{x^2-y^2}$, which correspond to a pairing potential peaked at the $(\pi,\pi,0)$ reciprocal lattice position. The conclusion was drawn that for Pu-based "115" superconductors, the $s\pm$ order parameter is more likely that the $d_{x^2-y^2}$ one. This is in contradiction with point-contact spectroscopy results [10] showing a zero-bias conductance anomaly that is not expected for $s\pm$ gap symmetry [32].

The presence of a 5f local moment dynamically compensated by the surrounding conduction electrons together with the f^5 - f^6 intermediate-valence ground state in $PuCoGa_5$ and $PuCoIn_5$ opens various possibilities for unconventional superconductivity. In $PuCoIn_5$ the Puf-shell local moment is not fully compensated and superconductivity could be related to an antiferromagnetic quantum critical point [11, 33]. On the other hand, in $PuCoGa_5$ the ground state is a singlet and it seems more plausible that superconductivity results from a valence instability, as in heavy-fermion superconductors [34].

We are grateful to D. Daghero and L. Havela for helpful comments and discussion. We acknowledge financial support from Czech Republic Grants No. GACR P204/10/0330 and No. GAAV IAA100100912 and from DFG Grant No. 436 TSE 113/53/0-1.

- [1] B. Johansson, Phys. Rev. B 11, 2740 (1975).
- [2] M. I. Katsnelson, I. V. Solovyev, and A. V. Trefilov, JETP Letters 56, 272 (1992).
- [3] S. Y. Savrasov, G. Kotliar, and E. Abrahams, Nature 410, 793 (2001).
- [4] A. Georges, G. Kotliar, W. Krauth, and M. Rozenberg, Rev. Mod. Phys. 68, 13 (1996).
- [5] J. H. Shim, K. Haule, and G. Kotliar, Nature 446, 513 (2007).
- [6] J. C. Lashley, A. Lawson, R. J. McQueeney, and G. H. Lander, Phys. Rev. B 72, 054416 (2005).
- [7] J. Sarrao et al., Nature 420, 297 (2002).
- [8] N. J. Curro et al., Nature 434, 622 (2005).
- [9] F. Jutier et al., Phys. Rev. B 77, 024521 (2008).
- [10] D. Daghero et al., Nat. Commun. 3, 786 (2012).
- [11] E. Bauer et al., J. Phys. Condens. Matter 24, 052206 (2012).
- [12] J.-X. Zhu et al., Europhys. Lett. 97, 57001 (2012).
- [13] F. Ronning *et al.*, J. Phys. Condens. Matter **24**, 294206 (2012).
- [14] J. Rusz and P. M. Oppeneer, unpublished (2012).
- [15] J. Kolorenč, A. I. Poteryaev, and A. I. Lichtenstein, Phys. Rev. B 85, 235136 (2012).
- [16] A. Hewson, The Kondo Problem to Heavy Fermions (Cambridge University Press, 1993).
- [17] E. Wimmer, H. Krakauer, M. Weinert, and A. J. Freeman, Phys. Rev. B. 24, 864 (1981).
- [18] A. B. Shick, J. Kolorenč, A. I. Lichtenstein, and L. Havela, Phys. Rev. B 80, 085106 (2009).
- [19] A. I. Lichtenstein and M. I. Katsnelson, Phys. Rev. B 57, 6884 (1998).
- [20] O. Gunnarsson, O. K. Andersen, O. Jepsen, and J. Zaanen, Phys. Rev. B 39, 1708 (1989).
- [21] A. B. Shick, A. I. Liechtenstein, and W. E. Pickett, Phys. Rev. B 60, 10763 (1999).
- [22] A. B. Shick and W. E. Pickett, Phys. Rev. Lett. 86, 300 (2001).
- [23] I. Opahle and P. M. Oppeneer, Phys. Rev. Lett. 90, 157001 (2003).
- [24] H. M. Ledbetter and R. L. Moment, Acta Metall. 24, 891 (1976).
- [25] K. Moore and G. van der Laan, Rev. Mod. Phys. 81, 235 (2009).
- [26] A. B. Shick, J. Rusz, J. Kolorenč, P. M. Oppeneer, and L. Havela, Phys. Rev. B 83, 155105 (2011).
- [27] K. Hanzawa, J. Phys. Soc. Jpn. 67, 3151 (1998).
- [28] G. Racah, Phys. Rev. **76**, 1352 (1949).
- [29] A. Hiess et al., Phys. Rev. Lett. 100, 076403 (2008).
- [30] D. Khomskii, Sov. Phys. Usp. **129**, 443 (1979).
- [31] C. M. Varma and Y. Yafet, Phys. Rev. B 13, 2950 (1976).
- [32] D. Daghero, M. Tortello, G. Ummarino, and R. Gonnelli, Rep. Prog. Phys. 74, 124509 (2011).
- [33] T. Das, J.-X. Zhu, and M. J. Graf, Phys. Rev. Lett. 108, 017001 (2012).
- [34] K. Miyake, J. Phys. Condens. Matter 19, 125201 (2007).