# Modelling Gamma-Ray Photon Emission & Pair Production in High-Intensity Laser-Matter Interactions

C.P. Ridgers $^{1,2\dagger}$ , J.G. Kirk $^3$ , R. Duclous $^4$ , T. Blackburn $^1$ , C.S. Brady $^5$ , K. Bennett $^5$ , T.D.Arber $^5$ , A.R. Bell $^{1,2}$ 

<sup>1</sup> Clarendon Laboratory, University of Oxford, Parks Road, Oxford, OX1 3PU, UK
<sup>2</sup> Central Laser Facility, STFC Rutherford-Appleton Laboratory, Chilton, Didcot, Oxfordshire, OX11 0QX, UK

Max-Planck-Institut für Kernphysik, Postfach 10 39 80, 69029 Heidelberg, Germany
 Commissariat à l'Energie Atomique, DAM DIF, F-91297 Arpajon, France
 Centre for Fusion, Space and Astrophysics, University of Warwick, Coventry, CV4 7AL,
 IIK

#### Abstract

In high-intensity ( $> 10^{21} \rm W cm^{-2}$ ) laser-matter interactions gamma-ray photon emission by the electrons can strongly effect the electron's dynamics and copious numbers of electron-positron pairs can be produced by the emitted photons. We show how these processes can be included in simulations by coupling a Monte-Carlo algorithm describing the emission to a particle-in-cell code. The Monte-Carlo algorithm includes quantum corrections to the photon emission, which we show must be included if the pair production rate is to be correctly determined. The accuracy, convergence and energy conservation properties of the Monte-Carlo algorithm are analysed in simple test problems.

# 1. Introduction

High power lasers, operating at intensities  $I > 10^{21} \rm W cm^{-2}$ , create extremely strong electromagnetic fields ( $E_L \gtrsim 10^{14} \rm V m^{-1}$ ). These fields can accelerate electrons sufficiently violently that they radiate a large fraction of their energy as gamma-rays within a single laser cycle. As a result the radiation reaction force becomes important in determining the electron trajectories [1]. In addition, quantum aspects of the radiation emission are important [2, 3, 4, 5] and the emitted photons readily produce electron-positron pairs [6]. Gamma-ray photon and pair production can be investigated with today's petawatt-power lasers in specially arranged experiments. Furthermore, these emission processes will dominate the dynamics of plasmas generated by next generation 10PW lasers [7, 8, 9]. In 10PW laser-plasma interactions the QED emission processes and

 $<sup>^\</sup>dagger \text{Present}$  address: Department of Physics, The University of York, Heslington, York, YO10 5DD, UK

the plasma physics processes are strongly coupled. The resulting plasma is best defined as a 'QED-plasma', partially analogous to those thought to exist in extreme astrophysical environments such as the magnetospheres of pulsars & active black holes [10]. It is therefore highly desirable that gamma-ray photon emission and pair production be included in laser-plasma simulation codes. In this paper we will describe how these processes may be simulated using a Monte-Carlo algorithm [4] and how this algorithm can be coupled to a particle-in-cell (PIC) code [11], allowing self-consistent simulations of QED-plasmas.

Several PIC codes have been modified to include a classical description of gamma-ray emission and the resulting radiation reaction [12]. The neglect of quantum effects limits the range of validity of such codes. The parameter which determines the importance of quantum effects in emission by an electron is  $\eta = E_{RF}/E_s$  where  $E_{RF}$  is the electric field in the electron's rest frame and  $E_s = 1.3 \times 10^{18} \mathrm{Vm^{-1}}$  is the Schwinger field required to break down the vacuum into electron-positron pairs [13]. When  $\eta \sim 1$ : (i) classical theory predicts unphysical features, such as the emission of photons with more energy than the parent electron. Quantum modifications to the radiated spectrum are, therefore, essential [14, 15]. (ii) A quantum description of photon emission is probabilistic and as a result the electron motion becomes stochastic [16]. (iii) The emitted photons are sufficiently energetic to readily produce electron-positron pairs [14]. These pairs go on to generate photons and thus further pairs, initiating a cascade of pair production [6].

The importance of quantum effects in current and next-generation laser-matter interactions can be estimated by assuming that  $E_{RF} \sim \gamma E_L$ , where  $E_L$  is the laser's electric field and  $\gamma$  is the Lorentz factor of the electrons in the laser fields. For current 1PW lasers (intensity  $I \sim 10^{21} \mathrm{Wcm^{-2}}) \; E_L/E_s \sim 10^{-4}$ . To reach  $\eta > 0.1$ ,  $\gamma > 1000$  is required. The laser pulse typically accelerates electrons to  $\gamma \sim a$ , where  $a = eE_L\lambda_L/2\pi m_ec^2$  is the strength parameter of the laser wave ( $\lambda_L$  is the laser wavelength). For  $I = 10^{21} \mathrm{Wcm^{-2}}$ , a = 30 and so in order to observe quantum effects the electrons must be accelerated to high energies externally. GeV electron beams, which can now be generated by laserwakefield acceleration [17], are sufficient. The collision of such a beam with a 1PW laser pulse could reach the  $\eta > 0.1$  regime [18, 19]. In fact this regime has recently been reached in similar experiments where an energetic electron beam, produced by a particle accelerator, interacts with strong crystalline fields [20]<sup>1</sup>.

In the case where the electron beam is externally accelerated and then collided with a laser pulse, the plasma processes which cause the acceleration and the gamma-ray & pair emission during the collision are decoupled and may be considered separately. The same is true of recent laser-solid experiments

<sup>&</sup>lt;sup>1</sup>Other experiments have been performed where: a particle accelerator produced a beam of electrons with 46.6GeV which subsequently collided with a laser pulse of  $I=10^{18}-10^{19} \mathrm{Wcm^{-2}}$  [21]; (2) laser wakefield acceleration produced 100MeV electrons which were collided with a pulse of  $I=5\times10^{18} \mathrm{Wcm^{-2}}$  [22]. However due to the low laser intensity the radiation (and pair production in the former experiment) are in a substantially different regime to those considered here.

where photon and pair production occur in the electric fields of the nuclei of high-Z materials far from the laser focus [23]. By contrast, in laser-solid interactions at intensities expected to be reached by next-generation 10PW lasers (>  $10^{23} \text{Wcm}^{-2}$  [24])  $E_L/E_s \gtrsim 10^{-3}$  and  $a \gtrsim 100$  and so the laser pulse itself can accelerate electrons to high enough energies to reach  $\eta > 0.1$ . In this case the emission & plasma processes both occur in the plasma generated at the laser focus. The rates of the QED emission processes for a given electron in the plasma depend on the local electromagnetic fields and the electron's energy, which are determined by the plasma physics processes. Conversely, the QED emission processes can alter the plasma currents and so affect the plasma physics. As a result the macroscopic plasma processes and the QED emission processes cannot be considered separately in the resulting QED-plasma.

In this paper we will describe a Monte-Carlo algorithm for calculating the emission of gamma-ray photons and pairs in strong laser fields. In addition to being more widely applicable than a classical description of the emission, this quantum description of emission in terms of discrete particles is more suited to coupling to a Particle-in-Cell code. We will detail how this coupling can be achieved so as to self-consistently model the feedback between the plasma and emission processes; we will refer to the coupled code as 'QED-PIC' for brevity. QED-PIC codes based on this or a similar technique have recently been employed for simulations of both laser-plasma interactions [7, 8, 9] and pulsar magnetospheres [25].

## 2. The Emission Model

The emission model described here is detailed in Refs. [2] & [4]. For completeness, we will summarise the important details in this section. The electromagnetic field is split into high & low frequency components. The low frequency macroscopic fields (the 'laser fields') vary on scales similar to the laser wavelength and are coherent states that are unchanged in QED interactions. These fields behave classically [26] and are computed by solving Maxwell's equations including the plasma charges and currents smoothed on this length scale. Interactions between electrons, positrons and the high-frequency component of the electromagnetic field (gamma-rays) can be included using the method described by Baier and Katkov [27], in which particles (electrons, positrons and photons) move classically in between point-like QED interactions. The interaction probabilities are calculated using the strong-field or Furry representation [28], in which the charged particle basis states are 'dressed' by the laser fields. Feynman diagrams for the dominant first-order (in the fine-structure constant  $\alpha_f$ ) interactions included in the model are shown in figure 1 and represent: the emission of a gamma-ray photon by an electron accelerated by the laser fields (the equivalent process of photon emission by a positron is also included in the model) & the creation of an electron-positron pair by a gamma-ray photon interacting with the laser fields.

This approach rests on two approximations:

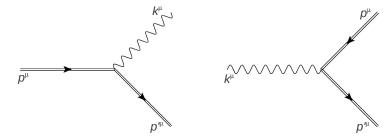


Figure 1: Diagrammatic representation of the emission processes included in the model: photon emission by an electron (left) & pair production by a photon (right). The double lines represent 'dressed' states.

- 1. The macroscopic laser fields are treated as static during the QED interactions, i.e., 'instantaneous' and 'local' values of the transitions rates are calculated. This approximation holds if the coherence length<sup>2</sup> associated with the interaction is small compared to  $\lambda_{\rm L}$ . In the case of a monochromatic plane wave, the coherence length is  $\lambda_{\rm L}/a$  [15], so the approximation is valid for  $a \gg 1$ .
- 2. The laser fields are much weaker than the Schwinger field. In this case we may make the approximation that the emission rates depend only on the Lorentz-invariant parameters:  $\eta = (e\hbar/m_e^3 c^4)|F_{\mu\nu}p^{\nu}| = E_{RF}/E_s$  and  $\chi = (e\hbar^2 2m_e^3 c^4)|F^{\mu\nu}k_{\nu}|, p^{\mu}(k^{\mu})$  is the electron's (photon's) 4-momentum; and are independent of the Lorentz invariants  $\mathcal{F} = |E^2 - c^2 B^2|/E_s^2 \& \mathcal{G} = |\mathbf{E} \cdot c\mathbf{B}|/E_s^2$ associated with the laser fields. This requires  $\eta^2, \chi^2 \gg \text{Max}[\mathcal{F}, \mathcal{G}] \& \mathcal{F}, \mathcal{G} \ll 1$ . For next generation 10PW laser pulses  $\eta, \chi \sim O(1) \& E_L/E_s \sim 10^{-3}$  and so this approximation does not unduly limit the validity of the model. Under this 'weakfield' approximation the emission rates in the particular macroscopic field configuration approximately equal those in any other configuration with  $\mathcal{F}, \mathcal{G} \ll 1$ , provided the configurations share the same values of  $\eta$  and  $\chi$ . Furthermore, this approximation ensures that the particle dynamics in between QED interactions may be treated classically [27]. Convenient configurations are a uniform, static magnetic field [14] and a plane wave [29]. The reaction rates for the processes shown in figure 1 in these field configurations are well-known. Here we use the nomenclature of the the static magnetic field case in which: photon emission corresponds to synchrotron radiation, also called magnetic bremsstrahlung and pair creation corresponds to magnetic pair production<sup>3</sup>.

#### 2.1. Synchrotron Radiation

The (spin & polarisation averaged) rate of emission of gamma-ray photons by an electron (or positron) in a constant magnetic field, where  $cB \ll E_s$ , is

<sup>&</sup>lt;sup>2</sup>In the classical picture the coherence length is the path length over which an electron (of energy  $\gamma m_e c^2$ .) is deflected by  $1/\gamma$ 

<sup>&</sup>lt;sup>3</sup>In the plane-wave case these processes correspond to nonlinear Compton scattering and multiphoton Breit-Wheeler pair production.

$$\frac{d^2N_{\gamma}}{d\chi dt} = \frac{\sqrt{3}\alpha_f c}{\lambda_c} \frac{cB}{E_s} \frac{F(\eta, \chi)}{\chi} \tag{1}$$

The electron's energy is parameterised by  $\eta$  and the photon's energy by  $\chi$ .  $\lambda_c$  is the Compton wavelength &  $F(\eta,\chi)$  is the quantum-corrected synchrotron spectrum as given by Erber [14] and Sokolov & Ternov [15].  $F(\eta,\chi)$  is reproduced in Appendix A. The modification of  $F(\eta,\chi)$  away from the classical synchrotron spectrum leads to a quantum correction to the instantaneous power radiated  $\mathcal{P} = (4\pi m_e c^3/3\lambda_c)\alpha_f\eta^2g(\eta) = \mathcal{P}_cg(\eta)$ .  $\mathcal{P}_c$  is the classical power and  $g(\eta) \approx [1 + 4.8(1 + \eta)\ln(1 + 1.7\eta) + 2.44\eta^2)]^{-2/3}$ . Note that when  $\eta = 1$ ,  $g(\eta) = 0.2$  and  $\mathcal{P}$  is reduced by a factor of five.

Equation (1) can be written in terms of  $\eta$  by multiplying through by  $\gamma$  and identifying  $\eta = \gamma cB/E_s$ . Integrating over  $\chi$  yields

$$\frac{dN_{\gamma}}{dt} = \frac{\sqrt{3}\alpha_f c}{\lambda_c} \frac{\eta}{\gamma} h(\eta) = \lambda_{\gamma}(\eta)$$
 (2)

The exact forms for  $g(\eta)$  &  $h(\eta)$  are given in Appendix A. The alternative, more compact, symbol  $\lambda_{\gamma}$  will be more convenient to use in the later equations (6) & (7). The probability that a photon is emitted with a given  $\chi$  (by an electron with a given  $\eta$ ) is  $p_{\chi}(\eta,\chi) = [1/h(\eta)][F(\eta,\chi)/\chi]$ . The emitting electron or positron experiences a recoil in the emission which, ignoring momentum transferred to the background field, balances the momentum of the emitted photon.

#### 2.2. Magnetic Pair Production

The probability of photon absorption through magnetic pair creation (averaged over spin and polarisation) in a constant magnetic field can be written in terms of a differential optical depth [14]

$$\frac{d\tau_{\pm}}{dt} = \frac{2\pi\alpha_f c}{\lambda_c} \frac{m_e c^2}{h\nu_{\gamma}} \chi T_{\pm}(\chi) = \lambda_{\pm}(\chi)$$
 (3)

 $h\nu_{\gamma}$  is the energy of the gamma-ray photon generating the electron-positron pair and  $\chi$  is the corresponding value of this parameter.  $T_{\pm}(\chi)$  controls the pair emissivity and is given in Appendix B.

The energy of the photon is split between the generated electron & positron (again ignoring momentum transferred to the macroscopic field). The probability that one member of the emitted pair has a fraction f of the photon's energy (parameterised by  $\chi$ ) is  $p_f(f,\chi)$  [30]. This function is also given in Appendix B.

## 2.3. Quasi-Classical Kinetic Equations

As mentioned above, the weak-field assumption ensures that the motion of the electron between emission events can be treated classically. However, the emission itself causes a quantum effect on the motion known as 'straggling' [4, 16]. In the quantum description emission is probabilistic rather than deterministic as in the classical picture. Considering photon emission, this leads

to a stochastic recoil of the emitting electron or positron, which gives rise to a quantum equivalent of the classical radiation reaction force [31]. The stochastic nature of this reaction force allows some electrons & positrons (the 'stragglers') to access classically inaccessible regions of phase-space.

The straggling effect may be quantified as follows. If  $f_{\pm}(\mathbf{x}, \mathbf{p}, t)d^3\mathbf{x}d^3\mathbf{p}$  is the probability that an electron or positron is at phase space coordinates  $(\mathbf{x}, \mathbf{p})$  and  $f_{\gamma}(\mathbf{x}, \mathbf{k}, t)d^3\mathbf{x}d^3\mathbf{k}$  is the equivalent for a photon, then these distribution functions obey the following quasi-classical kinetic equations [5, 16, 18].

$$\frac{\partial f_{\pm}(\mathbf{x}, \mathbf{p}, t)}{\partial t} + \mathbf{v} \cdot \nabla f_{\pm}(\mathbf{x}, \mathbf{p}, t) + \mathbf{F}_{L} \cdot \nabla_{\mathbf{p}} f_{\pm}(\mathbf{x}, \mathbf{p}, t) = \left(\frac{\partial f_{\pm}}{\partial t}\right)_{em}$$
(4)

$$\frac{\partial f_{\gamma}(\mathbf{x}, \mathbf{k}, t)}{\partial t} + c\hat{\mathbf{v}} \cdot \nabla f_{\gamma}(\mathbf{x}, \mathbf{k}, t) = \left(\frac{\partial f_{\gamma}}{\partial t}\right)_{em}$$
(5)

The left-hand side of equation (4) describes the classical propagation of electrons & positrons in the macroscopic fields between emissions. The left-hand side of equation (5) describes photons following null geodesics, i.e. propagating at c in direction  $\hat{\mathbf{v}}$ . In each equation the right-hand side describes the emission processes. As stated above, for  $a \gg 1$  the emission occurs on very small scales compared to the variations in the macroscopic field and so is effectively point-like, depending only on the local fields. Photon absorption and electron-positron annihilation have been ignored.

We assume that for a system initially containing N electrons, the N particle distribution function  $f_{-}^{N}$  can be assumed to be equal to  $Nf_{-}$ . This holds as the peak in the emitted photon energy spectrum is at much higher energy than the energy of the laser photons. As a result, the motion of the emitting electrons is not correlated on the length scales equal to the wavelength of the gammaray photons (except at the very lowest energies, where we assume a negligible amount of radiation is emitted) and the emission is incoherent.

#### 2.4. Energy Spectra in Simple Macroscopic Field Configurations

In section 3 we will discuss how equations (4) & (5) may be solved numerically in a general electromagnetic field configuration using a Monte-Carlo algorithm. However, insight may be gained by considering the following specific field configurations, which will provide test problems for the Monte-Carlo algorithm: a constant and homogeneous magnetic field and a circularly polarised electromagnetic wave.

For propagation perpendicular to a uniform & static magnetic field, the controlling parameters  $\eta$  &  $\chi$  depend only on the emitting particle's energy and the strength of the magnetic field B. We define the energy distribution as  $\Phi_{\pm,\gamma}(\gamma,t) = m_e c \int d^3 \mathbf{x} d^2 \Omega f_{\pm,\gamma}(\mathbf{x},\mathbf{p},t) p^2$ ; where  $d^2 \Omega$  is the element of solid angle in momentum space,  $\Phi_{-}(\gamma,t) d\gamma$  is the probability that an electron has Lorentz factor  $\gamma$  &  $\Phi_{\gamma,}(\epsilon,t) d\epsilon$  is the probability that the photon has energy  $\epsilon = h\nu_{\gamma}/m_e c^2$ . The equations for the evolution of these distribution functions are [16, 18]

$$\frac{\partial \Phi_{\pm}(\gamma, t)}{\partial t} = -\lambda_{\gamma}(\eta) \Phi_{\pm}(\gamma, t) + \int_{\gamma}^{\infty} d\gamma' \lambda_{\gamma}(\eta') p_{\chi}(\eta', \chi) \Phi_{\pm}(\gamma', t) 
+ \int_{\chi_{1}}^{\infty} d\chi \lambda_{\pm}(\chi) p_{f}(f, \chi) \Phi_{\gamma}(\epsilon, t)$$

$$\frac{\partial \Phi_{\gamma}(\epsilon, t)}{\partial t} = -\lambda_{\pm}(\chi) \Phi_{\gamma}(\epsilon, t) + \int_{\gamma_{1}}^{\infty} d\gamma \lambda_{\gamma}(\gamma) (\eta) p_{\chi}(\eta, \chi) [\Phi_{-}(\gamma, t) + \Phi_{+}(\gamma, t)]$$
(7)

 $p_{\chi}$  is the probability that an electron or positron with parameter  $\eta$  emits a photon with  $\chi = (\gamma' - \gamma)(cB/2E_s)$ ;  $p_f$  is the probability that on pair creation, the photon gives a fraction  $f = \eta/2\chi$  of its energy to the positron [30]. The lower limits of the integrals  $\gamma_1 = (2\chi)/(cB/E_s)$  &  $\chi_1 = (\gamma/2)(cB/E_s)$  arise from energy conservation; an electron (photon) cannot emit a photon (electron-positron pair) with more energy than it possesses. It should be noted that equations (6) & (7) are only valid for ultra-relativistic electrons & positrons emitting synchrotron-like radiation; therefore  $\Phi_{\pm}$  &  $\Phi_{\gamma}$  become unreliable below some energy, where the radiation will not be synchrotron-like but can also be assumed to be unimportant.

For the case of an electron with initial  $\gamma_0$  counter-propagating relative to a plane circularly-polarised electromagnetic wave of strength parameter a, where  $\gamma_0 \gg a$ , then the energy gained by the electron from the wave may be ignored and the distribution functions are also described by equations (6) & (7). In this case  $\eta = 2\gamma E/E_s$  &  $\chi = (h\nu_\gamma/m_ec^2)(E/E_s)$ , where E is the wave's electric field

Multiplying equation (6) by  $\gamma$  and integrating over  $\gamma$  (neglecting the contribution from pair production) yields

$$\frac{d\langle \gamma \rangle}{dt} = -\left\langle \frac{\mathcal{P}(\eta)}{m_e c^2} \right\rangle \tag{8}$$

For comparison the equation of motion for a particle radiating in a deterministic fashion is

$$\frac{d\gamma_d(t)}{dt} = -\frac{\mathcal{P}[\eta_d(t)]}{m_e c^2} \tag{9}$$

 $\gamma_d(t)$  &  $\eta_d(t)$  are the Lorentz factor and  $\eta$ -parameter of the electron moving on a deterministic worldline. To arrive at this equation we have followed the Landau & Lifshitz prescription for dealing with the radiation reaction force [32] and taken the ultra-relativistic limit. We have also made the substitution  $\mathcal{P}_c \to \mathcal{P}$  [2], thus capturing the quantum reduction in the synchrotron power but not the stochasticity of the emission. Henceforth this will be described as the 'deterministic' emission model, as opposed to the 'probabilistic' model which includes the quantum stochasticity. In the classical limit the variance in  $\Phi_-$  is small,  $\Phi_- \to \delta[\gamma - \gamma_d(t)]$ ,  $d\langle \gamma \rangle/dt \to d\gamma_d/dt$  and  $\langle \mathcal{P}(\eta) \rangle \to \mathcal{P}[\eta_d(t)]$ , demonstrating correspondence between the probabilistic equation (8) and the deterministic equation (9).

#### 2.5. Feedback on the Macroscopic Fields

So far we have discussed emission in constant classical fields. However, one of the defining features of a QED-plasma is that the emission processes can influence these fields. Radiation reaction exerts a drag force, altering the velocity of the electrons and positrons and so altering the current in the plasma. Although no net current is produced in the pair production process, it acts as a source of current carriers. Subsequent acceleration by the background fields separates the electron and positron which then alter the current in the plasma. These modifications to the current effect the evolution of the macroscopic fields.

## 3. The Monte-Carlo Algorithm

In this section the Monte-Carlo emission algorithm introduced in Ref. [4] will be summarised. This algorithm solves equations (4) & (5) for the distribution functions  $f_{\pm}$  and  $f_{\gamma}$ , capturing the probabilistic nature of the emission. The cumulative probability of emission after a particle traverses a plasma of optical depth  $\tau_{em}$  is  $P(t) = 1 - e^{-\tau_{em}}$ . Each macroparticle is assigned an optical depth at which it emits by the following procedure. First P is assigned a pseudo-random value between 0 and 1. The equation for P above is then inverted to yield  $\tau_{em}$ . For each particle the optical depth evolves according to  $\tau(t) = \int_0^t \lambda[\eta(t')]dt'$ ;  $\lambda$  is the appropriate rate of emission. This equation is solved numerically by first-order Eulerian integration, i.e.  $\tau(t + \Delta t) = \tau(t) + \lambda(t)\Delta t$ . As the macroscopic fields are quasi-static, the emission is assumed point-like and the rates  $\lambda$  depend on the local values of the electromagnetic fields and the particle's energy; these are provided by the PIC code. The values of the functions  $h(\eta)$  &  $T_{\pm}(\chi)$  are found by linearly interpolating the values stored in look-up tables. When the condition  $\tau = \tau_{em}$  is met the particle emits.

The energy of an emitted photon is obtained from the cumulative probability  $P_{\chi}(\eta,\chi) = \int_0^{\chi} d\chi' p_{\chi'}(\eta,\chi')$ , which is tabulated.  $P_{\chi}$  is assigned to the emitted photon pseudo-randomly in the range [0,1]. The value of  $\chi$  to which this corresponds at the emitting particle's value of  $\eta$  is linearly interpolated from tabulated values of  $P_{\chi}$ . The table is cut off at a minimum photon energy, chosen such that the energy of the ignored photons sums to no more than  $10^{-9}$  times the energy summed over the spectrum at the corresponding value of  $\eta$ . Photons below the cut-off can therefore be safely ignored.

The emitted photon is added to the simulation and assigned an optical depth at which it will create a pair. The emitting electron or positron recoils, the final momentum  $\mathbf{p}_f$  being calculated by subtracting the photon's momentum from the initial momentum  $\mathbf{p}_i$ :  $\mathbf{p}_f = \mathbf{p}_i - (h\nu_{\gamma}/c)\hat{\mathbf{p}}_i$ . When the photon's optical depth reaches the assigned value it creates a pair and is annihilated. Its energy must be shared between the electron and positron in the pair. The cumulative probability that the positron has energy  $fh\nu_{\gamma}$ ,  $P_f(f,\chi) = \int_0^f df' p_{f'}(f',\chi)$ , is

tabulated as a function of f and  $\chi$ ; f is selected by the same procedure as the photon energy in gamma-ray emission. The pair is then added to the simulation.

The look-up tables used by the Monte-Carlo algorithm for  $h(\eta)$ ,  $T_{\pm}(\chi)$ ,  $P_{\chi}(\eta,\chi)$  &  $P_{f}(f,\chi)$  are provided as supplementary online data.

## 3.1. Accuracy, Numerical Convergence & Energy Conservation

Here we discuss the time-step constraints, convergence & conservation properties of the Monte-Carlo algorithm. In the Monte-Carlo simulation each particle can only emit once in a time-step  $\Delta t$ . There is a finite probability, however, that a particle should emit multiple times over the duration  $\Delta t$ . To minimise this we require  $\Delta t/\Delta t_{QED} \ll 1$ , where:  $\Delta t_{QED} = 1/\text{Max}[\lambda_{\gamma}]$  and  $\text{Max}[\lambda_{\gamma}] = (2\sqrt{3}\alpha_f c/\lambda_c)[\text{Max}(E,cB)/E_s]h_0$  is the maximum possible rate of photon emission; Max(E,cB) is the maximum electromagnetic field and  $h_0 = 5.24$ . In a situation where prolific pair production occurs one might conclude that the time-step constraint  $\Delta t\lambda_{\pm} \ll 1$  is also important. However, this constraint is always an order of magnitude less stringent than that for photon production<sup>4</sup>.

Sufficient macroparticles must be used that  $\Phi_-$ ,  $\Phi_\gamma$  &  $\Phi_+$  are adequately sampled. The number of particles N required depends on the specific physical quantity which is being examined. Quantities such as the total energy emitted as gamma-ray photons and pairs vary between simulations with a standard deviation  $\sigma_N = \sigma/\sqrt{N}$ , where  $\sigma$  is the standard deviation of  $\Phi_\gamma$  &  $\Phi_+$ . To accurately estimate the total energy E we must use sufficient macroparticles that  $\sigma_N/E \ll 1$ . If one is interested in details of the spectra  $\Phi_\pm$  &  $\Phi_\gamma$ , then more macroparticles must be used.

Many more particles than originally present may be generated over the course of the simulation. This may be addressed by: deleting photons immediately after generation; merging macroparticles when the number becomes too large. The former is the approach we adopt when pair production is negligible; the latter is not implemented and is important in the simulation of electron-positron cascades as discussed in Ref. [7].

While the numerical scheme conserves momentum it does not exactly conserve energy. The fractional error in energy conservation during photon emission is  $\Delta\gamma/\gamma_i \approx (1/2\gamma_i)(1/\gamma_f - 1/\gamma_i)$ ; for  $\gamma_i, \gamma_f \gg 1$ . Here  $\gamma_i \& \gamma_f$  are the initial & final Lorentz factor of the electron or positron [4]. The equivalent result for pair creation is  $\Delta\epsilon/\epsilon_\gamma \approx (1/2\epsilon_\gamma)(1/\gamma_- + 1/\gamma_+)$  when a  $\gamma$ -ray photon of energy  $\epsilon_\gamma m_e c^2$  generates an electron of Lorentz factor  $\gamma_- \gg 1$  and a positron of Lorentz factor  $\gamma_+ \gg 1$ . These errors in energy conservation are negligibly small for  $\gamma_i \gg 1$  and  $\epsilon_\gamma \gg 1$ , which are satisfied in practically all emission events and therefore the fractional error summed over a large number of events is also small. The errors arise because in reality a small amount of momentum is transferred to the classical fields.

 $<sup>^4{</sup>m Max}(\lambda_\pm)=(2\pi\alpha_fc/\lambda_c)[{
m Max}(E,cB)/E_s]{
m Max}(T_\pm)$ . Here  ${
m Max}(T_\pm)=0.2$  and so  ${
m Max}(\lambda_\gamma)/{
m Max}(\lambda_\pm)=(\sqrt{3}/\pi)[h_0/{
m Max}(T_\pm)]\sim 10$  and photon emission always sets the timestep constraint.

#### 3.2. Coupling the Emission Algorithm to a PIC Code: QED-PIC

The Monte-Carlo emission algorithm can be used to simulate the laserelectron beam collision experiments described in the introduction. It is however necessary to include the feedback on the classical macroscopic fields, described in section 2.5, when simulating QED-plasmas generated by higher intensity laser pulses. This can be done by coupling the Monte-Carlo emission algorithm to a PIC code. The basis of the PIC technique [11], i.e. the representation of the plasma as macroparticles (each representing many real particles), is well suited to coupling to the Monte-Carlo code. Feedback between particle motion and the electromagnetic fields is calculated self-consistently by: interpolating the charge and current densities resulting from the positions and velocities of the macroparticles onto a spatial grid (this depends on the particle's 'shape function'); solving Maxwell's equations for the E & B fields; and then interpolating these fields onto the particle's positions and pushing the particles using the Lorentz force law. PIC therefore already includes the terms on the left-hand side of equation (4) for the electrons & positrons during the particle-push as well as the classical evolution of the macroscopic fields. The emission is included by including the Monte-Carlo algorithm in the PIC as a new step at the end of each time-step. During emission macrophotons and macropairs are produced which represent the same number of real photons, electrons or positrons as the emitting macroparticle and have the same shape function.

The modification to the particles velocity caused by radiation reaction is carried over to the next time-step, in which the macroscopic electromagnetic fields then separate the pairs. The effect of both radiation reaction & pair production on the macroscopic plasma currents is therefore included when Maxwell's equations are solved in the next time-step, ensuring that the interplay of plasma physics effects and the QED emission is simulated self-consistently.

The additional time-step constraint  $\Delta t_{QED}$  introduced by the Monte-Carlo algorithm can be compared to those already present in the PIC code. The Courant-Friedrichs-Lewy condition that information cannot propagate across more than one grid-cell (size  $\Delta x$ ) in a single time-step must be satisfied. As the maximum propagation speed is c, this gives  $c\Delta t_{CFL} = \Delta x = \lambda_L/n$  if n cells are used to resolve the laser wavelength. We require  $\Delta t < \Delta t_{CFL}$ . The Debye length  $\lambda_D$  of the plasma must be resolved<sup>5</sup>. In which case  $\Delta t < \lambda_D/c$ . Assuming  $\text{Max}[E, cB] = E_L$ , where  $E_L$  is the electric field of the laser, yields

$$\frac{\Delta t_{QED}}{\Delta t_{CFL}} \sim \frac{10n}{a} \qquad \frac{\Delta t_{QED}}{\Delta t_D} \sim \frac{100}{a} \left(\frac{n_e}{n_c}\right)^{1/2} \left(\frac{m_e c^2}{k_b T_e}\right)^{1/2} \tag{10}$$

Here  $k_bT_e$  is the thermal energy of the electrons in the plasma. In typical laser-solid simulations  $\Delta t_D < \Delta t_{CFL}$ ,  $n_e/n_c \sim O(10^3)$  and  $m_ec^2/k_bT_e \sim O(10^3)$ . Therefore we require  $a > O(10^5)$  for  $\Delta t_{QED}$  to be the limiting constraint. In laser-gas interactions it is usually the case that  $\Delta t_{CFL} < \Delta t_D$ . In

<sup>&</sup>lt;sup>5</sup> Although this condition can be relaxed for high-order shape functions, the time step will still be limited to a multiple of  $\lambda_D/c$ .

this case, if realtively coarse spatial resolution is used (n = 10), one requires that  $a > O(10^2)$  for  $\Delta t_{QED}$  to set the time-step.

#### 4. Testing the Monte-Carlo Algorithm

In this section the Monte-Carlo algorithm will be tested in two field configurations discussed in section 2.3: a constant magnetic field and a circularly polarised electromagnetic wave. We consider an electron bunch where the electrons initially all have energy  $\gamma_0 m_e c^2$ , moving perpendicular to the electromagnetic fields (and counter-propagating relative to the wave in the second configuration). The field strengths and values of  $\gamma_0$  for each test case are given in table 1. In each case we compare  $\Phi_-$ ,  $\Phi_\gamma$  &  $\Phi_+$  obtained from Monte-Carlo simulations to direct numerical solution<sup>6</sup> of equations (6) & (7). A comparison is also made to a 'deterministic' emission model, where  $\Phi_-(\gamma,t) = \delta[\gamma - \gamma_d(t)]$  and  $\gamma_d(t)$  is the solution to the equation of motion (9) and to a classical model where  $\gamma_d$  is calcualted assuming  $g(\eta) = 1$ .

Figures 2 & 3 show results for test problems 1 & 2, where the initial  $\eta$ ,  $\eta_0 = 1$ . The results can be summarised as follows.  $\Phi_-$ ,  $\Phi_\gamma$  &  $\Phi_+$  reconstructed from the Monte-Carlo code agree well with those obtained by direct numerical solution of equations (6) & (7). This demonstrates that sufficient particles are used in the Monte-Carlo simulations to adequately sample the energy distributions.  $\Phi_-$  is extremely broad with  $\sigma \sim \langle \gamma \rangle$  and so  $\delta[\gamma - \gamma_d(t)]$  is an extremely poor fit to the distribution. As a result the deterministic emission model fails to correctly predict the high energy tail in  $\Phi_\gamma$ . The deterministic model does however correctly determine the total energy radiated as photons and the average electron trajectory. The classical model predicts that the electrons radiate far too much energy. Pair production is sensitive to the high energy tail tail in  $\Phi_\gamma$  and so the deterministic model fails to predict the total energy emitted as positrons as well as the positron spectrum. The Monte-Carlo algorithm produces the same positron spectrum as the direct solution for  $\Phi_+$  and so also the correct value for the total energy emitted as positrons.

Figure 4 shows the results for test problem 3. In this case  $\eta_0 = 9$ . Similarly to test problems 1 & 2 the distributions  $\Phi_-$ ,  $\Phi_\gamma$  &  $\Phi_+$  obtained from the Monte-Carlo emission algorithm agree with those from direct solution of equations (6)

<sup>&</sup>lt;sup>6</sup>By first-order upwinding, ensuring the time-step is  $< 10^{-1} \Delta t_{OED}$ .

Test	$\gamma_0$	$ \mathbf{E} /E_s$	$c \mathbf{B} /E_s$	$\eta_0$
1	1000	0	$1 \times 10^{-3}$	1
2	4120	$1.22 \times 10^{-4}$	$1.22 \times 10^{-4}$	1
3	1000	0	$9 \times 10^{-3}$	9

Table 1: Details of each test case: in cases 1 & 3 electrons propagate perpendicular to a constant magnetic field, in case 2 they counter-propagate relative to a circularly polarised plane electromagnetic wave.  $\eta_0$  is its initial value of  $\eta$ .

Test	Component	Energy/ $m_e c^2 \ (t=0)$	Energy/ $m_e c^2 \ (t = t_0)$	$\Delta({\rm Energy}/m_ec^2)$
1	Electron	1000.0	544.8	-455.2
	Photon	0	454.8	454.8
	Positron	0	0.4	0.4
	Total	1000.0	1000.0	0.001
3	Electron	1000.0	562.1	-437.9
	Photon	0	406.3	406.3
	Positron	0	31.7	31.7
	Total	1000.0	1000.0	0.006

Table 2: Energy in each component in Monte-Carlo simulations of test problems 1 (with  $N_e = 10^7$ ) & 3 (with  $N_e = 10^6$ ). The 'Total' in  $\Delta(\text{Energy})$  refers to the total error in energy conservation summed over all particles in the simulation.

& (7). However, in this case the average electron energy and energy radiated as photons differ from the deterministic model. This is because at such high  $\eta$  pairs are no longer a minority species and so contribute to the average electron energy and to the radiation of gamma-rays.

## 4.1. Accuracy, Numerical Convergence & Energy Conservation

To investigate the convergence of the numerical solution, test problem 1 was repeated and the number of macroelectrons  $(N_e)$  and the time-step  $(\Delta t)$  varied. Figures 5(a) & (b) show the decrease in the coefficient of variation  $\sigma_N/E$  in the total energy radiated as gamma-ray photons and positrons with increasing  $N_e$ .  $\sigma_N/E$  scales as  $1/\sqrt{N_e}$ . Many more macroelectrons are required to resolve positron than photon production due to the lower emission rate. Another requirement for obtaining an accurate solution is that  $\Delta t < \Delta t_{QED}$ . Figure 6 shows how the energy radiated as photons per particle in the Monte-Carlo simulation converges as  $\Delta t$  is varied between  $\Delta t = 10\Delta t_{QED}$  and  $\Delta t = 0.3\Delta t_{QED}$ . The error in  $\epsilon_{\gamma}$  decreases quickly with decreasing time-step; when  $\Delta t = 0.6\Delta t_{QED}$  the solution has converged to a reasonable level of accuracy (3%).

In section 3.1 we demonstrated that the numerical scheme does not conserve energy. Table 2 shows the energy, divided by the initial number of electrons in the bunch, in electrons, photons and positrons at the beginning and end of simulations in the constant B-field test cases (1 & 3), where the electrons & positrons gain no energy from the classical fields. The last column shows the error in energy conservation summed over all particles in the simulation divided by  $N_e$ . This shows that energy is conserved to a high degree of accuracy (< 0.01%) in each simulation.

## 5. Discussion

In section 2 a quasi-classical model for the QED emission processes was described; in particular kinetic equations describing the evolution of distribution

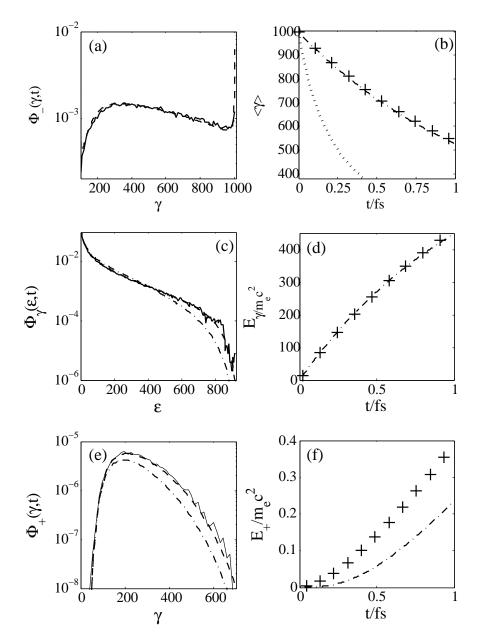


Figure 2: Results for test problem 1: an electron bunch with  $\gamma_0=1000$  moving perpendicular to a magnetic field of strength  $B=10^{-3}E_s/c$ . (a)  $\Phi_-(\gamma,t_0=1{\rm fs})$  reconstructed from  $10^5$  Monte-Carlo trajectories (solid line) compared to the result of direct numerical solution of equation (6) (dashed line). (b)  $\gamma$  averaged over  $10^5$  Monte-Carlo trajectories (crosses), the solution for deterministic losses (dot-dashed line) and the classical solution (dotted line). (c)  $\Phi_{\gamma}(\gamma,t_0=1{\rm fs})$  from the Monte-Carlo simulation (solid line) compared to the result of direct numerical solution of equation(7) (dashed line) and the spectrum produced by the deterministic model (dot-dashed line). (d) Total energy radiated as photons from the Monte-Carlo simulation (crosses) and for deterministic emission (dot-dashed line). (e) & (f) Equivalent plots for positrons, where  $10^7$  electrons were used to obtain the Monte-Carlo results.

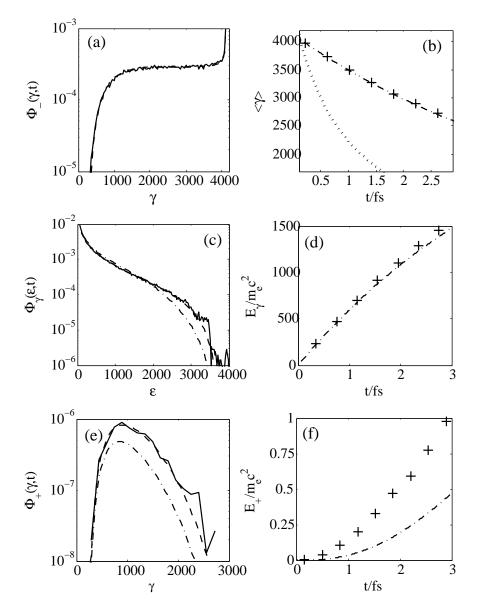


Figure 3: Results for test problem 2: an electron bunch with  $\gamma_0=4120$  counter-propagating relative to a circularly polarised electromagnetic wave with a=50. (a)  $\Phi_-(\gamma,t_0=3\mathrm{fs})$  reconstructed from  $10^5$  Monte-Carlo trajectories (solid line) compared to the result of direct numerical solution of equation (6) (dashed line). (b)  $\gamma$  averaged over  $10^5$  Monte-Carlo trajectories (crosses), the solution for deterministic losses (dot-dashed line) and the classical solution (dotted line). (c)  $\Phi_{\gamma}(\gamma,t_0=3\mathrm{fs})$  from the Monte-Carlo simulation (solid line) compared to the result of direct numerical solution of equation (7) (dashed line) and the spectrum produced by the deterministic model (dot-dashed line). (d) Total energy radiated as photons from the Monte-Carlo simulation (crosses) and the spectrum produced by the deterministic model (dot-dashed line). (e) & (f) Equivalent plots for positrons, where  $10^6$  electrons were used to obtain the Monte-Carlo results.

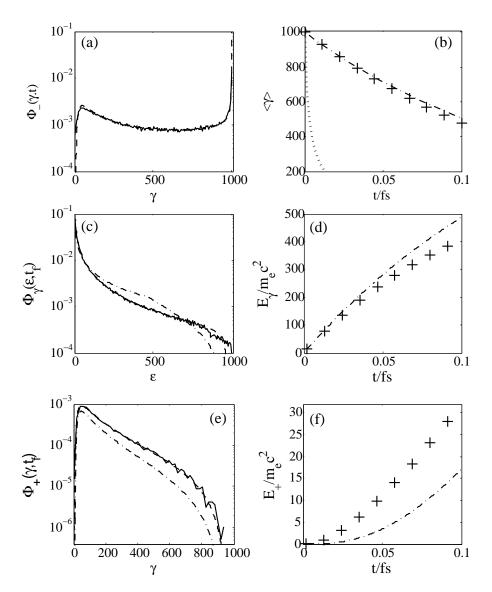


Figure 4: Results for test problem 3: an electron bunch with  $\gamma_0=1000$  propagating perpendicular to a magnetic field of strength  $B=9\times 10^{-3}\,E_s/c$ . (a)  $\Phi_-(\gamma,t_0=0.1{\rm fs})$  reconstructed from  $10^5$  Monte-Carlo trajectories (solid line) compared to the result of direct numerical solution of equation (6) (dashed-line). (b)  $\gamma$  averaged over  $10^5$  Monte-Carlo trajectories (crosses), the solution from the deterministic emission model (dot-dashed line) and the classical solution (dotted line). (c)  $\Phi_{\gamma}(\gamma,t_0=0.1{\rm fs})$  from the Monte-Carlo simulation (solid line) compared to the result of direct numerical solution of equation (7) (dashed line) and the spectrum produced by the deterministic emission model (dot-dashed line). (d) Total energy radiated as photons from the Monte-Carlo simulation (crosses) and the deterministic emission model (dot-dashed line). (e) & (f) Equivalent plots for positrons.

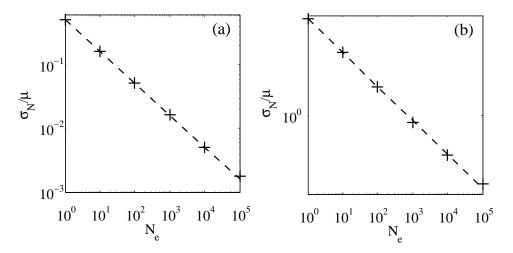


Figure 5: (a) Reduction in  $\sigma_N/\mu$  for the total energy radiated as photons in test problem 1 with number of electrons initially present in the simulation  $N_e$  (crosses) & the  $1/\sqrt{N_e}$  scaling (dashed line). (b) The equivalent plot for positrons.

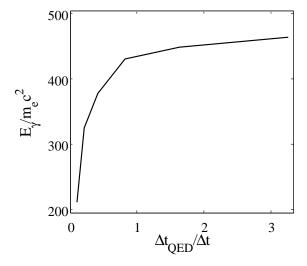


Figure 6: Convergence of energy emitted as gamma-ray photons  $E_{\gamma}$  with decreasing time-step  $\Delta t$  in test problem 1.

functions were derived for electrons, positrons & photons. It was shown that there is a close correspondence between the moments of these equations and the equation of motion using a deterministic model for the radiation reaction force. Such a deterministic emission model has been adopted by several authors [2, 3, 12]. When the probabilistic QED model and the deterministic model were compared in section 4 it was found that the deterministic model did not correctly predict the emitted photon or positron spectra. Although it was found that in the particular cases considered here the the deterministic model did correctly predict the total energy radiated by the electrons when pair production was negligible<sup>7</sup>. In cases more relevant to experiments, such as a laser pulse striking a solid target [9, 4] or an electron beam interacting with a laser pulse with a Gaussian temporal envelope, calculations suggest larger differences between the probabilistic & deterministic models. This suggests that the probabilistic Monte-Carlo emission algorithm described here is preferable to a deterministic emission model.

The Monte-Carlo scheme introduces additional numerical constraints on the time-step and the minimum number of macroparticles that can be used in QED-PIC simulations. The time-step must be smaller than  $\Delta t_{QED}$ . In section 3.1 it was shown that this only limits the time-step in a QED-PIC simulation of low density plasmas when  $a > 10^2$ . The total energy emitted as photons & pairs converges with number of macroelectrons in the simulation  $(N_e)$  as  $\sigma_N/E =$  $(1/\sqrt{N_e})\sigma/E$ . The number of macroelectrons required for  $\sigma_N/E$  to converge to an acceptable level depends on  $\sigma/E$  which depends on the rate of emission. If the rate of emission is reduced  $\sigma/E$  is increased. This explains why it was found that many more macroparticles were required to get a reasonable degree of convergence in positron emission than in photon emission for  $\eta_0 = 1$ , as the rate of positron production is considerable lower than that for photon production at this  $\eta$ . However, this is precisely the case when pair production does not affect the plasma dynamics. For  $\eta_0 = 9$ , as examined in figure 4, the rate of pair production is higher, pair production does affect the plasma dynamics and in this case the same number of macroparticles is required to resolve positron emission as photon emission.

The emission model breaks down when the fields can no longer be considered as quasi-static or when the laser's electric field becomes close to the Schwinger field. The former condition is typically only satisfied in situations where emission is unimportant and the latter requires laser pulses of extremely high intensity  $(10^{28} {\rm Wcm}^{-2})$  unlikely to be reached in the near term. We therefore conclude that the emission model outlined here is applicable to a very wide range of laser intensities.

Finally, we note that processes not included in the model might be important under special conditions. For example, when the rate of pair production is very small, it is dominated by the second-order (in  $\alpha_f$ ) trident process. A com-

<sup>&</sup>lt;sup>7</sup>For  $\eta \sim 1$ ,  $\mathcal{P}(\eta)$  goes approximately as  $\sim \eta$  and so  $d\langle \gamma \rangle/dt \approx d\gamma_c/dt$ , despite the fact that for  $\eta \sim 1$   $\Phi_-$  is a broad distribution.

prehensive discussion of higher order processes can be found in Ref. [33]. Also, in addition to the Coulomb collisions between electrons and ions in the plasma usually included in PIC simulations, additional collisional processes could play role. For example one could include collisions between: gamma-ray photons and electrons/positrons (Compton scattering); electrons and positrons (annihilation); electrons/positrons and ions/atoms (bremsstrahlung or Trident pair production in the electric fields of the nuclei); gamma-ray photons and atoms (Bethe-Heitler pair production). A full investigation of the relative importance of these effects is beyond the scope of this paper.

#### 6. Conclusions

When laser pulses of intensity  $> 10^{21} \rm W cm^{-2}$  interact with ultra-relativistic electrons a significant amount of the electron's energy is converted to gamma-ray photons & pairs. We have shown that a probabilistic Monte-Carlo algorithm best simulates the emission and that such an algorithm can be coupled to a PIC code to simulate QED-plasmas. By contrast a deterministic treatment of the emission processes only correctly describes the evolution of the particle spectra when pair production can be neglected and so is only valid over a relatively narrow range of laser intensities. We therefore conclude that QED-PIC codes, using the Monte-Carlo emission algorithm described here, will provide a valuable tool for simulating high intensity laser-plasma interactions at today's highest intensities and beyond.

## Acknowledgements

This work was funded by the UK Engineering and Physical Sciences Research Council (EP/G055165/1 & EP/G054940/1). We would like to thank Brian Reville & Alexander Thomas for many useful discussions.

## Appendix A. Classical & Quantum Synchtrotron Emissivity

The quantum synchrotron function is given by Sokolov and Ternov [15] eq. (6.5). In our notation it is, for  $\chi < \eta/2$ 

$$F(\eta, \chi) = \frac{4\chi^2}{\eta^2} y K_{2/3}(y) + \left(1 - \frac{2\chi}{\eta}\right) y \int_y^\infty dt \, K_{5/3}(t) \tag{A.1}$$

where  $y = 4\chi/[3\eta(\eta - 2\chi)]$  &  $K_n$  are modified Bessel functions of the second kind. For  $\chi \ge \eta/2$ ,  $F(\eta, \chi) = 0$ .

In the classical limit  $\hbar \to 0$  the quantum synchrotron spectrum reduces to the classical synchrotron spectrum  $F(\eta,\chi) \to y_c \int_{y_c}^{\infty} du K_{5/3}(u); \ y_c = 4\chi/3\eta^2$ . For comparison the classical and quantum synchrotron spectra are plotted for  $\eta = 0.01 \ \& \ \eta = 1$  in figure A.7(a). The classical spectrum extends beyond the maximum possible photon energy, set by  $2\chi/\eta = 1$ .

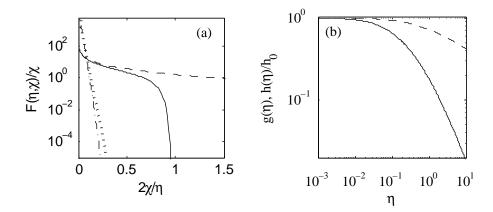


Figure A.7: (a)  $F(\eta, \chi)/\chi$  and the equivalent classical spectrum plotted for  $\eta = 0.01$  (dash-dot and dotted lines respectively) &  $\eta = 1$  (solid and dashed lines respectively). (b)  $g(\eta)$  (solid line) &  $h(\eta)$  (dashed line).

As stated in section 2.1, the modification to the spectrum leads to a reduction in the radiated power by a factor  $g(\eta)$ , where a fit to this function was given. The photon emissivity is also reduced by a factor of  $h(\eta)/h_0$ .  $g(\eta)$  &  $h(\eta)$  are expressed in terms of  $F(\eta, \chi)$  as

$$g(\eta) = \frac{3\sqrt{3}}{2\pi\eta^2} \int_0^{\eta/2} d\chi F(\eta, \chi) \qquad h(\eta) = \int_0^{\eta/2} d\chi \frac{F(\eta, \chi)}{\chi}$$
 (A.2)

These functions are plotted in figure A.7(b). Here  $h(\eta)$  has been normalised to the classical value  $h_0 = 5.24$ . Quantum corrections to the photon emission become important when  $g(\eta)$  and  $h(\eta)/h_0$  deviate from unity.

## Appendix B. Pair Emissivity

The approximate form of the function controlling the rate of pair production used here is [14]

$$T_{\pm} \approx 0.16 \frac{K_{1/3}^2 [2/(3\chi)]}{\chi}$$
 (B.1)

This function is plotted in figure B.8(a). Note the extremely rapid increase with  $\chi$ ; for low  $\chi$   $T_{\pm}(\chi) \propto \exp[-2/(3\chi)]$ . For high  $\chi$   $T_{\pm}(\chi)$  falls off as  $\chi^{-1/3}$ .

The function controlling the distribution of the photon energy between the electron and positron in the pair,  $p_f(f,\chi)$ , is given by [30]

$$p_f(f,\chi) = \frac{2 + f(1-f)}{f(1-f)} K_{2/3} \left[ \frac{1}{3\chi f(1-f)} \right] \frac{1}{k(\chi)}$$
 (B.2)

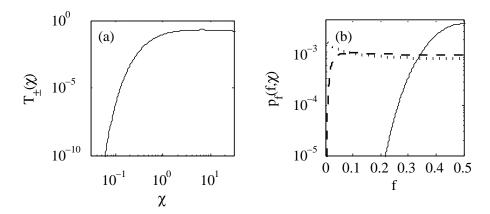


Figure B.8: . (a)  $T_{\pm}(\chi)$ . (b)  $p_f(f,\chi)$  plotted for  $\chi=0.1$  (solid line)  $\chi=10$  (dashed line) &  $\chi=100$  (dotted line).

Where  $k(\chi)$  is a normalisation constant such that  $\int_0^1 df p_f(f,\chi) = 1$ . Note that  $p_f(f,\chi) = p_f(1-f,\chi)$  and so is symmetrical in f about f = 0.5.

In the limits  $\chi \ll 1 \ \& \ \chi \gg 1 \ p_f$  approaches

$$p_f(f,\chi) \approx \frac{2 + f(1-f)}{(\chi f(1-f))^{1/2}} \exp\left[-\frac{1}{3\chi f(1-f)}\right] \frac{1}{k(\chi)} \qquad \chi \ll 1$$
 (B.3)

$$p_f(f,\chi) \approx \frac{2 + f(1-f)}{(\chi f(1-f))^{1/3}} \frac{1}{k(\chi)} \qquad \chi \gg \frac{1}{f(1-f)}$$
 (B.4)

Therefore,  $p_f(f,\chi)$  is sharply peaked at f=0.5 for  $\chi\ll 1$  and peaked at  $f\approx 0$  &  $f\approx 1$  for  $\chi\gg 1$ . This is demonstrated by figure B.8(b), where  $p_f(f,\chi)$  is plotted for  $\chi=0.1,1$  & 100.

# References

- [1] P. A. M. Dirac, Proc. R. Soc. A, **167**, 148 (1938)
- [2] J.G. Kirk, A.R. Bell & I. Arka, Plas. Phys. Control Fusion, 51, 085008 (2009)
- [3] I.V. Sokolov et al, Phys. Rev. E, 81, 036412 (2010)
- [4] R. Duclous, J.G. Kirk & A.R. Bell, Plas. Phys. Control Fusion, 53, 015009 (2011)
- [5] N.V. Elkina et al, Phys. Rev. ST. AB., 14, 054401 (2011)
- [6] A.R. Bell & J.G. Kirk, Phys. Rev. Lett., 101, 200403 (2008); A.M. Fedotov et al, Limitations on the Attainable Intensity of High Power Lasers, Phys. Rev. Lett., 105, 080402 (2010)

- [7] E.N. Nerush et al, Phys. Rev. Lett., 106, 035001 (2011)
- [8] I.V. Sokolov, N.M. Naumova & J.A. Nees, Phys. Plasmas, 18, 093109 (2011)
- [9] C.P. Ridgers et al, Phys. Rev. Lett., 108, 165006 (2012); C.S. Brady et al, Phys. Rev. Lett., 109, 245006 (2012)
- [10] P. Goldreich, & W.H. Julian, Astrophys. J., 157, 869 (1969); R.D. Blandford, & R.L. Znajek, Mon. Not. R. Astron. Soc., 179, 433 (1977)
- [11] J.M. Dawson, Phys. Fluids, 5, 445 (1962); C.K. Birdsall & A.B. Langdon, Plasma physics via computer simulation (McGraw-Hill, New York, 1985)
- [12] A. Zhidkov et al, Phys. Rev. Lett., 88, 185002 (2002); S. Kiselev, A. Pukhov & I. Kostyukov, Phys. Rev. Lett 93, 135004 (2003); N. Naumova et al, Eur. Phys. J. D, 55, 393 (2009); M. Tamburini et al, New J. Phys., 12, 123005 (2010); M. Chen et al, Plasma Phys. Control. Fusion, 53, 014004 (2011); T. Nakamura et al, Phys. Rev. Lett., 108, 195001 (2012)
- [13] F. Sauter, Z. Phys. 69, 742 (1931); W. Heisenberg & H. Euler, Z. Phys. 98, 714 (1936); J. Schwinger, Phys. Rev., 82, 664 (1951)
- [14] T. Erber, Rev. Mod. Phys., 38, 626 (1966)
- [15] A.A. Sokolov & I.M. Ternov, 'Synchorotron Radiation', Akademie-Verlag, Berlin, 1968
- [16] C.S.Shen & D. White, Phys. Rev. Lett., 28, 455 (1972)
- [17] W.P. Leemans et al, Nature Phys., 2, 696 (2006); S. Karsch et al, New J. Phys., 9, 415 (2007); N.A.M. Hafz et al, Nature Photonics, 2, 571 (2008)
- [18] I.V. Sokolov, et al, Phys. Rev. Lett., **105**, 195005 (2010)
- [19] A.G.R. Thomas, C.P. Ridgers, S.S. Bulanov, B.J. Griffin & S.P.D. Mangles, Phys. Rev. X, 2, 041004 (2012)
- [20] K.K. Andersen et al, Phys. Rev. D, 86, 072001 (2012)
- [21] C. Bula et al, Phys. Rev. Lett., 76, 3116 (1996); D.L. Burke et al, Phys. Rev. Lett., 79, 1626 (1997)
- [22] K. Ta Phouc, Nature Photonics, **6**, 308 (2012)
- [23] H. Chen et al, Phys. Rev. Lett., **105**, 15003 (2010)
- [24] G.A. Mourou et al, Plasma Phys. Control. Fusion, 49, B667 (2007)
- [25] A.N. Timhokin, Mon. Not. R. Astron. Soc., 408, 2092 (2010)
- [26] R.J. Glauber, Phys. Rev., 131, 2766 (1963)

- [27] V.N. Baier & V.M. Katkov, Sov. Phys. JETP, 26, 854 (1968)
- [28] W.H. Furry, Phys. Rev., 81, 115 (1951)
- [29] V.I. Ritus, J. Russ. Laser Res., 6, 497 (1985)
- [30] J.K. Daugherty & A.K. Harding, Astrophys. J., 273, 761 (1983)
- [31] A. DiPiazza, K.Z. Hatsagortsyan & C.H. Keitel, Phys. Rev. Lett., 105, 220403 (2010)
- [32] L. D. Landau and E. M. Lifshitz, The Course of Theoretical Physics (Butterworth-Heinemann, Oxford, 1987), Vol. 2., p222-225
- [33] A. DiPiazza, C. Müller, K.Z. Hatsagortsyan & C.H. Keitel, Rev. Mod. Phys., 84, 1177 (2012)