arXiv:1502.05688v1 [cond-mat.str-el] 19 Feb 2015

The thermal Hall effect of spin excitations in a Kagome magnet.

Max Hirschberger¹, Robin Chisnell², Young S. Lee², and N. P. Ong^{1,*}

¹Department of Physics, Princeton University, Princeton, NJ 08544

²Department of Physics, Massachusetts Institute of Technology, Cambridge, MA 02139

(Dated: August 21, 2018)

At low temperatures, the thermal conductivity of spin excitations in a magnetic insulator can exceed that of phonons. However, because they are charge neutral, the spin waves are not expected to display a thermal Hall effect in a magnetic field. Recently, this semiclassical notion has been upended in quantum magnets in which the spin texture has a finite chirality [1-5]. In the Kagome lattice, the chiral term generates a Berry curvature. This results in a thermal Hall conductivity κ_{xy} that is topological in origin. Here we report observation of a large κ_{xy} in the Kagome magnet Cu(1-3, bdc) which orders magnetically at 1.8 K [6–8]. The observed κ_{xy} undergoes a remarkable sign-reversal with changes in temperature or magnetic field, associated with sign alternation of the Chern flux between magnon bands. We show that thermal Hall experiments probe incisively the effect of Berry curvature on heat transport [3, 4, 9].

In magnets with strong spin-orbit interaction, competition between the Dzyaloshinskii-Moriya (DM) exchange D and the Heisenberg exchange J can engender canted spin textures with long-range order (LRO). Katsura, Nagaosa and Lee (KNL) [1] predicted that, in the Kagome and pyrochlore lattices, the competition can lead to a state with extensive chirality $\chi = \mathbf{S}_i \cdot \mathbf{S}_i \times \mathbf{S}_k$ (\mathbf{S}_i is the spin at site i) and a large thermal Hall effect. Subsequently, Matsumoto and Murakami (MM) [3, 4] amended KNL's calculation using the gravitational-potential approach [12, 13] to relate κ_{xy} directly to the Berry curvature. In the boson representation of the spin Hamiltonian, χ induces a complex "hopping" integral t = $\sqrt{J^2 + D^2} \cdot e^{i\phi}$ with $\tan \phi = D/J$ (Fig. 1A, inset) [1, 3, 9]. Hence as they hop between sites, the bosons accumulate the phase ϕ , which implies the existence of a vector potential $\mathbf{A}(\mathbf{k})$ permeating k-space. The corresponding Berry curvature $\mathbf{\Omega}(\mathbf{k}) = \nabla_{\mathbf{k}} \times \mathbf{A}(\mathbf{k})$ acts like an effective magnetic field that imparts a transverse velocity to a magnon wave packet driven by an external gradient or force. Analogous to the intrinsic anomalous Hall effect in metals [11], the transverse velocity appears as a thermal Hall conductivity κ_{xy} that is dissipationless and topological in origin, but now observable for neutral currents. A weak κ_{xy} was first observed by Onose *et al.* [2] in the pyrochlore ferromagnet Lu₂V₂O₇. A large κ_{xy} was recently reported in the frustrated pyrochlore $Tb_2Ti_2O_7$ [5].

Each magnon band n contributes a term to κ_{xy} with a sign determined by the integral of $\Omega(\mathbf{k})$ over the Brillouin zone (the Chern number). Recently, Lee, Han and Lee

(LHL) [9] calculated how κ_{xy} undergoes sign changes as the occupancy of the bands changes with T or B. Thus, in addition to providing a powerful way to probe the Berry curvature, κ_{xy} also yields valuable information on the magnon band occupancy. Sign changes from nextnearest neighbor exchange were studied in Ref. [10].

The Kagome magnet Cu(1.3-benzenedicarboxylate) [or Cu(1,3-bdc)] is comprised of stacked Kagome planes separated by d = 7.97 Å [6–8] (Fig. 2A). The spin- $\frac{1}{2}$ Cu²⁺ moments interact via an in-plane ferromagnetic exchange J = 0.6 meV. Spin-orbit coupling and the absence of inversion symmetry result in a DM exchange D = 0.09meV (D/J = 0.15), with the DM vector **D** nearly $\parallel \hat{\mathbf{c}} \mid \mathbf{8} \mid$. The weak antiferromagnetic exchange between planes $J_c \sim 1 \,\mu \text{eV}$ [8], mediated by a benzene linker via a O-5C-O bond, leads to a critical temperature $T_C \sim 1.8$ K. In the ordered state, the magnetization M lies in-plane but alternates in sign between planes. A weak $B \sim 0.05$ T is sufficient to align the moments [8]. Crystals (typically $4 \times 4 \times 0.4 \,\mathrm{mm^3}$) grow as transparent, bright blue, hexagonal platelets with the largest face parallel to the Kagome planes (spanned by vectors **a** and **b**). The thermal conductivity tensor κ_{ij} is defined by $J_i^{\dot{Q}} = \kappa_{ij}(-\partial_j T)$, with \mathbf{J}^Q the thermal current density. We apply the thermal gradient $-\nabla T \parallel \hat{\mathbf{x}} \parallel (\mathbf{a}, \mathbf{b})$, with $\mathbf{B} \parallel \hat{\mathbf{z}} \parallel \mathbf{c}$.

As we cool the sample in zero B, the thermal conductivity κ (nearly entirely from phonons) initially rises to a very broad peak at 45 K (Fig. 1A). Below the peak, κ decreases rapidly as the phonons freeze out. Starting near 10 K, the spin contribution κ^s becomes apparent. As shown in Fig. 1B, this leads to a minimum in κ near T_C followed by a large peak at $\sim \frac{1}{2}T_C$. Factoring out the entropy, we find that κ/T (red curve) increases rapidly below T_C . This reflects the increased stiffening of the magnon bands as LRO is established. Below 800 mK, the increase in κ/T slows to approach saturation. The open black circles represent the phonon conductivity κ_{ph} deduced from the large-B values of $\kappa_{xx}(T,H)$ (see below). Likewise, κ_{ph}/T is plotted as open red circles. The difference $\kappa-\kappa_{ph}$ is the estimated thermal conductivity of magnons κ^s in zero B.

Given that Cu(1,3-bdc) is a transparent insulator, it exhibits a surprisingly large thermal Hall conductivity (Fig. 2). Above T_C , the field profile of κ_{xy} is nonmonotonic, showing a positive peak at low B, followed by a zero-crossing at higher B (see curve at 2.78 K in Fig. 2B). We refer to a positive κ_{xy} as "*p*-type". Below T_C , an interesting change of sign is observed (curves at 1.74 and 0.82 K). The weak hysteresis, implying a coercitive field <1500 Oe at the lowest temperatures, is discussed in the supplementary information (SI). This sign-change is investigated in greater detail in Sample 3 (we plot κ_{xy}/T in Fig. 2C). The curves of κ_{xy}/T above T_C are similar to those in Sample 2. As we cool towards T_C , the peak field H_p decreases rapidly, but remains resolvable below T_C down to 1 K (Fig. 2D). However, below 1 K, the *p*-type curve is swamped by a rising *n*-type contribution that eventually dominates below 0.6 K. Some features are in qualitative agreement with the calculations of LHL [9], but there are significant differences as well.

To relate the thermal Hall results to magnons, we next examine the effect of B on the longitudinal thermal conductivity κ_{xx} . As shown in Fig. 3A, κ_{xx} is initially B-independent for T > 10 K, suggesting negligible interaction between phonons and the spins. The increasingly strong B dependence observed below 4 K is highlighted in Fig. 3B. Despite the complicated evolution of the profiles, all the curves share the feature that the Bdependent part is exponentially suppressed at large B, leaving a *B*-independent "floor" which we identify with $\kappa_{nh}(T)$ (plotted as open symbols in Fig. 1B). Subtracting the floor allows the thermal conductivity due to spins to be defined as $\kappa_{xx}^s(T,H) \equiv \kappa_{xy}(T,H) - \kappa_{ph}(T)$. The exponential suppression in all curves is more apparent if we replot the spin part as κ_{xx}^s/T vs. B/T (Fig. 3C). As may be seen, the aymptotic form at large B in all curves depends only on B/T.

In the interval 0.9 $K \rightarrow T_C$, κ_{xx}^s displays a V-shaped minimum at B = 0 followed by a peak at the field $H_p(T)$. Since κ^s (at B = 0) is falling rapidly within this interval due to softening of the magnon bands (see Fig. 1B), we associate the V-shaped profile with stiffening of the magnon bands by the applied B. At low enough T (<0.8 K), this stiffening is unimportant and the curves are strictly monotonic. We find that they follow the same universal form. To show this, we multiply each curve by a T-dependent scale factor s(T) and plot them on semilog scale in Fig. 3D. In the limit of large-B, the universal curve follows the activated form

$$\kappa_{xx}^s \to T e^{-\beta\Delta},$$
 (1)

with the Zeeman gap $\Delta = g\mu_B B$ where $\beta = 1/k_B T$, μ_B

- H. Katsura, N. Nagaosa and P. A. Lee, "Theory of the Thermal Hall Effect in Quantum Magnets," Phys Rev Lett 104, 066403 (2010).
- [2] Y. Onose, T. Ideue, H. Katsura, Y. Shiomi, N. Nagaosa and Y. Tokura, "Observation of the Magnon Hall Effect," Science **329**, 297-299 (2010).
- [3] R. Matsumoto and S. Murakami, "Theoretical Prediction of a Rotating Magnon Wave Packet in Ferromagnets," Phys Rev Lett 106, 197202 (2011).
- [4] R. Matsumoto and S. Murakami, "Rotational motion of magnons and the thermal Hall effect," Phys Rev B 84, 184406 (2011).
- [5] Max Hirschberger, Jason W. Krizan, R. J. Cava and N.

is the Bohr magneton, and g the g-factor. The inferred value of g (~1.6) is consistent with the Zeeman gap measured in a recent neutron scattering experiment.

For comparison, we have also plotted $-\kappa_{xy}/T$ (at 0.47 K) in Fig. 3D. Within the uncertainty, it also decreases exponentially at large B with a slope close to Δ . Hence the exponential suppression of the magnon population resulting from Δ is evident in both κ_{xx}^s and κ_{xy} . This provides strong evidence that the observed thermal Hall signal is intrinsic to the magnons.

According to MM [3, 4], κ_{xy} (in 2D) is given by

$$\kappa_{xy} = \frac{2k_B^2 T}{\hbar V} \sum_{n,\mathbf{k}} c_2(\rho_n) \Omega_n(\mathbf{k}) \tag{2}$$

where $c_2(x) = (1 + x)(\log \frac{1+x}{x})^2 - (\log x)^2 - 2\text{Li}_2(-x)$, with $\text{Li}_2(x)$ the polylogarithmic function, and $\rho_n = 1/[e^{\beta(E_n-\mu)} - 1]$ is the Bose-Einstein distribution, with E_n the magnon energy in band n and μ the chemical potential.

LHL [9] have calculated $\kappa_{xy}(T, B)$ applying the Holstein-Primakoff (HP) representation below and above T_C , and Schwinger bosons (SB) above T_C . In the ordered phase, the HP curves capture the sign changes observed in $\kappa_{xy}(T, H)$: a purely *n*-type curve at the lowest *T* and, closer to T_C , a sign-change induced by a *p*-type term. Moreover, the calculated curves at each *T* exhibit the high-field suppression, in agreement with Fig. 3D. For Sample 3, the peak values of κ_{xy}^{2D} are in agreement with the HP curves (0.04 K at T = 0.4 K; 0.2 K at 4.4 K). In the paramagnetic region, however, our field profiles disagree with the SB curves. Above T_C , κ_{xy} is observed to be *p*-type at all *B* whereas the SB curves are largely *n*-type apart from a small window at low *B*. The comparison suggests that the HP approach is a better predictor than the SB representation even above T_C .

In addition to confirming the existence of a large κ_{xy} in the Kagome magnet (and hence a finite, extensive χ), the measured κ_{xy} can be meaningfully compared with detailed calculations based on the Berry curvature. For chiral magnets, κ_{xy} is capable of probing incisively the effect of the Berry curvature on transport currents.

P. Ong, "Large thermal Hall conductivity of neutral spin excitations in a frustrated quantum magnet," *submitted*.

- [6] Emily A. Nytko, Joel S. Helton, Peter Müller, and Daniel G. Nocera, "A Structurally Perfect S = ¹/₂ Metal-Organic Hybrid Kagome Antiferromagnet," J. Am. Chem. Soc. 130, 2922-2923 (2008).
- [7] Lital Marcipar, Oren Ofer, Amit Keren, Emily A. Nytko, Daniel G. Nocera, Young S. Lee, Joel S. Helton, and Chris Bains, "Muon-spin spectroscopy of the orgnaometallic spin-¹/₂ kagome-lattice compound Cu(1,3benzenedicarboxylate)," Phys. Rev. B 80, 132402 (2009).
- [8] Robin Chisnell, PhD. thesis, MIT
- [9] Hyunyong Lee, Jung Hoon Han and Patrick A. Lee,

"Thermal Hall Effect of Spins in a Paramagnet," arXiv: 1410.3759v2.

- [10] Alexander Mook, Jürgen Henk and Ingrid Mertig, "Magnon Hall effect and topology in kagome lattices: A theoretical investigation," Phys. Rev. B 89, 134409 (2014).
- [11] Naoto Nagaosa, Jairo Sinova, Shigeki Onoda, A. H. Mac-Donald, and N. P. Ong, "Anomalous Hall Effect," Rev. Mod. Phys. 82, 1539 (2010).
- [12] J. M. Luttinger, "Theory of Thermal Transport Coefficients," Phys. Rev. 135, A1505-A1514 (1964).
- [13] H. Oji and P. Streda, "Theory of Electronic Thermal Transport - Magnetoquantum Corrections to the Ther-

mal Transport-Coefficients," Phys Rev B ${\bf 31},$ 7291-7295 (1985).

Acknowledgements

We acknowledge support from the US National Science Foundation through the MRSEC grant DMR 1420541. N.P.O. was supported by US Army Office of Research (contract W911NF-11-1-0379) and by the Gordon and Betty Moore Foundations EPiQS Initiative through Grant GBMF4539.

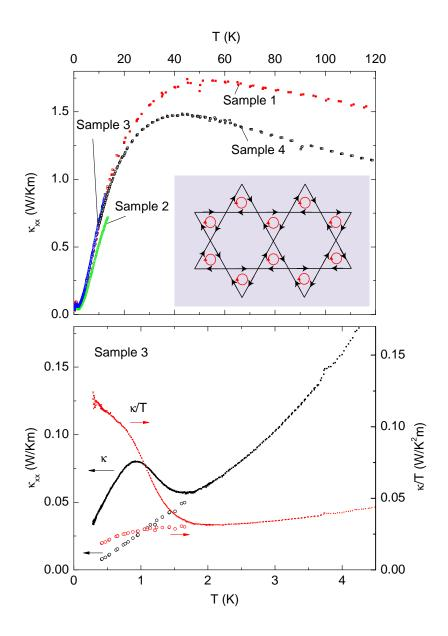


FIG. 1: The in-plane thermal conductivity κ (in zero *B*) measured in the Kagome magnet Cu(1,3-benzenedicarboxylate) [Cu(1,3-bdc)]. At 40-50 K, κ displays a broad peak followed by a steep decrease reflecting the freezing out of phonons (Panel A). The spin excitation contribution becomes apparent below 2 K. The inset is a schematic of the Kagome lattice with the LRO chiral state [1]. The arrows on the bonds indicate the direction of advancing phase $\phi = \tan^{-1} D/J$. Panel B plots κ (black symbols) and κ/T (red) for T < 4.5 K. Below the ordering temperature $T_C = 1.8$ K, the magnon contribution to κ appears as a prominent peak that is very *B* dependent. Values of κ and κ/T at large *B* (identified with phonons) are shown as open symbols.

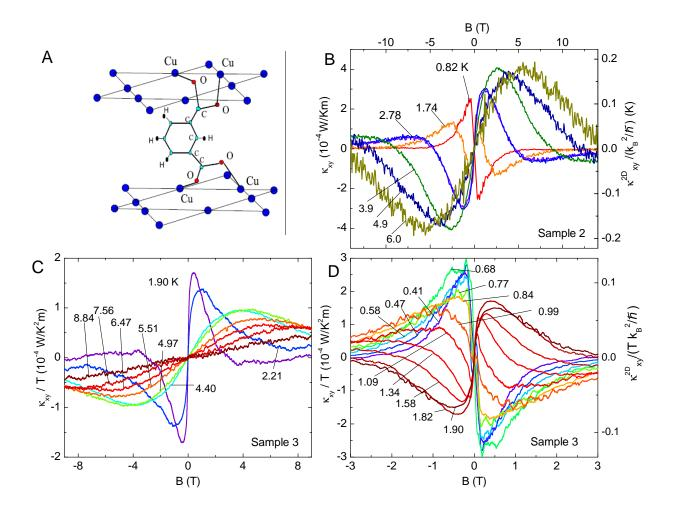


FIG. 2: The thermal Hall conductivity κ_{xy} measured in Cu(1,3-bdc). In Panel A, the sketch shows the spin- $\frac{1}{2}$ Cu ions in adjacent Kagome planes linked by a benzene molecule in which 2 of the C-H bonds have been replaced by the carboxylate ion C-C (from Ref. [7]). The in-plane exchange J is mediated by the O-C-O bond while the weak interplane exchange J_c goes through the O-5C-O bonds. Panel B plots the strongly non-monotonic profiles of κ_{xy} vs. B in Sample 2. The dispersive profile changes sign below ~ 1.7 K. The right scale gives $\kappa^{2D}/(k_B^2/\hbar)$ (per plane) obtained by multiplying κ_{xy} by $d\hbar/k_B^2 = 443.2$ (SI units). Panel C and D show corresponding curves in Sample 3 (now plotted as κ_{xy}/T). Above T_C (Panel C), κ_{xy}/T is p type. The behavior below 1.90 K is shown in Panel D. At 1.09 K, the n-type contribution appears in weak B, and eventually changes κ_{xy}/T to n-type at all B. Right scale in D reports $\kappa_{xy}^{2D}/(Tk_B^2/\hbar)$.

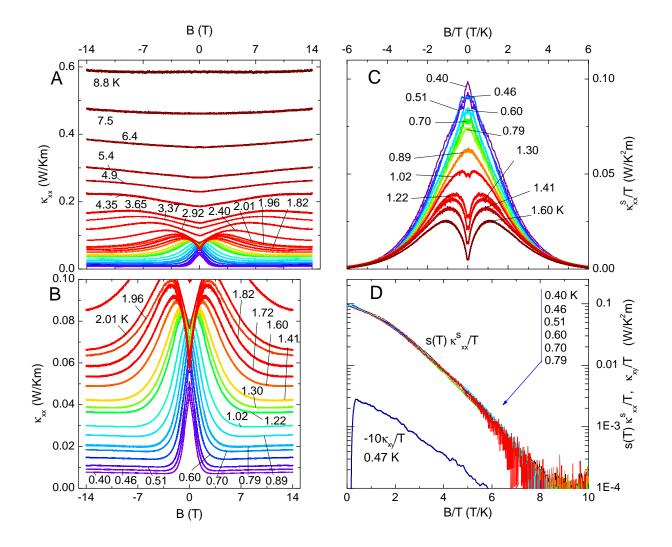


FIG. 3: The effect of field B on κ_{xx} and scaling behavior at low T, for sample 3. The curves in Panel A show that the B-dependence of κ_{xx} is resolved (in the range |B| < 14 T) only at $T < \sim 6.5$ K. The expanded scale in Panel B shows that, near T_C (1.8 K), κ_{xx} has a non-monotonic profile with a V-shaped minimum at B = 0 (identified with stiffening of the magnon bands by the field). Below 1 K, however, κ_{xx} has a strictly monotonic profile that terminates in a sharp cusp peak as $B \to 0$. At each $T < T_C$, the constant "floor" profile at large B is identified with κ_{ph} . Panel C shows that the complicated pattern in Panel B simplifies when plotted as κ_{xx}^s/T vs. B/T. Further, multiplying by a scaling factor s(T) collapses all the curves below 1 K to a "universal" curve, as shown on log scale in Panel D. The slope at large B gives a Zeeman gap with g = 1.6. The Hall curve $-\kappa_{xy}/T$ has a similar slope at large B.