# The little-studied cluster Berkeley 90

# I. LS III +46 11: a very massive O3.5 If\* + O3.5 If\* binary

J. Maíz Apellániz<sup>1</sup>, I. Negueruela<sup>2</sup>, R. H. Barbá<sup>3</sup>, N. R. Walborn<sup>4</sup>, A. Pellerin<sup>5</sup>, S. Simón-Díaz<sup>6,7</sup>, A. Sota<sup>8</sup>, A. Marco<sup>2</sup>, J. Alonso-Santiago<sup>2</sup>, J. Sanchez Bermudez<sup>8</sup>, R. C. Gamen<sup>9</sup>, and J. Lorenzo<sup>2</sup>

- <sup>1</sup> Centro de Astrobiología, CSIC-INTA, campus ESAC, apartado postal 78, E-28 691 Villanueva de la Cañada, Madrid, Spain e-mail: jmaiz@cab.inta-csic.es
- <sup>2</sup> Departamento de Física, Ingeniería de Sistemas y Teoría de la Señal, Escuela Politécnica Superior, Universidad de Alicante, P.O. Box 99, E-03 080 Alicante, Spain
- <sup>3</sup> Departamento de Física y Astronomía, Universidad de La Serena, Av. Cisternas 1200 Norte, La Serena, Chile
- <sup>4</sup> Space Telescope Science Institute, 3700 San Martin Drive, Baltimore, MD 21 218, USA
- <sup>5</sup> Department of Physics & Astronomy, 1 College Circle, SUNY Geneseo, Geneseo, NY 14454, USA
- <sup>6</sup> Instituto de Astrofísica de Canarias, E-38 200 La Laguna, Tenerife, Spain
- <sup>7</sup> Departamento de Astrofísica, Universidad de La Laguna, E-38 205 La Laguna, Tenerife, Spain
- <sup>8</sup> Instituto de Astrofísica de Andalucía-CSIC, Glorieta de la Astronomía s/n, E-18008 Granada, Spain
- <sup>9</sup> Instituto de Astrofísica de La Plata (CCT La Plata-CONICET, Universidad Nacional de La Plata), Paseo del Bosque s/n, 1900 La Plata, Argentina

Received XX XXX 2015; accepted XX XXX 2015

#### ABSTRACT

*Context.* It appears that most (if not all) massive stars are born in multiple systems. At the same time, the most massive binaries are hard to find due to their low numbers throughout the Galaxy and the implied large distances and extinctions.

Aims. We want to study: [a] LS III +46 11, identified in this paper as a very massive binary; [b] another nearby massive system, LS III +46 12; and [c] the surrounding stellar cluster, Berkeley 90.

*Methods*. Most of the data used in this paper are multi-epoch high-S/N optical spectra though we also use Lucky Imaging and archival photometry. The spectra are reduced with devoted pipelines and processed with our own software, such as a spectroscopic-orbit code, CHORIZOS, and MGB.

**Results.** LS III +46 11 is identified as a new very-early-O-type spectroscopic binary [O3.5 If\* + O3.5 If\*] and LS III +46 12 as another early O-type system [O4.5 V((f))]. We measure a 97.2-day period for LS III +46 11 and derive minimum masses of  $38.80\pm0.83 M_{\odot}$  and  $35.60\pm0.77 M_{\odot}$  for its two stars. We measure the extinction to both stars, estimate the distance, search for optical companions, and study the surrounding cluster. In doing so, a variable extinction is found as well as discrepant results for the distance. We discuss possible explanations and suggest that LS III +46 12 may be a hidden binary system, where the companion is currently undetected.

**Key words.** Binaries: spectroscopic — Dust, extinction — Open clusters and associations: individual: Berkeley 90 — Stars: early-type — Stars: individual: LS III +46 11 — Stars: individual: LS III +46 12

#### 1. Introduction


Multiplicity is an endemic disease among O stars (Mason et al. 1998; Sana et al. 2013a; Sota et al. 2014). Indeed, it is difficult to find an O star that was born in isolation: among the Sota et al. (2014) sample of O7-O9.7 V-IV stars south of -20 deg, there is just one clear, currently single object, namely  $\mu$  Col, which is however a known runaway and thus likely was born in a multiple system or compact cluster. Only a small fraction of the other types of O stars in the Sota et al. (2014) sample are apparently single but those cases are more luminous and

can easily hide an e.g. main-sequence B-type companion in their glare. Both types of binarity, spectroscopic and visual, are common among O stars and combinations of both types (implying higher-order multiplicities) are also relatively frequent, usually in the form of hierarchical systems, with one pair in a close orbit and additional star(s) at larger separations. The OWN survey (Barbá et al. 2010) has detected a peak around 10 days in the spectroscopic period distribution of 240 southern massive stars. Most of those systems will interact during their evolution and many mergers are expected (Sana et al. 2012). Even in those cases where interactions will not take place it is important to

J. Maíz Apellániz et al.: The little-studied cluster Berkeley 90

	LS III +46 11	LS III +46 12	Reference
Sp. type	O3.5 If* + O3.5 If*	O4.5 V((f))	This work
RA (J2000)	20:35:12.642	20:35:18.566	Høg et al. (2000)
dec (J2000)	+46:51:12.12	+46:50:02.90	Høg et al. (2000)
<i>l</i> (deg.)	84.8844	84.8791	Høg et al. (2000)
<i>b</i> (deg.)	+3.8086	+3.7836	Høg et al. (2000)
$V_J$	$10.889 \pm 0.021$	$10.268 \pm 0.009$	This work
K <sub>S</sub>	6.971±0.023	$7.470 \pm 0.023$	Skrutskie et al. (2006), this work

**Table 1.** LS III +46 11 and LS III +46 12 summary.



**Fig. 1.** 2MASS  $K_SHJ$  three-color RGB mosaic of Berkeley 90. The intensity level in each channel is logarithmic.

characterize the binarity of O stars since ignoring it can lead to biases in the measured properties, such as derived masses and predicted colors of small stellar populations or young clusters.

The issue of multiplicity among massive stars also affects the measurement of the stellar upper mass limit, since one has to make sure that a very luminous object is not in reality a combination of two or more objects, an issue that has produced a number of false alarms in the past, see e.g. Maíz Apellániz et al. (2007). For a long time, all very massive stars were thought to be born as very early O-type objects but the most current information leans towards the extremely massive ones being born as WNh stars (Crowther et al. 2010). However, statistics are very poor to consider the case closed. For example, only one O2 star with accurate blue-violet spectral classification is known in the Milky Way, HD 93 129 AaAb (Sota et al. 2014), and it is a multiple system located in the center of a dense stellar cluster. We clearly need to find more very massive stars to understand their properties and evolution.

The sparse young open cluster Berkeley 90 (Fig. 1) is almost unstudied, but Sanduleak (1974) suggested that the early-type stars LS III +46 11 and LS III +46 12 were members of the cluster. Both objects are classified as  $OB^+$  in the Luminous Stars catalogue (Hardorp et al. 1964), suggesting high luminosities. From an analysis of 2MASS data for the region, Tadross (2008) concluded that the cluster was young (<100 Ma old), located at 2.4 kpc, and reddened by E(B - V) = 1.15 mag. Wendker (1971) suggested that LS III +46 11 and LS III +46 12 were the ionizing sources for the H II region [GS55] 215, which can be identified with Sh 2-115 (Harten & Felli 1980). Mayer & Macák (1973) derived a spectral type O6 and a distance of 2.3 kpc for LS III +46 12, but were unable to provide a spectral type for LS III +46 11, which is more reddened. LS III +46 11 was identified as the counterpart of the moderately hard ROSAT source RX J2035.2+4651 by Motch et al. (1997), during a search for possible high-mass X-ray binaries. They derived a spectral type O3-5 III(f)e from intermediate-resolution spectroscopy, and concluded that LS III +46 11 could produce the observed X-ray luminosity of ~  $5 \times 10^{33}$  erg s<sup>-1</sup> with "probably no need" for a compact companion but that "the extreme value of the X-ray luminosity of this star would certainly deserve further detailed investigation" without mentioning an alternative (e.g. a collidingwind binary). Motch et al. (1997) also detected an X-ray source coincident with LS III +46 12 with about one third of the X-ray flux of LS III +46 11.

As part of our Galactic O-Star Spectroscopic Survey (GOSSS, Maíz Apellániz et al. observed 2011), we LS III +46 11 with the TWIN spectrograph of the 3.5 m telescope at Calar Alto in early November 2009. We immediately confirmed the very early nature of the system but more surprising was the double-lined spectroscopic binary (SB2) nature detected in the He II lines. Given the importance of the discovery, we observed the system on three consecutive nights (1+2+3 November) and we noticed only a small decrease in the velocity separation, thus excluding a short period. For the next two years we reobserved LS III +46 11 on different occasions but we failed to detect clearly split He II lines until September 2011, when we observed it with the 4.2 m WHT at La Palma. The new detection gave us a series of possible periods for the system and led to new observations in the subsequent years. By 2013 we had a preliminary orbit with a period close to 97 days and by 2014 we obtained the final orbit, with a large eccentricity that explained the measurement difficulties.

In this paper we first describe the used data, both the primary spectroscopic observations and the complementary highresolution imaging and archival photometry. We then present our results: the spectral classification of LS III +46 11 and LS III +46 12, the spectroscopic orbit of LS III +46 11, the extinction and distance to both stars, a search for visual companions, and a global analysis of Berkeley 90. We finally discuss our results, including their relevance for the study of the stellar upper mass limit, and present our conclusions. In a subsequent paper we will analyze the foreground ISM in front of Berkeley 90.

J. Maíz Apellániz et al.	: The little-studied	l cluster Berkeley 90
--------------------------	----------------------	-----------------------

date	HJD-2400000	Telescope	Wavelength range
(YYYY-MM-DD)			(Å)
2009-11-01	55 137.317	CAHA-3.5 m	3950-5050
2009-11-02	55 138.313	CAHA-3.5 m	3950-5050
2009-11-03	55 139.320	CAHA-3.5 m	3950-5050
2009-11-03 2009-12-05	55 139.503	CAHA-3.5 m	3950-5050
2009-12-03	55 171.380 55 173.355	OSN-1.5 m OSN-1.5 m	5350-6750 5350-6750
2009-12-07	55 175.317	OSN-1.5 m	5350-6750
2009-12-10	55 176.363	OSN-1.5 m	5350-6750
2010-05-01	55 318.674	OSN-1.5 m	5350-6750
2010-06-17	55 365.659	OSN-1.5 m	5350-6750
2010-06-26	55 374.669	OSN-1.5 m	5350-6750
2011-06-13	55 726.513	WHT	3890-5570
2011-06-15	55 728.545	WHT	3890-5570
2011-06-21	55 734.768	HET	3811-4709 + 4758-5735
2011-06-26	55 739.779	HET	5311-6275 + 6396-7325
2011-09-09 2011-09-10	55 814.597 55 815.443	WHT WHT	3890-5570 3890-5570
2011-09-10	55 816.460	WHT	3890-5570
2011-09-12	55 817.381	WHT	3890-5570
2011-09-12	55 817.455	NOT	3690-7180
2011-09-12	55 817.568	WHT	3890-5570
2011-09-13	55 818.791	HET	5311-6275 + 6396-7325
2011-09-15	55 820.489	NOT	3690-7180
2011-09-17	55 822.365	NOT	3690-7180
2011-09-28	55 833.751	HET	3811-4709 + 4758-5735
2011-10-02	55 837.724	HET	5311-6275 + 6396-7325
2011-10-03	55 838.724	HET	5311-6275 + 6396-7325
2011-10-06 2011-10-07	55 841.706	HET	5311-6275 + 6396-7325 5311-6275 + 6396-7325
2011-10-07	55 842.706 55 845.719	HET HET	5311-6275 + 6396-7325
2011-10-10	55 866.649	HET	5311-6275 + 6396-7325
2011-11-15	55 881.601	HET	5311-6275 + 6396-7325
2011-11-27	55 893.590	HET	5311-6275 + 6396-7325
2012-04-11	56 029.953	HET	5311-6275 + 6396-7325
2012-05-15	56 063.877	HET	5311-6275 + 6396-7325
2012-05-28	56 076.821	HET	5311-6275 + 6396-7325
2012-06-10	56 089.815	HET	5311-6275 + 6396-7325
2012-07-06	56 115.596	WHT	3910-5590
2012-07-08	56 117.657	WHT	3910-5590
2012-08-27 2012-09-07	56 167.808 56 178.537	HET CAHA-2.2 m	3811-4709 + 4758-5735 3925-9225
2012-09-07	56 194.424	WHT	3925-9225
2012-09-24	56 195.442	WHT	3910-5590
2012-09-25	56 196.480	WHT	3910-5590
2012-10-02	56 203.713	HET	5311-6275 + 6396-7325
2012-10-04	56 205.732	HET	5311-6275 + 6396-7325
2012-10-05	56 206.727	HET	5311-6275 + 6396-7325
2012-10-22	56 223.343	CAHA-2.2 m	3925-9225
2012-12-04	56 266.548	HET	5311-6275 + 6396-7325
2012-12-05 2012-12-07	56 267.377 56 269.531	CAHA-2.2 m HET	3925-9225 5311-6275 + 6396-7325
2012-12-07 2012-12-30	56 292.280	CAHA-2.2 m	3925-9225
2012-12-30	56 458.541	WHT	3925-9225
2013-09-30	56 566.341	CAHA-2.2 m	3925-9225
2013-10-15	56 581.411	WHT	3910-5590
2013-10-16	56 582.442	WHT	3910-5590
2013-10-17	56 583.344	WHT	3910-5590
2014-04-13	56 761.624	CAHA-2.2 m	3925-9225
2014-04-14	56762.611	CAHA-2.2 m	3925-9225
2014-06-07	56 816.568	CAHA-3.5 m	3880-4980
2014-07-12	56 851.562	CAHA-3.5 m	3950-5050
2014-08-04	56 874.526	NOT	3690-7180
2014-08-05 2014-08-05	56 875.513 56 875 572	CAHA-2.2 m NOT	3925-9225 3690-7180
2014-08-05 2014-08-06	56 875.572 56 876.373	CAHA-2.2 m	3925-9225
2014-08-00	56 877.446	CAHA-2.2 m CAHA-2.2 m	3925-9225
2014-08-08	56 878.583	NOT	3690-7180
2014-08-14	56 884.384	CAHA-2.2 m	3925-9225
2014-08-16	56 886.528	CAHA-2.2 m	3925-9225
2014-08-18	56 888.542	CAHA-2.2 m	3925-9225

**Table 2.** Spectroscopic observation log for LS III +46 11. The date refers to the local evening.

date	HJD-2400000	Telescope	Wavelength range
(YYYY-MM-DD)			(Å)
2011-06-13	55726.513	WHT	3890-5570
2011-06-15	55 728.545	WHT	3890-5570
2011-09-09	55 814.597	WHT	3890-5570
2011-09-10	55 815.443	WHT	3890-5570
2011-09-11	55 816.460	WHT	3890-5570
2011-09-12	55 817.381	WHT	3890-5570
2011-09-12	55 817.568	WHT	3890-5570
2012-07-06	56115.596	WHT	3910-5590
2012-07-08	56117.657	WHT	3910-5590
2012-08-15	56 155.648	HET	5311-6275 + 6396-7325
2012-09-23	56 194.424	WHT	3910-5590
2012-09-24	56 195.442	WHT	3910-5590
2012-09-25	56 196.480	WHT	3910-5590
2013-06-14	56458.541	WHT	3910-5590
2013-10-15	56 581.411	WHT	3910-5590
2013-10-16	56 582.442	WHT	3910-5590
2013-10-17	56 583.344	WHT	3910-5590
2015-03-02	57 084.715	CAHA-2.2 m	3925-9225
2015-03-03	57 085.717	CAHA-2.2 m	3925-9225
2015-03-28	57 110.696	CAHA-2.2 m	3925-9225

**Table 3.** Spectroscopic observation log for LS III +46 12. The date refers to the local evening.

## 2. Data

#### 2.1. Spectroscopy

The spectroscopic data for LS III +46 11 used in this paper were obtained with six different telescopes and are listed in Table 2. Here we describe the data grouped under the different projects in which they were obtained.

1. GOSSS: the Galactic O-Star Spectroscopic Survey is described in Maíz Apellániz et al. (2011). The GOSSS spectra used here were obtained with the TWIN spectrograph of the 3.5 m telescope at Calar Alto (CAHA) and the ISIS spectrograph of the 4.2 m William Herschel Telescope (WHT) at La Palma. The spectral resolving power was measured in each case<sup>1</sup> and determined to be between 2800 and 3400 (TWIN) and between 3900 and 5400 (ISIS). The typical S/N per resolution element of the data is 300. The spectral range of the WHT data includes both He II  $\lambda$ 4541.591 and He II  $\lambda$ 5411.53 while that of the CAHA-3.5 m data included only the former<sup>2</sup>. GOSSS is also obtaining spectroscopy with the Albireo spectrograph of the 1.5 m telescope at the Observatorio de Sierra Nevada (OSN) but its aperture is too small to obtain a good S/N in the blueviolet. However, we also obtained some OSN yellow-red spectra at  $R \sim 2000$  in order to study He II  $\lambda 5411.53$ .

2. NoMaDS: the Northern Massive Dim Survey is described in Maíz Apellániz et al. (2012) and Pellerin et al. (2012). NoMaDs spectra were obtained with the High Resolution Spectrograph of the 9-m Hobby-Eberly Telescope (HET) at McDonald Observatory. Their spectral resolving power is 30 000 and all epochs include He II  $\lambda$ 5411.53 though two different setups were used on different occasions: one that goes from the violet to the yellow with a small gap (3811-4709 Å + 4758-

<sup>&</sup>lt;sup>1</sup> Note that the GOSSS spectra shown in Sota et al. (2011, 2014) have been homogenized to R = 2500 whenever the resolving power was slightly higher.

<sup>&</sup>lt;sup>2</sup> Throughout this work we refer to each line with the exact rest wavelength we are using in order to avoid problems with future comparisons of absolute velocity values. The different number of significant digits reflects the uncertainty in our knowledge of the rest wavelengths and/or the single/multiplet nature

5735 Å) and one that goes from the green to the red with another small gap (5311-6275 Å + 6396-7325 Å).

*3. IACOB*: the Instituto de Astrofísica de Canarias OB database is described in Simón-Díaz et al. (2011) and Simón-Díaz et al. (2015b). IACOB spectra were obtained with the FIES spectrograph at the 2.6 m Nordic Optical Telescope (NOT) at la Palma. Their spectral resolving power is 23 000 and they cover the whole optical range. Note that some epochs were obtained as part of IACOB itself and some were obtained during service time after a request to observe LS III +46 11 was granted additional time.

4. CAFÉ-BEANS: the Calar Alto Fiber-fed Échelle Binary Evolution Andalusian Northern Survey is described in Negueruela et al. (2014). CAFÉ-BEANS spectra were obtained with the CAFÉ spectrograph at the 2.2 m telescope at Calar Alto. Their spectral resolving power is 65 000 and they cover the whole optical range.

The spectroscopic data for LS III +46 12 were obtained with GOSSS, NoMaDS, and CAFÉ-BEANS and are listed in Table 3. Note that the GOSSS instruments are long-slit spectrographs so the LS III +46 11 and LS III +46 12 spectra were obtained simultaneously.

The GOSSS spectroscopy was reduced with the pipeline described by Sota & Maíz Apellániz (2011) while the NoMaDS, IACOB, and CAFÉ-BEANS were reduced with specific pipelines for each instrument. The telluric lines in the highresolution spectra were eliminated according to the procedure of Gardini et al. (2013). Note that the high-resolution spectra cover a large range in wavelength and that LS III +46 11 and LS III +46 12 are moderately reddened. That means that the S/N is highly variable as a function of wavelength and that in the violet extreme only the NoMaDS spectra have a good S/N.

#### 2.2. High-resolution imaging

To complement the spectroscopic observations of LS III +46 11 and LS III +46 12 we also present high-resolution imaging data that are part of a visual multiplicity survey of massive stars we are conducting using the Lucky Imaging instruments AstraLux Norte (at the 2.2 m CAHA telescope) and AstraLux Sur (at the 3.6 m NTT telescope at La Silla). The Lucky Imaging technique involves taking a large number (typically 10000) of very short exposures (typically, 30 ms), selecting a small fraction of those based on the PSF quality, and then combining them with a drizzle-type algorithm. The survey itself was presented in Maíz Apellániz (2010); the reader is referred to that paper for details on the data and processing. Later AstraLux results for individual stars are discussed in Sota et al. (2014) and Simón-Díaz et al. (2015a). Maíz Apellániz (2010) used a Sloan-z-band image of LS III +46 11. Here we use that image plus two additional z-band AstraLux Norte images of LS III +46 11, two Sloan-i-band images of LS III +46 11, and one z-band image of LS III +46 12, obtained between 2007 and 2013.

#### 2.3. Archival photometry

We used Simbad and Vizier to compile photometric data (Johnson *UBV*, Tycho-2 *BV*, and 2MASS *JHK*<sub>S</sub>) from the literature for LS III +46 11 and LS III +46 12. The photometry was processed with CHORIZOS, as explained in the next section.

We also compiled the IPHAS and 2MASS photometry of the Berkeley 90 and foreground populations. For the case of LS III +46 11, the 2MASS PSC gives J and H magnitudes but not a  $K_S$  value, where an X flag appears, indicating that "'there is a detection at this location, but no valid brightness estimate can be extracted using any algorithm". For LS III +46 12, which has similar NIR magnitudes (see Table 8), the 2MASS PSC gives the three magnitudes with good quality flags. We downloaded the 2MASS images to look into this issue.

LS III +46 11 and LS III +46 12 have NIR magnitudes that make them slightly saturated (by ~1 magnitude) in the 2MASS images (which have saturation levels of 9.0, 8.5, and 8.0 for J, H, and  $K_{\rm S}$ , respectively). For that reason, their 2MASS PSC magnitudes were obtained by aperture photometry in the 51 ms "Read\_1" exposures which, unfortunately, are not publicly available. However, for such a small level of saturation only 1-4 pixels (depending on the star centering) are expected to be saturated so it should be possible to do differential (between the two stars) aperture photometry with an inner and an outer integration radius. We tested this on LS III +46 11 and LS III +46 12 using an inner radius of 1.5 pixels and an outer radius of 4.0 pixels and found  $\Delta J = 0.304$  and  $\Delta H = 0.412$ , values that are within one sigma of those in the 2MASS PSC (0.281±0.031 and 0.424±0.025, respectively, see Table 8), lending credibility to the technique. We looked at the LS III +46 11  $K_{\rm S}$  radial profile and noticed no peculiarities so we applied the same technique, which yielded  $\Delta K_{\rm S} = 0.499$ . Therefore, we derive a value of  $K_{\rm S} = 6.971 \pm 0.023$  for LS III +46 11, where we adopted as uncertainty the same value as for LS III +46 12.

#### 3. Results

#### 3.1. Spectral classification of LS III +46 11 and LS III +46 12

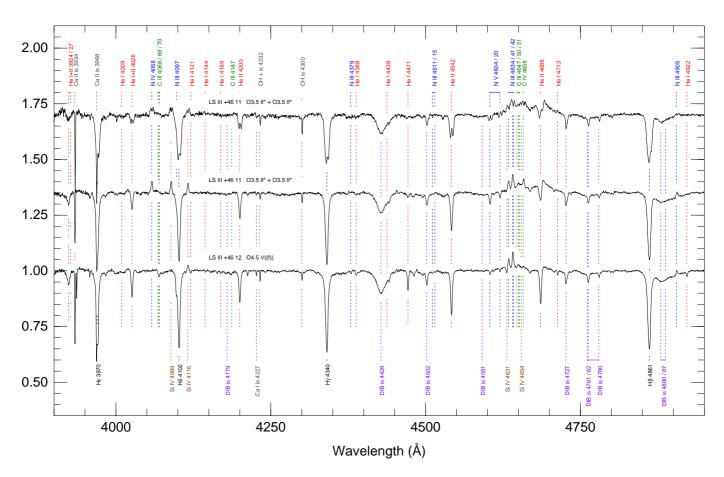
The top two plots of Figures 2 and 3 show two GOSSS spectra of LS III +46 11, one near maximum velocity separation and one close to the point where both stars have the same velocity. In the first plot, the spectra of the two components are virtually indistinguishable, with all the relevant stellar lines showing very similar ratios and widths. The only difference can be seen in the different absolute depths, the ones of the primary being  $\sim 10\%$  more intense than those of the secondary. Therefore, we assign the same spectral type to both components.

We classified the spectra using MGB (Maíz Apellániz et al. of the GOSSS standard grid and v2.0 2012) (Maíz Apellániz et al. 2014a). In the middle plot of Figure 2, He I  $\lambda$ 4471.507 appears as a very weak line in comparison with He II  $\lambda$ 4541.59 and N IV  $\lambda$ 4057.75 is in emission with a similar intensity as N III  $\lambda$ 4640.64+4641.85, indicating a spectral type of O3.5 (Walborn et al. 2002). He II  $\lambda$ 4685.71 has a P-Cygni profile<sup>3</sup> (which appears to be present in both components, see the top plot) yielding a luminosity class of I since II is not defined at O3.5. Therefore, given the required f suffix (Table 2 in Sota et al. 2014), LS III +46 11 is an O3.5 If\* + O3.5 If\*.

The bottom plot of Figure 2 shows a GOSSS spectrum of LS III +46 12. All the GOSSS spectra are consistent with a constant spectral type i.e. we detect no sign of the target being an SB2. The GOSSS spectra are not calibrated in absolute velocity (the spectra are left in the star reference frame) but a comparison with prominent ISM lines shows no sign of relative velocity shifts, so we do not detect an SB1 character for LS III +46 12, either.

N IV  $\lambda$ 4057.75 is not seen in emission in the spectrum of LS III +46 12 and He I  $\lambda$ 4471.507 is significantly

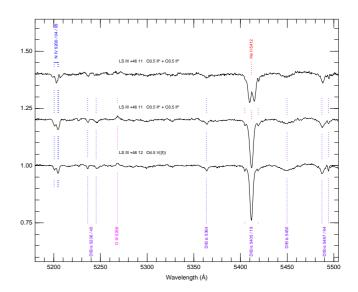
<sup>&</sup>lt;sup>3</sup> Note that the absorption component is only slightly blueshifted.



**Fig. 2.** Sample GOSSS spectra of LS III +46 11 and LS III +46 12 in the classical blue-violet spectral classification range. The top spectrum shows an example of LS III +46 11 near maximum velocity separation, the middle one an example of LS III +46 11 near minimum velocity separation, and the bottom one an example of LS III +46 12. The three cases show WHT data with the original spectral resolving power.

Р	97.193	$\pm 0.010$	days
$T_0$	56 002.504	$\pm 0.088$	HJD-2400000
<i>K</i> <sub>12</sub>	237.3	± 1.2	km/s
е	0.5685	$\pm 0.0036$	
ω	124.89	$\pm 0.62$	degrees
$a_{12}\sin i$	1.7438	$\pm \ 0.0077$	AU
$(M_1 + M_2)\sin^3 i$	74.9	± 1.0	$M_{\odot}$
n <sub>epochs</sub>	70		
n <sub>dof</sub>	65		
$\chi^2_{\rm red}$	1.43		

**Table 4.** LS III +46 11 spectroscopic binary results for  $\Delta v \equiv v_2 - v_1$ .  $K_{12}$  is the radial velocity amplitude of the relative orbit.



stronger than in LS III +46 11, yielding a spectral type of O4.5. He II  $\lambda$ 4685.71 is quite deep, so the luminosity class is V. Since N III  $\lambda$ 4640.64+4641.85 is clearly in emission, C III  $\lambda$ 4647.419+4650.246+4651.473 is weak, and there are no signs of line broadening, the final spectral type is O4.5 V((f)).

Note that N IV  $\lambda$ 5200.41+5204.28+5205.15 is seen in absorption in all cases, as expected for these spectral types (Gamen & Niemelä 2002).

**Fig. 3.** Same as Fig. 2 for the wavelength range around He II  $\lambda$ 5411.53, the primary line we use for the stellar velocity measurements.

Р	97.168	$\pm 0.025$	days
$T_0$	56 002.80	$\pm 0.25$	HJD-2400000
$K_1$	112.7	± 1.2	km/s
$K_2$	122.9	± 1.3	km/s
е	0.5627	$\pm 0.0061$	
ω	126.1	± 1.2	degrees
$\gamma_1$	-17.68	$\pm 0.98$	km/s
$\gamma_2$	-20.88	$\pm 1.04$	km/s
$a_1 \sin i$	0.8325	$\pm 0.0078$	AU
$a_2 \sin i$		$\pm 0.0081$	AU
$M_1^3 \sin^3 i/(M_1 + M_2)^2$	8.15	$\pm 0.98$	$M_{\odot}$
$M_2^{3} \sin^3 i/(M_1 + M_2)^2$	10.55	$\pm 0.28$	$M_{\odot}$
$M_2/M_1$		$\pm 0.0095$	-
$M_1 \sin^3 i$	38.80	$\pm 0.83$	$M_{\odot}$
$M_2 \sin^3 i$	35.60	$\pm 0.77$	$M_{\odot}$
n <sub>epochs</sub>	44		
n <sub>dof</sub>	80		
$\chi^2_{\rm red}$	0.95		

**Table 5.** LS III +46 11 spectroscopic binary results for  $v_1 + v_2$ .  $K_1$  and  $K_2$  are the radial velocity amplitudes of each orbit.

#### 3.2. The spectroscopic orbit of LS III +46 11

Most spectroscopic orbits for OB stars are studied with HeI lines (or even with metallic lines for B stars) because they are intrinsically narrower than He II lines. However, for a system composed of two O3.5 stars He1 lines are not practical because they are too weak and we are forced to resort to the broader He II lines<sup>4</sup>. The strongest He II optical absorption lines in an O3.5 If\* are He II  $\lambda$ 4541.591 and He II  $\lambda$ 5411.53. The large extinction experienced by LS III +46 11 (see below) makes a given S/N easier to attain with the latter than with the former, so we selected He II  $\lambda$ 5411.53 as our primary line. Note, however, that the CAHA-3.5 m spectra do not include it. In those cases we used He II  $\lambda$ 4541.591 instead to measure the  $\Delta v \equiv v_2 - v_1$ , the velocity difference between the primary and the secondary. Also note that the CAHA-3.5 m and OSN-1.5 m spectra were not calibrated in absolute velocity and that the WHT spectra were calibrated using ISM lines (instead of the lamps) present in both the WHT and the high-resolution spectra (which were calibrated using lamps).

All the epochs were fitted simultaneously with an IDL code by leaving the intensity and width of each component fixed (allowing for the different resolutions of each spectrograph) and fitting a four-component Gaussian for He II  $\lambda$ 5411.53 (the two stellar components plus the two DIBs at 5404.56 Å and 5418.87 Å, with the DIBs fixed at the same velocity for all epochs) and a two-component Gaussian for He II  $\lambda$ 4541.591. The initial period search was conducted using an IDL implementation of the information entropy algorithm of Cincotta et al. (1995). The orbit fitting itself (including the final period calculation) was done independently by two of us: [a] J.M.A. using a code developed by himself with the help of a previous routine written by R.C.G. and [b] R.H.B. using an improved version of the Bertiau & Grobben (1969) code. Results were compared and found to be compatible, so only the first ones will be reported here.

A first analysis was carried out with  $\Delta v \equiv v_2 - v_1$  and all the observations in Table 2. Results are displayed in Table 4 and plotted in the left panel of Figure 4. In some cases with  $\Delta v$ close to zero it is not possible to distinguish which component was the one with the larger velocity, since the two components are blended into a single Gaussian and, given the similar fluxes, switching them around does not appreciably change the reduced  $\chi^2$  or  $\chi^2_{red}$  of the fit. For those epochs with identification confusion we used a  $\Delta v$  of zero with large error bars. The orbit obtained with  $\Delta v$  has a good fit ( $\chi^2_{red} = 1.43$ ), a period consistent with the initial estimate, a relatively large eccentricity (as expected), and a very large minimum system mass (uncorrected for inclination) of 74.9 M<sub> $\odot$ </sub>.

A second analysis was carried out with the separate  $v_1$  and  $v_2$  measurements. For this second analysis we excluded the CAHA-3.5 m spectra (for which we only had He II  $\lambda$ 4541.591 and were not calibrated in absolute velocity), the OSN-1.5 m spectra (also uncalibrated in absolute velocity and with identification confusion in all cases, since we always caught LS III +46 11 near  $\Delta v = 0$  with that configuration), and the WHT spectra with identification confusion. Results are displayed in Table 5 and plotted in the right panel of Figure 4. The value of  $\chi^2_{red}$  is even better than for the first analysis and the results are overall compatible. The uncertainties of *P*, *T*<sub>0</sub>, *e*, and  $\omega$  are slightly larger due to the exclusion of some epochs. The mass ratio is close to the intensity ratio of the He II  $\lambda$ 5411.53 or He II  $\lambda$ 4541.59 lines and in the same sense: the component with the stronger lines is the most massive.

The values of  $\gamma_1$  and  $\gamma_2$  in Table 5 indicate that the LS III +46 11 center-of-mass radial velocity is in the range between -21 km/s and -17 km/s using the He II  $\lambda$ 5411.53 line. Fitting Gaussians to the LS III +46 11 high-resolution spectra with better S/N and lowest velocity separation also yield values in that range. However, doing the same with other lines gives different values: -27±2 km/s for He I  $\lambda$ 5875.65, -23±4 km/s for O III  $\lambda$ 5592.25, and -11±3 km/s for He II  $\lambda$ 8236.79. These discrepancies are not uncommon when analyzing early-type O stars due to the intrinsic width of their lines and the effect of winds. We can conclude that the true center-of-mass radial velocity of LS III +46 11 is between -25 km/s and -15 km/s without being able to provide a more precise measurement at this time.

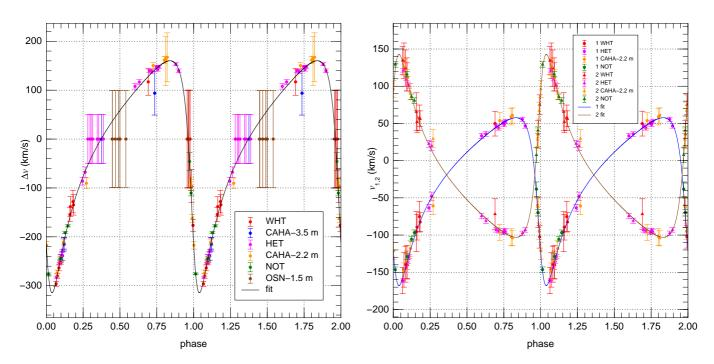
We also analyzed the velocity of LS III +46 12 using the four high-resolution epochs listed in Table 3. We were unable to detect clear radial velocity variations at a level of 10 km/s or higher but with such a small number of epochs it is not possible to ascertain the spectroscopic binarity of the system. We measured the radial velocity of the system using the same four spectral lines as for LS III +46 11 and obtained a smaller range between -16 km/s and -10 km/s. The better agreement between lines is possibly caused by the weaker winds in the dwarf compared to the supergiant pair. These results are consistent with LS III +46 12 being a spectroscopic single with the same centerof-mass radial velocity as LS III +46 11 as the stronger winds of the latter likely bias its measured velocity towards more negative (blueshifted) values. Also, the experience with LS III +46 11 and other systems indicates that we should not exclude the possibility of LS III +46 12 being a spectroscopic system with a period of months or longer.

#### 3.3. CHORIZOS analysis of LS III +46 11 and LS III +46 12

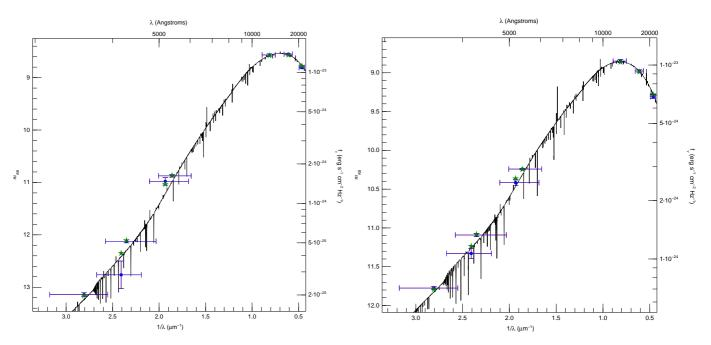
We processed the Johnson+Tycho+2MASS photometry of LS III +46 11 and LS III +46 12 using the latest version of the CHORIZOS code (Maíz Apellániz 2004) to determine the amount and type of extinction and the distance to the stars. The CHORIZOS runs were executed with the following conditions:

 We used the Milky Way grid of Maíz Apellániz (2013b), in which the two grid parameters are effective temperature (T<sub>eff</sub>) and photometric luminosity class (LC). The latter

 $<sup>^4\,</sup>$  This is a factor that likely contributed to the previous failure of the detection of the SB2 character of LS III +46 11.



**Fig. 4.** Phased radial velocity curves for  $\Delta v$  (left) and  $v_1 + v_2$  (right). The color code identifies the telescope. Note that the left plot includes all data points while the right plot excludes the two telescopes without accurate absolute velocity calibration (CAHA-3.5 m and OSN-1.5 m).



**Fig. 5.** Best SED CHORIZOS fits for LS III +46 11 (left, luminosity class of 1.0 used) and LS III +46 12 (right, luminosity class of 5.0 used). Blue data points are used for the input photometry (vertical error bars indicate photometric uncertainties, horizontal ones approximate filter extent) and green stars for the synthetic photometry.

quantity is defined in an analogous way to the spectroscopic equivalent but instead of being discrete it is a continuous variable that varies from 0.0 (highest luminosity for that  $T_{\text{eff}}$ ) to 5.5 (lowest luminosity for that  $T_{\text{eff}}$ ). Note that the range is selected in order to make objects with spectroscopic luminosity class V (dwarfs) have LC $\approx$ 5 and objects with spectral

luminosity class I have LC $\approx$ 1. For O stars the spectral energy distributions (SEDs) are TLUSTY (Lanz & Hubeny 2003).

- The extinction laws were those of Maíz Apellániz et al. (2014b), which are a single-family parameter with the type of extinction defined by  $R_{5495}$ . The amount of extinction is parameterized by E(4405 - 5495). See Maíz Apellániz (2013a) for their relationship with  $R_V$  and E(B - V) and why

Quantity	LS III +46 11	LS III +46 12
$T_{\rm eff}({\rm K})$	41 300	41 900
luminosity class	1.0	5.0
$\chi^2_{\rm red}$	1.36	1.42
R <sub>5495</sub>	$3.303 \pm 0.058$	$3.377 \pm 0.040$
E(4405 - 5495)  (mag)	$1.653 \pm 0.020$	$1.255 \pm 0.011$
$A_V$ (mag)	$5.475 \pm 0.037$	$4.272 \pm 0.021$
$V_{J,0}$ (mag)	$5.414 \pm 0.021$	$5.995 \pm 0.017$
$\log d$ (pc, min)	3.308	3.103
$\log d$ (pc, used)	3.407	3.172
$\log d$ (pc, max)	3.525	3.276

**Table 6.** Results of the CHORIZOS fits for LS III +46 11 andLS III +46 12.

those quantities are not good choices to characterize extinction.

- The  $T_{\text{eff}}$ -spectral type conversion used is an adapted version of Martins et al. (2005) that includes the spectral subtypes used by Sota et al. (2011, 2014).
- $T_{\text{eff}}$  and LC were fixed while  $R_{5495}$ , E(4405 5495), and log *d* were left as free parameters. The values of the  $T_{\text{eff}}$  were established from the used  $T_{\text{eff}}$ -spectral type conversion (see previous point). For LC we explored a range of possible values by doing CHORIZOS runs with 0.0, 0.5, 1.0, 1.5, and 2.0 for LS III +46 11 and runs with 4.0, 4.5, 5.0, and 5.5 for LS III +46 12.

The CHORIZOS results are shown in Table 6 and the best SEDs are plotted in Figure 5 along with the input and synthetic photometry.

- As expected, the different runs for a given star with different values of LC give nearly identical results for  $\chi^2_{red}$ ,  $R_{5495}$ , and E(4405 5495) and only differ in log *d*. This happens because the optical+NIR colors of O stars are nearly independent of luminosity<sup>5</sup> for a fixed  $T_{eff}$ . Therefore, here we will concentrate on the results for LC=1.0 (LS III +46 11) and LC=5.0 (LS III +46 12) and consider the other runs only when discussing the distance.
- The values of  $\chi^2_{red}$  indicate that the fit is good, even for two cases such as these where the extinction is considerable. We also ran alternative CHORIZOS executions using the Cardelli et al. (1989) and Fitzpatrick (1999) extinction laws. For Cardelli et al. (1989) the  $\chi^2_{red}$  were similar, as expected for stars with moderate extinction with broad-band photometry and  $R_{5495}$  values close to the canonical 3.1. For Fitzpatrick (1999) the  $\chi^2_{red}$  were significantly worse (by a factor of  $\approx 2$ ). Therefore, these results are another sign of the validity of the Maíz Apellániz et al. (2014b) extinction laws for Galactic targets.
- The two stars show values of  $R_{5495}$  which are compatible between them and only slightly larger than the canonical value of 3.1. Therefore, the same type of dust appears to lie between each star and us and the grain size is typical for the Milky Way.
- The LS III +46 11 extinction is significantly higher than that of LS III +46 12, which explains the similar magnitudes of the two objects despite LS III +46 11 being expected to be intrinsically more luminous and located at the same dis-

tance. This result also implies that there is significant differential extinction within the Berkeley 90 field. The value of E(4405 - 5495) for LS III +46 12 is close to the E(B - V) = 1.15 result for Berkeley 90 of Tadross (2008).

The values for log d listed are the uncorrected CHORIZOS output and are equivalent to spectroscopic parallaxes. They do not take into account the fact that LS III +46 11 is an SB2 system with two components with similar luminosities while LS III +46 12 is apparently single. Therefore, the log d values for LS III +46 11 have to be increased by  $\approx \log \sqrt{2} = 0.151$ . This implies that the derived distances for LS III +46 11 and LS III +46 12 are incompatible. Another way to look at the discrepancy is that if we use the extinction-corrected apparent Johnson V magnitude  $(V_{J,0})$  for LS III +46 11 and apply a  $\approx 2.5 \log 2 = 0.753$ correction, we end up with two stars with  $V_{J,0}$  values between 6.1 and 6.2, not brighter but actually slightly fainter than LS III +46 12. In other words, if the three stars are at the same distance, we would require the two objects with spectroscopic class I to be fainter than the object with spectroscopic class V. We analyze the distance issue later on.

#### 3.4. Visual multiplicity

Table 7 gives the separation, orientation and magnitude difference between the brightest star in the AstraLux Norte images (either LS III +46 11 or LS III +46 12) and the rest of the detected point sources. Note that the AstraLux images are not absolutely calibrated, so only differential photometry is provided; hence, all the data refer to stellar pairs. Nevertheless, the photometry in the i and z bands for the two bright stars can be derived from the best SED in the previous subsection: LS III +46 11 A has zero-point-corrected AB i and z magnitudes of 9.549 and 9.017, respectively, and LS III +46 12 A has zero-point-corrected AB i and z magnitudes of 9.371 and 9.043, respectively. Table 8 gives the 2MASS JHK<sub>S</sub> magnitudes for the stars in the AstraLux images. All are detected except for LS III +46 11 F, the dimmest star in the AstraLux image. Note that the 2MASS magnitudes are not complete, as usual for moderately crowded fields such as this one.

The most relevant result is that LS III +46 11 has no visual companions within 11" and that LS III +46 12 has just one dim companion 6" away. From the photometric point of view, this means that the analysis in the previous subsection does not appear to include additional stars, so one can refer to the photometry of LS III +46 11 and LS III +46 11 A as indistinguishable<sup>6</sup> (as we have done in the previous paragraph) and the same can be said about LS III +46 12 and LS III +46 12 A. From the physical point of view, this means that (barring any undetected components) LS III +46 11 is a double system but likely not a higher-order one, since F or C (the closest companions) are likely to be unbound, especially considering that their environment is the center of a cluster. On the other hand, LS III +46 12 B is ~ 10000 AU in the plane of the sky away from A and could possibly be bound (Maíz Apellániz 2010). There is also another component visible in the 2MASS images (but not listed in Tables 7 or 8 because it fell just outside the 25"×25" AstraLux

<sup>&</sup>lt;sup>5</sup> The largest difference takes place in the  $K_{\rm S}$  band due to the wind contribution but that effect is not taken into account in the TLUSTY SEDs and is only expected to be of the order of 0.01 magnitudes for the cases of interest here.

<sup>&</sup>lt;sup>6</sup> LS III +46 11 A includes two spectroscopic components but their separation, as previously derived, is of the order of 1 mas, two orders of magnitude below what can be resolved with AstraLux Norte. See Fig. 2 in Maíz Apellániz (2010) for the values of separations and magnitude differences that AstraLux Norte can resolve.

J. Maíz Apellániz et al.: The little-studied cluster Berkeley 90

Pair	Separation	Orientation	$\Delta i$	$\Delta z$
	('')	(degrees)	(mag)	(mag)
LS III +46 11 AB	22.601±0.054	$139.94 \pm 0.18$	$5.263 \pm 0.011$	5.209±0.012
LS III +46 11 AC	$14.274 \pm 0.061$	$114.23 \pm 0.15$	$6.442 \pm 0.017$	$6.260 \pm 0.014$
LS III +46 11 AD	23.803±0.023	$131.77 \pm 0.07$	$6.888 \pm 0.037$	$6.445 \pm 0.040$
LS III +46 11 AE	17.446±0.039	$123.09 \pm 0.34$	$8.123 \pm 0.062$	7.571±0.036
LS III +46 11 AF	$12.300 \pm 0.056$	$105.54 \pm 0.22$	8.381±0.266	$7.802 \pm 0.226$
LS III +46 12 AB	$6.114 \pm 0.050$	$318.83 \pm 0.20$		6.968±0.034
LS III +46 12 AC	$11.135 \pm 0.050$	$318.60 \pm 0.20$		7.781±0.053

Table 7. AstraLux results for LS III +46 11 and LS III +46 12.

Star	2MASS ID	J	Н	Ks	Flag
		(mag)	(mag)	(mag)	
LS III +46 11 A	J20351264+4651121	$7.653 \pm 0.023$	7.194±0.018	6.971±0.023	AAT
LS III +46 11 B	J20351402+4650549	12.326	$12.050 \pm 0.054$	11.821±0.053	UAA
LS III +46 11 C	J20351389+4651065	$13.402 \pm 0.049$	12.847±0.066	$12.585 \pm 0.070$	AAE
LS III +46 11 D	J20351436+4650562	12.614	12.638±0.033	$12.235 \pm 0.030$	UAA
LS III +46 11 E	J20351405+4651025	$14.295 \pm 0.062$	13.373±0.049	$12.990 \pm 0.050$	AAA
LS III +46 11 F	undetected				
LS III +46 12 A	J20351857+4650028	7.934±0.021	$7.618 \pm 0.017$	$7.470 \pm 0.023$	AAA
LS III +46 12 B	J20351823+4650072	10.333	10.158	12.551±0.205	UUC
LS III +46 12 C	J20351786+4650112	$14.450 \pm 0.124$	$13.466 \pm 0.134$	$13.242 \pm 0.050$	BBA

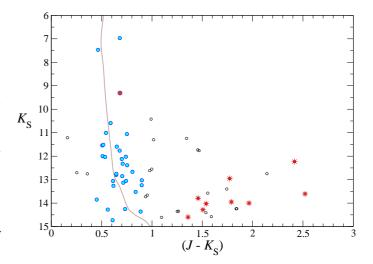
**Table 8.** 2MASS photometry for the targets detected in the AstraLux images. ABC flags are used for normal detections (with increasingly larger uncertainties), U flags for upper limits on magnitudes, and T for measurements done in this work.

Norte field of view) 7'' to the E of LS III +46 12 A, thus increasing the probability of the existence of a bound companion.

#### 3.5. Berkeley 90 photometry

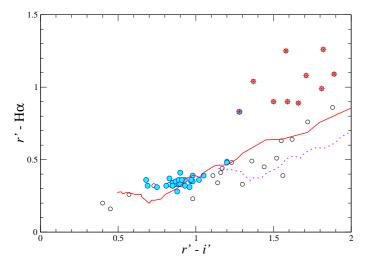
The area of Berkeley 90 is immersed in bright nebulosity (Sh 2-115, Sharpless 1959), indicating the existence of sources with large ionizing fluxes, but the cluster has surprisingly received very little attention. We have used photometric data from 2MASS (Skrutskie et al. 2006) and IPHAS (Barentsen et al. 2014) to study its properties. We have selected 2MASS sources within 3' of the nominal center of the cluster, as given in SIMBAD. We have rejected stars with bad quality flags, and cross-matched our selection with the IPHAS catalogue. As the IPHAS catalogue contains many spurious sources in areas of bright nebulosity, we have only accepted sources with a 2MASS counterpart within a 0".6 radius. The  $Q_{\rm IR}$  parameter, defined as  $Q_{\rm IR} = (J - H) - 1.8 \times (H - K_{\rm S})$ , is very effective at separating early and late-type stars (e.g., Comerón & Pasquali 2005; Negueruela & Schurch 2007), with early-type stars showing values  $\approx 0.0$ . We select objects with  $Q_{IR} < 0.08$  as candidate earlytype stars (see Negueruela & Schurch 2007), though emissionline stars also display negative values due to their  $K_{\rm S}$  excesses. The candidates are clearly concentrated towards the cluster center, confirming that they mainly represent the cluster population. The  $K_S/(J - K_S)$  diagram for the resulting selection is displayed in Fig. 6.

Possible cluster members show a broad distribution in  $(J - K_S)$ . Three objects with  $(J - K_S) < 0.4$  are located away from the cluster and may be foreground stars. Interestingly, LS III +46 12 has the second lowest  $(J - K_S)$  of all possible members, with 0.46 ± 0.03, while the location of LS III +46 11 in Fig. 6 shows that it is more reddened (as we already knew from the CHORIZOS analysis). We assume that the bulk of cluster members is given by the vertical strip extending between  $(J - K_S) = 0.45$  and  $(J - K_S) = 0.9$ . This is confirmed by their concentration in the IPHAS  $(r' - i')/(r' - H\alpha)$  diagram



**Fig. 6.** 2MASS CMD for stars within 3' of the nominal center of Berkeley 90 passing the cuts described in the text. The blue circles are all the stars with  $0.45 < (J - K_S) < 0.9$ . Red-star symbols are used to mark stars with  $H\alpha$  emission, as selected from Fig. 7. The thick line is a 2 Ma isochrone with high rotation from Ekström et al. (2012) displaced to  $DM = 12.0 (\log d = 3.4)$  with  $E(J - K_S) = 0.75$ . The brightest objects are LS III +46 11 (to the right of the isochrone) and LS III +46 12 (to the left).

(Fig. 7), where all except three are distributed in a narrow strip with 0.7  $\leq$   $(r' - i') \leq$  1.05 that follows the reddening vector, and the vast majority have 0.8  $\leq$   $(r' - i') \leq$  1.0. The main concentration of cluster members, lying between LS III +46 11 and LS III +46 12, shows only a small spread in color, while the stars lying immediately adjacent to LS III +46 11 both to the North and West display higher values. The average  $(J - K_S)$  for all stars with values between 0.45 and 0.9 is 0.67, with a standard deviation  $\sigma = 0.12$ , showing that the objects are evenly distributed between these values and therefore defining a typical reddening for the cluster is meaningless.



**Fig. 7.** IPHAS  $(r' - i')/(r' - H\alpha)$  diagram. The solid (red) line is the locus of the main sequence for E(4405 - 5495) = 1 from Drew et al. (2005), while the (magenta) dotted line is the locus of the main sequence for E(4405 - 5495) = 2, roughly defining the envelope for the hot stars that are cluster members. Blue circles are used to indicate the stars selected from Fig. 6 and marked in the same way there. Since all the stars have been selected to have a pseudocolor  $Q_{IR}$  typical of early-type stars or emissionline stars and they all have relatively red  $(J - K_S)$  colors, we can safely assume that stars clearly above the main-sequence locus are emission-line stars. Their positions in the 2MASS CMD, (marked with red-star symbols both here and in Fig. 6), are in all cases compatible with this interpretation. Note that both LS III +46 11 and LS III +46 12 are saturated in IPHAS, as all bright O stars in the northern sky are.

A significant number of sources occupy positions in the  $(r' - i')/(r' - H\alpha)$  diagram compatible with emission-line stars, displaying  $(r' - H\alpha) > 0.8$  and (r' - i') > 1.2 (Corradi et al. 2008). Almost all these objects are quite faint and display high values of  $(J - K_S) > 1.4$ . More than half have  $Q_{IR} < -0.1$ , typical of emission line stars. These objects can represent a population of pre-main sequence stars associated to the cluster. Interestingly, none of them is located in the central region of the cluster.

As there are no obviously evolved stars, it is not possible to assign an age to Berkeley 90. Note that the luminosity difference between dwarfs and supergiants is relatively small at the earliest spectral types. Assuming that LS III +46 12 is slightly evolved, we can perhaps give an age  $\sim 2$  Ma, but luminous Otype stars in Cygnus OB2 with spectral types O3-O5 are significantly hotter than the main-sequence turn-off (Negueruela et al. 2008). By analogy, an age up to 3 Ma is possible. For illustration, Fig. 6 shows a high-rotation isochrone from Ekström et al. (2012) corresponding to an age of 2 Ma, reddened by a representative  $E(J - K_S) = 0.75$  and displaced to DM = 12.0 mag  $(\log d = 3.4)$ . The fit to the position of objects in the central concentration is rather good, considering the variable reddening. Three objects lie well to the left of the isochrone and therefore are either non-members or outliers with low reddening. All of them lie to the East of LS III +46 12, except one that is located at the northern edge of the region analyzed. However, removing these objects does not change the average color or its standard deviation. On the other hand, a few objects lying to the right of the isochrone, with  $(J - K_S) \approx 1.0$  are likely cluster members with higher than average reddening.

In spite of the presence of three early O-type stars (two in LS III +46 11 and at least one in LS III +46 12), Berkeley 90 seems to contain very few OB stars. Only one photometric member is sufficiently bright in  $K_S$  to be a late-O star, 2MASS J20350798+4649321 (Fig. 1), and this object has a position in the IPHAS diagrams consistent with being an emission-line star (it is the object marked with both a blue circle and a red-star symbol in Figs. 6 and 7). The bulk of the population starts almost 3 magnitudes below LS III +46 12, at  $K_S \approx 10.5$ , an intrinsic magnitude roughly corresponding to a B1 V spectral type.

#### 4. Discussion

O stars earlier than type O4 are very scarce in the Galaxy. Prior to this work, there were only two examples known in the northern hemisphere, Cyg OB2-7 and Cyg OB2-22 A (Walborn et al. 2002; Sota et al. 2011). Given that we know so few very massive stars, it is crucial to keep searching for them to increase our statistics if we want to establish what is the stellar upper mass limit and its dependence on metallicity and environmental conditions.

We have shown that LS III +46 11 as a very massive eccentric binary composed of two near-twin stars. A few years ago this may have been seen as a fluke but several similar systems have been discovered recently.

- HD 93129 AaAb (Nelan et al. 2004, 2010; Maíz Apellániz et al. 2005, 2008; Sota et al. 2014) may be even more massive, given that the primary is of spectral type O2 If\*, but the secondary is one magnitude fainter and the orbit is yet undetermined and appears to be decades to centuries long.
- Cyg OB2-9 (Nazé et al. 2012, O5-5.5 I + O3-4 III) has a very similar mass ratio and a somewhat larger eccentricity, its  $(M_1 + M_2) \sin^3 i$  is only slightly lower, its period is an order of magnitude larger, and the spectral types are slightly later.
- − R139 (Taylor et al. 2011, O6.5 Iafc + O6 Iaf) is also similar to LS III +46 11 in terms of period, eccentricity, and mass ratio but the two stars are mid-O supergiants and their lower mass limits are significantly higher, between 60 and 80 M<sub>☉</sub>. Those masses indicate that not all objects above 60 M<sub>☉</sub> are WNh stars (of course, as long as we do not know the inclinations in this and other cases, we will not know what the true masses are).
- Two additional examples of very massive stars in elliptical orbits whose large eccentricity made the discovery of their binarity difficult are WR 22 ≡ HD 92740 (Moffat & Seggewiss 1978; Conti et al. 1979; Schweickhardt et al. 1999, WN7 + O8-9.5 III:) and HD 93162 (Gamen et al. 2008; Sota et al. 2014, O2.5 If\*/WN6 + OB).
- There are also very massive twin systems in shorter, nearcircular orbits such as NGC 3603-A1 (Moffat et al. 2004: Schnurr et al. 2008, WN6ha + WN6ha), 2004; Bonanos et al. WR 20a (Rauw et al. 2004; Crowther & Walborn 2011, O3 If\*/WN6 + O3 If\*/WN6), 24-1 and Pismis (Maíz Apellániz et al. 2007.O3.5 If\* + O4 III(f) + ...). The latter also includes a third very massive component in a long orbit.
- All of those systems are located in regions with large numbers of O stars (Carina Nebula; Cygnus OB2; 30 Doradus; NGC 3603; Westerlund 2; and, to a lesser extent, Pismis 24).

LS III +46 11 is the oddity in that respect, being located in a significantly less massive cluster or association. In that respect, a more similar case may be HD 150136, which is apparently less evolved but is a triple system  $[O3-3.5 V((f^*)) + O5.5-6 V((f)) + O6.5-7 V((f))]$  with a most massive star of  $53\pm10 M_{\odot}$  in a relatively small cluster, NGC 6193, with another nearby star, HD 150135 [O6.5 V((f))z], yielding a similar makeup to that of Berkeley 90 (Niemelä & Gamen 2005; Mahy et al. 2012; Sana et al. 2013b; Sánchez-Bermúdez et al. 2013; Sota et al. 2014).

All of the cases mentioned above refer to distant very massive stars (Cyg OB2-9 and HD 150136 are the closest ones but they are beyond 1 kpc) but what should be even more surprising is that some of the brightest and closest O stars in the sky have been recently discovered to have eccentric companions. That is what has happened with  $\theta^1$  Ori C (Kraus et al. 2007; Sota et al. 2011, O7 Vp + . . . ) and  $\sigma$  Ori A (Simón-Díaz et al. 2011, 2015a, O9.5 V + B0/1 Vn, note that sigma Ori B is B0.5 V). Why have not these systems been discovered before? There are two reasons: eccentric systems require extensive spectroscopic monitoring since their velocity differences may be too small to be detected during a large fraction of their orbits (as it happened with LS III +46 11) and in some cases interferometry is the only way to detect their multiplicity because of their large semi-major axes. It has not been until the last decade that large-scale spectroscopic monitoring of many O stars has started and that interferometric technology has allowed similar surveys using those techniques. However, many systems still remain outside the reach of such surveys so discoveries should continue in the following years.

Our data cannot provide conclusive results on the masses of LS III +46 11 and LS III +46 12. Without eclipses, we cannot accurately measure the inclination of the LS III +46 11 orbit and our keplerian masses of  $38.80\pm0.83$  M<sub>o</sub> and  $35.60\pm0.77$  M<sub>o</sub> have the sin<sup>3</sup> *i* factor included in them, making them just lower limits. Note that the star is not present in the public release of the Northern Sky Variability Survey (Woźniak et al. 2004) and that the time coverage in the SuperWASP (Pollacco et al. 2006) public archive is very limited, so a thorough search for eclipses is not possible at this time. In any case, eclipses are unlikely, since the large separations in the orbit would require an inclination very close to 90 degrees in order for them to take place. The inclination could be constrained in the future with broadband polarimetry or through the phase-dependent behaviour of excess emission from colliding winds

For evolutionary masses, we have a different problem: our results for the spectral types and distances are inconsistent. There are three possible explanations:

1. A straightforward interpretation of the CHORIZOS results place LS III +46 11 at a log *d* between 3.45 and 3.67 (in parsecs, after correcting for the existence of two stars) and LS III +46 12 at a log *d* between 3.10 and 3.28. Therefore, one possibility would be that both objects are physically unrelated and just the result of a chance alignment. In this case, the luminosity classification criteria for early-type O stars would retain their physical meaning and there would be no need to invoke the existence of undetected multiple systems. Nevertheless, we judge this possibility to be highly unlikely, given the small number of early-type O stars that exist and the existence of the underlying cluster Berkeley 90. In any case, this hypothesis will be tested soon once the Gaia parallaxes become available.

- 2. An alternative would place both LS III +46 11 and LS III +46 12 at a log  $d\sim3.4$ , consistent with the 2MASS photometry of Berkeley 90, but would require that the current luminosity classification criteria for O stars based on the depth of He II  $\lambda$ 4685.71 does not really reflect a function or luminosity but instead is just a measurement of wind strength<sup>7</sup>. We consider this option unlikely, as there are both theoretical reasons why (for the same  $T_{\rm eff}$  and metallicity) wind strength should strongly correlate with luminosity and observational data that corroborate that association (e.g. Walborn et al. 2014). This hypothesis could be tested by obtaining a good-S/N high-resolution spectrum of LS III +46 12 and modelling it with e.g. FASTWIND or CMFGEN. Those codes derive gravity from a fit to the Balmer line profiles which is independent of He II  $\lambda$ 4685.71.
- 3. A third option is that LS III +46 12 is another near-twin binary system composed of two very-early-type O dwarfs. In this scenario,  $\log d$  would be in the 3.40-3.45 range, marginally consistent with the spectroscopic parallaxes for LS III +46 11 and Berkeley 90. This solution may be ad hoc but we believe it to be the most likely one. Indeed, there is a precedent with an object that is a near-spectroscopic twin of LS III +46 12, HD 93 250 (O4 III(fc), Sota et al. 2014). Its spectroscopic parallax was incompatible with the well known value of the Carina Nebula until it was discovered to be a binary through interferometry (Sana et al. 2011). Note that there is a large range of separations for which we would not detect significant velocity variations if the system were a spectroscopic binary, that the inclination could be small, that our spectroscopic campaign has not been as thorough for LS III +46 12 as it has been for LS III +46 11, and that X-ray excesses due to wind-wind collisions are expected to be weaker for dwarfs than for supergiants.

Related to the issue of the masses is the age of Berkeley 90. Until one of the above explanations is confirmed, we cannot provide a final answer. We should note, however, that if the third option is the correct one, it is possible to derive a consistent age of 1.5-2.0 Ma for LS III +46 11, LS III +46 12, and Berkeley 90 using the low-rotation Geneva evolutionary tracks of Lejeune & Schaerer (2001). Under those assumptions, the masses of the two stars in LS III +46 11 would be in the 60-70  $M_{\odot}$  range and those in LS III +46 12 would be 35-45  $M_{\odot}$ .

The results in this paper reveal that Berkeley 90 can be an important cluster to resolve the issue of how the stellar Initial Mass Function (IMF) is sampled. There are two alternative theories, one that states that the IMF is built in a sorted way, with many low-mass stars being formed before any high-mass star can appear, and another one that states that the IMF is built in a stochastic way, with some rare cases where it is possible to form high-mass stars with a relatively small number of lowmass ones (see Bressert et al. 2012 and references therein). If the third option on the LS III +46 11 and LS III +46 12 masses above is correct, we would have a cluster with four stars above 35  $M_{\odot}$ , one of them with ~70  $M_{\odot}$ , and none or just one (2MASS J20350798+4649321) between 20 and 35  $M_{\odot}$  (see Fig. 6 and the associated discussion in the text). Using the total stellar mass above 20  $M_{\odot}$  and assuming a Kroupa IMF (Kroupa 2001) between 0.1  $M_{\odot}$  and 100  $M_{\odot}$ , we derive that the mass

<sup>&</sup>lt;sup>7</sup> Also note that the continuum of LS III +46 12 to the right of He II  $\lambda$ 4685.71 is slightly rised, possibly signalling an anomalous profile indicative of luminosity class III rather than V, which would have a similar effect to the one described here.

of Berkeley 90 is  $\approx 2000 \text{ M}_{\odot}$ , which is consistent with the appearance of the cluster in relationship with other similar objects. However, such a large maximum stellar mass in such a small cluster could be incompatible with the sorted sampling scenario (Weidner & Kroupa 2006) but can be accomodated within the stochastic scenario: a 2000  $M_{\odot}$  with the conditions above should have, on average, 2.3 stars in the 20-35  $M_{\odot}$  range and 1.6 stars in the 35-100  $M_{\odot}$  range. We observe 1 and 4, respectively i.e. off from the expected values but within the range of possibilities expected for a single case within the number of similar clusters in the solar neighborhood. We need better data (constraining the nature of LS III +46 12 with interferometry, studying a deep CMD of Berkeley 90 to accurately measure the cluster mass, and resolving the distance issues with Gaia) to provide a final answer but Berkeley 90 appears to be a good candidate for a small cluster with a star too massive for the sorted sampling scenario.

### 5. Conclusions

- Berkeley 90 is a young stellar cluster dominated by two early O-type systems. LS III +46 11 is an SB2 composed of two very similar O3.5 If\* stars. LS III +46 12 is spectroscopically single and has a spectral type O4.5 V((f)).
- LS III +46 11 has an eccentric orbit (*e* between 0.56 and 0.57) with a 97.2-day period and minimum masses of 38.80±0.83  $M_{\odot}$  and 35.60±0.77  $M_{\odot}$ . Since we do not know the inclination we cannot calculate accurate keplerian masses.
- LS III +46 11 has a significantly higher extinction than LS III +46 12. The optical+NIR extinction law is close to the average one in the Galaxy.
- There are no apparent bright visual companions to either system.
- The evolutionary masses of LS III +46 11 and LS III +46 12 are incompatible with the two systems being located at the same distance and having the same age. We consider different solutions to the problem and consider that the most likely one is the existence of an undetected companion for LS III +46 12, for which there is plenty of room in terms of period, inclination, and eccentricity not yet explored.
- Berkeley 90 is a cluster with considerable differential extinction and its stellar mass is possibly too low to harbor both LS III +46 11 and LS III +46 12 under the sorted sampling scenario for the IMF.

Acknowledgements. We thank the referee, Tony Moffat, for his useful comments that helped improve this paper. J.M.A. and A.S. acknowledge support from [a] the Spanish Government Ministerio de Economía y Competitividad (MINECO) through grants AYA2010-15 081, AYA2010-17 631, and AYA2013-40611-P and [b] the Consejería de Educación of the Junta de Andalucía through grant P08-TIC-4075. J.M.A. was also supported by the George P. and Cynthia Woods Mitchell Institute for Fundamental Physics and Astronomy and he is grateful to the Department of Physics and Astronomy at Texas A&M University for their hospitality during some of the time this work was carried out. I.N., A.M., J.A., and J.L. acknowledge support from [a] the Spanish Government Ministerio de Econoía y Competitividad (MINECO) through grant AYA2012-39 364-C02-01/02, [b] the European Union, and [c] the Generalitat Valenciana through grant ACOMP/2014/129. R.H.B. acknowledges support from FONDECYT Project 1 140 076. S.S.-D. acknowledges funding by [a] the Spanish Government Ministerio de Economía y Competitividad (MINECO) through grants AYA2010-21 697-C05-04, AYA2012-39 364-C02-01, and Severo Ochoa SEV-2011-0187 and [b] the Canary Islands Government under grant PID2 010 119. J.S.-B. acknowledges support by the JAE-PreDoc program of the Spanish Consejo Superior de Investigaciones Científicas (CSIC). STScI is operated by the Association of Universities for Research in Astronomy, Inc., under NASA contract NAS5-26555.

#### References

- Barbá, R. H., Gamen, R. C., Arias, J. I., et al. 2010, in Rev. Mex. Astron. Astrofís. (conference series), Vol. 38, 30–32
- Barentsen, G., Farnhill, H. J., Drew, J. E., et al. 2014, MNRAS, 444, 3230
- Bertiau, F. C. & Grobben, J. 1969, Ricerche Astronomiche, 8, 1
- Bonanos, A. Z., Stanek, K. Z., Udalski, A., et al. 2004, ApJL, 611, L33
- Bressert, E., Bastian, N., Evans, C. J., et al. 2012, A&A, 542, A49
- Cardelli, J. A., Clayton, G. C., & Mathis, J. S. 1989, ApJ, 345, 245
- Cincotta, P. M., Méndez, M., & Núñez, J. A. 1995, ApJ, 449, 231
- Comerón, F. & Pasquali, A. 2005, A&A, 430, 541
- Conti, P. S., Niemelä, V. S., & Walborn, N. R. 1979, ApJ, 228, 206
- Corradi, R. L. M., Rodríguez-Flores, E. R., Mampaso, A., et al. 2008, A&A, 480, 409
- Crowther, P. A., Schnurr, O., Hirschi, R., et al. 2010, MNRAS, 408, 731
- Crowther, P. A. & Walborn, N. R. 2011, MNRAS, 416, 1311
- Drew, J. E., Greimel, R., Irwin, M. J., et al. 2005, MNRAS, 362, 753
- Ekström, S., Georgy, C., Eggenberger, P., et al. 2012, A&A, 537, A146
- Fitzpatrick, E. L. 1999, PASP, 111, 63
- Gamen, R. & Niemelä, V. S. 2002, in Rev. Mex. Astron. Astrofís., vol. 27, Vol. 14, Rev. Mex. Astron. Astrofís. (conference series), ed. J. J. Claria, D. García Lambas, & H. Levato, 16–16
- Gamen, R. C., Gosset, E., Morrell, N. I., et al. 2008, in Rev. Mex. Astron. Astrofís. (conference series), Vol. 33, Rev. Mex. Astron. Astrofís. (conference series), 91–93
- Gardini, A., Maíz Apellániz, J., Pérez, E., Quesada, J. A., & Funke, B. 2013, in Highlights of Spanish Astrophysics VII, 947–947
- Hardorp, J., Theile, I., & Voigt, H. H. 1964, Hamburger Sternw. Warner & Swasey Obs., 0
- Harten, R. & Felli, M. 1980, A&A, 89, 140
- Høg, E., Fabricius, C., Makarov, V. V., et al. 2000, A&A, 355, L27
- Kraus, S., Balega, Y. Y., Berger, J.-P., et al. 2007, A&A, 466, 649
- Kroupa, P. 2001, MNRAS, 322, 231
- Lanz, T. & Hubeny, I. 2003, ApJS, 146, 417
- Lejeune, T. & Schaerer, D. 2001, A&A, 366, 538
- Mahy, L., Gosset, E., Sana, H., et al. 2012, A&A, 540, A97
- Maíz Apellániz, J. 2004, PASP, 116, 859
- Maíz Apellániz, J. 2010, A&A, 518, A1
- Maíz Apellániz, J. 2013a, in Highlights of Spanish Astrophysics VII, 583-589
- Maíz Apellániz, J. 2013b, in Highlights of Spanish Astrophysics VII, 657-657
- Maíz Apellániz, J., Alfaro, E. J., Arias, J. I., et al. 2014a, arXiv:1410.7615
- Maíz Apellániz, J., Evans, C. J., Barbá, R. H., et al. 2014b, A&A, 564, A63
- Maíz Apellániz, J., Pellerin, A., Barbá, R. H., et al. 2012, in Astronomical Society of the Pacific Conference Series, Vol. 465, Astronomical Society of the Pacific Conference Series, ed. L. Drissen, C. Robert, N. St-Louis, & A. F. J. Moffat, 484
- Maíz Apellániz, J., Sota, A., Walborn, N. R., et al. 2011, in Highlights of Spanish Astrophysics VI, ed. M. R. Zapatero Osorio, J. Gorgas, J. Maíz Apellániz, J. R. Pardo, & A. Gil de Paz, 467–472
- Maíz Apellániz, J., Úbeda, L., Walborn, N. R., & Nelan, E. P. 2005, in Resolved Stellar Populations, D. Valls-Gabaud and M. Chávez (eds.), astro– ph/0506283
- Maíz Apellániz, J., Walborn, N. R., Morrell, N. I., et al. 2008, in Rev. Mex. Astron. Astrofís. (conference series), Vol. 33, Rev. Mex. Astron. Astrofís. (conference series), 55–55
- Maíz Apellániz, J., Walborn, N. R., Morrell, N. I., Niemelä, V. S., & Nelan, E. P. 2007, ApJ, 660, 1480
- Martins, F., Schaerer, D., & Hillier, D. J. 2005, A&A, 436, 1049
- Mason, B. D., Gies, D. R., Hartkopf, W. I., et al. 1998, AJ, 115, 821
- Mayer, P. & Macák, P. 1973, Bulletin of the Astronomical Institutes of Czechoslovakia, 24, 50
- Moffat, A. F. J., Poitras, V., Marchenko, S. V., et al. 2004, AJ, 128, 2854
- Moffat, A. F. J. & Seggewiss, W. 1978, A&A, 70, 69
- Motch, C., Haberl, F., Dennerl, K., Pakull, M., & Janot-Pacheco, E. 1997, A&A, 323, 853
- Nazé, Y., Mahy, L., Damerdji, Y., et al. 2012, A&A, 546, A37
- Negueruela, I., Maíz Apellániz, J., Simón-Díaz, S., et al. 2014, arXiv:1412.5638
- Negueruela, I., Marco, A., Herrero, A., & Clark, J. S. 2008, A&A, 487, 575
- Negueruela, I. & Schurch, M. P. E. 2007, A&A, 461, 631
- Nelan, E. P., Walborn, N. R., Wallace, D. J., et al. 2004, AJ, 128, 323
- Nelan, E. P., Walborn, N. R., Wallace, D. J., et al. 2010, AJ, 139, 2714
- Niemelä, V. S. & Gamen, R. C. 2005, MNRAS, 356, 974
- Pellerin, A., Maíz Apellániz, J., Simón-Díaz, S., & Barbá, R. H. 2012, in American Astronomical Society Meeting Abstracts, Vol. 219, American Astronomical Society Meeting Abstracts #219, 224.03
- Pollacco, D. L., Skillen, I., Collier Cameron, A., et al. 2006, PASP, 118, 1407
- Rauw, G., De Becker, M., Nazé, Y., et al. 2004, A&A, 420, L9
- Sana, H., de Koter, A., de Mink, S. E., et al. 2013a, A&A, 550, A107

- Sana, H., de Mink, S. E., de Koter, A., et al. 2012, Science, 337, 444
- Sana, H., Le Bouquin, J.-B., De Becker, M., et al. 2011, ApJL, 740, L43
- Sana, H., Le Bouquin, J.-B., Mahy, L., et al. 2013b, A&A, 553, A131
- Sánchez-Bermúdez, J., Schödel, R., Alberdi, A., et al. 2013, A&A, 554, L4
- Sanduleak, N. 1974, PASP, 86, 74
- Schnurr, O., Casoli, J., Chené, A.-N., Moffat, A. F. J., & St-Louis, N. 2008, MNRAS, 389, L38
- Schweickhardt, J., Schmutz, W., Stahl, O., Szeifert, T., & Wolf, B. 1999, A&A, 347, 127
- Sharpless, S. 1959, ApJS, 4, 257
- Simón-Díaz, S., Caballero, J. A., Lorenzo, J., et al. 2015a, ApJ, 799, 169
- Simón-Díaz, S., Castro, N., García, M., & Herrero, A. 2011, in IAU Symposium, Vol. 272, IAU Symposium, ed. C. Neiner, G. Wade, G. Meynet, & G. Peters, 310–312
- Simón-Díaz, S., Negueruela, I., Maíz Apellániz, J., et al. 2015b, ArXiv e-prints
- Skrutskie, M. F., Cutri, R. M., Stiening, R., et al. 2006, AJ, 131, 1163
- Sota, A. & Maíz Apellániz, J. 2011, in Highlights of Spanish Astrophysics VI,
- ed. M. R. Zapatero Osorio, J. Gorgas, J. Maíz Apellániz, J. R. Pardo, & A. Gil de Paz, 785–785
- Sota, A., Maíz Apellániz, J., Morrell, N. I., et al. 2014, ApJS, 211, 10
- Sota, A., Maíz Apellániz, J., Walborn, N. R., et al. 2011, ApJS, 193, 24
- Tadross, A. L. 2008, MNRAS, 389, 285
- Taylor, W. D., Evans, C. J., Sana, H., et al. 2011, A&A, 530, L10
- Walborn, N. R., Howarth, I. D., Lennon, D. J., et al. 2002, AJ, 123, 2754
- Walborn, N. R., Sana, H., Simón-Díaz, S., et al. 2014, A&A, 564, A40
- Weidner, C. & Kroupa, P. 2006, MNRAS, 365, 1333
- Wendker, H. J. 1971, A&A, 13, 65
- Woźniak, P. R., Vestrand, W. T., Akerlof, C. W., et al. 2004, AJ, 127, 2436