# A Practically Efficient Algorithm for Generating Answers to Keyword Search over Data Graphs\*†

Konstantin Golenberg and Yehoshua Sagiv

The Hebrew University of Jerusalem, Israel

#### Abstract

In keyword search over a data graph, an answer is a non-redundant subtree that contains all the keywords of the query. A naive approach to producing all the answers by increasing height is to generalize Dijkstra's algorithm to enumerating all acyclic paths by increasing weight. The idea of *freezing* is introduced so that (most) non-shortest paths are generated only if they are actually needed for producing answers. The resulting algorithm for generating subtrees, called *GTF*, is subtle and its proof of correctness is intricate. Extensive experiments show that GTF outperforms existing systems, even ones that for efficiency's sake are incomplete (i.e., cannot produce all the answers). In particular, GTF is scalable and performs well even on large data graphs and when many answers are needed.

**1998 ACM Subject Classification** H.3.3 [Information Storage and Retrieval]: Information Search and Retrieval—Search process, H.2.4 [Database Management]: Systems—Query processing

**Keywords and phrases** Keyword search over data graphs, subtree enumeration by height, top-k answers, efficiency

# 1 Introduction

Keyword search over data graphs is a convenient paradigm of querying semistructured and linked data. Answers, however, are similar to those obtained from a database system, in the sense that they are succinct (rather than just relevant documents) and include semantics (in the form of entities and relationships) and not merely free text. Data graphs can be built from a variety of formats, such as XML, relational databases, RDF and social networks. They can also be obtained from the amalgamation of many heterogeneous sources. When it comes to querying data graphs, keyword search alleviates their lack of coherence and facilitates easy search for precise answers, as if users deal with a traditional database system.

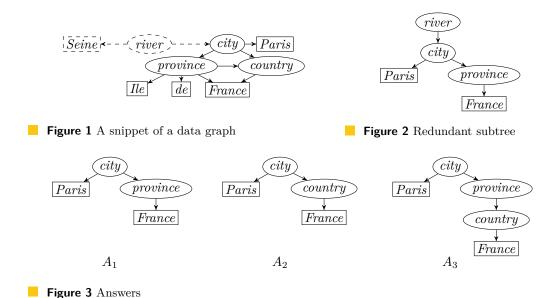
In this paper, we address the issue of efficiency. Computing keyword queries over data graphs is much more involved than evaluation of relational expressions. Quite a few systems have been developed (see [2] for details). However, they fall short of the degree of efficiency and scalability that is required in practice. Some algorithms sacrifice *completeness* for the sake of efficiency; that is, they are not capable of generating all the answers and, consequently, may miss some relevant ones.

We present a novel algorithm, called *Generating Trees with Freezing* (GTF). We start with a straightforward generalization of Dijkstra's shortest-path algorithm to the task of constructing all simple (i.e., acyclic) paths, rather than just the shortest ones. Our main contribution is incorporating the *freezing* technique that enhances efficiency by up to one

<sup>\*</sup> This work was supported by the Israel Science Foundation (Grant No. 1632/12).

<sup>&</sup>lt;sup>†</sup> This paper is the full version of [5].

## 2 An Algorithm for Keyword Search over Data Graphs



order of magnitude, compared with the naive generalization of Dijkstra's algorithm. The main idea is to avoid the construction of most non-shortest paths until they are actually needed in answers. Freezing may seem intuitively clear, but making it work involves subtle details and requires an intricate proof of correctness.

Our main theoretical contribution is the algorithm GTF, which incorporates freezing, and its proof of correctness. Our main practical contribution is showing experimentally (in Section 5 and Appendix B) that GTF is both more efficient and more scalable than existing systems. This contribution is especially significant in light of the following. First, GTF is complete (i.e., it does not miss answers); moreover, we show experimentally that not missing answers is important in practice. Second, the order of generating answers is by increasing height. This order is commonly deemed a good strategy for an initial ranking that is likely to be in a good correlation with the final one (i.e., by increasing weight).

## 2 Preliminaries

We model data as a directed graph G, similarly to [1]. Data graphs can be constructed from a variety of formants (e.g., RDB, XML and RDF). Nodes represent entities and relationships, while edges correspond to connections among them (e.g., foreign-key references when the data graph is constructed from a relational database). We assume that text appears only in the nodes. This is not a limitation, because we can always split an edge (with text) so that it passes through a node. Some nodes are for keywords, rather than entities and relationships. In particular, for each keyword k that appears in the data graph, there is a dedicated node. By a slight abuse of notation, we do not distinguish between a keyword k and its node—both are called keyword and denoted by k. For all nodes v of the data graph that contain a keyword k, there is a directed edge from v to k. Thus, keywords have only incoming edges.

Figure 1 shows a snippet of a data graph. The dashed part should be ignored unless explicitly stated otherwise. Ordinary nodes are shown as ovals. For clarity, the type of each node appears inside the oval. Keyword nodes are depicted as rectangles. To keep the figure small, only a few of the keywords that appear in the graph are shown as nodes. For example, a type is also a keyword and has its own node in the full graph. For each oval, there is an edge to every keyword that it contains.

Let G = (V, E) be a directed data graph, where V and E are the sets of nodes and edges, respectively. A directed path is denoted by  $\langle v_1, \ldots, v_m \rangle$ . We only consider rooted (and, hence, directed) subtrees T of G. That is, T has a unique node r, such that for all nodes u of T, there is exactly one path in T from r to u. Consider a query K, that is, a set of at least two keywords. A K-subtree is a rooted subtree of G, such that its leaves are exactly the keywords of K. We say that a node  $v \in V$  is a K-root if it is the root of some K-subtree of G. It is observed in [1] that v is a K-root if and only if for all  $k \in K$ , there is a path in G from v to k. An answer to K is a K-subtree T that is non-redundant (or reduced) in the sense that no proper subtree T' of T is also a K-subtree. It is easy to show that a K-subtree T of T is an answer if and only if the root of T has at least two children. Even if T is a T-root, it does not necessarily follow that there is an answer to T that is rooted at T (because it is possible that in all T-subtrees rooted at T, there is only one child of T).

Figure 3 shows three answers to the query  $\{France, Paris\}$  over the data graph of Figure 1. The answer  $A_1$  means that the city Paris is located in a province containing the word France in its name. The answer  $A_2$  states that the city Paris is located in the country France. Finally, the answer  $A_3$  means that Paris is located in a province which is located in France.

Now, consider also the dashed part of Figure 1, that is, the keyword Seine and the node river with its outgoing edges. There is a path from river to every keyword of  $K = \{France, Paris\}$ . Hence, river is a K-root. However, the K-subtree of Figure 2 is not an answer to K, because its root has only one child.

For ranking, the nodes and edges of the data graph have positive weights. The weight of a path (or a tree) is the sum of weights of all its nodes and edges. The rank of an answer is inversely proportional to its weight. The height of a tree is the maximal weight over all paths from the root to any leaf (which is a keyword of the query). For example, suppose that the weight of each node and edge is 1. The heights of the answers  $A_1$  and  $A_3$  (of Figure 3) are 5 and 7, respectively. In  $A_1$ , the path from the root to France is a minimal (i.e., shortest) one between these two nodes, in the whole graph, and its weight is 5. In  $A_3$ , however, the path from the root (which is the same as in  $A_1$ ) to France has a higher weight, namely, 7.

# 3 The GTF Algorithm

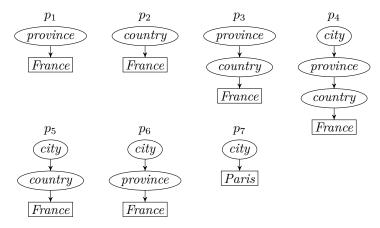
# 3.1 The Naive Approach

Consider a query  $K = \{k_1, \ldots, k_n\}$ . In [1], they use a backward shortest-path iterator from each keyword node  $k_i$ . That is, starting at each  $k_i$ , they apply Dijkstra's shortest-path algorithm in the opposite direction of the edges. If a node v is reached by the backward iterators from all the  $k_i$ , then v is a K-root (and, hence, might be the root of some answers). In this way, answers are generated by increasing height. However, this approach can only find answers that consist of shortest paths from the root to the keyword nodes. Hence, it misses answers (e.g., it cannot produce  $A_3$  of Figure 3).

Dijkstra's algorithm can be straightforwardly generalized to construct all the simple (i.e., acyclic) paths by increasing weight. This approach is used<sup>1</sup> in [11] and it consists of two parts: path construction and answer production. Each constructed path is from some node of G to a keyword of K. Since paths are constructed backwards, the algorithm starts simultaneously from all the keyword nodes of K. It uses a single priority queue to generate, by increasing weight, all simple paths to every keyword node of K. When the

<sup>&</sup>lt;sup>1</sup> They used it on a small *summary* graph to construct database queries from keywords.

### 4 An Algorithm for Keyword Search over Data Graphs



**Figure 4** Paths to keywords in the graph snippet of Figure 1

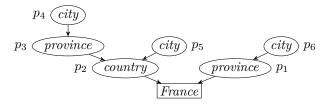


Figure 5 Tree of paths

algorithm discovers that a node v is a K-root (i.e., there is a path from v to every  $k_i$ ), it starts producing answers rooted at v. This is done by considering every combination of paths  $p_1, \ldots, p_n$ , such that  $p_i$  is from v to  $k_i$  ( $1 \le i \le n$ ). If the combination is a non-redundant K-subtree of G, then it is produced as an answer. It should be noted that in [11], answers are subgraphs; hence, every combination of paths  $p_1, \ldots, p_n$  is an answer. We choose to produce subtrees as answers for two reasons. First, in the experiments of Section 5, we compare our approach with other systems that produce subtrees. Second, it is easier for users to understand answers that are presented as subtrees, rather than subgraphs.

The drawback of the above approach is constructing a large number of paths that are never used in any of the generated answers. To overcome this problem, the next section introduces the technique of *freezing*, thereby most non-minimal paths are generated only if they are actually needed to produce answers. Section 3.3 describes the algorithm *Generating Trees with Freezing* (GTF) that employs this technique.

To save space (when constructing all simple paths), we use the common technique known as *tree of paths*. In particular, a path p is a linked list, such that its first node points to the rest of p. As an example, consider the graph snippet of Figure 1. The paths that lead to the keyword *France* are  $p_1$ ,  $p_2$ ,  $p_3$ ,  $p_4$ ,  $p_5$  and  $p_6$ , shown in Figure 4. Their tree of paths is presented in Figure 5.

Since we build paths backwards, a data graph is preprocessed to produce for each node v the set of its *parents*, that is, the set of nodes v', such that (v',v) is an edge of the data graph. We use the following notation. Given a path p that starts at a node v, the extension of p with a parent v' of v is denoted by  $v' \to p$ . Note that v' is the first node of  $v' \to p$  and v is the second one.

# 3.2 Incorporating Freezing

The general idea of freezing is to avoid the construction of paths that cannot contribute to production of answers. To achieve that, a non-minimal path p is frozen until it is certain that p can reach (when constructed backwards) a K-root. In particular, the first path that reaches a node v is always a minimal one. When additional paths reach v, they are frozen there until v is discovered to be on a path from a K-root to a keyword node. The process of answer production in the GTF algorithm remains the same as in the naive approach.

We now describe some details about the implementation of GTF. We mark nodes of the data graph as either active, visited or in-answer. Since we simultaneously construct paths to all the keywords (of the query  $K = \{k_1, \ldots, k_n\}$ ), a node has a separate mark for each keyword. The marks of a node v are stored in the array v.marks, which has an entry for each keyword. For a keyword  $k_i$ , the mark of v (i.e.,  $v.marks[k_i]$ ) means the following. Node v is active if we have not yet discovered that there is a path from v to  $k_i$ . Node v is visited if a minimal path from v to  $k_i$  has been produced. And v is marked as in-answer when we discover for the first time that v is on a path from some K-root to  $k_i$ .

If  $v.marks[k_i]$  is visited and a path p from v to  $k_i$  is removed from the queue, then p is frozen at v. Frozen paths from v to  $k_i$  are stored in a dedicated list  $v.frozen[k_i]$ . The paths of  $v.frozen[k_i]$  are unfrozen (i.e., are moved back into the queue) when  $v.marks[k_i]$  is changed to in-answer.

We now describe the execution of GTF on the graph snippet of Figure 1, assuming that the query is  $K = \{France, Paris\}$ . Initially, two paths  $\langle France \rangle$  and  $\langle Paris \rangle$ , each consisting of one keyword of K, are inserted into the queue, where lower weight means higher priority. Next, the top of the queue is removed; suppose that it is  $\langle France \rangle$ . First, we change France.marks[France] to visited. Second, for each parent v of France, the path  $v \to France$  is inserted into the queue; namely, these are the paths  $p_1$  and  $p_2$  of Figure 4. We continue to iterate in this way. Suppose that now  $\langle Paris \rangle$  has the lowest weight. So, it is removed from the queue, Paris.marks[Paris] is changed to visited, and the path  $p_7$  (of Figure 4) is inserted into the queue.

Now, let the path  $p_1$  be removed from the queue. As a result, province.marks[France] is changed to visited, and the path  $p_6 = city \rightarrow p_1$  is inserted into the queue. Next, assume that  $p_2$  is removed from the queue. So, country.marks[France] is changed to visited, and the paths  $p_3 = province \rightarrow p_2$  and  $p_5 = city \rightarrow p_2$  are inserted into the queue.

Now, suppose that  $p_3$  is at the top of the queue. So,  $p_3$  is removed and immediately frozen at province (i.e., added to province.frozen[France]), because province.marks[France] = visited. Consequently, no paths are added to the queue in this iteration. Next, assume that  $p_6$  is removed from the queue. The value of city.marks[France] is changed to visited and no paths are inserted into the queue, because city has no incoming edges.

Now, suppose that  $p_7$  is at the top of the queue. So, it is removed and city.marks[Paris] is changed to visited. Currently, both city.marks[Paris] and city.marks[France] are visited. That is, there is a path from city to all the keywords of the query  $\{France, Paris\}$ . Recall that the paths that have reached city so far are  $p_6$  and  $p_7$ . For each one of those paths p, the following is done, assuming that p ends at the keyword k. For each node v of p, we change the mark of v for k to in-answer and unfreeze paths to k that are frozen at v. Doing it for  $p_6$  means that city.marks[France], province.marks[France] and France.marks[France] are all changed to in-answer. In addition, the path  $p_3$  is removed from province.frozen[France] and inserted back into the queue. We act similarly on  $p_7$ . That is, city.marks[Paris] and Paris.marks[Paris] are changed to in-answer. In this case, there are no paths to be unfrozen.

Now, the marks of city for all the keywords (of the query) are in-answer. Hence, we

generate answers from the paths that have already reached *city*. As a result, the answer  $A_1$  of Figure 3 is produced. Moreover, from now on, when a new path reaches *city*, we will try to generate more answers by applying **produceAnswers**( $\mathcal{P}, p$ ).

# 3.3 The Pseudocode of the GTF Algorithm

The GTF algorithm is presented in Figure 6 and its helper procedures—in Figure 7. The input is a data graph G = (V, E) and a query  $K = \{k_1, \ldots, k_n\}$ . The algorithm uses a single priority queue Q to generate, by increasing weight, all simple paths to every keyword node of K. For each node  $v \in V$ , there is a flag isKRoot that indicates whether v has a path to each keyword of K. Initially, that flag is **false**. For each node  $v \in V$ , the set of the constructed paths from v to the keyword k is stored in v.paths[k], which is initially empty. Also, for all the keywords of K and nodes of K, we initialize the marks to be active and the lists of frozen paths to be empty. The paths are constructed backwards, that is, from the last node (which is always a keyword). Therefore, for each  $k \in K$ , we insert the path k (consisting of the single node k) into k0. All these initializations are done in lines 1–9 (of Figure 6).

The main loop of lines 10–37 is repeated while Q is not empty. Line 11 removes the best (i.e., least-weight) path p from Q. Let v and  $k_i$  be the first and last, respectively, nodes of p. Line 12 freezes p provided that it has to be done. This is accomplished by calling the procedure  $\mathbf{freeze}(p)$  of Figure 7 that operates as follows. If the mark of v for  $k_i$  is visited, then p is frozen at v by adding it to  $v.frozen[k_i]$  and  $\mathbf{true}$  is returned; in addition, the main loop continues (in line 13) to the next iteration. Otherwise,  $\mathbf{false}$  is returned and p is handled as we describe next.

Line 15 checks if p is the first path from v to  $k_i$  that has been removed from Q. If so, line 16 changes the mark of v for  $k_i$  from *active* to *visited*. Line 17 assigns **true** to the flag relax, which means that (as of now) p should spawn new paths that will be added to Q.

If the test of line 18 is **false** (i.e., v has not yet been discovered to be a K-root), the execution continues in line 26 that adds p to the paths of v that reach  $k_i$ . Line 27 tests whether v is now a K-root and if so, the flag isKRoot is set to **true** and the following is done. The nested loops of lines 29–32 iterate over all paths p' (that have already been discovered) from v to any keyword node of K (i.e., not just  $k_i$ ). For each p', where k' is the last node of p' (and, hence, is a keyword), line 31 calls  $\mathbf{unfreeze}(p', Q)$ , thereby inserting into Q all the paths to k' that are frozen at nodes of p' and changing the mark (for k') of those nodes to in-answer. Line 32 removes all the cyclic paths among those stored at v. Line 33 generates answers from the paths that remain at v.

If the test of line 34 is **true**, the relaxation of p is done in lines 35–37 as follows. For

```
Algorithm:
                    GTF (Generate Trees with Freezing)
 Input:
                    G = (V, E) is a data graph
                    K is a set of keyword nodes
 Output:
                    Answers to K
 1: Q \leftarrow an empty priority queue
 2: for v \in V do
       v.isKRoot \leftarrow \mathbf{false}
 3:
 4: for v \in V and k \in K do
       v.paths[k] \leftarrow \emptyset
 5:
       v.frozen[k] \leftarrow \emptyset
 6:
       v.marks[k] \leftarrow active
 7:
 8: for k \in K do
       Q.\mathbf{insert}(\langle k \rangle)
10: while Q is not empty do
       p \leftarrow Q.\mathbf{remove}()
11:
12:
       if freeze(p) then
          continue
13:
14:
       v \leftarrow \mathbf{first}(p)
       if v.marks[p.keyword] = active then
15:
          v.marks[p.keyword] \leftarrow visited
16:
       relax \leftarrow \mathbf{true}
17:
       if v.isKRoot = true then
18:
          \mathbf{unfreeze}(p, Q)
19:
          if p has no cycles then
20:
             v.paths[p.keyword].\mathbf{add}(p)
21:
22:
             produceAnswers(v.paths, p)
23:
          else
             relax \leftarrow \mathbf{false}
24:
25:
       else
26:
          v.paths[p.keyword].\mathbf{add}(p)
          if for all k \in K, it holds that v.paths[k] \neq \emptyset then
27:
             v.\textit{isKRoot} \leftarrow \textbf{true}
28:
             for k \in K do
29:
                for p' \in v.pahts[k] do
30:
                   \mathbf{unfreeze}(p', Q)
31:
                remove cyclic paths from v.paths[k]
32:
             produceAnswers(v.paths, p)
33:
34:
       if relax then
          for v' \in \mathbf{parents}(v) do
35:
             if v' is not on p or v' \to p is essential then
36:
                Q.\mathbf{insert}(v' \to p)
37:
```

Figure 6 The GTF algorithm

each parent v' of v, the path  $v' \to p$  is inserted into Q if either one of the following two holds (as tested in line 36). First, v' is not on p. Second,  $v' \to p$  is essential, according to the following definition. The path  $v' \to p$  is essential if v' appears on p and the section of  $v' \to p$  from its first node (which is v') to the next occurrence of v' has at least one node u,

```
Procedure:
                  freeze(p)
                                                                                    produceAnswers(P, p)
                                                                 Procedure:
1: if first(p).marks[p.keyword] = visited then
                                                                 Output:
                                                                                    answers rooted at first(p)
      first(p).frozen[p.keyword].add(p)
2:
                                                                 1: \mathcal{P}[p.keyword] \leftarrow \{p\}
      return true
3:
4: else
                                                                 2: iter \leftarrow new \ pathGroups(\mathcal{P})
                                                                 3: while iter.hasNext() do
      return false
Procedure:
                                                                       \bar{P} \leftarrow iter.\mathbf{next}()
                   \mathbf{unfreeze}(p, Q)
                                                                 4:
                                                                       a \leftarrow \text{combine all the paths in } \bar{P}
1: p' \leftarrow p
                                                                 5:
                                                                       /* next() ensures that the combin-
2: while p' \neq \perp \mathbf{do}
                                                                       ation of all the paths in P yields a
      \bar{v} \leftarrow \mathbf{first}(p')
3:
                                                                       tree (rather than a graph) */
      if \bar{v}.marks[p.keyword] \neq in-answer then
4:
         \bar{v}.marks[p.keyword] \leftarrow in\text{-}answer
                                                                 6:
                                                                       if the root of a has more than one
5:
                                                                       child then
         for p'' \in \bar{v}.frozen[p.keyword] do
6:
            Q.\mathbf{insert}(p'')
                                                                 7:
                                                                          output a
7:
      p' \leftarrow \mathbf{predecessor}(p')
8:
```

Figure 7 Helper procedures for the GTF algorithm

such that u.marks[k] = visited, where the keyword k is the last node of p. Appendix A gives an example that shows why essential paths (which are cyclic) have to be inserted into Q.

Note that due to line 24, no cyclic path p[v, k] is relaxed if v has already been discovered to be a K-root in a previous iteration. The reason is that none of the nodes along p[v, k] could have the mark *visited* for the keyword k (hence, no paths are frozen at those nodes).

Observe that before v is known to be a K-root, we add cyclic paths to the array v.paths. Only when discovering that v is a K-root, do we remove all cyclic paths from v.paths (in line 32) and stop adding them in subsequent iterations. This is lazy evaluation, because prior to knowing that answers with the K-root v should be produced, it is a waste of time to test whether paths from v are cyclic.

# 4 Correctness and Complexity of GTF

#### 4.1 Definitions and Observations

Before proving correctness of the GTF algorithm, we define some notation and terminology (in addition to those of Section 2) and state a few observations. Recall that the data graph is G = (V, E). Usually, a keyword is denoted by k, whereas r, u, v and z are any nodes of V.

We only consider directed paths of G that are defined as usual. If p is a path from v to k, then we write it as p[v, k] when we want to explicitly state its first and last nodes. We say that node u is reachable from v if there is a path from v to u.

A suffix of p[v, k] is a traversal of p[v, k] that starts at (some particular occurrence of) a node u and ends at the last node of p[v, k]. Hence, a suffix of p[v, k] is denoted by p[u, k]. A prefix of p[v, k] is a traversal of p[v, k] that starts at v and ends at (some particular occurrence of) a node u. Hence, a prefix of p[v, k] is denoted by p[v, u]. A suffix or prefix of p[v, k] is proper if it is different from p[v, k] itself.

Consider two paths  $p_1[v, z]$  and  $p_2[z, u]$ ; that is, the former ends in the node where the latter starts. Their *concatenation*, denoted by  $p_1[v, z] \circ p_2[z, u]$ , is obtained by joining them at node z.

As already mentioned in Section 2, a positive weight function w is defined on the nodes and edges of G. The weight of a path p[v, u], denoted by w(p[v, u]), is the sum of weights

over all the nodes and edges of p[v, u]. A minimal path from v to u has the minimum weight among all paths from v to u. Since the weight function is positive, there are no zero-weight cycles. Therefore, a minimal path is acyclic. Also observe that the weight of a proper suffix or prefix is strictly smaller than that of the whole path.<sup>2</sup>

Let K be a query (i.e., a set of at least two keywords). Recall from Section 2 the definitions of K-root, K-subtree and height of a subtree. The *best height* of a K-root r is the maximum weight among all the minimal paths from r to any keyword  $k \in K$ . Note that the height of any K-subtree rooted at r is at least the best height of r.

Consider a nonempty set of nodes S and a node v. If v is reachable from every node of S, then we say that node  $u \in S$  is closest to v if a minimal path from u to v has the minimum weight among all paths from any node of S to v.

Similarly, if every node of S is reachable from v, then we say that node  $u \in S$  is closest from v if a minimal path from v to u has the minimum weight among all paths from v to any node of S.

In the sequel, line numbers refer to the algorithm GTF of Figure 6, unless explicitly stated otherwise. We say that a node  $v \in V$  is discovered as a K-root if the test of line 27 is satisfied and v.isRoot is assigned **true** in line 28. Observe that the test of line 27 is **true** if and only if for all  $k \in K$ , it holds that v.marks[k] is either visited or in-answer. Also note that line 28 is executed at most once for each node v of G. Thus, there is at most one iteration of the main loop (i.e., line 10) that discovers v as K-root.

We say that a path p is *constructed* when it is inserted into Q for the first time, which must happen in line 37. A path is *exposed* when it is removed from Q in line 11. Observe that a path p[v,k] may be exposed more than once, due to freezing and unfreezing.

▶ **Proposition 1.** A path can be exposed at most twice.

**Proof.** When an iteration exposes a path p[v, k] for the first time, it does exactly one of the following. It freezes p[v, k] at node v, discard p[v, k] due to line 24, or extend (i.e., relax) p[v, k] in the loop of line 35 and inserts the results into Q in line 37. Note that some relaxations of p[v, k] are never inserted into Q, due to the test of line 36. Only if p[v, k] is frozen at v, can it be inserted a second time into Q, in line 7 of the procedure **unfreeze** (Figure 7) that also sets v.marks[k] to in-answer. But then p[v, k] cannot freeze again at v, because v.marks[k] does not change after becoming in-answer. Therefore, p[v, k] cannot be inserted into Q a third time.

In the next section, we sometimes refer to the mark of a node v of a path p. It should be clear from the context that we mean the mark of v for the keyword where p ends.

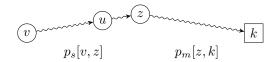
## 4.2 The Proof

We start with an auxiliary lemma that considers the concatenation of two paths, where the linking node is z, as shown in Figure 8 (note that a wavy arrow denotes a path, rather than a single edge). Such a concatenation is used in the proofs of subsequent lemmas.

▶ **Lemma 2.** Let k be a keyword of the query K, and let v and z be nodes of the data graph. Consider two paths  $p_s[v, z]$  and  $p_m[z, k]$ . Let  $\bar{p}[v, k]$  be their concatenation at node z, that is,

$$\bar{p}[v,k] = p_s[v,z] \circ p_m[z,k].$$

<sup>&</sup>lt;sup>2</sup> For the proof of correctness, it is enough for the weight function to be non-negative (rather than positive) provided that every cycle has a positive weight.



**Figure 8** The path  $\bar{p}[v,k]$ 

Suppose that the following hold at the beginning of iteration i of the main loop (line 10).

- 1. The path  $p_s[v,z]$  is minimal or (at least) acyclic.
- 2. The path  $p_m[z,k]$  has changed z.marks[k] from active to visited in an earlier iteration.
- 3. z.marks[k] = visited.
- **4.** For all nodes  $u \neq z$  on the path  $p_s[v,z]$ , the suffix  $\bar{p}[u,k]$  is not frozen at u.
- **5.** The path  $\bar{p}[v,k]$  has not yet been exposed.

Then, some suffix of  $\bar{p}[v,k]$  must be on Q at the beginning of iteration i.

**Proof.** Suppose, by way of contradiction, that no suffix of  $\bar{p}[v,k]$  is on Q at the beginning of iteration i. Since  $\bar{p}[v,k]$  has not yet been exposed, there are two possible cases regarding its state. We derive a contradiction by showing that none of them can happen.

Case 1: Some suffix of  $\bar{p}[v, k]$  is frozen. This cannot happen at any node of  $\bar{p}[z, k]$  (which is the same as  $p_m[z, k]$ ), because Condition 3 implies that  $p_m[z, k]$  has already changed z.marks[k] to visited. Condition 4 implies that it cannot happen at the other nodes of  $\bar{p}[v, k]$  (i.e., the nodes u of  $p_s[v, z]$  that are different from z).

Case 2: Some suffix of  $\bar{p}[v,k]$  has already been discarded (in an earlier iteration) either by the test of line 36 or due to line 24. This cannot happen to any suffix of  $\bar{p}[z,k]$  (which is the same as  $p_m[z,k]$ ), because  $p_m[z,k]$  has already changed z.marks[k] to visited. We now show that it cannot happen to any other suffix  $\bar{p}[u,k]$ , where u is a node of  $p_s[v,z]$  other than z. Note that  $\bar{p}[v,k]$  (and hence  $\bar{p}[u,k]$ ) is not necessarily acyclic. However, the lemma states that  $p_s[v,z]$  is acyclic. Therefore, if the suffix  $\bar{p}[u,k]$ , has a cycle that includes u, then it must also include z. But z.marks[k] is visited from the moment it was changed to that value until the beginning of iteration i (because a mark cannot be changed to visited more than once). Hence, the suffix  $\bar{p}[u,k]$  could not have been discarded by the test of line 36. It is also not possible that line 24 has already discarded  $\bar{p}[u,k]$  for the following reason. If line 24 is reached (in an iteration that removed  $\bar{p}[u,k]$  from Q), then for all nodes x on  $\bar{p}[u,k]$ , line 19 has already changed x.marks[k] to in-answer. Therefore, z.marks[k] cannot be visited at the beginning of iteration i.

It thus follows that some suffix of  $\bar{p}[v,k]$  is on Q at the beginning of iteration i.

▶ **Lemma 3.** For all nodes  $v \in V$  and keywords  $k \in K$ , the mark v.marks[k] can be changed from active to visited only by a minimal path from v to k.

**Proof.** Suppose that the lemma is not true for some keyword  $k \in K$ . Let v be a closest node to k among all those violating the lemma with respect to k. Node v is different from k, because the path  $\langle k \rangle$  marks k as visited. We will derive a contradiction by showing that a minimal path changes v.marks[k] from active to visited.

Let  $p_s[v,k]$  be a minimal path from v to k. Consider the iteration i of the main loop (line 10 in Figure 6) that changes v.marks[k] to visited (in line 16). Among all the nodes of  $p_s[v,k]$  in which suffixes of some minimal paths from v to k are frozen at the beginning of iteration i, let z be the first one when traversing  $p_s[v,k]$  from v to k (i.e., on the path  $p_s[v,z]$ , node z is the only one in which such a suffix is frozen). Node z exists for the following three reasons.

- The path  $p_s[v,k]$  has not been exposed prior to iteration i, because we assume that v.marks[k] is changed to *visited* in iteration i and that change can happen only once.
- The path  $p_s[v, k]$  is acyclic (because it is minimal), so a suffix of  $p_s[v, k]$  could not have been discarded either by the test of line 36 or due to line 24.
- The path  $p_s[v,k]$  (or any suffix thereof) cannot be on the queue at the beginning of iteration i, because v violates the lemma, which means that a non-minimal path from v to k must be removed from the queue at the beginning of that iteration.

The above three observations imply that a proper suffix of  $p_s[v,k]$  must be frozen at the beginning of iteration i and, hence, node z exists. Observe that z is different from v, because a path to k can be frozen only at a node  $\hat{v}$ , such that  $\hat{v}.marks[k] = visited$ , whereas we assume that v.marks[k] is active at the beginning of iteration i.

By the selection of v and  $p_s[v,k]$  (and the above fact that  $z \neq v$ ), node z does not violate the lemma, because  $p_s[z,k]$  is a proper suffix of  $p_s[v,k]$  and, hence, z is closer to k than v. Therefore, according to the lemma, there is a minimal path  $p_m[z,k]$  that changes z.marks[k] to visited. Consequently,

$$w(p_m[z,k]) \le w(p_s[z,k]). \tag{1}$$

Now, consider the path

$$\bar{p}[v,k] = p_s[v,z] \circ p_m[z,k]. \tag{2}$$

Since  $p_s[v,k]$  is a minimal path from v to k, Equations (1) and (2) imply that so is  $\bar{p}[v,k]$ . We now show that the conditions of Lemma 2 are satisfied at the beginning of iteration i. In particular, Condition 1 holds, because  $p_s[v,k]$  is acyclic (since it is minimal) and, hence, so is the path  $p_s[v,z]$ . Condition 2 is satisfied, because of how  $p_m[z,k]$  is defined. Condition 3 holds, because we chose z to be a node where a path to k is frozen. Condition 4 is satisfied, because of how z was chosen and the fact that  $\bar{p}[v,k]$  is minimal. Condition 5 is satisfied, because we have assumed that v.marks[k] is changed from active to visited during iteration i.

By Lemma 2, a suffix of  $\bar{p}[v,k]$  must be on the queue at the beginning of iteration i. This contradicts our assumption that a non-minimal path (which has a strictly higher weight than any suffix of  $\bar{p}[v,k]$ ) changes v.marks[k] from active to visited in iteration i.

▶ **Lemma 4.** For all nodes  $v \in V$  and keywords  $k \in K$ , such that k is reachable from v, if v.marks[k] is active at the beginning of an iteration of the main loop (line 10), then Q contains a suffix (which is not necessarily proper) of a minimal path from v to k.

**Proof.** The lemma is certainly true at the beginning of the first iteration, because the path  $\langle k \rangle$  is on Q. Suppose that the lemma does not hold at the beginning of iteration i. Thus, every minimal path p[v,k] has a proper suffix that is frozen at the beginning of iteration i. (Note that a suffix of a minimal path cannot be discarded either by the test of line 36 or due to line 24, because it is acyclic.) Let z be the closest node from v having such a frozen suffix. Hence, z.marks[k] is visited and  $z \neq v$  (because v.marks[k] is active). By Lemma 3, a minimal path  $p_m[z,k]$  has changed z.marks[k] to visited. Let  $p_s[v,z]$  be a minimal path from v to z. Consider the path

$$\bar{p}[v,k] = p_s[v,z] \circ p_m[z,k].$$

The weight of  $\bar{p}[v,k]$  is no more than that of a minimal path from v to k, because both  $p_s[v,z]$  and  $p_m[v,k]$  are minimal and the choice of z implies that it is on some minimal path from v to k. Hence,  $\bar{p}[v,k]$  is a minimal path from v to k.

We now show that the conditions of Lemma 2 are satisfied. Conditions 1–3 clearly hold. Condition 4 is satisfied because of how z is chosen and the fact that  $\bar{p}[v,k]$  is minimal. Condition 5 holds because v.marks[k] is active at the beginning of iteration i.

By Lemma 2, a suffix of  $\bar{p}[v,k]$  is on Q at the beginning of iteration i, contradicting our initial assumption.

▶ Lemma 5. Any constructed path can have at most 2n(n+1) nodes, where n = |V| (i.e., the number of nodes in the graph). Hence, the algorithm constructs at most  $(n+1)^{2n(n+1)}$  paths.

**Proof.** We say that  $v_m \to \cdots \to v_1$  is a repeated run in a path  $\bar{p}$  if some suffix (not necessarily proper) of  $\bar{p}$  has the form  $v_m \to \cdots \to v_1 \to p$ , where each  $v_i$  also appears in any two positions of p. In other words, for all i  $(1 \le i \le m)$ , the occurrence of  $v_i$  in  $v_m \to \cdots \to v_1$  is (at least) the third one in the suffix  $v_m \to \cdots \to v_1 \to p$ . (We say that it is the third, rather than the first, because paths are constructed backwards).

When a path p'[v', k'] reaches a node v' for the third time, the mark of v' for the keyword k' has already been changed to *in-answer* in a previous iteration. This follows from the following two observations. First, the first path to reach a node v' is also the one to change its mark to visited. Second, a path that reaches a node marked as visited can be unfrozen only when that mark is changed to *in-answer*.

Let  $v_m \to \cdots \to v_1$  be a repeated run in  $\bar{p}$  and suppose that m > n = |V|. Hence, there is a node  $v_i$  that appears twice in the repeated run; that is, there is a j < i, such that  $v_i = v_i$ . If the path  $v_i \to \cdots \to v_1 \to p$  is considered in the loop of line 35, then it would fail the test of line 36 (because, as explained earlier, all the nodes on the cycle  $v_i \to \cdots \to v_j$  are already marked as in-answer). We conclude that the algorithm does not construct paths that have a repeated run with more than n nodes.

It thus follows that two disjoint repeated runs of a constructed path  $\bar{p}$  must be separated by a node that appears (in a position between them) for the first or second time. A path can have at most 2n positions, such that in each one a node appears for the first or second time. Therefore, if a path  $\bar{p}$  is constructed by the algorithm, then it can have at most 2n(n+1)nodes. Using n distinct nodes, we can construct at most  $(n+1)^{2n(n+1)}$  paths with 2n(n+1)or fewer nodes.

▶ **Lemma 6.** *K-Roots have the following two properties.* 

- 1. All the K-roots are discovered before the algorithm terminates. Moreover, they are discovered in the increasing order of their best heights.
- 2. Suppose that r is a K-root with a best height b. If p[v,k] is a path (from any node v to any keyword k) that is exposed before the iteration that discovers r as a K-root, then w(p[v,k]) < b.

**Proof.** We first prove Part 1. Suppose that a keyword k is reachable from node v. As long as v.marks[k] is active at the beginning of the main loop (line 10), Lemma 4 implies that the queue Q contains (at least) one suffix of a minimal path from v to k. By Lemma 5, the algorithm constructs a finite number of paths. By Proposition 1, the same path can be inserted into the queue at most twice. Since the algorithm does not terminate while Q is not empty, v.marks[k] must be changed to visited after a finite time. It thus follows that each K-root is discovered after a finite time.

Next, we show that the K-roots are discovered in the increasing order of their best heights. Let  $r_1$  and  $r_2$  be two K-roots with best heights  $b_1$  and  $b_2$ , respectively, such that  $b_1 < b_2$ . Lemma 3 implies the following for  $r_i$  (i = 1, 2). For all keywords  $k \in K$ , a minimal path

from  $r_i$  to k changes  $r_i.marks[k]$  from active to visited; that is,  $r_i$  is discovered as a K-root by minimal paths. Suppose, by way of contradiction, that  $r_2$  is discovered first. Hence, a path with weight  $b_2$  is removed from Q while Lemma 4 implies that a suffix with a weight of at most  $b_1$  is still on Q. This contradiction completes the proof of Part 1.

Now, we prove Part 2. As shown in the proof of Part 1, a K-root is discovered by minimal paths. Let r be a K-root with best height b. Suppose, by way of contradiction, that a path p[v,k], such that w(p[v,k]) > b, is exposed before the iteration, say i, that discovers r as a K-root. By Lemma 4, at the beginning of iteration i, the queue Q contains a suffix with weight of at most b. Hence, p[v,k] cannot be removed from Q at the beginning of iteration i. This contradiction proves Part 2.

▶ Lemma 7. Suppose that node v is discovered as a K-root at iteration i. Let  $p_1[v', k']$  and  $p_2[v, k]$  be paths that are exposed in iterations  $j_1$  and  $j_2$ , respectively. If  $i < j_1 < j_2$ , then  $w(p_1[v', k']) \le w(p_2[v, k])$ . Note that k and k' are not necessarily the same and similarly for v and v'; moreover, v' has not necessarily been discovered as a K-root.

**Proof.** Suppose the lemma is false. In particular, consider an iteration  $j_1$  of the main loop (line 10) that violates the lemma. That is, the following hold in iteration  $j_1$ .

- Node v has already been discovered as a K-root in an earlier iteration (so, there are no frozen paths at v).
- A path  $p_1[v', k']$  is exposed in iteration  $j_1$ .
- A path  $p_2[v, k]$  having a strictly lower weight than  $p_1[v', k']$  (i.e.,  $w(p_2[v, k]) < w(p_1[v', k'])$ ) will be exposed after iteration  $j_1$ . Hence, a proper suffix of this path is frozen at some node z during iteration  $j_1$ .

For a given v and  $p_1[v', k']$ , there could be several paths  $p_2[v, k]$  that satisfy the third condition above. We choose one, such that its suffix is frozen at a node z that is closest from v. Since v has already been discovered as a K-root, z is different from v.

Clearly, z.marks[k] is changed to *visited* before iteration  $j_1$ . By Lemma 3, a minimal path  $p_m[z, k]$  does that. Let  $p_s[v, z]$  be a minimal path from v to z.

Consider the path

$$\bar{p}[v,k] = p_s[v,z] \circ p_m[z,k].$$

Since both  $p_s[v, z]$  and  $p_m[z, k]$  are minimal, the weight of their concatenation (i.e.,  $\bar{p}[v, k]$ ) is no more than that of  $p_2[v, k]$  (which is also a path that passes through node z). Hence,  $w(\bar{p}[v, k]) < w(p_1[v', k'])$ .

We now show that the conditions of Lemma 2 are satisfied at the beginning of iteration  $j_1$  (i.e.,  $j_1$  corresponds to i in Lemma 2). Conditions 1–2 clearly hold. Condition 3 is satisfied because a suffix of  $p_2[v,k]$  is frozen at z. Condition 4 holds, because of the choice of z and the fact  $w(\bar{p}[v,k]) < w(p_1[v',k'])$  that was shown earlier. Condition 5 holds, because otherwise  $\bar{p}[v,k]$  would be unfrozen and z.marks[k] would be in-answer rather than visited.

By Lemma 2, a suffix of  $\bar{p}[v,k]$  is on the queue at the beginning of iteration  $j_1$ . This contradicts the assumption that the path  $p_1[v',k']$  is removed from the queue at the beginning of iteration  $j_1$ , because  $\bar{p}[v,k]$  (and, hence, any of its suffixes) has a strictly lower weight.

▶ Lemma 8. For all nodes  $v \in V$ , such that v is a K-root, the following holds. If z is a node on a simple path from v to some  $k \in K$ , then  $z.marks[k] \neq v$ isited when the algorithm terminates.

**Proof.** The algorithm terminates when the test of line 10 shows that Q is empty. Suppose that the lemma is not true. Consider some specific K-root v and keyword k for which the lemma does not hold. Among all the nodes z that violate the lemma with respect to v and k, let z be a closest one from v. Observe that z cannot be v, because of the following two reasons. First, by Lemma 6, node v is discovered as a K-root before termination. Second, when a K-root is discovered (in lines 27–28), all its marks become in-answer in lines 29–31.

Suppose that  $p_m[z, k]$  is the path that changes z.marks[k] to visited. Let  $p_s[v, z]$  be a minimal path from v to z. Note that  $p_s[v, z]$  exists, because z is on a simple path from v to k. Consider the path

```
\bar{p}[v,k] = p_s[v,z] \circ p_m[z,k].
```

Suppose that the test of line 10 is **false** (and, hence, the algorithm terminates) on iteration i. We now show that the conditions of Lemma 2 are satisfied at the beginning of that iteration. Conditions 1–2 of Lemma 2 clearly hold. Conditions 3–4 are satisfied because of how z is chosen. Condition 5 holds, because otherwise z.marks[k] should have been changed to in-answer.

By Lemma 2, a suffix of  $\bar{p}[v,k]$  is on Q when iteration i begins, contradicting our assumption that Q is empty.

▶ **Theorem 9.** GTF is correct. In particular, it finds all and only answers to the query K by increasing height within  $2(n+1)^{2n(n+1)}$  iterations of the main loop (line 10), where n = |V|.

**Proof.** By Lemma 5, the algorithm constructs at most  $(n+1)^{2n(n+1)}$  paths. By Proposition 1, a path can be inserted into the queue Q at most twice. Thus, the algorithm terminates after at most  $2(n+1)^{2n(n+1)}$  iterations of the main loop.

By Part 1 of Lemma 6, all the K-roots are discovered. By Lemma 8, no suffix of a simple path from a K-root to a keyword can be frozen upon termination. Clearly, no such suffix can be on Q when the algorithms terminates. Hence, the algorithm constructs all the simple paths from each K-root to every keyword. It thus follows that the algorithm finds all the answers to K. Clearly, the algorithm generates only valid answers to K.

Next, we prove that the answers are produced in the order of increasing height. So, consider answers  $a_1$  and  $a_2$  that are produced in iterations  $j'_1$  and  $j_2$ , respectively. For the answer  $a_i$  (i = 1, 2), let  $r_i$  and  $h_i$  be its K-root and height, respectively. In addition, let  $b_i$  be the best height of  $r_i$  (i = 1, 2).

Suppose that  $j_1' < j_2$ . We have to prove that  $h_1 \le h_2$ . By way of contradiction, we assume that  $h_1 > h_2$ . By the definition of best height,  $h_2 \ge b_2$ . Hence,  $h_1 > b_2$ .

Let  $p_2[r_2, k]$  be the path of  $a_2$  that is exposed (i.e., removed from Q) in iterations  $j_2$ . Suppose that  $p_1[r_1, k']$  is a path of  $a_1$ , such that  $w(p_1[r_1, k']) = h_1$  and  $p_1[r_1, k']$  is exposed in the iteration  $j_1$  that is as close to iteration  $j'_1$  as possible (among all the paths of  $a_1$  from  $r_1$  to a keyword with a weight equal to  $h_1$ ). Clearly,  $j_1 \leq j'_1$  and hence  $j_1 < j_2$ .

We now show that  $w(p_1[r_1, k']) < h_1$ , in contradiction to  $w(p_1[r_1, k']) = h_1$ . Hence, the claim that  $h_1 \le h_2$  follows. Let i be the iteration that discovers  $r_2$  as a K-root. There are two cases to consider as follows.

Case 1:  $i < j_1$ . In this case,  $i < j_1 < j_2$ , since  $j_1 < j_2$ . By Lemma 7,  $w(p_1[r_1, k']) \le w(p_2[r_2, k])$ . (Note that we apply Lemma 7 after replacing v and v' with  $r_2$  and  $r_1$ , respectively.) Hence,  $w(p_1[r_1, k']) < h_1$ , because  $w(p_2[r_2, k]) \le h_2$  follows from the definition of height and we have assumed that  $h_1 > h_2$ .

Case 2:  $j_1 \leq i$ . By Part 2 of Lemma 6,  $w(p_1[r_1, k']) \leq b_2$ . Hence,  $w(p_1[r_1, k']) < h_1$ , because we have shown earlier that  $h_1 > b_2$ .

Thus, we have derived a contradiction and, hence, it follows that answers are produced by increasing height.

▶ Corollary 10. The running time of the algorithm GTF is  $O(kn(n+1)^{2kn(n+1)+1})$ , where n and k are the number of nodes in the graph and keywords in the query, respectively.

**Proof.** The most expensive operation is a call to **produceAnswers**(v.paths, p). By Lemma 5, there are at most  $(n+1)^{2n(n+1)}$  paths. A call to the procedure **produceAnswers**(v.paths, p) considers all combinations of k-1 paths plus p. For each combination, all its k paths are traversed in linear time. Thus, the total cost of one call to **produceAnswers**(v.paths, p) is  $O(kn(n+1)(n+1)^{(k-1)2n(n+1)})$ . By Theorem 9, there are at most  $2(n+1)^{2n(n+1)}$  iterations. Hence, the running time is  $O(kn(n+1)^{2kn(n+1)+1})$ .

# 5 Summary of the Experiments

In this section, we summarize our experiments. The full description of the methodology and results is given in Appendix B. We performed extensive experiments to measure the efficiency of GTF. The experiments were done on the Mondial<sup>3</sup> and DBLP<sup>4</sup> datasets.

To test the effect of freezing, we ran the naive approach (described in Section 3.1) and GTF on both datasets. We measured the running times of both algorithms for generating the top-k answers (k = 100, 300, 1000). We discovered that the freezing technique gives an improvement of up to about one order of magnitude. It has a greater effect on Mondial than on DBLP, because the former is highly cyclic and, therefore, has more paths (on average) between a pair of nodes. Freezing has a greater effect on long queries than short ones. This is good, because the bigger the query, the longer it takes to produce its answers. This phenomenon is due to the fact that the average height of answers increases with the number of keywords. Hence, the naive approach has to construct longer (and probably more) paths that do not contribute to answers, whereas GTF avoids most of that work.

In addition, we compared the running times of GTF with those of BANKS [1, 7], BLINKS [6], SPARK [9] and ParLMT [4]. The last one is a parallel implementation of [3]; we used its variant ES (early freezing with single popping) with 8 threads. BANKS has two versions, namely, MI-BkS [1] and BiS [7]. The latter is faster than the former by up to one order of magnitude and we used it for the running-time comparison.

GTF is almost always the best, except in two particular cases. First, when generating 1,000 answers over Mondial, SPARK is better than GTF by a tiny margin on queries with 9 keywords, but is slower by a factor of two when averaging over all queries. On DBLP, however, SPARK is slower than GTF by up to two orders of magnitude. Second, when generating 100 answers over DBLP, BiS is slightly better than GTF on queries with 9 keywords, but is 3.5 times slower when averaging over all queries. On Mondial, however, BiS is slower than GTF by up to one order of magnitude. All in all, BiS is the second best algorithm in most of the cases. The other systems are slower than GTF by one to two orders of magnitude.

Not only is our system faster, it is also increasingly more efficient as either the number of generated answers or the size of the data graph grows. This may seem counterintuitive, because our algorithm is capable of generating all paths (between a node and a keyword) rather than just the minimal one(s). However, our algorithm generates non-minimal paths only when they can potentially contribute to an answer, so it does not waste time on doing

 $<sup>^3\,</sup>$  http://www.dbis.informatik.uni-goettingen.de/Mondial/

<sup>4</sup> http://dblp.uni-trier.de/xml/

useless work. Moreover, if only minimal paths are constructed, then longer ones may be needed in order to produce the same number of answers, thereby causing more work compared with an algorithm that is capable of generating all paths.

GTF does not miss answers (i.e., it is capable of generating all of them). Among the other systems we tested, ParLMT [4] has this property and is theoretically superior to GTF, because it enumerates answers with polynomial delay (in a 2-approximate order of increasing height), whereas the delay of GTF could be exponential. In our experiments, however, ParLMT was slower by two orders of magnitude, even though it is a parallel algorithm (that employed eight cores in our tests). Moreover, on a large dataset, ParLMT ran out of memory when the query had seven keywords. The big practical advantage of GTF over ParLMT is explained as follows. The former constructs paths incrementally whereas the latter (which is based on the Lawler-Murty procedure [8, 10]) has to solve a new optimization problem for each produced answer, which is costly in terms of both time and space.

A critical question is how important it is to have an algorithm that is capable of producing all the answers. We compared our algorithm with BANKS. Its two versions only generate answers consisting of minimal paths and, moreover, those produced by BiS have distinct roots. BiS (which is overall the second most efficient system in our experiments) misses between 81% (on DBLP) to 95% (on Mondial) of the answers among the top-100 generated by GTF. MI-BkS misses much fewer answers, that is, between 1.8% (on DBLP) and 32% (on Mondial), but it is slower than BiS by up to one order of magnitude. For both versions the percentage of misses increases as the number of generated answers grows. This is a valid and significant comparison, because our algorithm generates answers in the same order as BiS and MI-BkS, namely, by increasing height.

#### 6 Conclusions

We presented the GTF algorithm for enumerating, by increasing height, answers to keyword search over data graphs. Our main contribution is the freezing technique for avoiding the construction of (most if not all) non-minimal paths until it is determined that they can reach K-roots (i.e., potentially be parts of answers). Freezing is an intuitive idea, but its incorporation in the GTF algorithm involves subtle details and requires an intricate proof of correctness. In particular, cyclic paths must be constructed (see Appendix A), although they are not part of any answer. For efficiency's sake, however, it is essential to limit the creation of cyclic paths as much as possible, which is accomplished by lines 24 and 36 of Figure 6.

Freezing is not merely of theoretical importance. Our extensive experiments (described in Section 5 and Appendix B) show that freezing increases efficiency by up to about one order of magnitude compared with the naive approach (of Section 3.1) that does not use it.

The experiments of Section 5 and Appendix B also show that in comparison to other systems, GTF is almost always the best, sometimes by several orders of magnitude. Moreover, our algorithm is more scalable than other systems. The efficiency of GTF is a significant achievement especially in light of the fact that it is complete (i.e., does not miss answers). Our experiments show that some of the other systems sacrifice completeness for the sake of efficiency. Practically, it means that they generate longer paths resulting in answers that are likely to be less relevant than the missed ones.

The superiority of GTF over ParLMT is an indication that polynomial delay might not be a good yard stick for measuring the practical efficiency of an enumeration algorithm. An important topic for future work is to develop theoretical tools that are more appropriate for predicting the practical efficiency of those algorithms.

#### References

- 1 Gaurav Bhalotia, Arvind Hulgeri, Charuta Nakhe, Soumen Chakrabarti, and S. Sudarshan. Keyword searching and browsing in databases using BANKS. In *ICDE*, 2002.
- 2 Joel Coffman and Alfred C. Weaver. An empirical performance evaluation of relational keyword search techniques. *IEEE Trans. Knowl. Data Eng.*, 26(1):30–42, 2014.
- 3 Konstantin Golenberg, Benny Kimelfeld, and Yehoshua Sagiv. Keyword proximity search in complex data graphs. In *SIGMOD*, 2008.
- 4 Konstantin Golenberg, Benny Kimelfeld, and Yehoshua Sagiv. Optimizing and parallelizing ranked enumeration. *PVLDB*, 2011.
- 5 Konstantin Golenberg and Yehoshua Sagiv. A practically efficient algorithm for generating answers to keyword search over data graphs. In *ICDT*, 2016.
- 6 Hao He, Haixun Wang, Jun Yang, and Philip S. Yu. BLINKS: ranked keyword searches on graphs. In SIGMOD, 2007.
- 7 Varun Kacholia, Shashank Pandit, Soumen Chakrabarti, S. Sudarshan, Rushi Desai, and Hrishikesh Karambelkar. Bidirectional expansion for keyword search on graph databases. In VLDB, 2005.
- 8 E. L. Lawler. A procedure for computing the k best solutions to discrete optimization problems and its application to the shortest path problem. *Management Science*, 1972.
- **9** Yi Luo, Wei Wang, Xuemin Lin, Xiaofang Zhou, Jianmin Wang, and Keqiu Li. SPARK2: Top-k keyword query in relational databases. *IEEE Trans. Knowl. Data Eng.*, 2011.
- 10 K. G. Murty. An algorithm for ranking all the assignments in order of increasing cost. Operations Research, 1968.
- 11 Thanh Tran, Haofen Wang, Sebastian Rudolph, and Philipp Cimiano. Top-k exploration of query candidates for efficient keyword search on graph-shaped (RDF) data. In *ICDE*, 2009.

## A The Need for Essential Paths

In this section, we give an example showing that essential cyclic paths must be constructed by the GTF algorithm, in order not to miss some answers.

Suppose that we modify the test of line 36 of Figure 6 to be "v' is not on p" (i.e., we omit the second part, namely, " $v' \to p$  is essential"). Note that the new test means that only acyclic paths are inserted into Q.

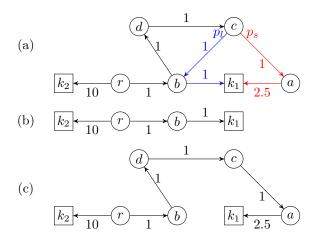


Figure 9 (a) The graph snippet (b) The first answer (c) The second answer

Consider the data graph of Figure 9(a). The weights of the nodes are 1 and the weight of each edge appears next to it. Suppose that the query is  $\{k_1, k_2\}$ . We now show that the modified GTF algorithm would miss the answer presented in Figure 9(c), where the root is r.

The initialization step of the algorithm inserts into Q the paths  $k_1$  and  $k_2$ , each consisting of a single keyword. Next, we describe the iterations of the main loop. For each one, we specify the path that is removed from Q and the paths that are inserted into Q. We do not mention explicitly how the marks are changed, unless it eventually causes freezing.

- 1. The path  $k_1$  is removed from Q, and the paths  $a \to k_1$  and  $b \to k_1$  are inserted into Q.
- **2.** The path  $k_2$  is removed from Q and the path  $r \to k_2$  is inserted into Q.
- **3.** The path  $b \to k_1$  is removed (since its weight is the lowest on Q), and  $r \to b \to k_1$  and  $p_l = c \to b \to k_1$  are inserted (the latter is shown in blue in Figure 9(a)).
- **4.** The path  $a \to k_1$  is removed from Q and the path  $p_s = c \to a \to k_1$  (shown in red) is inserted into Q.
- **5.** The path  $p_l$  is removed from Q and  $c.marks[k_1]$  is changed to *visited*; then the path  $d \to p_l$  is inserted to Q.
- **6.** The path  $r \to b \to k_1$  is removed from Q and nothing is inserted into Q.
- **7.** The  $p_s$  is removed from Q and freezes at node c.
- **8.** The path  $d \to p_l$  is removed from Q. It can only be extended further to node b, but that would create a cycle, so nothing is inserted into Q.

Eventually, node r is discovered to be a K-root. However,  $c.marks[k_1]$  will never be changed from visited to in-answer for the following reason. The minimal path that first visited c (namely,  $p_l$ ) must make a cycle to reach r. Therefore, the path  $p_s$  remains frozen at node c and the answer of Figure 9(c) will not be produced.

**Table 1** The sizes of the data graphs

Dataset Name	nodes	edges	average degree
Mondial	21K	86K	4.04
Partial DBLP	649K	1.6M	2.48
Full DBLP	7.5M	21M	2.77

# B Experiments

In this appendix, we discuss the methodology and results of the experiments. First, we start with a description of the datasets and the queries. Then, we discuss the setup of the experiments. Finally, we present the results. This appendix expands the summary given in Section 5.

## **B.1** Datasets and Queries

Most of the systems we tested are capable of parsing a relational database to produce a data graph. Therefore, we selected this approach. The experiments were done on Mondial<sup>5</sup> and DBLP<sup>6</sup> that are commonly used for testing systems for keyword-search over data graphs. Mondial is a highly connected graph. We specified 65 foreign keys in Mondial, because the downloaded version lacks such definitions.

DBLP has only an XML version that is available for download. In addition, that version is just a bibliographical list. In order to make it more meaningful, we modified it as follows. We replaced the citation and cross-reference elements with IDREFS. Also, we created a unique element for each *author*, *editor* and *publisher*, and replaced each of their original occurrences with an IDREF. After doing that, we transformed the XML dataset into a relational database. To test scalability, we also created a subset of DBLP. The two versions of DBLP are called *Full DBLP* and *Partial DBLP*.

Table 1 gives the sizes of the data graphs. The numbers of nodes and edges exclude the keyword nodes and their incident edges. The average degree of the Mondial data graph is the highest, due to its high connectivity.

We manually created queries for Mondial and DBLP. The query size varies from 2 to 10 keywords, and there are four queries of each size.

In principle, answers should be ranked according to their weight. However, answers cannot be generated efficiently by increasing weight. Therefore, a more tractable order (e.g., by increasing height) is used for generating answers, followed by sorting according to the desired ranking. We employed the weight function described in [4], because based on our experience it is effective in practice. The other tested systems have their own weight functions.

We have given the reference to the weight function so that the presentation of our work is complete. However, this paper is about efficiency of search algorithms, rather than their effectiveness. Therefore, measuring recall and precision is beyond the scope of this paper.

## **B.2** The Setup of the Experiments

We ran the tests on a server with two quad-core, 2.67GHz Xeon X5550 processors and 48GB of RAM. We used Linux Debian (kernel 3.2.0-4-amd64), Java 1.7.0\_60, PostgreSQL 9.1.13

 $<sup>^{5}</sup>$  http://www.dbis.informatik.uni-goettingen.de/Mondial/

<sup>6</sup> http://dblp.uni-trier.de/xml/

and MySQL 5.5.35. The Java heap was allocated 10GB of RAM. Systems that use a DBMS got additional 5GB of RAM for the buffer (of the DBMS).

The tests were executed on BANKS [1,7], BLINKS [6], SPARK [9], GTF (our algorithm) and ParLMT [4]. The latter is a parallel implementation of [3]; we used its variant ES (early freezing with single popping) with 8 threads. BANKS has two versions, namely, MI-BkS [1] and BiS [7]. The latter is faster than the former by one order of magnitude and we used it for the running-time comparison. We selected these systems because their code is available.

Testing the efficiency of the systems is a bit like comparing apples and oranges. They use different weight functions and produce answers in dissimilar orders. Moreover, not all of them are capable of generating all the answers. We have striven to make the tests as equitable as possible. The exact configuration we used for each system, as well as some other details, are given in Appendix C.

We measured the running times as a function of the query size. The graphs show the average over the four queries of each size. The time axis is logarithmic, because there are order-of-magnitude differences between the fastest and slowest systems.

# **B.3** The Effect of Freezing

To test the effect of freezing, we ran the naive approach (described in Section 3.1) and GTF on all the datasets. Usually, a query has thousands of answers, because of multiple paths between pairs of nodes. We executed the algorithms until the first 100, 300 and 1,000 answers were produced. Then, we measured the speedup of GTF over the naive approach. Typical results are shown in Figure 10. Note that smaller queries are not necessarily subsets of larger ones. Hence, long queries may be computed faster than short ones. Generally, the computation time depends on the length of the query and the percentage of nodes in which the keywords appear.

The freezing technique gives an improvement of up to about one order of magnitude. It has a greater effect on Mondial than on DBLP, because the former is highly cyclic and, therefore, there are more paths (on average) between a pair of nodes. The naive approach produces all those paths, whereas GTF freezes the construction of most of them until they are needed.

On all datasets, freezing has a greater effect on long queries than short ones. This is good, because the bigger the query, the longer it takes to produce its answers. This phenomenon is due to the fact that the average height of answers increases with

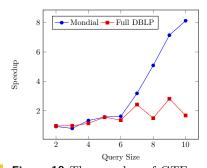


Figure 10 The speedup of GTF over the naive approach (for 100 answers)

the number of keywords. Hence, the naive approach has to construct longer (and probably more) paths that do not contribute to answers, whereas GTF avoids most of that work. In a few cases, GTF is slightly slower than the naive approach, due to its overhead. However, this happens for short queries that are computed very fast anyhow; so, this is not a problem.

#### **B.4** Comparison with Other Systems

In this section, we compare the running times of the systems we tested. We ran each system to produce 100, 300 and 1,000 answers for all the queries and datasets. Typical results are shown in Figs 11–15.

GTF is almost always the best, sometimes by several orders of magnitude, except for a few cases in which it is second by a tiny margin.

When running SPARK, many answers contained only some of the keywords, even though we set it up for the AND semantics (to be the same as the other systems).

On Mondial, SPARK is generally the second best. Interestingly, its running time increases only slightly as the number of answers grows. In particular, Figure 13 shows that for 1,000 answers, SPARK is the second best by a wide margin, compared with BANKS which is third. The reason for that is the way SPARK works. It produces expressions (called *candidate networks*) that are evaluated over a database. Many of those expression are *empty*, that is, produce no answer at all. Mondial is a small dataset, so the time to compute a non-empty expression is not much longer than computing an empty one. Hence, the running time hardly depends on the number of generated answers.

However, on the partial and full versions of DBLP (which are large datasets), SPARK is much worse than BANKS, even when producing only 100 answers (Figures 14 and 15). We conclude that by and large BANKS is the second best.

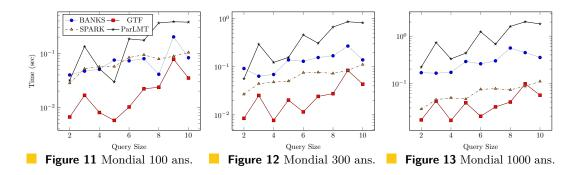
In Figures 11–13, the advantage of GTF over BANKS grows as more answers are produced. Figures 14 and 15 show that the advantage of GTF increases as the dataset becomes larger. We conclude that GTF is more scalable than other systems when either the size of the dataset or the number of produced answers is increased.

The running time of ParLMT grows linearly with the number of answers, causing the gap with the other systems to get larger (as more answers are produced). This is because ParLMT solves a new optimization problem from scratch for each answer. In comparison, BANKS and GTF construct paths incrementally, rather than starting all over again at the keyword nodes for each answer.

ParLMT got an out-of-memory exception when computing long queries on Full DBLP (hence, Figure 15 shows the running time of ParLMT only for queries with at most six keywords). This means that ParLMT is memory inefficient compared with the other systems.

BLINKS is the slowest system. On Mondial, the average running time to produce 100 answers is 46 seconds. Since this is much worse than the other systems, Figures 11–13 do not include the graph for BLINKS. On Partial DBLP, BLINKS is still the slowest (see Figure 14). On Full DBLP, BLINKS got an out-of-memory exception during the construction of the indexes. This is not surprising, because they store their indexes solely in main memory.

Table 2 gives the averages of the coefficients of variation (CV) for assessing the confidence in the experimental results. These averages are for each system, dataset and number of generated answers. Each average is over all query sizes. Missing entries indicate out-of-memory exceptions. Since the entries of Table 2 are less than 1, it means that the experimental results have a low variance. It is not surprising that sometimes the CV of GTF and ParLaw are the largest, because these are the only two systems that can generate all the answers.



**Table 2** Average CV for 100, 300 and 1000 answers

System	Mondial	Partial DBLP	Full DBLP
GTF	0.54, 0.65, 0.57	0.57,  0.57,  0.47	0.61,0.58,0.57
BANKS	0.49, 0.38, 0.40	0.51, 0.43, 0.35	0.67,  0.62,  0.52
ParLaw	0.60, 0.71, 0.73	0.66,  0.65,  0.67	0.59,  0.59
SPARK	0.23, 0.24, 0.22	0.37, 0.36, 0.38	0.62, 0.63, 0.75
BLINKS	0.74, 0.73, 0.75	0.38, 0.38, 0.38	

Interestingly, on the largest dataset, GTF has the best CV, which is another testament to its scalability. SPARK has the best CV on small datasets, because (as mentioned earlier) its running times are hardly affected by either the query size or the selectivity of the keywords.

# **B.5** The Importance of Producing all Answers

The efficiency of GTF is a significant achievement especially in light of the fact that it does not miss answers (i.e., it is capable of generating all of them). BANKS, the second most efficient system overall, cannot produce all the answers. In this section, we experimentally show the importance of not missing answers.

BANKS has two variants: Bidirectional Search (BiS) [7] and Multiple Iterator Backward Search (MI-BkS) [1]. Figures 11–15 show the running times of the former, because it is the faster of the two. MI-BkS is at least an order of magnitude slower than BiS. For example, it takes MI-BkS an average (over all query sizes) of 2.7 seconds to produce 100 answers on Mondial. However, as noted in [7], BiS misses more answers than MI-BkS, because it produces just a single answer for each root. MI-BkS is capable of producing several answers for the same root, but all of them must have a shortest path from the root to each keyword (hence, for example, it would miss the answer  $A_3$  of Figure 3). To test how many answers are missed by BANKS, we ran GTF on all the queries and measured the following in the generated results. First, the percentage of answers that are rooted at the same node as some previously created answer. Second, the percentage of answers that contain at least one non-shortest path from the root to some node that contains a keyword of the query. The former and the latter percentages show how many answers are missed by BiS and MI-BkS,

 $<sup>^{7}</sup>$  We did that after removing the keyword nodes so that answers have the same structure as in BANKS.

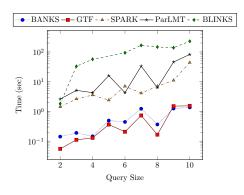


Figure 14 Partial DBLP 100 answers

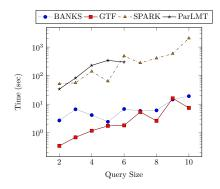


Figure 15 Full DBLP 100 answers

Algorithm	Dataset	100 ans.	300 ans.	1000 ans.
	Mondial	95	97	98
$\operatorname{BiS}$	Partial DBLP	85	88	90
	Full DBLP	81	86	90
MI-BkS	Mondial	32	43	58
	Partial DBLP	10	12	16
	Full DBLP	1.8	6.1	5.8

**Table 3** Percentage of answers missed by BiS (i.e., have same root as some previous answer) and MI-BkS (i.e., contain non-shortest paths)

respectively, compared with GTF. The results are given in Table 3. For example, it shows that on Mondial, among the first 100 answers of GTF, there are only 5 different roots. So, BiS would miss 95 of those answers. Similarly, BiS is capable of generating merely 20 answers among the first 1,000 produced by GTF. Also the Table 3 shows that MI-BkS is more effective, but still misses answers. On Mondial, it misses 32 and 580 answers among the first 100 and 1,000, respectively, generated by GTF.

Generally, the percentage of missed answers increases with the number of generated answers and also depends heavily on the dataset. It is higher for Mondial than for DBLP, because the former is highly connected compared with the latter. Therefore, more answers rooted at the same node or containing a non-shortest path from the root to a keyword could be created for Mondial. Both GTF and BANKS enumerate answers by increasing height. Since BANKS misses so many answers, it must generate other answers having a greater height, which are likely to be less relevant.

# C Configuration of the Systems and Methodology

To facilitate repeatability of our experimental results, we describe how we configured each of the tested systems.

For BANKS, we tested both of their variants, but the figures show the running times of the more efficient one, namely, bidirectional search. We disabled the search of keywords in the metadata, because it is not available in some of the other systems. The size of the heap was set to 20, which means that BANKS generated 120 answers in order to output 100. For the sake of a fair comparison, GTF was also set to generate 20 more answers than it was required to output. In addition, BANKS produced the answers without duplicates, with respect to undirected semantics. Therefore, we also executed GTF until it produced 120, 320 or 1,020 answers without duplicates.<sup>8</sup> For clarity's sake, Section B omits these details and describes all the algorithms as generating 100, 300 and 1,000 answers. In BANKS, as well as in GTF, redundant answers (i.e., those having a root with a single child) were discarded, that is, they were not included among the generated answers. The other systems produced 100, 300 or 1,000 according to their default settings.

For SPARK, we used the block-pipeline algorithm, because it was their best on our datasets. The size of candidate networks (CN) was bounded by 5. The *completeness factor* was set to 2, because the authors reported that this value enforces the AND semantics for almost all queries.

<sup>&</sup>lt;sup>8</sup> Duplicate elimination in GTF is done by first removing the keyword nodes so that the structure of the answers is the same as in BANKS.

## 24 An Algorithm for Keyword Search over Data Graphs

In BLINKS, we used a random partitioner. The minimum size of a partition was set to 5, because a bigger size caused an out-of-memory error. BLINKS stores its indexes in the main memory, therefore, when running BILNKS, we reserved 20GB (instead of 10GB) for the Java heap.

BANKS and SPARK use PostgreSQL and MySQL, respectively. In those two DBMS, the default buffer size is tiny. Hence, we increased it to 5GB (i.e., the parameters shared\_buffers of PostgreSQL and key\_buffer of MySQL were set to 5GB).

For each dataset, we first executed a long query to warm the system and only then did we run the experiments on that dataset. To allow systems that use a DBMS to take full advantage of the buffer size, we made two consecutive runs on each dataset (i.e., executing once the whole sequence of queries on the dataset followed immediately by a second run). This was done for *all* the systems. The reported times are those of the second run.

The running times do not include the parsing stage or translating answers into a user-readable format. For BLINKS, the time needed to construct the indexes is ignored.