Single-Mode Displacement Sensor

Barbara M. Terhal and Kasper Duivenvoorden

JARA Institute for Quantum Information, RWTH Aachen University, 52056 Aachen, Germany

(Dated: March 24, 2022)

We show that one can determine both parameters of a displacement acting on an oscillator with an accuracy which scales inversely with the square root of the number of photons in the oscillator. Our results are obtained by using a grid state as a sensor state for detecting small changes in position and momentum (displacements). Grid states were first proposed in [1] for encoding a qubit into an oscillator: an efficient preparation protocol of such states, using a coupling to a qubit, was developed in [2]. We compare the performance of the grid state with the quantum compass or cat code state and place our results in the context of the two-parameter quantum Cramér-Rao lower bound on the variances of the displacement parameters. We show that the accessible information about the displacement for a grid state increases with the number of photons in the state when we measure and prepare the state using the phase estimation protocol in [2]. This is in contrast with the accessible information in the quantum compass state which we show is always upper bounded by a constant, independent of the number of photons.

It is a fact of quantum mechanics that one cannot simultaneously measure the position q and momentum p of a quantum state as the position and momentum operator do not commute $[\hat{q}, \hat{p}] = i\hbar$. This however does not imply that every function of these operators cannot be measured simultaneously as some functions of these operators may commute. We assume a harmonic oscillator with annihilation operator $a = \sqrt{\frac{m\omega}{2\hbar}}(\hat{q} + \frac{i\hat{p}}{m\omega})$ with mass m, angular frequency ω and Hamiltonian $H = \hbar\omega(a^{\dagger}a + \frac{1}{2})$. This harmonic oscillator could physically represent an optical or microwave cavity mode, an LC oscillator or a nanomechanical oscillator for example.

One can define two commuting operators S_p = $e^{i\hat{p}\sqrt{2\pi/(m\omega\hbar)}}$ and $S_q = e^{i\hat{q}\sqrt{2\pi m\omega/\hbar}}$. S_p acts as a shift in position, i.e. $S_p |q\rangle = |q - \sqrt{\frac{2\pi\hbar}{m\omega}}\rangle$ while S_q acts as a shift in momentum, $S_q |p\rangle = |p + \sqrt{2\pi\hbar m\omega}\rangle$ where $|q\rangle$ and $|p\rangle$ are position and momentum eigenstates. One can verify the commutation of these operators by using the identity $e^A e^B = e^B e^A e^{[A,B]}$ for A, B linear combinations of \hat{p} and \hat{q} . The fact that there exist states which are simultaneous eigenstates of S_p and S_q opens the way for simultaneously detecting changes in position and momentum due to a force. In other words, such states could be of interest as displacement sensors and displacement sensing can be useful for detecting and measuring a weak time-dependent classical force on the oscillator [3]. Assume that one has prepared a sensor state in the harmonic oscillator at some initial time t = 0. For an interval in time from t = 0 to τ a weak timedependent classical force acts so that during this interval the Hamiltonian equals $H(t) = \hbar \omega (a^{\dagger}a + \frac{1}{2}) - \hat{q}F(t)$. The unitary evolution on the oscillator equals (up to a phase) $U(\tau) = \exp(-i\omega a^{\dagger}a\tau) \exp(\beta a^{\dagger} - \beta^{*}a)$ with $\beta = \frac{-i}{\sqrt{2m\omega\hbar}} \int_{0}^{\tau} dt' F(t') e^{i\omega t'}$, thus picking up an additional displacement $D(\beta) \equiv \exp(\beta a^{\dagger} - \beta^* a)$. Determining the amplitude and phase of the displacement parameter β will roughly provide information about the amplitude

and phase of the force at frequency ω . If the harmonic oscillator represents, say, a superconducting LC oscillator, then a capacitive coupling to a time-dependent small classical gate voltage can similarly induce small displacements that one may wish to measure.

We will first discuss an idealized version of our setup to introduce the main idea. From here onwards we redefine \hat{p} and \hat{q} as the dimensionless operators $\frac{\hat{p}}{\sqrt{m\omega\hbar}}$ and $\hat{q}\sqrt{m\omega/\hbar}$ so that $\hat{p} = \frac{i}{\sqrt{2}}(a^{\dagger}-a)$ and $\hat{q} = \frac{1}{\sqrt{2}}(a+a^{\dagger})$ with canonical commutation relation $[\hat{q}, \hat{p}] = i$. Hence we use $S_p = e^{i\hat{p}\sqrt{2\pi}}$ and $S_q = e^{i\hat{q}\sqrt{2\pi}}$. A simultaneous eigenstate of S_p and S_q with eigenvalue +1 for both operators is a state for which p only takes values $k\sqrt{2\pi}$ with $k \in \mathbb{Z}$ and $q = l\sqrt{2\pi}$ with $l \in \mathbb{Z}$. As a wavefunction in p, the state will be a uniform superposition of delta functions at $p = k\sqrt{2\pi}$, and similarly in q-space.

Now imagine that this perfect grid state undergoes a small displacement $\exp(-iu\hat{p} + iv\hat{q})$ [4] (equal to $\exp(-iu\hat{p})\exp(iv\hat{q})$ modulo an overall phase) with unknown parameters u, v in a small interval. The goal is to estimate the value of the parameters u and v. In order to determine u and v, one measures the eigenvalues of S_p and S_q . The shifted perfect grid state $|\psi_{u,v}^{\mathrm{grid}}\rangle$ is an eigenstate of S_p and S_q with eigenvalues $S_p |\psi_{u,v}^{\text{grid}}\rangle = e^{i\sqrt{2\pi}v} |\psi_{u,v}^{\text{grid}}\rangle \text{ and } S_q |\psi_{u,v}^{\text{grid}}\rangle = e^{i\sqrt{2\pi}u} |\psi_{u,v}^{\text{grid}}\rangle.$ We note that only when u and v lie in the interval $\left[-\sqrt{\pi/2}, \sqrt{\pi/2}\right)$ do the eigenvalues of S_p and S_q uniquely determine the parameters u, v. By measuring S_p and S_q we do not measure the value of position and momentum, instead we measure the position and momentum modulo $\sqrt{2\pi}$, and thus the accuracy with which one determines u and v is not immediately limited by Heisenberg uncertainty or principles of 'measurement back-action' [3]. The price we pay for this enhanced accuracy is that, firstly, it is only possible to determine sufficiently small displacements. Secondly, the (perfect) grid state is a highly nonclassical state which may be hard to realize experimentally. The idea behind the grid state is the idea of quantum error detection: grid states were originally proposed by Gottesman, Kitaev and Preskill in [1] to represent a qubit in a bosonic mode so that displacement errors can be detected and corrected.

A most natural sensor state that one can consider for displacement sensing is a coherent state $|\alpha\rangle$. For such a coherent sensor state it is clear that the shot noise in both quadratures, i.e. the variances $\operatorname{Var}(\hat{p}) = \frac{1}{2}$ and $\operatorname{Var}(\hat{q}) = \frac{1}{2}$, limits the accuracy with which one can determine the parameters in a displacement $D(\beta)$ mapping $|\alpha\rangle$ onto $|\alpha + \beta\rangle$. Using squeezed states would improve sensitivity for one of the shift parameters while at the same time losing accuracy in estimating the other parameter.

A most effective way of determining an unknown displacement is to let such a displacement act on only one mode of a two-mode squeezed state as in the superdense coding protocol introduced by Kimble and Braunstein [5]. The infinitely-squeezed two-mode squeezed state – the paradigmatic EPR state- is a simultaneous eigenstate of both the difference of the positions of the oscillators $\hat{q}_1 - \hat{q}_2$ and the sum of the momenta $\hat{p}_1 + \hat{p}_2$, this being possible because these operators commute. A displacement acting on one of the modes maps the infinitelysqueezed state onto a set of orthogonal states. For finite amounts of squeezing one can describe the performance of such a sensing protocol by the mutual information obtained between the input displacement 'signal' β , described by some prior probability distribution, and the estimated output signal $\hat{\beta}$. In the superdense coding protocol this information is obtained through homodyne measurements on the two modes and the information that is gained has been shown to scale as $\Theta(\log \overline{n})$ with \overline{n} the average number of photons [5]. Unlike the idea of the single-mode displacement sensor based on the grid state, this two-mode displacement sensor is also effective when the displacements are large, i.e. there is no restriction that $|\beta|$ takes values in a small interval.

Another simple method of measuring a displacement is to have two bosonic probe modes which *both undergo the same displacement* $D(\beta)$. One probe mode will be prepared in a squeezed position state, the other probe mode in a squeezed momentum state, so that both shifts can be determined with high accuracy bounded by the amount of squeezing available.

The goal of this paper is to show that for small displacements the use of two modes of which either only one or both undergo the unknown displacement is unnecessary: using a single-mode grid state sensor one can get displacement information which also gets better with the number of photons in the state.

Another state that has been suggested as a good displacement sensor state is the single-mode quantum compass state [6], also known as a particular cat code state [7–10]. It has been argued in [6] that this state equal to

$$|\psi^{\text{comp}}\rangle \propto |\alpha\rangle + |-\alpha\rangle + |i\alpha\rangle + |-i\alpha\rangle,$$

has a phase space structure in the central interference region (see Fig. (1) with interference 'tiles' with an area ~ $(2\pi\hbar)^2/\overline{n}$, thus allowing for a sensitivity which increases with \overline{n} . The quantum compass state can also be viewed as the state $|+\rangle = \frac{1}{\sqrt{2}}(|0\rangle + |1\rangle)$ of the cat code $|0\rangle \propto |\alpha\rangle + |-\alpha\rangle$) and $|1\rangle \propto |i\alpha\rangle + |-i\alpha\rangle$. A small $|\alpha|$ kitten version of this state has been recently used to show that one can store a qubit in a microwave cavity using error correction via the coupling with transmon qubits [11]. When $\overline{n} \gg |\beta|$ one can show that $\langle \psi^{\text{comp}} | D(\beta) | \psi^{\text{comp}} \rangle \propto \cos(\alpha \text{Im}(\beta)) + \cos(\alpha \text{Re}(\beta))$ so that if $\text{Im}(\beta) = \text{Re}(\beta) = \pi/(2\alpha) \sim \pi/\sqrt{\overline{n}}$, i.e. the displaced state is orthogonal to $|\psi^{\text{comp}}\rangle$ itself. The state is thus sensitive to very small displacements of strength $|\beta| \sim 1/\sqrt{\overline{n}}$, but that does not imply that it performs well when $|\beta|$ lies in a constant range larger than $1/\sqrt{\overline{n}}$.

The task of determining the displacement parameters u and v can be viewed as a problem in quantum estimation theory on which there is a comprehensive literature, e.g. [12–16]. The relevant question here is: given the pure state $|\psi_{u,v}\rangle = \exp(-iu\hat{p} + iv\hat{q}) |\psi\rangle$ where $|\psi\rangle$ is the sensor state, how well can we estimate u, vusing a single quantum measurement? The quantum measurement is given by operation elements $\{E_x\}$ with $\sum_{x} E_x = I$, leading to outcomes x with probability $\mathbb{P}(x|u,v) = \operatorname{Tr} E_x |\psi_{u,v}\rangle \langle \psi_{u,v}|$. On the basis of an outcome x one chooses an estimator for u as $\tilde{u}(x)$ and for v as $\tilde{v}(x)$. The quantum version of the Cramér-Rao bound relates the covariance matrix of the estimators at a point (u, v) to the quantum Fisher information assuming that the estimators $\tilde{u}(x)$ and $\tilde{v}(x)$ are unbiased, meaning that $\sum_{x} \mathbb{P}(x|u,v)(\tilde{u}(x)-u) = 0, \sum_{x} \mathbb{P}(x|u,v)(\tilde{v}(x)-v) = 0$ at the point (u, v). In the Suppl. Material we provide a self-contained derivation of this two-parameter quantum Cramér-Rao bound for completeness. The bound says that the estimator covariance matrix $\Sigma \geq F^{-1}$ where F is the $2\,\times\,2$ quantum Fisher matrix whose entries are $F_{ij} = \frac{1}{2} \langle \psi_{u,v} | L_i L_j + L_j L_i | \psi_{u,v} \rangle$ with L_i the so-called symmetric logarithmic derivative operator. For a pure sensor state undergoing a unitary displacement, one can find $L_{i=u} = -2i[\hat{p}, |\psi_{u,v}\rangle \langle \psi_{u,v}|]$ and $L_{i=v} = 2i[\hat{q}, |\psi_{u,v}\rangle \langle \psi_{u,v}|]$, see the tools in [15, 17]. As a consequence of the matrix inequality one can obtain the following lower bound on the sum of variances (with $\mathrm{Var}(\tilde{u}) = \sum_x \mathbb{P}(x|u,v) (\tilde{u}(x)-u)^2$ for an unbiased estimator \tilde{u}) at a point (u, v):

$$\operatorname{Var}(\tilde{u}) + \operatorname{Var}(\tilde{v}) \ge \operatorname{Tr}(F^{-1}).$$
(1)

The Fisher matrix for the displacement problem can be found to be equal to the covariance matrix of the position and momentum observables with respect to the state

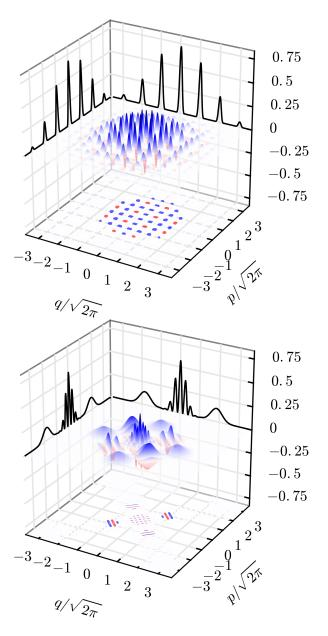


FIG. 1. Wigner function of a grid state (top) and a quantum compass state (bottom) with $\overline{n} \approx 12$. The grid state has been generated by the protocol in [2] using adaptive phase estimation (corresponding to k = 1 and an adaptively varying φ in Fig. 2) in M = 8 rounds, both for S_p and S_q applied to the vacuum state. The distance between the center of the Wigner function peaks is $\sqrt{2\pi}$ in both the p and q direction.

$$\psi_{u,v}, \text{ i.e. } \frac{F_{pp}}{4} = \operatorname{Var}(\hat{p}), \ \frac{F_{qq}}{4} = \operatorname{Var}(\hat{q}) \text{ and}$$
$$\frac{F_{qp}}{4} = \langle \psi_{u,v} | \ \hat{p} | \psi_{u,v} \rangle \langle \psi_{u,v} | \ \hat{q} | \psi_{u,v} \rangle - \langle \psi_{u,v} | \ \frac{1}{2} (\hat{p}\hat{q} + \hat{q}\hat{p}) | \psi_{u,v} \rangle$$

One can ask for the *minimal* value of the lower bound on the r.h.s. of Eq. (1). For fixed $\operatorname{Tr}(F)$ we minimize $\operatorname{Tr}(F^{-1})$ by taking its eigenvalues $\lambda_0 = \lambda_1 = \frac{\operatorname{Tr}(F)}{2}$ so

that
$$\operatorname{Tr}(F^{-1}) = \frac{4}{\operatorname{Tr}(F)} = \frac{1}{\operatorname{Var}(\hat{p}) + \operatorname{Var}(\hat{q})}$$
, implying that

$$\operatorname{Var}(\tilde{u}) + \operatorname{Var}(\tilde{v}) \ge \frac{1}{2\overline{n} + 1}.$$
 (2)

For the quantum compass state, the grid state and a photon number state $|n\rangle$ at the symmetry point u = v = 0, this minimal lower bound holds since $\langle \psi_{0,0} | \hat{p} | \psi_{0,0} \rangle = \langle \psi_{0,0} | \hat{q} | \psi_{0,0} \rangle = 0$ and $\langle \psi_{0,0} | \hat{p} \hat{q} | \psi_{0,0} \rangle = 0$ due to the symmetry of these states in phase space (see the invariance under the phase space rotation $\hat{p} \to \hat{q}, \hat{q} \to -\hat{p}$ in Fig. 1).

By contrast, for single-mode Gaussian states ((thermal) squeezed or coherent states), Ref. [15] has shown that $\operatorname{Var}(\tilde{u}) + \operatorname{Var}(\tilde{v}) \geq 2$. In addition, for a pure two-mode squeezed state, in the limit of large squeezing, Ref. [15] obtains the same lower bound as in Eq. (2), which the superdense coding protocol effectively achieves. The bound shows that it may be possible to suppress the variances of both displacement parameters simultaneously for increasing photon number, but there are several caveats that make this kind of bound less useful in practice. First of all, one wishes to perform a quantum measurement which is independent of the value of u and v (as one does not know u and v), thus tightness results of any quantum Cramér-Rao lower bound by a specific u, v-dependent local measurement are not directly interesting. Secondly, it is known that in the two-parameter case, the matrix version of the quantum bound is generically not tight. A version of the bound which more directly bounds the sum of variances (see Suppl. Mat.) is not expected to be tight due to the non-commutativity of L_u and L_v , which in turn is due to the non-commutativity of \hat{p} and \hat{q} . However, between achieving the minimal lower bound in Eq. (2) and being stuck with variances which cannot be driven down by increasing photon numbers, there is still substantial room for interesting behavior which we will now discuss.

One can use phase estimation for the operators S_p and S_q applied to a vacuum input state to generate a grid state $|\psi^{\text{grid}}\rangle$: an approximate eigenstate of S_p and S_q with a bounded number of photons. Then, after a displacement with parameters u and v, one executes the same phase estimation for S_p and S_q to measure the change in their eigenvalues. An example of a Wigner function of a finite photon number grid state is shown in Fig. 1: this state has been generated by the protocol in [2] using adaptive phase estimation for S_p and S_q applied to a vacuum input state. The (approximate) measurement of the eigenvalue $e^{i\theta}$ of a unitary operator U, and the simultaneous projection of the input state onto the corresponding eigenstate $U |\psi_{\theta}\rangle = e^{i\theta} |\psi_{\theta}\rangle$, is called phase estimation for U (and thus has nothing to do with estimating an unknown phaseshift ϕ in an expression like $\exp(i\phi a^{\dagger}a)$). Phase estimation can be executed by repeatedly (and sequentially) coupling the oscillator state to a qubit as depicted in Fig. 2, where one can vary k and (feedback) phases φ . The best form of phase estimation

optimizes the accuracy on the phase, that is, minimizes the variance of θ , given an average number of photons \overline{n} in the prepared state [18]. In this context it is important to note that when U is a displacement operator such as S_p or S_q , performing a controlled- U^k gate adds $\sim k^2$ photons to a state. Sequential phase estimation protocols which minimize the variance for a given overall running time T have been proposed [19] (with an improved analysis in [20]) under the assumption that applying U^k takes time scaling *linearly* with k. These protocols give no advantage in this setting as the number of photons scales quadratically, instead of linear with k for (controlled)- U^k . Instead we have argued in [2] that for a *M*-round simple repeated phase estimation protocol with k = 1 (with fixed phases $\varphi = 0$ and $\varphi = \pi/2$) as well as for textbook phase estimation, executed sequentially, one gets a phase variance $\operatorname{Var}(\theta) \sim \frac{1}{\sqrt{\overline{n}}}$.

Here we go one step beyond this and explicitly show that, using textbook phase estimation for preparing the grid state and measuring this state after the displacement, one obtains estimators \tilde{u} and \tilde{v} for which it holds that the sum of the mean square deviations $MSD(\tilde{u})$ + $\mathrm{MSD}(\tilde{v}) = \Theta(\frac{1}{\sqrt{\pi}})$ with $\mathrm{MSD}(\tilde{v}) = \sum_{\tilde{v}} \mathbb{P}(\tilde{v}|v)(\tilde{v}-v)^2$. As the estimator is slightly biased one uses the MSD instead of the variance. Even though this choice of phase estimation may not be the most efficient in practice (see [2]), the analysis of this protocol is analytically feasible and straightforward [21]. One expects that the approximate grid states introduced in [1] and grid states obtained via other (phase estimation) preparation procedures to have similar scaling with photon number. For textbook phase estimation one can get an exact expression for the probability $\mathbb{P}(\tilde{v}|v)$ (and identically $\mathbb{P}(\tilde{u}|u)$) (see Suppl. Material), namely

$$\mathbb{P}(\tilde{v}|v) = \frac{1}{2^{2M}} \frac{\sin^2(2^M \sqrt{\pi/2}(\tilde{v} - v))}{\sin^2(\sqrt{\pi/2}(\tilde{v} - v))},$$
(3)

where $\frac{\tilde{v}}{\sqrt{2\pi}} = -\frac{1}{2} + \frac{y}{2^M}$ with integers $y \in \{0,1\}^M$. Armed with this expression we can show that $\text{MSD}(\tilde{v}) = \Theta(\frac{1}{2^M})$ for values of v inside an interval $I = [-\sqrt{\frac{\pi}{2}} + 2\alpha\sqrt{\frac{\pi}{2}}, \sqrt{\frac{\pi}{2}} - 2\alpha\sqrt{\frac{\pi}{2}}]$ with a constant $0 < \alpha < \frac{1}{2}$, hence scaling as $\sim 1/\sqrt{\overline{n}}$ in this interval. The interval I is necessary so that large errors at the boundaries are avoided. The bias of the estimators \tilde{v}, \tilde{u} makes the difference between the MSD and variance in fact negligible, of $O(2^{-2M}) = O(\overline{n}^{-1})$. Details of this derivation are given in the Suppl. Material.

Unlike for the grid state we do not see an obvious way to obtain such $\frac{1}{\sqrt{n}}$ scaling for the sum of variances for a quantum compass state nor for a photon number state sensor [22].

A complementary perspective is offered by analyzing the information about the displacement in the sensor state assuming some probability distribution over

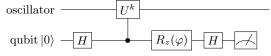


FIG. 2. Phase estimation for a unitary operator U, for example $U = S_p = e^{i\sqrt{2\pi}p}$ or S_q proceeds by applying the circuit in this Figure, for possibly varying k and phases φ (which can depend on the outcomes of a previous qubit measurement), repeatedly on one oscillator input state. If the input state is an eigenstate of U with eigenvalue $e^{i\theta}$, then the probability for outcome 0 for the qubit measurement is given by $\mathbb{P}(0|\theta) = \frac{1}{2}(1 + \cos(k\theta + \varphi)).$

the displacement parameters. We choose the displacement parameter β to be uniformly distributed in a *small* constant interval, namely $\operatorname{Re}(\beta)$, $\operatorname{Im}(\beta) \in$ $\left[-\sqrt{\pi}/2,\sqrt{\pi}/2\right)$ (directly corresponding to u and $v \in$ $\left[-\sqrt{\pi/2},\sqrt{\pi/2}\right)$). The mutual information about the parameters u, v when a grid state is prepared and measured using phase estimation equals $I_{\rm acc}$ $2M + \frac{2}{\sqrt{2\pi}} \int_{-\sqrt{\pi/2}}^{\sqrt{\pi/2}} dv \sum_{\tilde{v}} \mathbb{P}(\tilde{v}|v) \log \mathbb{P}(\tilde{v}|v) \text{ with } \mathbb{P}(\tilde{v}|v) \text{ in }$ Eq. (3) (details in Suppl. Material). In Fig. 3 we plot $I_{\rm acc}$ as a function of 2M where M is the number of qubits/rounds used in phase estimation. The number of photons in a grid state prepared using *M*-round phase estimation for S_p and *M*-round phase estimation for S_q scales as $\overline{n} \lesssim \frac{\pi}{2} \sum_{k=0}^{M-1} 2^{2k} = \frac{\pi}{6} (2^{2M} - 1)$ (since each round by some displacement $\alpha = 2^{k-1} \sqrt{\pi}$ adds at most $\overline{n} = \frac{2^{2k}\pi}{4}$ photons, see Fig. 4 in Suppl. Material). Thus $2M \approx \log(\overline{n})$ for large \overline{n} . The plot can be used to show that I_{acc} grows as 2M-c with constant c, hence as $\log(\overline{n})$, showing that one can resolve the displacement parameters with higher resolution for increasing photon numbers.

For a quantum compass state we can upper bound the accessible information $I_{\rm acc}$ in the state about the displacement by a constant, independent of photon number, see Fig. 3. We use the Holevo bound $I_{\rm acc} \leq S(\rho)$ where $\rho = \int_{S} d\beta D(\beta) |\psi^{\text{comp}}\rangle \langle \psi^{\text{comp}}| D(-\beta)$ where S is the integration region for β . In the Suppl. Material we present a constant *analytic* upper bound on the entropy $S(\rho)$ which holds in the limit of large photon number \overline{n} . We can also compare the information in the grid state to displacement information when we choose a photon number state $|n\rangle$ as a sensor state. Again we upper bound the accessible information about the displacement by the von Neumann entropy of $\rho_n = \int_S d\beta D(\beta) |n\rangle \langle n| D(-\beta)$, see Fig. 3. For the displaced photon number state it is unclear whether there exists a measurement through which one gains this amount of information $S(\rho_n)$.

The protocols in [2] show that a strong dispersive coupling with a long lifetime qubit, in combination with a low rate of photon loss and nonlinear corrections on the oscillator, –all available in superconducting transmon qubits coupled to high-Q microwave cavities–, may allow

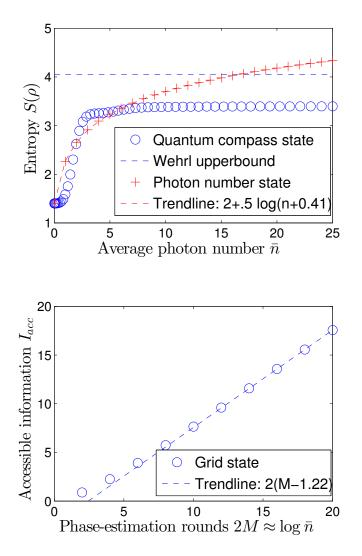


FIG. 3. Top: The growth of the Von Neumann entropy $S(\rho)$ with the number of photons \overline{n} in a quantum compass state which is displaced by a small random amount and a constant, photon number independent, Wehrl entropy upperbound for $S(\rho)$ (derived in the Suppl. Material). Bottom: the growth of the accessible information in the grid state as a function of $2M \approx \log(\overline{n})$.

one to prepare a grid state in practice. Decoherence and noise during the execution of the basic protocol will reduce the quality of the state, leading to a larger uncertainty in the phases of S_p and S_q and a diminished sensitivity. We expect that the practical performance of these states will be optimal at some photon number \overline{n} instead of continuing to increase with \overline{n} . The reason is that having more photons in the sensor state implies that other sources of noise will act as larger unwanted displacements on this state (after all, the state is a sensitive instrument for detecting noise), thus making it harder for the actual signal to be detected.

BMT would like to thank Seth Lloyd, Olivier Pfister and David DiVincenzo for interesting discussions and Daniel Weigand for generating Figure 1.

- D. Gottesman, A.Yu. Kitaev, and J. Preskill, "Encoding a qubit in an oscillator," Phys. Rev. A 64, 012310 (2001).
- [2] B.M. Terhal and D. Weigand, "Encoding a qubit into a cavity mode in circuit-QED using phase-estimation," Phys. Rev. A 93, 012315 (2016).
- [3] Carlton M. Caves, Kip S. Thorne, Ronald W. P. Drever, Vernon D. Sandberg, and Mark Zimmermann, "On the measurement of a weak classical force coupled to a quantum-mechanical oscillator. I. Issues of principle," Rev. Mod. Phys. 52, 341–392 (1980).
- [4] Equivalently, the displacement is $D(\beta) = \exp(\beta a^{\dagger} \beta^* a)$ with $u = \sqrt{2} \operatorname{Re}(\beta)$ and $v = \sqrt{2} \operatorname{Im}(\beta)$.
- [5] Samuel L. Braunstein and H. J. Kimble, "Dense coding for continuous variables," Phys. Rev. A 61, 042302 (2000).
- [6] W. Zurek, "Sub-Planck structure in phase space and its relevance for quantum decoherence," Nature 412, 712– 717 (2001).
- [7] Brian Vlastakis, Gerhard Kirchmair, Zaki Leghtas, Simon E. Nigg, Luigi Frunzio, S. M. Girvin, Mazyar Mirrahimi, M. H. Devoret, and R. J. Schoelkopf, "Deterministically encoding quantum information using 100-photon Schroedinger cat states," **342**, 607–610 (2013).
- [8] Z. Leghtas, G. Kirchmair, B. Vlastakis, R.J. Schoelkopf, M. H. Devoret, and M. Mirrahimi, "Hardware-efficient autonomous quantum memory protection," Phys. Rev. Lett. **111**, 120501 (2013).
- [9] Barbara M. Terhal, "Quantum error correction for quantum memories," Rev. Mod. Phys. 87, 307–346 (2015).
- [10] S. Haroche and J.-M. Raimond, Exploring the Quantum: Atoms, Cavities, and Photons (Oxford Univ. Press, Oxford, 2006).
- [11] N. Ofek, A. Petrenko, R. Heeres, P. Reinhold, Z. Leghtas, B. Vlastakis, Y. Liu, L. Frunzio, S. M. Girvin, L. Jiang, M. Mirrahimi, M. H. Devoret, and R. J. Schoelkopf, "Demonstrating Quantum Error Correction that Extends the Lifetime of Quantum Information," ArXiv e-prints (2016), arXiv:1602.04768 [quant-ph].
- [12] C.W. Helstrom, "The minimum variance of estimates in quantum signal detection," IEEE Transactions on Information Theory 14, 234–242 (1968).
- [13] H.P. Yuen and M. Lax, "Multiple-parameter quantum estimation and measurement of nonadjoint observables," IEEE Transactions on Information Theory 19, 740–750 (1973).
- [14] M. G. A. Paris, "Quantum estimation for quantum technology," Int. J. Quant. Inf. 7, 125 (2009).
- [15] M. G. Genoni, M. G. A. Paris, G. Adesso, H. Nha, P. L. Knight, and M. S. Kim, "Optimal estimation of joint parameters in phase space," Phys. Rev. A 87, 012107 (2013).
- [16] H. Wiseman and G.J. Milburn, *Quantum Measurement and Control* (Cambridge University Press, Cambridge, 2010).
- [17] S. Boixo, S. T. Flammia, C. M. Caves, and J. Geremia, "Generalized Limits for Single-Parameter Quantum Es-

timation," Physical Review Letters $\mathbf{98},~090401$ (2007), quant-ph/0609179.

- [18] It should be noted that a variance or mean squared deviation performance metric does not give full information about the (shape) of the wavefunction of the grid state that one obtains, see [2].
- [19] B. L. Higgins, D. W. Berry, S. D. Bartlett, M. W. Mitchell, H. M. Wiseman, and G. J. Pryde, "Demonstrating Heisenberg-limited unambiguous phase estimation without adaptive measurements," New Journal of Physics 11, 073023 (2009), arXiv:0809.3308 [quant-ph].
- [20] Shelby Kimmel, Guang Hao Low, and Theodore J. Yoder, "Robust calibration of a universal single-qubit gate set via robust phase estimation," Phys. Rev. A 92, 062315 (2015).
- [21] M. A. Nielsen and I. L. Chuang, Quantum Computation and Quantum Information (Cambridge University Press, Cambridge, U.K., 2000).
- [22] For a displaced photon number state sensor $D(\beta) |n\rangle$, a measurement in the photon number basis would not allow one to resolve small displacements $|\beta|^2 \ll 1$. A measurement in the overcomplete basis $|\psi_{\tilde{\beta}}\rangle = D(\tilde{\beta}) |n\rangle$ would output the estimate $\tilde{\beta}$ with probability $\mathbb{P}(\tilde{\beta}|\beta) = \frac{1}{\pi} |\langle n| D(\beta - \tilde{\beta}) |n\rangle|^2 = \frac{1}{\pi} e^{-|\beta - \tilde{\beta}|^2} (L_n(|\beta - \tilde{\beta}|^2))^2$ with Laguerre polynomial $L_n(x)$, whose support for x > 0 increases for larger n.
- [23] M. Mosca and A. Ekert, "The hidden subgroup problem and eigenvalue estimation on a quantum computer," in *Proceedings of 1st NASA QCQC conference*, Lecture Notes in Computer Science, Vol. 1509 (Springer, 1998).
- [24] If we pre-displace the bosonic mode by $S_p^{-1/2}$ in the k = 0 circuit for S_p , see Fig. 4 (and similarly for S_q), the S_p and S_q circuits would not commute, but the commutation would simply induce an additional rotation on a qubit since the gate $S_p^{-1/2}$ does not commute with the qubit-controlled S_q gate and similarly for the circuit of phase estimation for S_q .
- [25] R. Cleve, A. Ekert, C. Macchiavello, and M. Mosca, "Quantum algorithms revisited," in *Proceedings of the Royal Society of London*, Vol. A454 (1998) pp. 339–354.
- [26] Alfred Wehrl, "On the relation between classical and quantum-mechanical entropy," Reports on Mathematical Physics 16, 353 – 358 (1979).
- [27] S. Braunstein, C. Caves, and G Milburn, "Generalized Uncertainty Relations: Theory, Examples, and Lorentz Invariance," Annals of Physics 247, 135–173 (1996).

Supplementary Material

Accessible Information About Displacement Obtained by Phase Estimation on Grid State

Let the preparation of the grid state starting from the vacuum state result in *M*-bit strings x^p and x^q for the measurement of S_p and S_q respectively, leading to a pure state $|\psi_{\text{grid}}^{x_p,x_q}\rangle$. Then an unknown displacement $D(\beta) =$ $\exp(-iu\hat{p}+iv\hat{q})$ occurs where u, v are assumed to be uniformly distributed in the interval $u, v \in [-\sqrt{\pi/2}, \sqrt{\pi/2}).$ We then perform phase estimation measurements of S_p and S_q again using M ancillas, giving output bitstrings x'_p, x'_q . See Figs. 4,5. The accessible information of this protocol is the mutual information between the variables u, v and the measurement data x_p, x_q, x'_q, x'_p . Of course, the data x^p, x^q do not depend on the displacement, but including this data and not fixing a particular input state allows us to include the possible variation in quality of the input state (in this analysis of phase estimation it turns out not to matter).

If the preparation of the state and the measurement are perfect quantum circuits, the process of gaining information about u is identical and independent of the process of gaining information about v. One can commute through operators as in Fig. 5 so that one first prepares an approximate eigenstate of S_p , the displacement $\exp(iv\hat{q})$ acts and one approximately measures the eigenvalue of S_p . After this step the same process with displacement $\exp(-iu\hat{p})$ happens for S_q [24].

Thus the accessible information is the sum of the mutual information between u and x_q, x'_q and the mutual information between v and x_p, x'_p . Since these two contributions are identical, we can take one process, say, for S_p and displacement $e^{iv\hat{q}}$ and compute the mutual information for that one. We will drop the label p from x and x' for notational convenience from now on.

Let \tilde{v} be the estimate for v, given the data x, x' and let $\mathbb{P}(\tilde{v}|v)$ the probability for \tilde{v} given v. The mutual information $I(v:\tilde{v}) = H(\tilde{v}) - H(\tilde{v}|v)$, with Shannon entropy $H(\tilde{v})$, can be written as

$$I(v:\tilde{v}) = \int_{S} dv \sum_{\tilde{v}} \mathbb{P}(\tilde{v}|v) \log \frac{\mathbb{P}(\tilde{v}|v)}{\mathbb{P}(\tilde{v})}, \qquad (4)$$

where $\int_S dv = \frac{1}{\sqrt{2\pi}} \int_{-\sqrt{\pi/2}}^{\sqrt{\pi/2}} dv$. Note that the estimates \tilde{v} will take a discrete set of values while v ranges in principle continuously over the allowed interval. However, as is clear from the above expression, discretizing v is equivalent to replacing the continuous integration by a Riemann sum and hence does not effect the mutual information.

We determine $\mathbb{P}(\tilde{v}|v)$ assuming that the phase estimation protocol is executed using textbook phase estimation [21, 25], using circuits of the form depicted in Fig. 4. Let $N = 2^M$. We can capture the phase estimation circuits

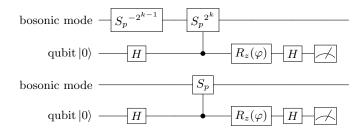


FIG. 4. Circuits used in the sequential implemention of textbook phase estimation for the unitary operator S_p . This sequential realization of phase estimation is identical to normal phase estimation as it merely uses a semi-classical realization of the quantum Fourier transform so that a single qubit is used in each round (see for example [23]). Assume that phase estimation uses M ancillas prepared in $|00...0\rangle$. The top circuit in this Figure is repeatedly executed for k = M - 1, ..., 1 starting at k = M - 1, each circuit using one qubit. For k = 0 we use the circuit at the bottom, i.e. we do not apply the unconditional displacement $S_p^{-1/2}$: this has no effect on the phase estimation protocol, but ensures that the measurement for S_p and S_q fully commute. The only reason to have the unconditional displacement in the top circuit is that one minizes the overall number of photons used in the protocol by doing so. The phase φ in $R_z(\varphi)$ will depend on the outcomes of all previously measured qubits in accordance with the description of the semi-classical Fourier transform.

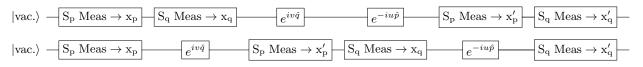


FIG. 5. The unit S_p Meas (resp. S_q Meas) with outcomes x_p (resp. x_q) represents the approximate measurement of the eigenvalue of S_p (resp. S_q) by repeatedly using the circuits in Fig. 4. The circuit identity follows from the fact that the S_p measurement and the S_q measurement commute as (powers of) S_p and S_q commute.

for S_p interspersed with the displacement $\exp(ivq)$ as a total measurement operator applied to the vacuum input state, i.e. $M_{x,x'}^v |vac\rangle$. This measurement operator is obtained as $M_{x,x'}^v = \langle x, x' | V | 0^{\otimes 2M} \rangle$, where V is the total unitary in the circuits in Fig. 4 and $|0^{\otimes 2M}\rangle$ is the initial state of the 2M qubit ancillas (both for S_p and S_q). It can be shown (see similar statements in [2]) that $M_{x,x'}^v$ equals

$$M_{x,x'}^{v} = \frac{1}{N^2} \sum_{t,t'=0}^{N-1} e^{-\frac{2\pi i}{N}(xt+x't')} S_p^{t'-\frac{N}{2}+1} e^{iv\hat{q}} S_p^{t-\frac{N}{2}+1}(5)$$

Using x, x' one obtains \tilde{v} . Hence we calculate the probability $\mathbb{P}(\tilde{v}|v) = \sum_{(x,x')\to\tilde{v}} \operatorname{Tr} M_{x,x'}^{v\dagger} M_{x,x'}^{v} |\operatorname{vac}\rangle \langle\operatorname{vac}|$ where we sum over all pairs of M-bit strings (x, x') which let us infer a particular value \tilde{v} . Allowing for any value of x means that we do not preselect the state that we use, in fact any approximate eigenstate of S_p will do fine. Using $I = \int dp |p\rangle \langle p|$ to replace S_p^t by its eigenvalues we have

$$\mathbb{P}(\tilde{v}|v) = \sum_{(x,x') \to \tilde{v}} \int dp |\langle p| M_{x,x'}^{v} |\operatorname{vac}\rangle|^{2}$$

with $|\langle p| M_{x,x'}^{v} |\operatorname{vac}\rangle| = |\langle p - v| \operatorname{vac}\rangle \alpha_{p}(x') \alpha_{p-v}(x)|$

and

$$\alpha_p(x) = \frac{1}{N} \sum_{t=0}^{N-1} e^{-\frac{2\pi i}{N}(xt) + ip\sqrt{2\pi}t}.$$

We can use $\langle p - v | \operatorname{vac} \rangle = \frac{1}{\pi^{1/4}} e^{-(p-v)^2/2}$ and perform the integral over p (using $\frac{1}{\sqrt{\pi}} \int dp \, e^{-p^2} e^{-2\pi i s p} = e^{-\pi^2 s^2}$), to get

$$\mathbb{P}(\tilde{v}|v) = \sum_{(x,x')\to\tilde{v}} \frac{1}{N^4} \sum_{t_1=0,\dots,t_4=0}^{N-1} e^{\frac{2\pi i}{N}(x(t_2-t_1)+x'(t_4-t_3))} e^{-iv\sqrt{2\pi}(t_4-t_3)} e^{-\frac{\pi}{2}(t_2-t_1+t_4-t_3)^2}.$$

How does $x, x' \to \tilde{v}$ take place: this is essentially described by the phase estimation algorithm [21, 25]. In the usual analysis in phase estimation, the goal is to get a \tilde{M} -bit estimate \tilde{v} for v where $M = \tilde{M} + \lceil \log_2(2 + \frac{1}{2\epsilon}) \rceil$: the ϵ -dependent overhead boosts the probability of success. Here, we will not use any ϵ -dependent overhead and use all the bits x and the bits x' to get a M-bit estimate $\frac{\tilde{v}}{\sqrt{2\pi}}$ for $\frac{v}{\sqrt{2\pi}} \in [-1/2, 1/2)$. We can represent the eigenvalue as $\exp(2\pi i\phi)$ with $0 \le \phi < 1$ so that the phase ϕ can be expanded in binary as $0.\phi_1 \dots \phi_M = \sum_{j=1}^M 2^{-j} \phi_j$. We set the bits of the initial phase $\phi_i^{\text{in}} = x_i$ (or $\phi^{\text{in}} =$ x/N and the bits of the output phase as $\phi_i^{\text{out}} = x'_i$. Then we take $\frac{\tilde{v}}{\sqrt{2\pi}}$ such that $\phi^{\text{out}}(x') = \phi^{\text{in}}(x) + \frac{\tilde{v}}{\sqrt{2\pi}}$ where we use the periodicity of the phases to choose a $\frac{\tilde{v}}{\sqrt{2\pi}} \in [-1/2, 1/2)$. This implies that $\sum_{(x,x') \to \tilde{v}}$ ranges over all x = 0, ..., N - 1, and x' is then uniquely fixed by x and \tilde{v} . In other words we can write

$$\mathbb{P}(\tilde{v}|v) = \sum_{x=0}^{N-1} \frac{1}{N^4} \sum_{t_1=0,\dots,t_4=0}^{N-1} e^{\frac{2\pi i x}{N}(t_2 - t_1 + t_4 - t_3))} e^{i(\tilde{v}-v)\sqrt{2\pi}(t_4 - t_3)} e^{-\frac{\pi}{2}(t_2 - t_1 + t_4 - t_3)^2}.$$

We can now perform the Fourier sum $\sum_{x=0}^{N-1} \exp(\frac{2\pi i x s}{N}) =$

 $N\delta_{s0}$ with integer s, leading to the much simplified expression

$$\mathbb{P}(\tilde{v}|v) = \left|\frac{1}{N}\sum_{t=0}^{N-1} e^{i(\tilde{v}-v)\sqrt{2\pi}t}\right|^2 = \left|\frac{1}{N}\sum_{t=0}^{N-1} e^{2\pi i\delta(\tilde{v}-v)t}\right|^2,$$

with $\delta(\tilde{v} - v) = \frac{1}{\sqrt{2\pi}}(\tilde{v} - v)$. One can rewrite this expression using the geometric series so that we get $\mathbb{P}(\tilde{v}|v) = \frac{1}{N^2} \frac{\sin^2(\pi N \delta(\tilde{v} - v))}{\sin^2(\pi \delta(\tilde{v} - v))}$. By performing the integral $\int_S dv \, e^{-iv\sqrt{2\pi}(t-t')} = \delta_{tt'}$, one obtains, as expected,

$$\mathbb{P}(\tilde{v}) = \int_{S} dv \, \mathbb{P}(\tilde{v}|v) = \frac{1}{N}.$$

We can thus express the mutual information in Eq. (4) as

$$I(v:\tilde{v}) = M + \frac{1}{\sqrt{2\pi}} \int_{-\sqrt{\pi/2}}^{\sqrt{\pi/2}} dv \sum_{\tilde{v}} \mathbb{P}(\tilde{v}|v) \log \mathbb{P}(\tilde{v}|v),$$

where the last part will substract some of the information gained. One estimates $\frac{\tilde{v}}{\sqrt{2\pi}} = -\frac{1}{2} + \frac{y}{N}$ with N-bit integer $y \in \{0,1\}^N$, hence the sum over \tilde{v} can be replaced by a sum over bit-strings y. It is most useful to numerically evaluate the mutual information $I_{\text{acc}}(M) = I(v : \tilde{v}) + I(u : \tilde{u})$ as a function of 2M, see Fig. 3.

Mean Squared Deviation and Variance of Estimates

The full measurement to estimate v is described by the POVM elements $E(\tilde{v}|v) = \sum_{(x_p, x'_p) \to \tilde{v}} P^v_{x_p, x'_p}$ with $P^v_{x_p, x'_p} = M^{v\dagger}_{x_p, x'_p} M^v_{x_p, x'_p} \otimes |x_p, x'_p\rangle \langle x_p, x'_p|$ so that $\sum_{\tilde{v}} E(\tilde{v}|v) = \sum_{x_p, x'_p} P^v_{x_p, x'_p} = I$, using Eq. (5). We have $\operatorname{Tr}(E(\tilde{v}|v) |\operatorname{vac}\rangle \langle \operatorname{vac}|) = \mathbb{P}(\tilde{v}|v)$. The estimator thus has expectation $\sum_{\tilde{v}} \tilde{v} \mathbb{P}(\tilde{v}|v)$. The mean squared deviation (MSD) which captures the performance of the protocol is given by

$$MSD(\tilde{v}) = \sum_{\tilde{v}} \mathbb{P}(\tilde{v}|v)(\tilde{v}-v)^2,$$
(6)

and similarly $\mathrm{MSD}(\tilde{u})$. One has $\mathrm{MSD}(\tilde{v}) = \mathrm{Var}(\tilde{v}) + b^2(\tilde{v})$ with bias $b(\tilde{v}) = \sum_{\tilde{v}} \mathbb{P}(\tilde{v}|v)\tilde{v} - v$ (using the definition of the variance $\mathrm{Var}(\tilde{v}) = \sum_{\tilde{v}} \mathbb{P}(\tilde{v}|v)(\tilde{v} - \sum_{\tilde{v}} \tilde{v} \mathbb{P}(\tilde{v}|v))^2)$. Only in the interval when $\frac{v}{\sqrt{2\pi}} \in (-\frac{1}{2}, \frac{1}{2}]$, we expect the mean squared deviation to be small as \tilde{v} only takes values in this interval as well. In addition, our estimate \tilde{v} will be only close to $v \mod \sqrt{\pi}$. i.e. we cannot distinguish $v = -\sqrt{\pi/2}$ from $v = \sqrt{\pi/2}$. There will be a non-neglible probability to pick, say, a $\tilde{v}/\sqrt{2\pi}$ close to -1/2 when vis close to 1/2 due to the periodicity of $\mathbb{P}(\tilde{v}|v)$. Hence one can only hope to get a good upper bound on the mean squared deviation of \tilde{v} in a restricted interval $v \in I$ with $I = [-\sqrt{\frac{\pi}{2}} + 2\alpha\sqrt{\frac{\pi}{2}}, \sqrt{\frac{\pi}{2}} - 2\alpha\sqrt{\frac{\pi}{2}}]$ with a constant $0 < \alpha < \frac{1}{2}$. The mean squared deviation for different values of v depends on N, i.e. we estimate $\frac{\tilde{v}}{\sqrt{2\pi}} = -\frac{1}{2} + \frac{y}{N}$ with N-bit integer $y \in \{0,1\}^N$. The worst-case MSD is clearly obtained when v falls right in the middle between two values for \tilde{v} , that is, $\frac{v}{\sqrt{2\pi}} = -\frac{1}{2} + \frac{y_v}{N} + \frac{1}{2N}$ for some integer y_v . Using these arguments and the expression for $\mathbb{P}(\tilde{v}|v)$ we can bound for $v \in I$

$$\operatorname{MSD}(\tilde{v}) \leq \frac{2\pi}{N^4} \sum_{y=0}^{N-1} \frac{(y - y_v - \frac{1}{2})^2}{\sin^2(\frac{\pi}{N}(y - y_v - \frac{1}{2}))} \leq \frac{2\pi}{N^3} \max_{y - y_v : \frac{y_w}{N} \in [\alpha, 1 - \alpha]} \frac{(y - y_v - \frac{1}{2})^2}{\sin^2(\frac{\pi}{N}(y - y_v - \frac{1}{2}))}.$$

Since the function $\frac{x^2}{\sin^2(x)}$ is even and monotonically increasing in x for $x \ge 0$, the maximum is achieved for the largest possible $|y - y_v - \frac{1}{2}|$. We obtain

$$\mathrm{MSD}(\tilde{v}) \le \frac{2\pi(1-\alpha)^2}{N\sin^2(\pi(\alpha-\frac{1}{2N}))} + O\left(\frac{1}{N^2}\right).$$

This shows that for finite α , the MSD scales at most as $1/N = 1/2^M$. In the limit when $\alpha \to 0$ one can upper bound the MSD by at most a constant, not decreasing with N, due to the fact that the wrong estimates for v at the edges of the interval can have large error.

As the phase estimation measurement for S_p commutes with the phase estimation measurement for S_q , the probability $\mathbb{P}(\tilde{u}|u)$ is the same as for \tilde{v} and v, and therefore the MSD is identical.

Due to having a finite mesh of values for \tilde{v} , the estimator \tilde{v} (and similarly \tilde{u}), is not completely unbiased. However, inside the interval I, with a mesh of points with interdistance $\frac{1}{N}$, the bias $b(\tilde{v}) = O(\frac{1}{N})$ and thus $\operatorname{Var}(\tilde{v}) = \operatorname{MSD}(\tilde{v}) - O(\frac{1}{N^2})$, i.e. the difference between the mean squared deviation and the variance is negligible in this context.

Upper Bound on Von Neumann Entropy for Quantum Compass State

In order to upper bound the von Neumann entropy $S(\rho) = -\text{Tr}\rho\log\rho = -\frac{1}{\pi}\int d\gamma \langle \gamma | \rho\log\rho | \gamma \rangle$ we use the Wehrl entropy $S_W(\rho) = -\frac{1}{\pi}\int d\gamma f_\rho(\gamma)\log f_\rho(\gamma) \ge 0$ where $f_\rho(\gamma) = \langle \gamma | \rho | \gamma \rangle$. One has $S_W(\rho) = -\frac{1}{\pi}\int d\gamma \langle \gamma | \rho | \gamma \rangle \log \langle \gamma | \rho | \gamma \rangle \ge -\frac{1}{\pi}\int d\gamma \langle \gamma | \rho \log\rho | \gamma \rangle = -\text{Tr}\rho\log\rho = S(\rho)$ [26]. In the next few simplications we use that $\overline{n} \gg \frac{\pi}{2} \ge |\beta|^2$ and we omit terms which will vanish when \overline{n} grows. In this limit, $\langle \gamma | \rho | \gamma \rangle$ only depends on the diagonal entries of ρ , i.e. we approximate $S_W(\rho) \approx S_W(\rho_{\text{diag}})$ where

$$\begin{split} \rho_{\rm diag} &= \frac{1}{4} \int_{S} d\beta D(\beta) \\ (|\alpha\rangle \left< \alpha \right| + |-\alpha\rangle \left< -\alpha \right| + |i\alpha\rangle \left< i\alpha \right| + |-i\alpha\rangle \left< -i\alpha \right|) D(-\beta). \end{split}$$

Here $\int_{S} d\beta = \frac{1}{\pi} \int_{-\sqrt{\pi}/2}^{\sqrt{\pi}/2} \int_{-\sqrt{\pi}/2}^{\sqrt{\pi}/2} d\operatorname{Re}(\beta) d\operatorname{Im}(\beta)$. The integral $\int d\gamma$ in $S_W(\rho_{\text{diag}})$ can be broken up in four regions of phase space, i.e. North (N), South (S), East (E), West (W) such that each region contains only the point α (E), $-\alpha$ (W), $i\alpha$ (N), $-i\alpha$ (S).

Let $\rho_{\alpha} = \int_{S} d\beta D(\beta) |\alpha\rangle \langle \alpha | D(-\beta)$. In the large photon limit we have that for $\gamma \in N, S, W: |\langle \gamma | \rho_{\alpha} | \gamma \rangle| \approx 0$ as the total support of ρ_{α} will be well contained in the region E. A similar statement holds for $\rho_{\pm i\alpha}, \rho_{-\alpha}$. Hence one may approximate the entropy $S_W(\rho_{\text{diag}})$ by the sum of four separate and identical contributions

$$S_W(\rho_{\text{diag}}) \le -\frac{1}{\pi} \int d\gamma \, \langle \gamma | \, \rho_\alpha \, | \gamma \rangle \log\left(\frac{\langle \gamma | \, \rho_\alpha \, | \gamma \rangle}{4}\right)$$
$$= 2 + S_W(\rho_\alpha).$$

Since we integrate over all of phase space to determine $S_W(\rho_\alpha)$, it is in fact irrelevant that the state is centered around some α , i.e. we switch variables $\gamma \to \gamma + \alpha$ and use $\int d(\gamma + \alpha) = \int d\gamma$. Thus the following bound holds for large $\overline{n} \gg \pi/2$:

$$\begin{split} S(\rho) \lesssim -\frac{1}{\pi} \int d\gamma f(\gamma) \log f(\gamma) + 2, \\ f(\gamma) = \int_{S} d\beta \exp(-|\beta - \gamma|^{2}). \end{split}$$

We plot this constant upper bound in Fig. 3.

Two-Parameter Quantum Cramér-Rao bound

We provide a self-contained derivation of the twoparameter quantum Cramér-Rao bound which, in slightly different form, was originally derived in [12]. We then consider this bound for the problem of displacement sensing using a pure state. We start by deriving a weaker bound in Eq. (8) for which we discuss the reasons why it will not be tight. Then we derive the matrix inequality quantum Cramér-Rao bound which is stated in the main text.

Let θ_1 and θ_2 be two (real) parameters and let $\mathbb{P}(x|\theta_1,\theta_2)$ be the probability distribution over the data x given the two parameters. Given a quantum state wich depends on the parameters ρ_{θ_1,θ_2} , $\mathbb{P}(x|\theta_1,\theta_2)$ may be obtained through a quantum measurement with outcomes x, i.e. $\mathbb{P}(x|\theta_1,\theta_2) = \text{Tr}_S E_x \rho_{\theta_1,\theta_2}$, $\sum_x E_x = I$ (and Tr_S is just the trace over the system Hilbert space). We will be interested in bounding the variance of any locally unbiased estimator $\tilde{\theta}_i(x)$ for θ_i around the point (θ_1,θ_2) . For such a locally unbiased estimator at (θ_1,θ_2) it holds that

$$\forall, i, j, \ \frac{\partial}{\partial \theta_i} \left(\sum_x \mathbb{P}(x|\theta_1, \theta_2) (\tilde{\theta}_j(x) - \theta_j) \right) = 0,$$

or

$$\sum_{x} \frac{\partial \mathbb{P}(x|\theta_1, \theta_2)}{\partial \theta_i} (\tilde{\theta_j}(x) - \theta_j) = \delta_{ij}.$$

One can rewrite the last equation as

$$\sum_{x} \operatorname{Re}(\operatorname{Tr}_{S}(\rho_{\theta_{1},\theta_{2}} E_{x} L_{\theta_{i}})) \left(\tilde{\theta_{j}}(x) - \theta_{j}\right) = \delta_{ij}, \quad (7)$$

where Hermitian symmetric logarithmic derivative operator L_{θ_i} is defined by

$$\frac{\partial \rho_{\theta_1,\theta_2}}{\partial \theta_i} = \frac{1}{2} \left(L_{\theta_i} \rho_{\theta_1,\theta_2} + \rho_{\theta_1,\theta_2} L_{\theta_i} \right).$$

We formally define

$$P = \sum_{x,i} E_x^{1/2} L_{\theta_i} \rho_{\theta_1,\theta_2}^{1/2} \otimes |x\rangle \langle x|_A \otimes |i\rangle \langle i|_B,$$
$$Q = \sum_{x,i} E_x^{1/2} \rho_{\theta_1,\theta_2}^{1/2} \left(\tilde{\theta_i}(x) - \theta_i \right) \otimes |x\rangle \langle x|_A \otimes |i\rangle \langle i|_B,$$

where the new Hilbert spaces A and B are defined for notational convenience. We can use the Cauchy-Schwarz inequality and Eq. (7) so that $4 = (\operatorname{Re}(\operatorname{Tr}_{SAB}Q^{\dagger}P))^2 \leq (I)$ $|\operatorname{Tr}_{SAB}(Q^{\dagger}P)|^2 \leq \operatorname{Tr}_{SAB}(Q^{\dagger}Q)\operatorname{Tr}_{SAB}(P^{\dagger}P)$ so that $\operatorname{Tr}_{SAB}(Q^{\dagger}Q) =$

$$\operatorname{Var}(\tilde{\theta}_1) + \operatorname{Var}(\tilde{\theta}_2) \ge \frac{4}{\operatorname{Tr}(F)},\tag{8}$$

where the quantum Fisher information matrix operator of a state ρ_{θ_1,θ_2} is $F_{ij} = \frac{1}{2} \operatorname{Tr}(\rho_{\theta_1,\theta_2}(L_{\theta_i}L_{\theta_j} + L_{\theta_j}L_{\theta_i}))$. Here $\operatorname{Tr}(F) = \sum_i F_{ii}$.

One can examine whether one can achieve this bound in the single or multi-parameter case; this depends on whether inequality (I) and (II) are tight. However, as is well known, a measurement which achieves this bound typically depends on the parameter to be estimated and is thus not of immediate interest (see [27] for optimal parameter-value independent measurement in the singleparameter case with pure states). Here we briefly argue why it is unlikely that the bound can be achieved for the two-parameter displacement estimation problem on pure states. We conjecture that $\operatorname{Var}(\tilde{\theta}_1) + \operatorname{Var}(\tilde{\theta}_2) \geq \frac{c}{\sqrt{n}}$ with some constant c is the best one can hope for. This scaling of the sum of variances is precisely what is achieved for the parameter-value independent phase estimation measurement on a displaced grid state.

The Schwarz inequality (II) is tight when we have

$$\exists \mu, \forall x, i : E_x^{1/2} \rho_{\theta_1, \theta_2}^{1/2} (\tilde{\theta}_i(x) - \theta_i) = \mu E_x^{1/2} L_{\theta_i} \rho_{\theta_1, \theta_2}^{1/2}.$$
(9)

We restrict ourselves to pure states $\rho_{\theta_1,\theta_2} = |\psi\rangle \langle \psi|$ where $\psi = \psi(\theta_1,\theta_2)$. For a pure state it can be shown that $L_{\theta_i} = 2i[K_{\theta_i}, |\psi\rangle \langle \psi|]$ with hermitian K_{θ_i} . Let us first reexamine tightness in the single parameter case. One can choose a measurement E_x which is a projective measurement in the eigenbasis of L_{θ} . This choice then determines the choice for $\tilde{\theta}(x)$ as a function of x and the eigenvalues of L_{θ} . As an example let $2iK_{\theta} |\psi\rangle = |d\psi_K\rangle$ and assume that we work at a point $\psi(\theta)$ where $\langle d\psi_K | \psi \rangle \propto \langle \psi | K | \psi \rangle = 0$. We have

$$L_{\theta} = dX_K(|+_K\rangle \langle +_K| - |-_K\rangle \langle -_K|)$$

where $dX_K = \sqrt{\langle d\psi_K | d\psi_K \rangle}$ and $|\pm_K \rangle = \frac{1}{\sqrt{2}}(|\psi\rangle \pm |\psi_K\rangle)$ with $|\psi_K \rangle = |d\psi_K \rangle / \sqrt{\langle d\psi_K | d\psi_K \rangle}$. The measurement $\{E_x\}$ in the eigenbasis of L_K is a measurement in the orthogonal basis $|\pm_K \rangle$ and states spanning the space orthogonal to $|\pm_K \rangle$ (the latter have zero probability given that the infinitesimal deviation of the state is only in the direction of $|\psi_K \rangle$). Upon outcomes $x = \pm$, Eq. (9) constrains how to choose $\tilde{\theta}(\pm)$, i.e.

$$\exists \mu, \theta(\pm) - \theta = \pm \mu dX_K.$$

Note that this last equality does not fix the unbiased estimator due to the freedom of μ . With such choice of measurement, the first inequality, (I), is also satisfied since all quantities involved are real.

In the two-parameter case the operators L_{θ_1} and L_{θ_2} may not be commuting implying that a basis in which both are diagonalized does not exist. Let us in particular consider the displacement case for pure states to understand what goes wrong. In this case we have $K_{\theta_1} = -\hat{p}$ and $K_{\theta_2} = \hat{q}$. For simplicity, we consider displacement deviations of a pure state $|\psi\rangle$ with the property that $\langle \psi | \hat{p} | \psi \rangle = \langle \psi | \hat{q} | \psi \rangle = 0$ and furthermore $\langle \psi | \hat{p} \hat{q} | \psi \rangle = -i/2$ (as $\langle \psi | \hat{p} \hat{q} | \psi \rangle = -\langle \psi | \hat{q} \hat{p} | \psi \rangle$). These properties hold for the photon number state, grid state and quantum compass state in this paper (when these states are symmetrically centered around the vacuum state in phase phase). In general the expectation $\langle \psi | \hat{p} \hat{q} | \psi \rangle$ equals -i/2 plus the expectation value of a Hermitian operator and can thus never be real!

Let $|\psi_p\rangle = |d\psi_p\rangle / \sqrt{\langle d\psi_p | d\psi_p \rangle}$ and similarly $|\psi_q\rangle$. For the states considered we have $dX = dX_p = \sqrt{\langle d\psi_p | d\psi_p \rangle} = \sqrt{\langle d\psi_q | d\psi_q \rangle} = \sqrt{4\overline{n} + 2}$, showing that a small displacement leads to a change in the state which grows with photon number. This in turn implies that $\langle \psi_p | \psi_q \rangle = \frac{-i}{2\overline{n}+1}$. If $|\psi_p \rangle$ and $|\psi_q \rangle$ were orthogonal it can be shown that one can construct a rank-1 four-outcome POVM measurement which saturates I and II. However, for the displacement problem ψ_p and ψ_q are non-orthogonal, although their innerproduct vanishes as $1/\overline{n}$.

Matrix Inequality

We derive the more stringent matrix version of the twoparameter quantum Cramér-Rao bound $\Sigma \geq F^{-1}$. The covariance matrix Σ of the unbiased estimators $\tilde{\theta}_i(x)$ is defined as

$$\Sigma_{ij} = \sum_{i} \mathbb{P}(x|\theta_1, \theta_2)(\tilde{\theta}_i(x) - \theta_i)(\tilde{\theta}_j(x) - \theta_j),$$

so that $\operatorname{Var}(\theta_1) + \operatorname{Var}(\theta_2) = \operatorname{Tr}(\Sigma)$. Define $L(a) = \sum_i a_i L_{\theta_i}$ and $T(b) = \sum_i b_i (\tilde{\theta}_i(x) - \theta_i)$ and operators

$$P_{a} = \sum_{x} E_{x}^{1/2} L(a) \rho_{\theta_{1},\theta_{2}}^{1/2} \otimes |x\rangle \langle x|_{A},$$
$$Q_{b} = \sum_{x} E_{x}^{1/2} \rho_{\theta_{1},\theta_{2}}^{1/2} T(b) \otimes |x\rangle \langle x|_{A}.$$

Then $\langle b | a \rangle = \operatorname{Re} \left(\operatorname{Tr}_{SA}(Q_b^{\dagger} P_a) \right)$ where we have included the \sum_x as a trace over the ancillary space A for convenience. Now one uses the Cauchy-Schwarz inequality $|\operatorname{Tr}(Q_b^{\dagger} P_a)|^2 \leq \operatorname{Tr}(Q_b^{\dagger} Q_b)\operatorname{Tr}(P_a^{\dagger} P_a)$. We can write

$$\operatorname{Tr}\left(Q_{b}Q_{b}^{\dagger}\right) = \left\langle b\right|\Sigma\left|b\right\rangle, \ \operatorname{Tr}\left(P_{a}^{\dagger}P_{a}\right) = \left\langle a\right|F\left|a\right\rangle$$

We can thus derive the inequality $|\langle a|b\rangle|^2 \leq \langle b|\Sigma|b\rangle \langle a|F|a\rangle$ for all vectors a, b, or

$$\forall b, \ \langle b | \Sigma | b \rangle \geq \max_{a} \frac{|\langle a | F^{1/2} F^{-1/2} | b \rangle|^2}{\langle a | F | a \rangle} = \langle b | F^{-1} | b \rangle,$$

by taking $|a\rangle = F^{-1} |b\rangle$ and normalized vector $|b\rangle$, thus leading to $\Sigma \geq F^{-1}$. From $\Sigma \geq F^{-1}$ it follows that $\operatorname{Var}(\tilde{\theta}_1) + \operatorname{Var}(\tilde{\theta}_2) \geq \operatorname{Tr}(F^{-1})$.