Efficiency of Exponentiality Tests Based on a Special Property of Exponential Distribution

Nikitin Ya. Yu.^{\$\display\$,†,1}, and Volkova K. Yu.^{\$\display\$}

- Saint-Petersburg State University, 7/9 Universitetskaya nab.,
 Saint-Petersburg, 199034 Russia.
- [†] National Research University Higher School of Economics, Souza Pechatnikov, 16, St. Petersburg 190008, Russia

Abstract

New goodness-of-fit tests for exponentiality based on a particular property of exponential law are constructed. Test statistics are functionals of U-empirical processes. The first of these statistics is of integral type, the second one is a Kolmogorov type statistic. We show that the kernels corresponding to our statistics are non-degenerate. The limiting distributions and large deviations of new statistics under the null hypothesis are described. Their local Bahadur efficiency for various parametric alternatives is calculated and is compared with simulated powers of new tests. Conditions of local optimality of new statistics in Bahadur sense are discussed and examples of "most favorable" alternatives are given. New tests are applied to reject the hypothesis of exponentiality for the length of reigns of Roman emperors which was intensively discussed in recent years.

Keywords: testing of exponentiality, large deviations, U-statistics, Bahadur efficiency.

2010 Mathematics Subject Classification: 60F10, 62F03, 62G20, 62G30.

1 Introduction

The general problem of exponentiality testing is stated as follows. Let X_1, \ldots, X_n be nonnegative independent observations having a continuous distribution function (df) F and a density f. We wish to test the composite null-hypothesis $H_0: F(x)$ is a df of an exponential law with density $f(x) = \lambda e^{-\lambda x}, x \geq 0$, where $\lambda > 0$ is an unknown scale parameter, against the following alternative: F is a df of a nonexponential law.

There exist numerous tests of exponentiality based on various ideas [2], [4], [6], [8], [13], [29]. Among them a good few tests are based on characterizations. This is a relatively

¹Corresponding author, e-mail yanikit47@gmail.com

fresh idea which manifests growing popularity in goodness-of-fit testing, and in particular, in exponentiality testing, see, e.g., [3], [7], [12], [16], [18], [27], [31], [37], [40], [42].

Recently Noughabi and Arghami proved and used in [40, Theor.1] the following "characterization" of exponential law for testing of exponentiality:

Let X_1, X_2 be two independent identically distributed nonnegative rv's having a continuous df F. Then $Y = X_1/X_2$ has the df $F_{(2,2)}$ if and only if F is exponential. Here $F_{(2,2)}$ is the df of Fisher distribution with 2 and 2 degrees of freedom so that

$$F_{(2,2)}(y) = \frac{y}{1+y}, \ y \ge 0.$$

In fact this property is not the proper characterization of exponential law. This is known since the paper of Kotlarski [23] which was preceded by the work of Mauldon [26]. In particular, Kotlarski gave three examples of non-exponential densities for X_1 and X_2 under which the distribution of Y is still $F_{2,2}$. These three densities are

$$\lambda x^{-2} \exp(-\lambda x^{-1}) \mathbf{1}\{x > 0\}, \quad (1 + x^2)^{-\frac{3}{2}} \mathbf{1}\{x > 0\}, \quad \text{and} \quad x(1 + x^2)^{-\frac{3}{2}} \mathbf{1}\{x > 0\}.$$

Presumably Noughabi and Arghami got the erroneous result because of inaccurate application of the characterization result of Kotz and Steutel [24]. The same concerns item iii) of their Theorem 1 in [40].

However, one can build the statistical tests based on properties of distributions which are not the proper characterizations as well. Of course, this will lead to inconsistency of such tests against *certain* alternatives. But many famous tests well known in statistical practice are inconsistent against certain *special* alternatives, for instance, the chi-square test, the Wilcoxon test (and many other rank tests), the Gini test, and even the likelihood ratio test.

Moreover, according to the usual concepts of testing statistical hypotheses, the evidence can be sufficient only for the rejection of the null-hypothesis H_0 . On the contrary, its definitive acceptance is hardly possible but any new test "failing to reject" H_0 gradually brings the statistician to the perception of the validity of H_0 .

The aim of the present paper is to test the hypothesis H_0 using the same property of exponential law as used in [40] and formulated above. We will construct two test statistics which turn out to be quite sensitive and efficient. We justify it by calculation of their local Bahadur efficiency against common alternatives and by simulation of their power.

Consider instead of the standard empirical df

$$F_n(t) = n^{-1} \sum_{i=1}^n \mathbf{1}\{X_i < t\}, t \ge 0,$$

the U-empirical df

$$H_n(t) = \frac{1}{n(n-1)} \sum_{1 \le i < j \le n} \left(\mathbf{1} \left\{ \frac{X_i}{X_j} < t \right\} + \mathbf{1} \left\{ \frac{X_j}{X_i} < t \right\} \right).$$

It is known that the properties of U-empirical df's are similar to the properties of usual empirical df's, see [11], [15]. Hence for large n and under H_0 the df H_n should be close to Fisher's df $F_{(2,2)}$, and we can measure their closeness using some test statistics.

We suggest two scale-invariant statistics

$$W_n = \int_0^\infty \left(\frac{t}{1+t} - H_n(t)\right) \mu e^{-\mu t} dt, \mu > 0, \tag{1}$$

$$D_n = \sup_{t \ge 0} | \frac{t}{1+t} - H_n(t) |, \qquad (2)$$

assuming that their large absolute values are critical. We have inserted the exponential weight with some indefinite value of $\mu > 0$ under the sign of integral in order to guarantee its convergence but for brevity we omit μ in the notation of statistic.

We discuss the limiting distributions of these statistics under the null hypothesis and calculate their efficiencies against common alternatives. We use the notion of local exact Bahadur efficiency (BE) [5], [30], as the statistic D_n has the nonnormal limiting distribution, and hence the Pitman approach to the calculation of efficiency is not applicable. However, it is known that the local BE and the limiting Pitman efficiency usually coincide, see [43], [30].

The large deviation asymptotics is the key tool for the evaluation of the exact BE, and we address this question using the results of [34] and [32]. Finally, we study the conditions of local optimality of our tests and describe the "most favorable" alternatives for them.

We present the simulated powers of new tests and enlarge the paper by the example of application to real data. Namely, as an application of new exponentiality tests, we examine the interesting question on the durations of reigns for Roman emperors discussed by Khmaladze and his coauthors [19], [20]. Our tests firmly reject the hypothesis of exponentiality, and this contradicts the findings of Khmaladze and his team, see also [9] and [38].

We stress that usually in the papers on testing based on characterizations one uses the equality in distribution of two statistics T_1 and T_2 :

$$T_1(X_1,\ldots,X_k) \stackrel{d}{=} T_2(X_1,\ldots,X_m)$$

which characterizes the family of distributions or some specific property, e.g., symmetry of distribution. But in our paper we use a $different\ relation$ when a certain statistic has

the prescribed distribution, and this characterizes or strongly restraints the distribution of the sample. It seems probable that other tests of fit can be build on the ground of this apparently new approach.

2 Integral statistic W_n .

2.1 Limiting properties of statistic W_n .

The statistic W_n is exactly the *U*-statistic of degree 2 with the centered kernel

$$\Phi(X,Y) = 1 - \mu e^{\mu} E_1(\mu) - \frac{1}{2} e^{-\mu \frac{X}{Y}} - \frac{1}{2} e^{-\mu \frac{Y}{X}},$$

where

$$E_1(\mu) = Ei(1,\mu) = \int_1^\infty e^{-\mu t} t^{-1} dt, \ Re \ \mu > 0,$$

is the exponential integral, see [1, Ch.5].

Let X, Y be independent rv's from the standard exponential distribution. To prove that the kernel $\Phi(X, Y)$ is non-degenerate, let us calculate its projection $\varphi_{\mu}(s)$. For a fixed $X = s, s \ge 0$ we have:

$$\varphi_{\mu}(s) := E(\Phi(X,Y) \mid X = s) = 1 - \mu e^{\mu} E_1(\mu) - \frac{1}{2} E e^{-\mu \frac{s}{Y}} - \frac{1}{2} E e^{-\mu \frac{Y}{s}}.$$

After some computations we find that the projection $\varphi_{\mu}(s)$ is equal to

$$\varphi_{\mu}(s) = 1 - \mu e^{\mu} E_1(\mu) - \sqrt{\mu s} K_1(2\sqrt{\mu s}) - \frac{s}{2(\mu + s)}.$$

where $K_1(y)$ is the modified Bessel function of the second kind.

The mean of this projection is equal to zero. Its variance under H_0 and for arbitrary value of $\mu > 0$ equals $\Delta_W^2(\mu) = E\varphi_\mu^2(X)$, it is positive and can be obtained using numerical methods (see Fig. 1), according to the formula

$$\Delta_W^2(\mu) = \int_0^\infty \varphi_\mu^2(s) e^{-s} ds.$$

Therefore the kernel Φ is centered and non-degenerate. We can apply Hoeffding's theorem on asymptotic normality of U-statistics, see [14], [22], which implies the following result:

Theorem 1. Under null hypothesis as $n \to \infty$ the statistic $\sqrt{n}W_n$ is asymptotically normal so that

$$\sqrt{n}W_n \stackrel{d}{\longrightarrow} \mathcal{N}(0, 4\Delta_W^2(\mu)).$$

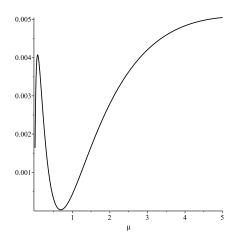


Figure 1: Plot of the function $\Delta_W^2(\mu)$.

The (logarithmic) large deviation asymptotics of the sequence of statistics W_n under H_0 follows from the following result. It was derived using the theorem on large deviations (see again [34], [32]), applied to the centered, bounded and non-degenerate kernel Φ .

Theorem 2. For a > 0 under H_0 one has

$$\lim_{n \to \infty} n^{-1} \ln \mathbb{P}(W_n > a) = -f_W(a),$$

where the function f_W is continuous for sufficiently small a > 0, and

$$f_W(a) = \frac{a^2}{8\Delta_W^2(\mu)}(1 + o(1)), \text{ as } a \to 0.$$

2.2 Some notions from Bahadur theory

Suppose that under the alternative H_1 the observations have the df $G(\cdot, \theta)$ and the density $g(\cdot, \theta)$, $\theta \geq 0$, such that $G(\cdot, 0)$ is the exponential df with some scale parameter. The measure of Bahadur efficiency (BE) for any sequence $\{T_n\}$ of test statistics is the exact slope $c_T(\theta)$ describing the rate of exponential decrease for the attained level under the alternative df $G(\cdot, \theta)$. According to Bahadur theory [5], [30] the exact slopes may be found by using the following Proposition.

Proposition. Suppose that two following conditions hold:

$$a) T_n \xrightarrow{\mathbb{P}_{\theta}} b(\theta), \theta > 0,$$

 $where \ -\infty < b(\theta) < \infty, \ and \ \xrightarrow{\mathbb{P}_{\theta}} \ denotes \ convergence \ in \ probability \ under \ G(\cdot \ ; \theta);$

b)
$$\lim_{n \to \infty} n^{-1} \ln \mathbb{P}_{H_0} (T_n \ge t) = -f_T(t)$$

for any t in an open interval I, on which f_T is continuous and $\{b(\theta), \theta > 0\} \subset I$. Then

$$c_T(\theta) = 2 f_T(b(\theta)).$$

We have already found the large deviation asymptotics necessary for b). In order to evaluate the exact slope it remains to verify the condition a) of this Proposition which represents some form of the Law of Large Numbers under the alternative.

Note that the exact slopes for any θ satisfy the inequality (see [5], [30])

$$c_T(\theta) \le 2KL(\theta),\tag{3}$$

where $KL(\theta)$ is the Kullback-Leibler "distance" between the alternative and the null-hypothesis H_0 . In our case H_0 is composite, hence for any alternative density $g_j(x,\theta)$ one has

$$KL_{j}(\theta) = \inf_{\lambda > 0} \int_{0}^{\infty} \ln \left[g_{j}(x, \theta) / \lambda \exp(-\lambda x) \right] g_{j}(x, \theta) \ dx. \tag{4}$$

This quantity can be easily calculated as $\theta \to 0$ for particular alternatives. According to (3), the local BE of the sequence of statistics T_n is defined as

$$e^{B}(T) = \lim_{\theta \to 0} \frac{c_{T}(\theta)}{2KL(\theta)}.$$

2.3 Local Bahadur efficiency of W_n .

Notation 1. Denote by \mathcal{G} the class of densities $g(\cdot, \theta)$ with the df's $G(\cdot, \theta)$, $\theta \geq 0$, which satisfy the regularity conditions from [30, Ch.6] with possibility to differentiate with respect to θ under the integral sign in all appearing integrals.

We present the following alternatives against exponentiality which will be considered for both tests in this paper:

i) Weibull distribution with the density

$$g_1(x,\theta) = (1+\theta)x^{\theta} \exp(-x^{1+\theta}), \theta \ge 0, x \ge 0;$$

ii) Gamma distribution with the density

$$g_2(x,\theta) = \frac{x^{\theta}}{\Gamma(\theta+1)}e^{-x}, \theta \ge 0, x \ge 0;$$

iii) exponential mixture with negative weights (EMNW(β)) (see [17])

$$g_3(x) = (1+\theta)e^{-x} - \theta\beta e^{-\beta x}, \theta \in \left[0, \frac{1}{\beta - 1}\right], \beta > 1, x \ge 0;$$

iv) exponential distribution with the resilience parameter, or the Verhulst distribution (see [25, p.333]) with the density

$$g_4(x,\theta) = (1+\theta)\exp(-x)(1-\exp(-x))^{\theta}, \theta \ge 0, x \ge 0.$$

From (4) one can find the Kullback-Leibler "distance" for each alternative as $\theta \to 0$:

$$KL_1(\theta) \sim \frac{\pi^2}{12}\theta^2; \quad KL_2(\theta) \sim \left(\frac{\pi^2}{12} - \frac{1}{2}\right)\theta^2;$$

$$KL_3(\theta) \sim \frac{(\beta - 1)^4}{2\beta^2(2\beta - 1)}\theta^2; \quad KL_4(\theta) \sim \left(\frac{\pi^2}{6} - \frac{\pi^4}{72}\right)\theta^2. \tag{5}$$

For statistic W_n we can derive the following asymptotics as $\theta \to 0$ from [33].

Lemma 1. For a given alternative density $g(x,\theta)$ from the class \mathcal{G} (see Notation 1) under condition $\int_0^\infty |g_{\theta\theta}''(x,0)| dx < \infty$ we get

$$b_W(\theta) \sim 2\theta \int_0^\infty \varphi_\mu(x)h(x)dx$$
, where $h(x) = g'_\theta(x,0)$.

We take $\mu = 2$ for definiteness in the exponential weight $\mu e^{-\mu t}$, so for this case the variance is $\Delta_W^2(2) = 0.0028$. Using (2.3) we gather in Table 1 the values of function $b_W(\theta)$, local exact slopes as $\theta \to 0$ and local BE for statistics W_n . In the case of the third alternative EMNW we take the value $\beta = 3$ as in the recent paper [27]. All this was obtained using the MAPLE package. We observe here remarkably high values of local BE

Table 1: Local Bahadur efficiency for $W_n, \mu = 2$ with $\Delta_W^2(\mu) = 0.0028$.

Alternative	$b_W(\theta)$	$c_W(\theta)$	Efficiency
Weibull	$0.123 \ \theta$	$1.357 \ \theta^2$	0.825
Gamma	$0.081 \ \theta$	$0.590 \ \theta^2$	0.915
EMNW $(\beta = 3)$	$0.056 \ \theta$	$0.284 \ \theta^2$	0.800
Verhulst	$0.078 \ \theta$	$0.541 \ \theta^2$	0.927

for common alternatives.

In Table 2 we present the simulated powers for our alternatives when $\mu = 2$. The simulations have been performed for n = 100 with 10,000 replicates for the appropriate significance level α .

Table 2: Simulated	powers for	statistic	$ W_n $	$, \mu = 2.$
--------------------	------------	-----------	---------	---------------

Alternative	θ	$\alpha = 0.1$	$\alpha = 0.05$	$\alpha = 0.01$
Weibull	0.5	0.999	0.997	0.985
	0.25	0.822	0.717	0.499
Gamma	0.5	0.922	0.856	0.669
	0.25	0.506	0.366	0.186
EMNV $(\beta = 3)$	0.5	0.997	0.992	0.959
	0.25	0.513	0.378	0.193
Verhulst	0.5	0.890	0.804	0.600
	0.25	0.467	0.333	0.161

Note that there is no theoretical reasons for closeness of local efficiencies to the powers. However, if we take, for instance, the "realistic" values $\theta = 0.5$ and $\alpha = 0.05$, then the ordering of tests is similar under both criteria. At the same time, the local BE under Weibull and Gamma alternatives has been calculated for many tests of exponentiality, see, e.g., [31], [35], [37], [38], [39], [36], [27]. It can be supposed that our test statistic W_n is probably more efficient than the tests considered in these papers. So we may hope that the new test based on W_n is able to reject the exponentiality hypothesis when the other tests are unfit for it. See section 4 below for partial confirmation of this.

3 Kolmogorov-type statistic D_n

Now we consider the Kolmogorov type statistic (2). For fixed t the difference $\frac{t}{1+t} - H_n(t)$ is a family of U-statistics with the kernel Ξ depending on $t \ge 0$:

$$\Xi(X_i, X_j; t) = \frac{t}{1+t} - \frac{1}{2} \mathbf{1} \{ \frac{X_i}{X_i} < t \} - \frac{1}{2} \mathbf{1} \{ \frac{X_j}{X_i} < t \}.$$

Let X, Y be independent rv's with standard exponential distribution. The projection of this kernel $\xi(s;t)$ for fixed $t \geq 0$ has the form:

$$\xi(s;t) := E(\Xi(X,Y;t) \mid X = s) = \frac{t}{1+t} - \frac{1}{2}\mathbb{P}(\frac{s}{Y} < t) - \frac{1}{2}\mathbb{P}(\frac{Y}{s} < t).$$

After simple calculations we get the expression for the family of projections:

$$\xi(s;t) = \frac{t}{1+t} - \frac{1}{2}e^{-\frac{s}{t}} + \frac{1}{2}e^{-st} - \frac{1}{2}.$$
 (6)

It is easy to see that $E(\xi(X;t)) = 0$. The variance of this projection $\delta^2(t) = E\xi^2(X;t)$ under H_0 is given by

$$\delta^{2}(t) = \frac{t(t-1)^{2}(t^{2}+3t+1)}{4(t+1)^{2}(t+2)(t^{3}+(t+1)^{3})}.$$

Hence,

$$\delta^2 = \sup_{t>0} \delta^2(t) \approx 0.00954.$$

This value will be important in the sequel when calculating the large deviation asymptotics.

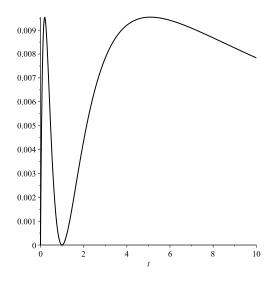


Figure 2: Plot of the function $\delta^2(t)$

The limiting distribution of the statistic D_n is unknown. Using the methods of [41], one can show that the U-empirical process

$$\eta_n(t) = \sqrt{n} \left(\frac{t}{1+t} - H_n(t) \right), \ t \ge 0,$$

weakly converges in $D(0, \infty)$ as $n \to \infty$ to certain centered Gaussian process $\eta(t)$ with calculable covariance. Then the sequence of statistics $\sqrt{n}D_n$ converges in distribution to $\sup_{t\geq 0} |\eta(t)|$. Currently we are not able to find explicitly its distribution. Hence it is reasonable to determine the critical values for statistics D_n by simulation.

Table 3 shows the critical values of the null distribution of D_n for significance levels $\alpha = 0.1, 0.05, 0.01$ and specific sample sizes n. Each entry is obtained by using the Monte-Carlo simulation methods with 10,000 replications.

Now we obtain the logarithmic large deviation asymptotics of the sequence of statistics D_n under H_0 . The family of kernels $\{\Xi(X,Y;t),t\geq 0\}$ is not only centered but also

Table 3: Critical values for the statistic D_n .

n	0.1	0.05	0.01
10	0.14	0.16	0.20
20	0.09	0.10	0.13
30	0.07	0.08	0.10
40	0.06	0.07	0.09
50	0.05	0.06	0.07
100	0.04	0.04	0.05

bounded. Using the results from [32] on large deviations for the supremum of nondegenerate U-statistics, we obtain the following result.

Theorem 3. For a > 0 under H_0

$$\lim_{n \to \infty} n^{-1} \ln \mathbb{P}(D_n > a) = -f_D(a),$$

where the function f_D is continuous for sufficiently small a > 0, moreover

$$f_D(a) = \frac{a^2}{8\delta^2}(1 + o(1)) \sim 13.103a^2$$
, as $a \to 0$.

3.1 Local Bahadur efficiency of D_n

Lemma 2. For a given alternative density $g(x,\theta)$ from the class \mathcal{G} (see Notation 1) we have

$$b_D(t,\theta) \sim 2\theta \int_0^\infty \xi(x;t)h(x)dx$$
, where $h(x) = g'_{\theta}(x,0)$.

Proof. By the Glivenko-Cantelli theorem for U-statistics [15] the limit in probability under the alternative for statistics D_n is equal to

$$b_D(t,\theta) = \frac{t}{1+t} - \mathbb{P}_{\theta}(\frac{X}{V} < t).$$

Then as $\theta \to 0$

$$b_D(t,\theta) = \frac{t}{1+t} - \int_0^\infty g(y,\theta) dy \int_0^{yt} g(x,\theta) dx \sim b_D(t,0) + b_D'(t,0) \cdot \theta.$$

It is easily seen that for $f(x) = e^{-x}$, $x \ge 0$,

$$J(0) = 0,$$

$$J'(0) = -\int_0^\infty h(y)dy \int_0^{yt} f(x)dx - \int_0^\infty f(y)dy \int_0^{yt} h(x)dx.$$

Changing the order of integration in the second integral we see that:

$$J'(0) = -\int_0^\infty F(yt)h(y)dy - \int_0^\infty h(x)dx \int_{x/t}^\infty f(y)dy = -\int_0^\infty h(y) \left(F(yt) + 1 - F(y/t)\right)dy =$$
$$= 2\int_0^\infty \xi(x;t)h(x)dx.$$

Therefore

$$b_D(\theta) := \sup_{t>0} |b_D(t,\theta)| \sim \sup_{t>0} |2\theta \int_0^\infty \xi(x;t)h(x)dx|.$$

We can find the asymptotics of $b_D(\theta)$ for each alternative as $\theta \to 0$:

$$b_D^1(\theta) := \sup_{t \ge 0} \left| -\frac{t \ln(t)}{(t+1)^2} \theta \right| \sim 0.2239\theta,$$

$$b_D^2(\theta) := \sup_{t \ge 0} \left| \frac{(t-1) \ln(t+1) - t \ln(t)}{(t+1)} \theta \right| \sim 0.1468\theta,$$

$$b_D^3(\theta) := \sup_{t \ge 0} \left| \frac{(\beta-1)^2 t (t-1)}{(t+1)(\beta+t)(t\beta+1)} \theta \right| = \sup_{t \ge 0} \left| \frac{4t (1-t)}{(t+1)(t+3)(3t+1)} \theta \right| =$$

$$= 0.1056 \cdot \theta \text{ under } \beta = 3,$$

$$b_D^4(\theta) \sim 0.1406\theta.$$

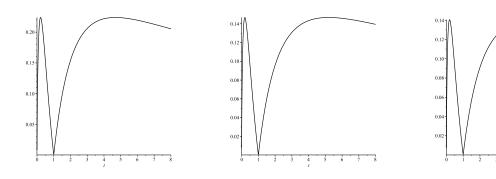


Figure 3: Plot of the function Figure 4: Plot of the function Figure 5: Plot of the func $b_D^1(t,\theta)$ tion $b_D^4(t,\theta)$

We cannot find the explicit formula for $b_D^4(t,\theta)$, and are forced to evaluate the maximal value of the $b_D^4(\theta)$ by using the numerical methods with MAPLE package. Again using (5) we present in Table 4 the values of exact slopes when $\theta \to 0$ and the local Bahadur efficiencies against our four alternatives for statistics D_n .

We see that the efficiency is reasonably high in all four examples. Moreover, it is $much\ higher$ than usual values of efficiency for Kolmogorov test. In Table 5 we present the simulated powers for our four alternatives. Again the simulations have been performed for n=100 with 10,000 replicates.

Table 4: Local Bahadur efficiency for D_n .

Alternative	$c_D(\theta)$	Efficiency
Weibull	$1.313 \ \theta^2$	0.798
Gamma	$0.564 \ \theta^{2}$	0.875
EMNW $(\beta = 3)$	$0.292 \ \theta^2$	0.821
Verhulst	$0.518 \ \theta^2$	0.886

Table 5: Simulated powers for statistic D_n .

Alternative	θ	$\alpha = 0.1$	$\alpha = 0.05$	$\alpha = 0.01$
Weibull	0.5	0.999	0.997	0.976
	0.25	0.809	0.712	0.452
Gamma	0.5	0.914	0.845	0.622
	0.25	0.489	0.361	0.155
$EMNV(\beta = 3)$	0.5	0.996	0.991	0.941
	0.25	0.504	0.382	0.171
Verhulst	0.5	0.883	0.797	0.552
	0.25	0.454	0.330	0.136

4 Application to real data

In this section we apply our tests to an interesting real data example. We examine the data on the lengths of rule for Western Roman Emperors by chronology of Kienast [21] as the most precise. We consider two periods of this chronology: the period historians call "decline and fall", taken conditionally from Nerva (reign: 96 - 98 AD) to Theodosius I (reign: 379 - 395 AD) with n = 53 and full period in data extending back to the first Roman Emperor, Augustus (reign: 27 BC - 14 AD), to Theodosius I with n = 76. The chronology shows the dates of ascent and abdication (or death). In the cases where exist no specific day of month we select a mid-points as it was done in [20] and [19].

In these papers the authors came to the surprising agreement of data with the exponential distribution. However, they used *only one* test for exponentiality of Kolmogorov type proposed by Haywood and Khmaladze [10], [19], [20]. This test is probably not sensitive enough, and the single agreement with the exponentiality stated by these authors does not convince us in the validity of H_0 . First evidence that exponentiality fails for this data appeared in [38].

It is interesting to apply our new tests of exponentiality to this challenging problem.

We were based on 10,000 simulations of exponential data and calculated the p-values of new statistics W_n with $\mu = 2$ and D_n understanding them as the probability, under the assumption of exponentiality hypothesis H_0 , of obtaining a result equal to or more extreme than what was actually observed when calculating the test statistics. We got that for n = 76 all p-values are less than 10^{-4} , and in case of n = 53 we got the following p-values:

	n = 53		n=7	6
test	$ W_n , \mu = 2$	D_n	$ W_n , \mu = 2$	D_n
value	0.048	0.095	0.050	0.096
<i>p</i> -value	0.0011	0.0019	$< 10^{-4}$	$< 10^{-4}$

The smaller is the p-value, the more compelling is the evidence that the alternative should be accepted. Therefore we conclude that all our tests strongly reject the exponentiality of this data with the attained significance level less than $\alpha = 0.002$.

In the recent paper by El-Barmi and McKeague [9] the authors used for the sample of durations of reigns of Roman Emperors their new test on the ordering of distributions of several independent samples. Let say that the rv X_1 with df F_1 is stochastically larger than the rv X_2 with df F_2 , if $F_1(x) \geq F_2(x)$ for all x. It is denoted as $F_1 \succ F_2$. The authors of [9] supposed that the three periods of history of Roman Empire which usually are called the Principate (27 BC - 235 AD), the Crisis of III century (235 AD - 284 AD) and the Dominate(285 AD - 395 AD) consists of independent but non-identically distributed periods of reign with df's F_1 , F_2 and F_3 , which are probably non-exponential. Actually their test witnesses in favor of the hypothesis: Dominate \succ Principate \succ Crisis, or equivalently $F_3 \succ F_1 \succ F_2$ and most probably does not support the hypothesis of exponentiality, too.

We tried also other tests of exponentiality. The hypothesis is steadily rejected for the full sample of 76 Emperors in virtue of the Moran [28], chi-square, Gini and Lilliefors [36] tests. In the case of smaller sample n=53, which corresponds to the "decline and fall," of the Roman Empire, the agreement with exponentiality appears more often. However, the Moran test still rejects the exponentiality, and our two tests proposed above also append their contribution to rejection of the hypothesis under discussion.

5 Conditions of local asymptotic optimality

In this section we are interested in conditions of local asymptotic optimality (LAO) in Bahadur sense for both sequences of statistics W_n and D_n . This means to describe the local structure of the alternatives for which the given statistic has maximal potential local efficiency so that the relation

$$c_T(\theta) \sim 2KL(\theta)$$
, as $\theta \to 0$,

holds (see [5], [30], [35], [33]). Such alternatives form the so-called domain of LAO for the given sequence of statistics $\{T_n\}$.

Let again consider the densities $g(\cdot, \theta)$ with the df's $G(\cdot, \theta)$ from the class \mathcal{G} (see Notation 1). Define the functions

$$H(x) = \frac{\partial}{\partial \theta} G(x, \theta) \mid_{\theta=0}, \quad h(x) = \frac{\partial}{\partial \theta} g(x, \theta) \mid_{\theta=0}.$$

Suppose also that for G from \mathcal{G} the following regularity conditions hold:

$$h(x) = H'(x), x \ge 0, \quad \int_0^\infty h^2(x)e^x dx < \infty,$$

 $\frac{\partial}{\partial \theta} \int_0^\infty xg(x,\theta)dx \mid_{\theta=0} = \int_0^\infty xh(x)dx.$

It is easy to show, see also [35], that under these conditions

$$2KL(\theta) \sim \left[\int_0^\infty h^2(x)e^x dx - \left(\int_0^\infty xh(x)dx\right)^2\right]\theta^2$$
, as $\theta \to 0$.

5.1 LAO conditions for W_n

Now consider the integral statistic W_n with the kernel $\Phi(X,Y)$ and its projection $\varphi_{\mu}(x)$ from (2.1). Let us introduce the auxiliary function

$$h_0(x) = h(x) - (x-1)\exp(-x) \int_0^\infty uh(u)du.$$
 (7)

Simple calculations show that

$$\int_0^\infty h^2(x)e^x dx - \left(\int_0^\infty xh(x)dx\right)^2 = \int_0^\infty h_0^2(x)e^x dx,\tag{8}$$

$$\int_0^\infty \varphi_\mu(x)h(x)dx = \int_0^\infty \varphi_\mu(x)h_0(x)dx. \tag{9}$$

Using the asymptotics from Lemma 1, we get that the local BE takes the form

$$e^{B}(W) = \lim_{\theta \to 0} \frac{\left(b_{W}(\theta)\right)^{2}}{8\Delta_{W}^{2}(\mu)KL(\theta)} =$$

$$= \left(\int_{0}^{\infty} \varphi_{\mu}(x)h_{0}(x)dx\right)^{2} / \left(\int_{0}^{\infty} \varphi_{\mu}^{2}(x)e^{-x}dx \cdot \int_{0}^{\infty} h_{0}^{2}(x)e^{x}dx\right).$$

Therefore the distributions with $h(x) = e^{-x}(C_1\varphi_{\mu}(x) + C_2(x-1))$ for some constants $C_1 > 0$ and C_2 form the LAO domain in the class \mathcal{G} .

The simplest example of such alternative density is

$$g(x,\theta) = e^{-x} \left[1 + \theta (1 - \mu e^{\mu} E_1(\mu) - \sqrt{\mu x} K_1(\sqrt{\mu x}) - \frac{x}{2(\mu + x)}) \right]$$

for small $\theta > 0$.

5.2 LAO conditions for D_n

Now let us consider the Kolmogorov type statistic D_n with the family of kernels Ξ and their projections $\xi(x;t)$ from (6). After simple calculations we get

$$\int_0^\infty \xi(x;t)h(x)dx = \int_0^\infty \xi(x;t)h_0(x)dx, \quad \forall t \in [0,\infty).$$

For $h_0(x)$ defined in (7), using the asymptotics for $b_D(t,\theta)$ from Lemma 2 and from (8), the efficiency is equal to

$$e^{B}(D) = \lim_{\theta \to 0} \frac{\left(b_{D}(\theta)\right)^{2}}{\sup_{t \ge 0} \left(8\delta^{2}(t)\right) K L(\theta)}$$

$$= \sup_{t \ge 0} \left(\int_{0}^{\infty} \xi(x;t) h_{0}(x) dx\right)^{2} / \sup_{t \ge 0} \left(\int_{0}^{\infty} \xi^{2}(x;t) e^{-x} dx \cdot \int_{0}^{\infty} h_{0}^{2} e^{x} dx\right).$$

From Cauchy-Schwarz inequality we obtain that efficiency is equal to 1 if $h(x) = e^{-x}(C_3\xi(x;t_0) + C_4(x-1))$ for $t_0 = \operatorname{argmax}_{t\geq 0}\delta^2(t)$ and some constants $C_3 > 0$ and C_4 . The alternative densities having such function h(x) form the domain of LAO in the corresponding class. The simplest example is

$$g(x,\theta) = e^{-x} \left[1 + \theta \cdot \left(\frac{t_0}{1 + t_0} - \frac{1}{2} e^{-\frac{x}{t_0}} + \frac{1}{2} e^{-xt_0} - \frac{1}{2} \right) \right],$$

where

$$t_0 = \underset{t \ge 0}{\operatorname{argmax}} \left(\frac{t(t-1)(t^3 + 2t^2 - 2t - 1)}{4(t+1)^2(t+2)(t^3 + (t+1)^3)} \right) \approx \begin{bmatrix} 0.1963 \\ 5.0949. \end{bmatrix}$$

6 Conclusion

We have proposed in this paper two new tests of exponentiality which use a particular property of the exponential law but are not consistent against any alternative. In the same time they are rather sensitive against the deviations from exponentiality. This is sustained by their high local Bahadur efficiency and considerable power under common alternatives. Our tests were able to reject the exponentiality of the sample of reigns of Roman emperors which was claimed by Khmaladze and his coauthors in [10], [19], [20]. We hope that our tests will be useful in other delicate cases when one has to confirm the rejection of exponentiality hypothesis. Finally we have described the structure of "most favorable" alternatives to exponentiality under which our tests become locally optimal in Bahadur sense.

7 Acknowledgements

Research supported by grant RFBR No. 16-01-00258.

References

- [1] M. Abramowitz, I. A. Stegun, eds. Handbook of mathematical functions: with formulas, graphs, and mathematical tables. No. 55. Courier Corporation, 1964.
- [2] M. Ahsanullah, G. G. Hamedani. Exponential Distribution: Theory and Methods, NOVA Science, New York, 2010.
- [3] J. E. Angus. Goodness-of-fit tests for exponentiality based on a loss-of-memory type functional equation. J. Statist. Plann. Infer. 6(1982), N 3, 241 251.
- [4] S. Asher. A survey of tests for exponentiality, Commun. Stat.: Theory and Meth. 19(1990), N 5, 1811 1825.
- [5] R. R. Bahadur. Some limit theorems in statistics. SIAM, Philadelphia, 1971.
- [6] N. Balakrishnan, A. Basu. The exponential distribution: theory, methods and applications, Gordon and Breach, Langhorne, PA, 1995.
- [7] L. Baringhaus, N. Henze. Tests of fit for exponentiality based on a characterization via the mean residual life function, Stat. Papers, 41(2000), N 2, 225 236.
- [8] K. A. Doksum, B. S. Yandell. Tests of exponentiality. Handbook of Statistics 4, 1985, 579 612.
- [9] H. El Barmi, I. McKeague. Empirical likelihood-based tests for stochastic ordering. Bernoulli, 19(2013), N 1, 295-307.
- [10] J. Haywood, E.Khmaladze. On distribution-free goodness-of-fit testing of exponentiality. J. of Econometrics, **143**(2008), N 1, 5-18.
- [11] R. Helmers, P. Janssen, R. Serfling. Glivenko-Cantelli properties of some generalized empirical DF's and strong convergence of generalized L-statistics. Probab. Theory Relat. Fields, **79**(1988), 75–93.
- [12] N. Henze, S. G. Meintanis. Goodness-of-fit tests based on a new characterization of the exponential distribution, Commun. Stat.: Theory and Meth. 31(9) (2002), 1479 – 1497.
- [13] N. Henze, S. G. Meintanis. Recent and classical tests for exponentiality: a partial review with comparisons, Metrika **61**(2005), 29-45.
- [14] W. Hoeffding. A class of statistics with asymptotically normal distribution. Ann. Math. Statist., 19(1948), 293-325.

- [15] P. L. Janssen. Generalized empirical distribution functions with statistical applications. Limburgs Universitair Centrum, Diepenbeek, 1988.
- [16] H. M. Jansen van Rensburg, J. W. H. Swanepoel. A class of goodness-of-fit tests based on a new characterization of the exponential distribution, J. Nonparametr. Stat. 20(2008), N 6, 539 – 551.
- [17] V. Jevremović. A note on mixed exponential distribution with negative weights, Stat. Probab. Lett. **11**(1991), N 3, 259-265.
- [18] M. Jovanović, B. Milošević, Y.Y. Nikitin, M. Obradović, K. Y. Volkova. Tests of exponentiality based on Arnold – Villasenor characterization and their efficiencies. Computat. Statist. Data Anal., 90(2015), 100-113.
- [19] E. Khmaladze, R. Brownrigg, J. Haywood. Brittle power: On Roman Emperors and exponential lengths of rule. Stat. Probab. Lett. **77**(2007), 12481257.
- [20] E. V. Khmaladze. Statistical methods with applications to demography and life insurance. Chapman and Hall/CRC, 2013, 242 pp.
- [21] D. Kienast. Römische Kaisertabelle: Grundzüge römischen Kaiserchronologie. Wissenschaftliche Buchgesellschaft, Darmstadt, 1990.
- [22] V. S. Korolyuk, Yu. V. Borovskikh. Theory of U-statistics. Kluwer, Dordrecht, 1994.
- [23] I. Kotlarski. On characterizing the Gamma and the Normal distribution. Pacific J. of Mathem., **20**(1967), N 1, 69 76.
- [24] S. Kotz, F. W. Steutel. Note on a characterization of exponential distributions. Stat. and Probab. Letters 6(1988), 201-203.
- [25] A. Marshall, I. Olkin. Life distributions. New York: Springer, 2007.
- [26] J. G. Mauldon. Characterizing properties of statistical distributions, Quarterly Journal of Mathematics, Oxford Series, 7(1956), 155-160.
- [27] B. Milošević. Asymptotic efficiency of new exponentiality tests based on a characterization. Metrika, **79**(2016), N 2, 221-236.
- [28] P. A. P. Moran. The random division of an interval. J. Roy. Statist. Soc. B13(1951), 147-160.
- [29] P. Nabendu, J. Chun, R. Crouse. Handbook of exponential and related distributions for engineers and scientists, Chapman and Hall, 2002.

- [30] Ya. Nikitin. Asymptotic efficiency of nonparametric tests. Cambridge University Press, New York, 1995.
- [31] Ya. Yu. Nikitin. Bahadur efficiency of a test of exponentiality based on a loss of memory type functional equation. J. Nonparam. Stat. 6(1996), 13 26.
- [32] Ya. Yu. Nikitin. Large deviations of *U*-empirical Kolmogorov-Smirnov tests, and their efficiency. J. Nonparam. Stat., **22**(2010), 649 668.
- [33] Ya. Yu. Nikitin, I. Peaucelle. Efficiency and local optimality of distribution-free tests based on *U* and *V* statistics. Metron, **LXII**(2004), 185 200.
- [34] Ya. Yu. Nikitin, E. V. Ponikarov. Rough large deviation asymptotics of Chernoff type for von Mises functionals and *U*-statistics. Proc. of St. Petersburg Math. Society 7(1999), 124–167. Engl. transl. in AMS Transl., ser.2 203(2001), 107 - 146.
- [35] Ya. Yu. Nikitin, A. V. Tchirina. Bahadur efficiency and local optimality of a test for the exponential distribution based on the Gini statistic. Stat. Meth. and Appl., 5(1996), 163–175.
- [36] Ya. Yu. Nikitin, A. V. Tchirina. Lilliefors test for exponentiality: large deviations, asymptotic efficiency and conditions of local optimality. Math. Methods of Statistics, 16(2007), N 1, 16 - 24.
- [37] Ya. Yu. Nikitin, K. Yu. Volkova. Asymptotic efficiency of exponentiality tests based on order statistics characterization. Georgian Math. J. **17**(2010), N 4, 749 763.
- [38] Ya. Yu. Nikitin, I. K. Piskun. Testing exponentiality with application to historic data. Proceedings of Workshops on Inverse Problems, Data, Mathematical Statistics and Ecology. Kozlov, V., Ohlson, M., von Rosen, D.(eds). Linköping University Electronic Press. 2011, 59 65 Permanent link: http://liu.diva-portal.org/smash/get/diva2:431256/FULLTEXT02.pdf
- [39] Ya. Yu. Nikitin, K. Yu. Volkova. Exponentiality Tests Based on Ahsanullah's Characterization and their Efficiencies. Journ. of Mathem. Sciences, 204(2015), N 1, 42 54.
- [40] H. A. Noughabi, N. R. Arghami. Testing exponentiality based on characterizations of the exponential distribution. J. of Stat. Comp. and Simul., 81(2011), N 11, 1641 – 1651.
- [41] B. W. Silverman. Convergence of a class of empirical distribution functions of dependent random variables. Ann. Probab. **11**(1983), 745-751.

- [42] K.Y. Volkova. On asymptotic efficiency of exponentiality tests based on Rossberg's characterization. J. Math. Sci. (N.Y.) **167**(2010), N 4, 486494.
- [43] H. S. Wieand. A condition under which the Pitman and Bahadur approaches to efficiency coincide. Ann. Stat., 4(1976), 1003 1011.