2016 Google Scholar Metrics released: a matter of languages... and something else

Alberto Martín-Martín¹, Juan Manuel Ayllón¹, Enrique Orduña-Malea², Emilio Delgado López-Cózar¹

¹ EC3 Research Group: Evaluación de la Ciencia y de la Comunicación Científica, Universidad de Granada (Spain) ² EC3 Research Group: Evaluación de la Ciencia y de la Comunicación Científica, Universidad Politécnica de Valencia (Spain)

ABSTRACT

The 2016 edition of Google Scholar Metrics was released on July 15th 2016. There haven't been any structural changes respect to previous versions, which means that most of its limitations still persist. The biggest changes are the addition of five new language rankings (Russian, Korean, Polish, Ukrainian, and Indonesian) and elimination of two other language rankings (Italian and Dutch). In addition, for reasons still unknown, this new edition doesn't include as many working paper and discussion paper series as previous editions.

KEYWORDS

Google Scholar Metrics; Journal Rankings; H Index.



GOOGLE SCHOLAR DIGEST
Research on Google Scholar
Empirical evidences

Contra data non argumenta

EC3's Document Series: EC3 Working Papers Nº 22 Document History Version 1.0. 21st of July, 2016 Granada

Cite as

Martín-Martín, A.; Ayllón, J.M.; Orduña-Malea, E.; Delgado López-Cózar, E. (2016). 2016 Google Scholar Metrics released: a matter of languages. *EC3 Working Papers*, 22. 21st of July , 2016

Corresponding author

Emilio Delgado López-Cózar. edelgado@ugr.es

1. INTRODUCTION

We can only be delighted by the publication of the new edition of Google Scholar Metrics (GSM) (<u>Thursday</u>, <u>July 14</u>, <u>2016</u>,6:44 <u>PM</u>) (Figure 1). These fifteen days of delay respect to the release of the previous version in 2015 (<u>Thursday</u>, <u>June 25th</u>, <u>2015</u>, <u>12:16 PM</u>) were starting to worry us, but we see now that these worries were unfounded. This year, GSM has been the last product for journal evaluation through citation analysis to be updated: the new editions of the Journal Citation Reports, Journal Metrics, and the SCImago Journal Rank were released in June.

Figure 1. Top 19 publications in English according to Google Scholar Metrics 2016

Top publications - English Learn more

Publication	h5-index	h5-mediar
1. Nature	379	560
2. The New England Journal of Medicine	342	548
3. Science	312	464
4. The Lancet	259	418
5. Cell	224	339
6. Chemical Society reviews	224	329
7. Journal of the American Chemical Society	218	293
8. Proceedings of the National Academy of Sciences	215	286
9. Advanced Materials	201	301
10. Angewandte Chemie International Edition	198	276
11. Journal of Clinical Oncology	197	265
12. Physical Review Letters	196	282
13. Chemical Reviews	194	332
14. Nano Letters	192	270
15. JAMA	189	269
16. Nucleic Acids Research	184	345
17. Energy & Environmental Science	184	254
18. ACS Nano	180	243
19. Nature Genetics	179	267

As we said last year, we can only welcome that the American company has decided to keep supporting GSM, a free product which is also very different from traditional journal rankings. Competition is healthy, and scientists can only be pleased about this variety of search and ranking tools, especially when they are offered free of charge.

2. WHAT IS NEW IN GOOGLE SCHOLAR METRICS 2016?

There haven't been any structural changes in this new edition. The total number of publications that can be visualized in the 2016 rankings is 7,398. Now, however, since 1,664 of them (22.5%) are classified in more than one subject

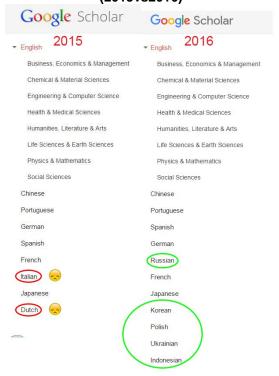
area, the number of unique publications is lower: 5,734. There are 12 language rankings, and inside the English rankings, there are 8 general categories and 262 unique subcategories. In this new edition, the subcategory "Corrosion", which was available in the previous edition under the general category "Chemical & Material Sciences", has been removed.

Table 1. Number of disciplines by subject area. Google Scholar Metrics 2008-2012, 2009-2013, 2010-2014, 2011-2015

		Nº of d	disciplines			
Subject Areas	2008-2012	2009-2013	2010-2014	2011-2015		
Physics & Mathematics	26	24	24	24		
Chemical & Material Sciences	20	19	19	18		
Engineering & Computer Science	59	58	58	58		
Health & Medical Sciences	72	69	69	69		
Life Sciences & Earth Sciences	41	39	39	39		
Humanities, Literature & Arts	28	26	26	26		
Business, Economics & Management	17	16	16	16		
Social Sciences	50	52	52	52		

The main differences respect to last year's version is the inclusion of five additional language rankings (Russian, Korean, Polish, Ukrainian, and Indonesian) and the removal of two language rankings: Italian, and Dutch (Figure 2). The addition of new language rankings is welcome as they enrich the product. That's why we don't understand why they decided to remove the Italian and Dutch rankings.

Figure 2. Screenshots of the left-side navigation bar in Google Scholar Metrics (2015vs2016)



Publication

Publication

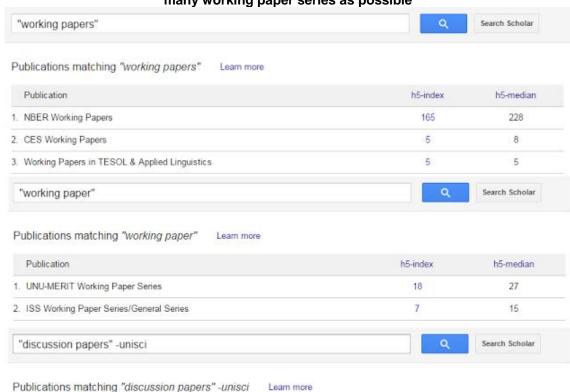
Discussion Papers

"discussion paper"

Publications matching "discussion paper"

1. Discussion paper/Tinbergen Institute

Another important change in this new version of Google Scholar Metrics is the removal of many Working Papers and Discussion Papers series. If users search <u>"working papers"</u>, <u>"discussion papers"</u>, <u>"working paper"</u>, or <u>"discussion paper"</u> in GSM's search box, they will only get 7 results in total.



h5-index

2

h5-index

16

h5-median

2

Search Scholar

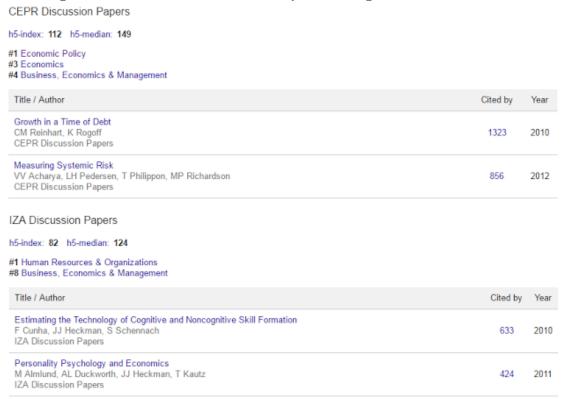
h5-median

Figure 3. Snapshots of various searches in Google Scholar Metrics 2016, trying to find as many working paper series as possible

For example, in the previous edition of Scholar Metrics, the <u>CEPR Discussion Papers</u> (h5-index: 112) was ranked #4 in the general category Business, Economics & Management. This series even made it to the top 100 publications in the English ranking (93rd position). Similarly, the <u>IZA Discussion Papers</u> (h5-index: 82) was ranked #8 in the general category Business, Economics & Management. These two series are not to be found in the new edition of Scholar Metrics.

Learn more

Figure 4. CEPR and IZA Discussion Papers in Google Scholar Metrics 2015



One might think this has been caused by a change in GSM's inclusion policies [1]. They may have decided to remove all working papers and discussion papers, but if that were the case, they shouldn't have included other working paper series, like NBER Working Papers, currently #1 in the general category Business, Economics & Management, and also #1 in the subcategory Economics. They have also maintained all the subcategories available at arXiv. This is clearly inconsistent.

Figure 5. Ranking of top publications in the general category "Business, Economics & Management" according to Google Scholar Metrics (2015 vs 2016)

op publications - Business, Economics & Management Learn mor	2015		Top publications - Business, Economics & Management Learn more	2016	
Publication	h5-index	h5-median	Publication	h5-index	h5-median
I. NBER Working Papers	163	233	NBER Working Papers	165	228
The American Economic Review	129	196	The American Economic Review	137	218
Journal of Financial Economics	113	173	3. Journal of Financial Economics	121	171
CEPR Discussion Papers	112	149	4. The Journal of Finance	108	176
The Journal of Finance	108	172	5. Review of Financial Studies	103	161
Review of Financial Studies	101	162	6. The Quarterly Journal of Economics	93	167
The Quarterly Journal of Economics	93	170	7. Journal of Management	79	120
IZA Discussion Papers	82	124	8. Tourism Management	79	109
Academy of Management Journal	78	115	9. Journal of Business Ethics	78	104
Management Information Systems Quarterly	74	138	10. Management Science	78	100
Journal of Management	73	128	11. Academy of Management Journal	77	125
Review of Economics and Statistics	73	123	12. International Journal of Production Economics	76	96
Journal of Banking & Finance	73	95	13. Management Information Systems Quarterly	75	134
Econometrica	72	130	14. Econometrica	74	128
Tourism Management	72	99	15. The Journal of Economic Perspectives	73	128
Strategic Management Journal	71	113	16. Review of Economics and Statistics	72	119
The Journal of Economic Perspectives	71	110	17. World Development	72	104
Journal of Business Ethics	70	88	18. Journal of Business Research	72	95
The Review of Economic Studies	69	117	19. Strategic Management Journal	71	104
International Journal of Production Economics	69	96	20. Journal of Banking & Finance	71	96

3. ERRORS

Apart from these differences, Google has just updated the data, which means that some of the limitations outlined in previous studies still persist [2-7]: the visualization of a limited number of publications (100 for those that are not published in English), the lack of categorization by subject areas and disciplines for non-English publications, and normalization problems (unification of journal titles, problems in the linking of documents, and problems in the search and retrieval of publication titles).

Figure 6. Examples of duplicate entries for the same journals in Google Scholar Metrics

1.	Endoxa	3	4	
2.	Endoxa: Series Filosóficas	3	4	
1.	Revista Icade. Revista de las Facultades de Derech Empresariales	o y Ciencias Económicas y	3	4
2.	Icade: Revista de las Facultades de Derecho y Cien	icias Económicas y Empresariales	2	3
1.	Enfermería Intensiva		10	12
2.	Enfermeria intensiva/Sociedad Espanola de Enfermeria Intens	siva y Unidades Coronarias	4	6
1.	Insula: revista de letras y ciencias humanas	4		4
2.	INSULA-REVISTA DE LETRAS Y CIENCIAS HUMANAS	2		2
1	EGA-Revista De Expresion Grafica Arquitectonica	4		5
2	EGA. Revista de Expresión Gráfica Arquitectónica	4		5
1.	Estudios Geológicos	9		18
2	ESTUDIOS GEOLOGICOS-MADRID	7		11
1	. Historia y política: Ideas, procesos y movimientos sociales		3	6
2	HISTORIA Y POLITICA		2	3
1	Revista espanola de enfermedades digestivas: org de Patologia Digestiva	ano oficial de la Sociedad Espanola	20	25
2	. Revista Española de Enfermedades Digestivas		18	22

There are three different entries for the Brazilian Journal of Anesthesiology.

Figure 7. Duplicate entries for the journal "Brazilian Journal of Anesthesiology" in Google Scholar Metrics

Brazilian Journal of Anesthesiology	Q	Search Scholar	
Publications matching Brazilian Journal of Anesthesiology	Learn more		
Publication		h5-index	h5-median
Brazilian Journal of Anesthesiology		16	21
2. Brazilian Journal of Anesthesiology (English Edition)		10	13
Brazilian Journal of Anesthesiology (Edicion en Espanol)		3	5

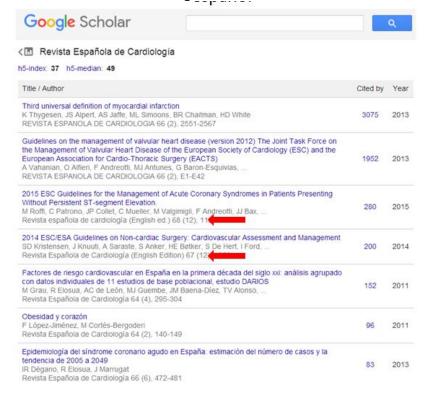
One of the main sources of errors in GSM are the journals published in several languages. Journals published in their original native language and, at the same time, in English, are quite common. GSM has decided to create separate entries for each of the languages in which a journal is published.

Figure 8. Duplicate entries in Google Scholar Metrics for journals that are published in several languages

Publication	h5-index	h5-medi	an
Actas Urológicas Españolas (English Edition)	17	29	
Actas Urológicas Españolas	13	16	
Revista Portuguesa de Pneumologia (English Edition)	18	22	
2. Revista Portuguesa de Pneumologia	14	21	
I. Revista Española de Cirugía Ortopédica y Traumatología (English Edition)	7		9
2. Revista Española de Cirugía Ortopédica y Traumatología	7		8
Revista Rol de Enfermeria	4		6
Revista de enfermeria (Barcelona, Spain)	4		5
. Revista Española de Medicina Nuclear e Imagen Molecular (English Edition)		10	1
Revista Española de Medicina Nuclear e Imagen Molecular		9	1

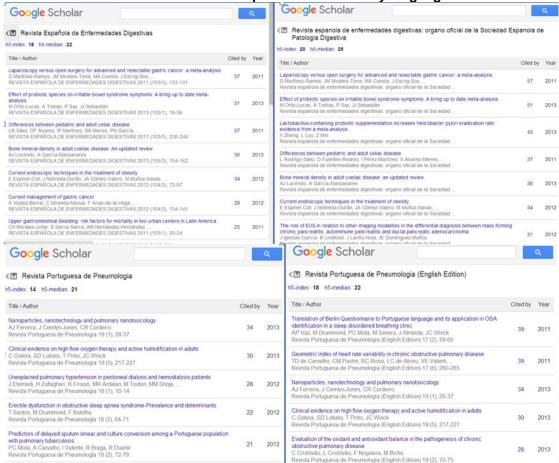
This decision is arguable, but at the very least, it should be applied consistently to all journals. The journal Revista Española de Cardiología, however, received a different treatment: the Spanish and English versions were merged.

Figure 9. Most cited documents published in Revista Española de Cardiología, according to Google Scholar Metrics



In the case of Revista Española de Enfermedades Digestivas and Revista Portuguesa de Neumología, they weren't able to successfully separate the two versions, since both versions present articles in the original languages (Spanish and Portuguese, respectively), and English.





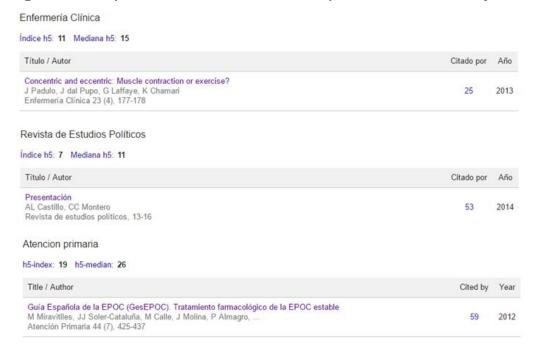
In the case of Giornale italiano di medicina del lavoro ed ergonomia, they only identified the English version, but not the Italian one.

Figure 11. Searching "Giornale italiano di medicina del lavoro ed ergonomia" in Google Scholar Citations. Only the English version is found



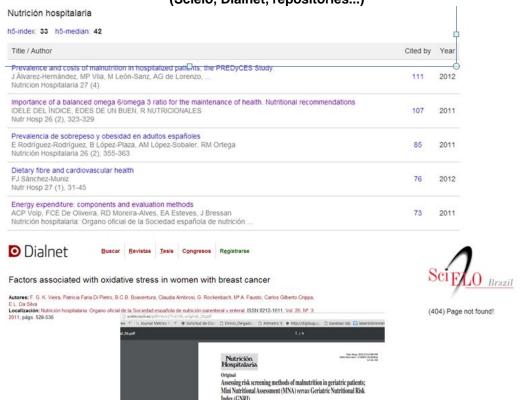
There are also several errores related to the correct linking of documents, which point to references or incorrect full-texts.

Figure 12. Examples of documents with links that point to articles in other journals



In some cases, like the journal Nutrición Hospitalaria, we find dead links, links to the PDFs in Scielo, links to Dialnet, and links to the various repositories where authors have archived their articles. Probably for this reason the title of the journal presents up to three variants.

Figure 13. Example of journal for which information is extracted from various sources (Scielo, Dialnet, repositories...)



Over the years we have detected cases of journals that don't seem to meet all the criteria set by GSM to be included in this product (mainly the minimum of 100 articles published in the las five years), and nevertheless they are included. An example of this phenomenon is the journal Area Abierta, for which there are only 43 articles published between 2011 and 2015 indexed in Google Scholar, but still is included. Additionally, the most cited article in this journal is incorrect because it actually points to an article published in another journal.

Figure 14. Example of journal which has published less than 100 articles in the previous 5-year period, and nevertheless is covered in Google Scholar Metrics

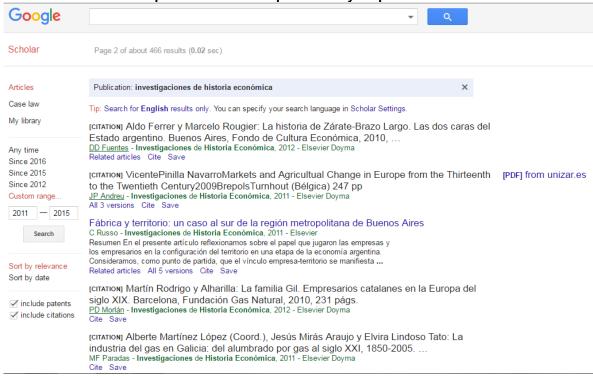
Area Abierta

h5-index: 6 h5-median: 13

Title / Author	Cited by	Year
Presentación FAZ Hernández Area abierta 15 (1), 1-2	53	2015
Los programas deportivos de la radio española en la red social Facebook: espacio de promoción, lugar de encuentro¿ medidor de audiencia?/Sports programs of the Spanish radio in the social network Facebook: space of promotion, place of meeting¿ audience measurement? FJH Gutiérrez Area Abierta, 1	20	2011
Narrativa crossmedia en el discurso televisivo de Ciencia Ficción. Estudio de Battlestar Galactica (2003-2010) MH PÉREZ, MDMG PÉREZ Área Abierta, 4-4	19	2011
Siglo XXI y monarquía. Propuestas para dinamizar la caracterización informativa del rey Juan Carlos I/21st Century and the Monarchy. Proposals to Dynamize the Informative Characterization of King Juan Carlos I DB Ibáñez Area Abierta 34 (3), 1	8	2013
DE LA PUBLICIDAD ESPECTÁCULO1 A LOS VALORES EMOCIONALES: EL SECTOR DE LA ENERGÍA EN ESPAÑA/FROM THE" EVENT ADVERTISING" TO THE EMOTIONAL VALUES: THE SECTOR OF THE ENERGY IN SPAIN AÁ Ruiz, MIR Moreno Area Abierta, 1	6	2011
Entre la huella y el índice: relecturas contemporáneas de André Bazín/From Between the trace and the index: Contemporary Readings of André Bazin LE Verano, EC Álvarez Area Abierta, 1	6	2012

The journal Investigaciones de Historia Económica presents a similar case: this journal doesn't publish the minimum 100 original articles in the last five years, and still it is included in GSM. If we search articles published by this journal in Google Scholar, we see that this journal publishes a high amount of book reviews. Probably, these reviews were considered as articles when the data was computed.

Figure 15. Example of journal that has probably been included in GSM because it publishes many book reviews. Without them, it doesn't reach the minimum 100 publications in the previous 5-year period



Lastly, it should be reminded that journals not always present a uniform typographic design in their titles or the titles of the articles.

Figure 16. Example of articles with different font case settings: some are all in uppercase, and some use conventional rules

Profesorado, Revista de Currículum y Formación del Profesorado

Title / Author	Cited by	Yea
EL PROFESOR UNIVERSITARIO: SUS COMPETENCIAS Y FORMACIÓN		
ÔM Torelló Profesorado. Revista de Curriculum y Formación de Profesorado 15 (3), 195-211	66	201
Repensar la relación entre las TIC y la enseñanza universitaria: Problemas y soluciones	40	204
RMR Izquierdo Profesorado. Revista de Currículum y Formación de Profesorado 15 (1), 9-22	48	2011
Buenas prácticas en el desarrollo de trabajo colaborativo en materias TIC aplicadas a la educación		204
PG Esteban, RY Tosina, SC Delgado, ML Fustes Profesorado. Revista de Currículum y Formación de Profesorado 15 (1), 179-194	36	2011
COMPETENCIA DE TRABAJO EN EQUIPO: DEFINICIÓN Y CATEGORIZACIÓN	121	223
C Torrelles, J Coiduras, S Isus, FX Carrera, G Paris, JM Cela Profesorado. Revista de Currículum y Formación de Profesorado 15 (3), 329-344	34	2011
¿ Qué queda de la escuela rural? Algunas reflexiones sobre la realidad pedagógica del aula multigrado		
R Boix Profesorado. Revista de Currículum y Formación de Profesorado 15 (2), 13-23	32	201
LA ESCUELA O LA CUNA? EVIDENCIAS SOBRE SU APORTACIÓN AL RENDIMIENTO DE LOS		
ESTUDIANTES DE AMÉRICA LATINA. ESTUDIO MULTINIVEL SOBRE LA ESTIMACIÓN DE LOS EFECTOS ESCOLARES	29	201
FJM Torrecilla, MR Carrasco Profesorado. Revista de Currículum y Formación de Profesorado 15 (3), 27-50		

Having said that, there are fewer errors than in previous years.

4. SUGGESTIONS

In our previous studies, we have described again and again the underlying philosophy embedded in all of Google's academic products. These products have been created in the image and likeness of Google's general search engine: fast, simple, easy to use, understand and calculate?, and last but not least, accessible to everyone free of charge. GSM follows all these precepts, and it is, in the end, nothing more than:

- A hybrid between a bibliometric tool (indicators based on citation counts), and a bibliography (a list of highly cited documents, and of the documents that cite them).
- It offers a simple, straightforward journal classification scheme (although it also includes some conferences and repositories).
- It is based on two basic bibliometric indicators (the h index, and the median number of citations for the articles that make up the h index).
- It covers a single five-year time frame (the current one being 2011-2015).
- It uses rudimentary journal inclusion criteria, namely: publishing at least 100 articles during the last five-year period, and having received at least one citation.
- It provides lists of publications according to the language their documents are written in. For all of them, except for English publications (these are a total of 11: Chinese, Portuguese, German, Spanish, French, Japanese, Russian, Korean, Polish, Ukrainian and Indonesian) it offers lists of only 100 titles: those with the higher h index. For English publications, however, it shows a total of 4737 different publications, grouped in 8 subject areas. For each publication, it shows the titles of the documents whose citations contribute to the h index, and for each one of these documents, in turn, the titles of the documents that cite them.
- It provides a search feature that, for any given set of keywords, will retrieve a list of 20 publications whose titles contain the selected keywords. In the cases where there are more than 20 publications that satisfy the query, only the first 20 results, those with a higher h index, will be displayed.
- It doesn't perform any kind of quality control in the indexing process nor in the information visualization process.

To sum up, GSM is a minimalist information product with few features, closed (it cannot be customized by the user), and simple (navigating it only takes a few clicks). If GSM wants to improve as a bibliometric toolit should incorporate a wider range of features. At the very least, it should:

Display the total number of publications indexed in GSM, as well as their countries and language of publication. Our estimations lead us to believe that this figure is probably higher than 40,000 [8]. In the case of Spain, there are over 1,000 publications indexed, which make up about 45% of the total number of academic publications in Spain [9-11].

- Provide some other basic and descriptive bibliometric indicators, like the
 total number of documents published in the publications indexed in GSM,
 and the total number of citations received in the analysed time frame.
 These are the two essential parameters that make it possible to assess
 the reliability and accuracy of any bibliometric indicator. Other indicators
 could be added in order to elucidate other issues like self-citation rates,
 impact over time (immediacy index), or to normalize results (citation
 average).
- Provide the complete list of documents of any given publication that have received n citations and especially those that have received 0 citations. This would allow us to verify the accuracy of the information provided by this product. It is true, much to Google's credit, that this information could be extracted, though not easily?, from Google Scholar.
- Provide a detailed list of the conferences and repositories included in the product. The statement Google makes about including some conferences in the Engineering & Computer Science area, and some document collections like the mega-repositories arXiv, RePec and SSRN, is much too vague.
- Define the criteria that has been followed for the creation of the classification scheme (areas and disciplines), and the rules and procedures followed when assigning publications to these areas and disciplines.
- Enable the selection of different time frames for the calculation of indicators and the visualization and sorting of publications. The significant disparities in publishing processes and citation habits between areas (publishing speed, pace of obsolescence) require the possibility to customize the time frame according to the particularities of any given subject area.
- Enable access to previous versions of Google Scholar Metrics (2007-2011, 2008-2012, 2009-2013, 2010-2014) to ensure that it is possible to assess the evolution of publications over time. Moreover, they could dare venture into the unknown and do something no one else has done before: a dynamic product, with indicators and rankings updated in real-time, just as Google Scholar does.
- Enable browsing publications by language, country and discipline, and directly display all results for these selections.
- Remove visualization restrictions: currently 100 results for each language and 20 for each discipline or keyword search.
- Enable the visualization of results by country of publication and by publisher.
- Enable sorting results according to various criteria (publication title, country, language, publishers), as well as according to other indicators (h index, h median, number of documents per publication, number of citations, self-citation rate...).
- Enable searching not only by publication title, but also by country and language of publication.
- Enable an option for exporting global results, as well as results by discipline, or those of a custom query.

- Enable an option for reporting errors detected by users, so they can be fixed (duplicate titles, erroneous titles, incorrect links, deficient calculations...).
- Lastly, reducing the minimum number of articles published in the last 5 years from 100 to 50 might be a good idea. 20 articles per year is not a difficult goal for journals written in English, especially in areas like natural sciences and health. However, there are many local journals published in non-English-speaking countries, especially in the Arts & Humanities, that just can't reach that amount of articles.

"Dixit two years ago"

Bibliography

- Delgado López-Cózar, Emilio & Robinson-García, Nicolás (2012). Repositories in Google Scholar Metrics or what is this document type doing in a place as such? Cybermetrics, 16(1), paper 4. Available at: http://digibug.ugr.es/bitstream/10481/22019/1/repositorios cybermetrics.pdf
- Delgado López-Cózar, E; Cabezas-Clavijo, Á (2012). Google Scholar Metrics updated: Now it begins to get serious. EC3 Working Papers 8: 16 de noviembre de 2012. Available: http://digibug.ugr.es/bitstream/10481/22439/6/Google%20Scholar%20Metrics%20updated.pdf
- 3. Delgado-López-Cózar, E., y Cabezas-Clavijo, Á. (2012). Google Scholar Metrics: an unreliable tool for assessing scientific journals.El Profesional de la Información, 21(4), 419–427. Available: http://dx.doi.org/10.3145/epi.2012.jul.15
- 4. Cabezas-Clavijo, Á., y Delgado-López-Cózar, E. (2012). Scholar Metrics: el impacto de las revistas según Google, ¿un divertimento o un producto científico aceptable? EC3 Working Papers, (1). Available: http://eprints.rclis.org/16830/1/Google%20Scholar%20Metrics.pdf
- 5. Cabezas-Clavijo, Álvaro; Delgado López-Cózar, Emilio (2013). Google Scholar Metrics 2013: nothing new under the sun. EC3 Working Papers, 12: 25 de julio de 2013. Available: http://arxiv.org/ftp/arxiv/papers/1307/1307.6941.pdf
- Martín-Martín, A.; Ayllón, J.M.; Orduña-Malea, E.; Delgado López-Cózar, E. (2014). Google Scholar Metrics 2014: a low cost bibliometric tool. EC3 Working Papers, 17: 8 July 2014. http://arxiv.org/pdf/1407.2827
- Martín-Martín, A.; Ayllón, J.M.; Orduña-Malea, E.; Delgado López-Cózar, E. (2015). G2015 Google Scholar Metrics: happy monotony. EC3 Google Scholar Digest, 26 Jun 2015. http://googlescholardigest.blogspot.com.es/2015/06/google-scholar-metrics-2015-happy.html
- 8. Delgado López-Cózar, E.; Cabezas Clavijo, A. (2013). Ranking journals: could Google Scholar Metrics be an alternative to Journal Citation Reports and Scimago Journal Rank? Learned Publishing, 26 (2): 101-113. Available: http://arxiv.org/ftp/arxiv/papers/1303/1303.5870.pdf
- Delgado López-Cózar, E.; Ayllón, JM, Ruiz-Pérez, R. (2013). Índice H de las revistas científicas españolas según Google Scholar Metrics (2007-2011). 2ª edición. EC3 Informes, 3: 9 de abril de 2013. Available: http://digibug.ugr.es/handle/10481/24141
- Ayllón Millán, J.M.; Ruiz-Pérez, R.; Delgado López-Cózar, E. Índice H de las revistas científicas españolas según Google Scholar Metrics (2008-2012). EC3 Reports, 7 (2013). Available: http://hdl.handle.net/10481/29348
- Ayllón, Juan Manuel; Martín-Martín, Alberto; Orduña-Malea, Enrique; Ruiz Pérez, Rafael;
 Delgado López-Cózar, Emilio (2014). Índice H de las revistas científicas españolas según
 Google Scholar Metrics (2009-2013). EC3 Reports, 17. Granada, 28 de julio de 2014.
 Available: http://hdl.handle.net/10481/32471