Safety Verification of Deep Neural Networks*

Xiaowei Huang, Marta Kwiatkowska, Sen Wang and Min Wu

Department of Computer Science, University of Oxford

Abstract. Deep neural networks have achieved impressive experimental results in image classification, but can surprisingly be unstable with respect to adversarial perturbations, that is, minimal changes to the input image that cause the network to misclassify it. With potential applications including perception modules and end-to-end controllers for self-driving cars, this raises concerns about their safety. We develop a novel automated verification framework for feed-forward multi-layer neural networks based on Satisfiability Modulo Theory (SMT). We focus on safety of image classification decisions with respect to image manipulations, such as scratches or changes to camera angle or lighting conditions that would result in the same class being assigned by a human, and define safety for an individual decision in terms of invariance of the classification within a small neighbourhood of the original image. We enable exhaustive search of the region by employing discretisation, and propagate the analysis layer by layer. Our method works directly with the network code and, in contrast to existing methods, can guarantee that adversarial examples, if they exist, are found for the given region and family of manipulations. If found, adversarial examples can be shown to human testers and/or used to fine-tune the network. We implement the techniques using Z3 and evaluate them on state-of-the-art networks, including regularised and deep learning networks. We also compare against existing techniques to search for adversarial examples and estimate network robustness.

1 Introduction

Deep neural networks have achieved impressive experimental results in image classification, matching the cognitive ability of humans [23] in complex tasks with thousands of classes. Many applications are envisaged, including their use as perception modules and end-to-end controllers for self-driving cars [15]. Let \mathbb{R}^n be a vector space of images (points) that we wish to classify and assume that $f: \mathbb{R}^n \to C$, where C is a (finite) set of class labels, models the human perception capability, then a neural network classifier is a function $\hat{f}(x)$ which approximates f(x) from M training examples $\{(x^i, c^i)\}_{i=1,...,M}$. For example, a perception module of a self-driving car may input an image from a camera and must correctly classify the type of object in its view, irrespective of aspects such as the angle of its vision and image imperfections. Therefore, though they clearly include imperfections, all four pairs of images in Figure 1 should arguably be classified as automobiles, since they appear so to a human eye.

^{*} This work is supported by the EPSRC Programme Grant on Mobile Autonomy (EP/M019918/1). Part of this work was done while MK was visiting the Simons Institute for the Theory of Computing.

Classifiers employed in vision tasks are typically multi-layer networks, which propagate the input image through a series of linear and non-linear operators. They are high-dimensional, often with millions of dimensions, non-linear and potentially discontinuous: even a small network, such as that trained to classify hand-written images of digits 0-9, has over 60,000 real-valued parameters and 21,632 neurons (dimensions) in its first layer. At the same time, the networks are trained on a finite data set and expected to generalise to previously unseen images. To increase the probability of correctly classifying such an image, regularisation techniques such as dropout are typically used, which improves the smoothness of the classifiers, in the sense that images that are close (within ϵ distance) to a training point are assigned the same class label.




Fig. 1. Automobile images (classified correctly) and their perturbed images (classified wrongly)

Unfortunately, it has been observed in [13,36] that deep neural networks, including highly trained and smooth networks optimised for vision tasks, are unstable with respect to so called *adversarial perturbations*. Such adversarial perturbations are (minimal) changes to the input image, often imperceptible to the human eye, that cause the network to misclassify the image. Examples include not only artificially generated random perturbations, but also (more worryingly) modifications of camera images [22] that correspond to resizing, cropping or change in lighting conditions. They can be devised without access to the training set [29] and are transferable [19], in the sense that an example misclassified by one network is also misclassified by a network with a different architecture, even if it is trained on different data. Figure 1 gives adversarial perturbations of automobile images that are misclassified as a bird, frog, airplane or horse by a highly trained state-of-the-art network. This obviously raises potential safety concerns for applications such as autonomous driving and calls for automated verification techniques that can verify the correctness of their decisions.

Safety of AI systems is receiving increasing attention, to mention [33,10], in view of their potential to cause harm in safety-critical situations such as autonomous driving. Typically, decision making in such systems is either solely based on machine learning, through end-to-end controllers, or involves some combination of logic-based reasoning and machine learning components, where an image classifier produces a classification, say speed limit or a stop sign, that serves as input to a controller. A recent trend towards "explainable AI" has led to approaches that learn not only how to assign the classification labels, but also additional explanations of the model, which can take the form of a justification explanation (why this decision has been reached, for example identifying the features that supported the decision) [17,31]. In all these cases, the safety of a decision can be reduced to ensuring the correct behaviour of a machine learning com-

ponent. However, safety assurance and verification methodologies for machine learning are little studied.

The main difficulty with image classification tasks, which play a critical role in perception modules of autonomous driving controllers, is that they do not have a formal specification in the usual sense: ideally, the performance of a classifier should match the perception ability and class labels assigned by a human. Traditionally, the correctness of a neural network classifier is expressed in terms of risk [37], defined as the probability of misclassification of a given image, weighted with respect to the input distribution μ of images. Similar (statistical) robustness properties of deep neural network classifiers, which compute the average minimum distance to a misclassification and are independent of the data point, have been studied and can be estimated using tools such as DeepFool [25] and cleverhans [27]. However, we are interested in the safety of an *individual decision*, and to this end focus on the key property of the classifier being *invariant* to perturbations at a given point. This notion is also known as pointwise robustness [18,12] or local adversarial robustness [21].

Contributions. In this paper we propose a general framework for automated verification of safety of classification decisions made by feed-forward deep neural networks. Although we work concretely with image classifiers, the techniques can be generalised to other settings. For a given image x (a point in a vector space), we assume that there is a (possibly infinite) region η around that point that incontrovertibly supports the decision, in the sense that all points in this region must have the same class. This region is specified by the user and can be given as a small diameter, or the set of all points whose salient features are of the same type. We next assume that there is a family of operations Δ , which we call manipulations, that specify modifications to the image under which the classification decision should remain invariant in the region η . Such manipulations can represent, for example, camera imprecisions, change of camera angle, or replacement of a feature. We define a network decision to be safe for input x and region η with respect to the set of manipulations Δ if applying the manipulations on x will not result in a class change for η . We employ discretisation to enable a *finite exhaustive* search of the highdimensional region η for adversarial misclassifications. The discretisation approach is justified in the case of image classifiers since they are typically represented as vectors of discrete pixels (vectors of 8 bit RGB colours). To achieve scalability, we propagate the analysis layer by layer, mapping the region and manipulations to the deeper layers. We show that this propagation is sound, and is complete under the additional assumption of minimality of manipulations, which holds in discretised settings. In contrast to existing approaches [36,28], our framework can guarantee that a misclassification is found if it exists. Since we reduce verification to a search for adversarial examples, we can achieve safety verification (if no misclassifications are found for all layers) or falsification (in which case the adversarial examples can be used to fine-tune the network or shown to a human tester).

We implement the techniques using Z3 [8] in a tool called DLV (Deep Learning Verification) [2] and evaluate them on state-of-the-art networks, including regularised and deep learning networks. This includes image classification networks trained for classifying hand-written images of digits 0-9 (MNIST), 10 classes of small colour images (CIFAR10), 43 classes of the German Traffic Sign Recognition Benchmark (GTSRB)

[35] and 1000 classes of colour images used for the well-known imageNet large-scale visual recognition challenge (ILSVRC) [4]. We also perform a comparison of the DLV falsification functionality on the MNIST dataset against the methods of [36] and [28], focusing on the search strategies and statistical robustness estimation. The perturbed images in Figure 1 are found automatically using our tool for the network trained on the CIFAR10 dataset.

This invited paper is an extended and improved version of [20], where an extended version including appendices can also be found.

2 Background on Neural Networks

We consider feed-forward multi-layer neural networks [14], henceforth abbreviated as neural networks. Perceptrons (neurons) in a neural network are arranged in disjoint layers, with each perceptron in one layer connected to the next layer, but no connection between perceptrons in the same layer. Each layer L_k of a network is associated with an n_k -dimensional vector space $D_{L_k} \subseteq \mathbb{R}^{n_k}$, in which each dimension corresponds to a perceptron. We write P_k for the set of perceptrons in layer L_k and $n_k = |P_k|$ is the number of perceptrons (dimensions) in layer L_k .

Formally, a (feed-forward and deep) neural network N is a tuple (L, T, Φ) , where $L = \{L_k \mid k \in \{0, ..., n\}\}$ is a set of layers such that layer L_0 is the input layer and L_n is the output layer, $T \subseteq L \times L$ is a set of sequential connections between layers such that, except for the input and output layers, each layer has an incoming connection and an outgoing connection, and $\Phi = \{\phi_k \mid k \in \{1, ..., n\}\}$ is a set of activation functions $\phi_k : D_{L_{k-1}} \to D_{L_k}$, one for each non-input layer. Layers other than input and output layers are called the hidden layers.

The network is fed an input x (point in D_{L_0}) through its input layer, which is then propagated through the layers by successive application of the activation functions. An activation for point x in layer k is the value of the corresponding function, denoted $\alpha_{x,k} = \phi_k(\phi_{k-1}(...\phi_1(x))) \in D_{L_k}$, where $\alpha_{x,0} = x$. For perceptron $p \in P_k$ we write $\alpha_{x,k}(p)$ for the value of its activation on input x. For every activation $\alpha_{x,k}$ and layer k' < k, we define $Pre_{k'}(\alpha_{x,k}) = \{\alpha_{y,k'} \in D_{L_{k'}} \mid \alpha_{y,k} = \alpha_{x,k}\}$ to be the set of activations in layer k' whose corresponding activation in layer k' is k'. The classification decision is made based on the activations in the output layer by, e.g., assigning to k' the class arg k' and k' are k' in k' and thus k' and k' in k' in k' and thus k' and k' expresses that two inputs k' and k' have the same class.

The neural network classifier N represents a function $\hat{f}(x)$ which approximates $f(x): D_{L_0} \to C$, a function that models the human perception capability in labelling images with labels from C, from M training examples $\{(x^i,c^i)\}_{i=1,\dots,M}$. Image classification networks, for example convolutional networks, may contain many layers, which can be non-linear, and work in high dimensions, which for the image classification problems can be of the order of millions. Digital images are represented as 3D tensors of pixels (width, height and depth, the latter to represent colour), where each pixel is a discrete value in the range 0..255. The training process determines real values for weights used as filters that are convolved with the activation functions. Since it is difficult to approximate f with few samples in the sparsely populated high-dimensional space, to

increase the probability of classifying correctly a previously unseen image, various regularisation techniques such as dropout are employed. They improve the smoothness of the classifier, in the sense that points that are ϵ -close to a training point (potentially infinitely many of them) classify the same.

In this paper, we work with the code of the network and its trained weights.

3 Safety Analysis of Classification Decisions

In this section we define our notion of safety of classification decisions for a neural network, based on the concept of a manipulation of an image, essentially perturbations that a human observer would classify the same as the original image. Safety is defined for an individual classification decision and is parameterised by the class of manipulations and a neighbouring region around a given image. To ensure finiteness of the search of the region for adversarial misclassifications, we introduce so called "ladders", nondeterministically branching and iterated application of successive manipulations, and state the conditions under which the search is exhaustive.

Safety and Robustness Our method assumes the existence of a (possibly infinite) region η around a data point (image) x such that all points in the region are indistinguishable by a human, and therefore have the same true class. This region is understood as supporting the classification decision and can usually be inferred from the type of the classification problem. For simplicity, we identify such a region via its diameter d with respect to some user-specified norm, which intuitively measures the closeness to the point x. As defined in [18], a network \hat{f} approximating human capability f is said to be *not robust at x* if there exists a point y in the region $\eta = \{z \in D_{L_0} \mid ||z - x|| \le d\}$ of the input layer such that $\hat{f}(x) \neq \hat{f}(y)$. The point y, at a minimal distance from x, is known as an adversarial example. Our definition of safety for a classification decision (abbreviated safety at a point) follows he same intuition, except that we work layer by layer, and therefore will identify such a region η_k , a subspace of D_{L_k} , at each layer L_k , for $k \in \{0, ..., n\}$, and successively refine the regions through the deeper layers. We justify this choice based on the observation [11,23,24] that deep neural networks are thought to compute progressively more powerful invariants as the depth increases. In other words, they gradually transform images into a representation in which the classes are separable by a linear classifier.

Assumption 1 For each activation $\alpha_{x,k}$ of point x in layer L_k , the region $\eta_k(\alpha_{x,k})$ contains activations that the human observer believes to be so close to $\alpha_{x,k}$ that they should be classified the same as x.

Intuitively, safety for network N at a point x means that the classification decision is robust at x against perturbations within the region $\eta_k(\alpha_{x,k})$. Note that, while the perturbation is applied in layer L_k , the classification decision is based on the activation in the output layer L_n .

Definition 1. [General Safety] Let $\eta_k(\alpha_{x,k})$ be a region in layer L_k of a neural network N such that $\alpha_{x,k} \in \eta_k(\alpha_{x,k})$. We say that N is safe for input x and region $\eta_k(\alpha_{x,k})$, written as $N, \eta_k \models x$, if for all activations $\alpha_{y,k}$ in $\eta_k(\alpha_{x,k})$ we have $\alpha_{y,n} = \alpha_{x,n}$.

We remark that, unlike the notions of risk [37] and robustness of [18,12], we work with safety for a specific point and do not account for the input distribution, but such expectation measures can be considered, see Section 6 for comparison.

Manipulations A key concept of our framework is the notion of a *manipulation*, an operator that intuitively models image perturbations, for example bad angles, scratches or weather conditions, the idea being that the classification decisions in a region of images close to it should be invariant under such manipulations. The choice of the type of manipulation is dependent on the application and user-defined, reflecting knowledge of the classification problem to model perturbations that should or should not be allowed. Judicious choice of families of such manipulations and appropriate distance metrics is particularly important. For simplicity, we work with operators $\delta_k:D_{L_k}\to D_{L_k}$ over the activations in the vector space of layer k, and consider the Euclidean (L^2) and Manhattan (L^1) norms to measure the distance between an image and its perturbation through δ_k , but the techniques generalise to other norms discussed in [18,19,12]. More specifically, applying a manipulation $\delta_k(\alpha_{x,k})$ to an activation $\alpha_{x,k}$ will result in another activation such that the values of some or all dimensions are changed. We therefore represent a manipulation as a hyper-rectangle, defined for two activations $\alpha_{x,k}$ and $\alpha_{y,k}$ of layer L_k by $rec(\alpha_{x,k}, \alpha_{y,k}) = \times_{p \in P_k} [min(\alpha_{x,k}(p), \alpha_{y,k}(p)), max(\alpha_{x,k}(p), \alpha_{y,k}(p))]$. The main challenge for verification is the fact that the region η_k contains potentially an uncountable number of activations. Our approach relies on discretisation in order to enable a finite exploration of the region to discover and/or rule out adversarial perturbations.

For an activation $\alpha_{x,k}$ and a set Δ of manipulations, we denote by $rec(\Delta, \alpha_{x,k})$ the polyhedron which includes all hyper-rectangles that result from applying some manipulation in Δ on $\alpha_{x,k}$, i.e., $rec(\Delta, \alpha_{x,k}) = \bigcup_{\delta \in \Delta} rec(\alpha_{x,k}, \delta(\alpha_{x,k}))$. Let Δ_k be the set of all possible manipulations for layer L_k . To ensure region coverage, we define valid manipulation as follows.

Definition 2. Given an activation $\alpha_{x,k}$, a set of manipulations $V(\alpha_{x,k}) \subseteq \Delta_k$ is valid if $\alpha_{x,k}$ is an interior point of $rec(V(\alpha_{x,k}), \alpha_{x,k})$, i.e., $\alpha_{x,k}$ is in $rec(V(\alpha_{x,k}), \alpha_{x,k})$ and does not belong to the boundary of $rec(V(\alpha_{x,k}), \alpha_{x,k})$.

Figure 2 presents an example of valid manipulations in two-dimensional space: each arrow represents a manipulation, each dashed box represents a (hyper-)rectangle of the corresponding manipulation, and activation $\alpha_{x,k}$ is an interior point of the space from the dashed boxes.

Since we work with discretised spaces, which is a reasonable assumption for images, we introduce the notion of a *minimal* manipulation. If applying a minimal manipulation, it suffices to check for misclassification just at the end points, that is, $\alpha_{x,k}$ and $\delta_k(\alpha_{x,k})$. This allows an exhaustive, albeit impractical, exploration of the region in unit steps.

A manipulation $\delta_k^1(\alpha_{y,k})$ is *finer than* $\delta_k^2(\alpha_{x,k})$, written as $\delta_k^1(\alpha_{y,k}) \leq \delta_k^2(\alpha_{x,k})$, if any activation in the hyper-rectangle of the former is also in the hyper-rectangle of the latter. It is implied in this definition that $\alpha_{y,k}$ is an activation in the hyper-rectangle of $\delta_k^2(\alpha_{x,k})$. Moreover, we write $\delta_{k,k'}(\alpha_{x,k})$ for $\phi_{k'}(...\phi_{k+1}(\delta_k(\alpha_{x,k})))$, representing the corresponding activation in layer $k' \geq k$ after applying manipulation δ_k on the activation $\alpha_{x,k}$, where $\delta_{k,k}(\alpha_{x,k}) = \delta_k(\alpha_{x,k})$.

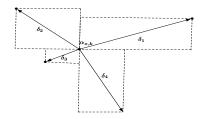


Fig. 2. Example of a set $\{\delta_1, \delta_2, \delta_3, \delta_4\}$ of valid manipulations in a 2-dimensional space

Definition 3. A manipulation δ_k on an activation $\alpha_{x,k}$ is minimal if there does not exist manipulations δ_k^1 and δ_k^2 and an activation $\alpha_{y,k}$ such that $\delta_k^1(\alpha_{x,k}) \leq \delta_k(\alpha_{x,k})$, $\alpha_{y,k} = \delta_k^1(\alpha_{x,k})$, $\delta_k(\alpha_{x,k}) = \delta_k^2(\alpha_{y,k})$, and $\alpha_{y,n} \neq \alpha_{x,n}$ and $\alpha_{y,n} \neq \delta_{k,n}(\alpha_{x,k})$.

Intuitively, a minimal manipulation does not have a finer manipulation that results in a different classification. However, it is possible to have different classifications before and after applying the minimal manipulation, i.e., it is possible that $\delta_{k,n}(\alpha_{x,k}) \neq \alpha_{x,n}$. It is not hard to see that the minimality of a manipulation implies that the class change in its associated hyper-rectangle can be detected by checking the class of the end points $\alpha_{x,k}$ and $\delta_k(\alpha_{x,k})$.

Bounded Variation Recall that we apply manipulations in layer L_k , but check the classification decisions in the output layer. To ensure *finite, exhaustive* coverage of the region, we introduce a continuity assumption on the mapping from space D_{L_k} to the output space D_{L_n} , adapted from the concept of bounded variation [9]. Given an activation $\alpha_{x,k}$ with its associated region $\eta_k(\alpha_{x,k})$, we define a "ladder" on $\eta_k(\alpha_{x,k})$ to be a set ld of activations containing $\alpha_{x,k}$ and finitely many, possibly zero, activations from $\eta_k(\alpha_{x,k})$. The activations in a ladder can be arranged into an increasing order $\alpha_{x,k} = \alpha_{x_0,k} < \alpha_{x_1,k} < ... < \alpha_{x_j,k}$ such that every activation $\alpha_{x,k} \in ld$ appears once and has a successor $\alpha_{x_{i+1},k}$ such that $\alpha_{x_{i+1},k} = \delta_k(\alpha_{x_i,k})$ for some manipulation $\delta_k \in V(\alpha_{x_i,k})$. For the greatest element $\alpha_{x_j,k}$, its successor should be outside the region $\eta_k(\alpha_{x,k})$, i.e., $\alpha_{x_{j+1},k} \notin \eta_k(\alpha_{x,k})$. Given a ladder ld, we write ld(t) for its t+1-th activation, ld[0..t] for the prefix of ld up to the t+1-th activation, and last(ld) for the greatest element of ld. Figure 3 gives a diagrammatic explanation on the ladders.

Definition 4. Let $\mathcal{L}(\eta_k(\alpha_{x,k}))$ be the set of ladders in $\eta_k(\alpha_{x,k})$. Then the total variation of the region $\eta_k(\alpha_{x,k})$ on the neural network with respect to $\mathcal{L}(\eta_k(\alpha_{x,k}))$ is

$$V(N; \eta_k(\alpha_{x,k})) = \sup_{ld \in \mathcal{L}(\eta_k(\alpha_{x,k}))} \sum_{\alpha_{x,k} \in ld \setminus \{last(ld)\}} \mathrm{diff}_n(\alpha_{x_t,n}, \alpha_{x_{t+1},n})$$

where diff_n: $D_{L_n} \times D_{L_n} \to \{0,1\}$ is given by diff_n $(\alpha_{x,n}, \alpha_{y,n}) = 0$ if $\alpha_{x,n} = \alpha_{y,n}$ and 1 otherwise. We say that the region $\eta_k(\alpha_{x,k})$ is a bounded variation if $V(N; \eta_k(\alpha_{x,k})) < \infty$, and are particularly interested in the case when $V(N; r_k(\alpha_{y,k})) = 0$, which is called a 0-variation.

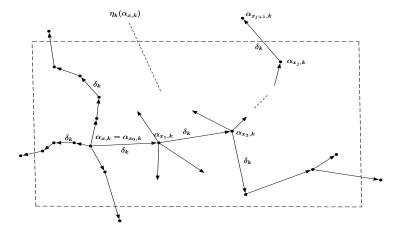


Fig. 3. Examples of ladders in region $\eta_k(\alpha_{x,k})$. Starting from $\alpha_{x,k} = \alpha_{x_0,k}$, the activations $\alpha_{x_1,k}...\alpha_{x_j,k}$ form a ladder such that each consecutive activation results from some valid manipulation δ_k applied to a previous activation, and the final activation $\alpha_{x_j,k}$ is outside the region $\eta_k(\alpha_{x,k})$.

The set $\mathcal{L}(\eta_k(\alpha_{x,k}))$ is *complete* if, for any ladder $ld \in \mathcal{L}(\eta_k(\alpha_{x,k}))$ of j+1 activations, any element ld(t) for $0 \le t \le j$, and any manipulation $\delta_k \in V(ld(t))$, there exists a ladder $ld' \in \mathcal{L}(\eta_k(\alpha_{x,k}))$ such that ld'[0..t] = ld[0..t] and $ld'(t+1) = \delta_k(ld(t))$. Intuitively, a complete ladder is a complete tree, on which each node represents an activation and each branch of a node corresponds to a valid manipulation. From the root $\alpha_{x,k}$, every path of the tree leading to a leaf is a ladder. Moreover, the set $\mathcal{L}(\eta_k(\alpha_{x,k}))$ is *covering* if the polyhedra of all activations in it cover the region $\eta_k(\alpha_{x,k})$, i.e.,

$$\eta_k(\alpha_{x,k}) \subseteq \bigcup_{ld \in \mathcal{L}(\eta_k(\alpha_{x,k}))} \bigcup_{\alpha_{x_l,k} \in ld \setminus \{last(ld)\}} rec(V(\alpha_{x_l,k}), \alpha_{x_l,k}). \tag{1}$$

Based on the above, we have the following definition of safety with respect to a set of manipulations. Intuitively, we *iteratively* and *nondeterministically* apply manipulations to explore the region $\eta_k(\alpha_{x,k})$, and safety means that no class change is observed by successive application of such manipulations.

Definition 5. [Safety wrt Manipulations] Given a neural network N, an input x and a set Δ_k of manipulations, we say that N is safe for input x with respect to the region η_k and manipulations Δ_k , written as N, η_k , $\Delta_k \models x$, if the region $\eta_k(\alpha_{x,k})$ is a 0-variation for the set $\mathcal{L}(\eta_k(\alpha_{x,k}))$ of its ladders, which is complete and covering.

It is straightforward to note that general safety in the sense of Definition 1 implies safety wrt manipulations, in the sense of Definition 5.

Theorem 1. Given a neural network N, an input x, and a region η_k , we have that $N, \eta_k \models x$ implies $N, \eta_k, \Delta_k \models x$ for any set of manipulations Δ_k .

In the opposite direction, we require the minimality assumption on manipulations.

Theorem 2. Given a neural network N, an input x, a region $\eta_k(\alpha_{x,k})$ and a set Δ_k of manipulations, we have that N, η_k , $\Delta_k \models x$ implies N, $\eta_k \models x$ if the manipulations in Δ_k are minimal.

Theorem 2 means that, under the minimality assumption over the manipulations, an *exhaustive* search through the complete and covering ladder tree from $\mathcal{L}(\eta_k(\alpha_{x,k}))$ can find adversarial examples, if any, and enable us to conclude that the network is safe at a given point if none are found. Though computing minimal manipulations is not practical, in discrete spaces by iterating over increasingly *refined* manipulations we are able to rule out the existence of adversarial examples in the region. This contrasts with *partial* exploration according to, e.g., [25,12]; for comparison see Section 7.

4 The Verification Framework

In this section we propose a novel framework for automated verification of safety of classification decisions, which is based on search for an adversarial misclassification within a given region. The key distinctive distinctive features of our framework compared to existing work are: a *guarantee* that a misclassification is found if it exists; the propagation of the analysis *layer by layer*; and working with *hidden* layers, in addition to input and output layers. Since we reduce verification to a search for adversarial examples, we can achieve safety *verification* (if no misclassifications are found for all layers) or *falsification* (in which case the adversarial examples can be used to fine-tune the network or shown to a human tester).

4.1 Layer-by-Layer Analysis

We first consider how to propagate the analysis layer by layer, which will involve *refining* manipulations through the hidden layers. To facilitate such analysis, in addition to the activation function $\phi_k: D_{L_{k-1}} \to D_{L_k}$ we also require a mapping $\psi_k: D_{L_k} \to D_{L_{k-1}}$ in the opposite direction, to represent how a manipulated activation of layer L_k affects the activations of layer L_{k-1} . We can simply take ψ_k as the inverse function of ϕ_k . In order to propagate safety of regions $\eta_k(\alpha_{x,k})$ at a point x into deeper layers, we assume the existence of functions η_k that map activations to regions, and impose the following restrictions on the functions ϕ_k and ψ_k , shown diagrammatically in Figure 4.

Definition 6. The functions $\{\eta_0, \eta_1, ..., \eta_n\}$ and $\{\psi_1, ..., \psi_n\}$ mapping activations to regions are such that

```
1. \eta_k(\alpha_{x,k}) \subseteq D_{L_k}, for k = 0, ..., n,

2. \alpha_{x,k} \in \eta_k(\alpha_{x,k}), for k = 0, ..., n, and

3. \eta_{k-1}(\alpha_{i,k-1}) \subseteq \psi_k(\eta_k(\alpha_{x,k})) for all k = 1, ..., n.
```

Intuitively, the first two conditions state that each function η_k assigns a region around the activation $\alpha_{x,k}$, and the last condition that mapping the region η_k from layer L_k to

 L_{k-1} via ψ_k should cover the region η_{k-1} . The aim is to compute functions $\eta_{k+1}, ..., \eta_n$ based on η_k and the neural network.

The size and complexity of a deep neural network generally means that determining whether a given set Δ_k of manipulations is minimal is intractable. To partially counter this, we define a *refinement* relation between safety wrt manipulations for consecutive layers in the sense that $N, \eta_k, \Delta_k \models x$ is a refinement of $N, \eta_{k-1}, \Delta_{k-1} \models x$ if all manipulations δ_{k-1} in Δ_{k-1} are refined by a sequence of manipulations δ_k from the set Δ_k . Therefore, although we cannot theoretically confirm the minimality of Δ_k , they are refined layer by layer and, in discrete settings, this process can be bounded from below by the unit step. Moreover, we can work gradually from a specific layer inwards until an adversarial example is found, finishing processing when reaching the output layer.

The refinement framework is given in Figure 5. The arrows represent the implication

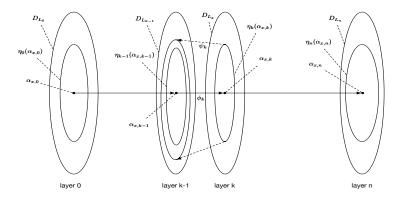


Fig. 4. Layer by layer analysis according to Definition 6

relations between the safety notions and are labelled with conditions if needed. The goal of the refinements is to find a chain of implications to justify $N, \eta_0 \models x$. The fact that $N, \eta_k \models x$ implies $N, \eta_{k-1} \models x$ is due to the constraints in Definition 6 when $\psi_k = \phi_k^{-1}$. The fact that $N, \eta_k \models x$ implies $N, \eta_k, \Delta_k \models x$ follows from Theorem 1. The implication from $N, \eta_k, \Delta_k \models x$ to $N, \eta_k \models x$ under the condition that Δ_k is minimal is due to Theorem 2.

We now define the notion of *refinability* of manipulations between layers. Intuitively, a manipulation in layer L_{k-1} is refinable in layer L_k if there exists a sequence of manipulations in layer L_k that implements the manipulation in layer L_{k-1} .

Definition 7. A manipulation $\delta_{k-1}(\alpha_{y,k-1})$ is refinable in layer L_k if there exist activations $\alpha_{x_0,k},...,\alpha_{x_j,k} \in D_{L_k}$ and valid manipulations $\delta_k^1 \in V(\alpha_{x_0,k}),...,\delta_k^j \in V(\alpha_{x_{j-1},k})$ such that $\alpha_{y,k} = \alpha_{x_0,k}, \, \delta_{k-1,k}(\alpha_{y,k-1}) = \alpha_{x_j,k}$, and $\alpha_{x_r,k} = \delta_k^t(\alpha_{x_{r-1},k})$ for $1 \le t \le j$. Given a neural network N and an input x, the manipulations Δ_k are a refinement by layer of η_{k-1}, Δ_{k-1} and η_k if, for all $\alpha_{y,k-1} \in \eta_{k-1}(\alpha_{z,k-1})$, all its valid manipulations $\delta_{k-1}(\alpha_{y,k-1})$ are refinable in layer L_k .

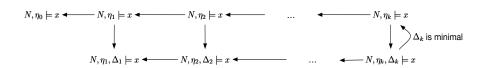


Fig. 5. Refinement framework

We have the following theorem stating that the refinement of safety notions is implied by the "refinement by layer" relation.

Theorem 3. Assume a neural network N and an input x. For all layers $k \ge 1$, if manipulations Δ_k are refinement by layer of η_{k-1}, Δ_{k-1} and η_k , then we have that $N, \eta_k, \Delta_k \models x$ implies $N, \eta_{k-1}, \Delta_{k-1} \models x$.

We note that any adversarial example of safety wrt manipulations $N, \eta_k, \Delta_k \models x$ is also an adversarial example for general safety $N, \eta_k \models x$. However, an adversarial example $\alpha_{x,k}$ for $N, \eta_k \models x$ at layer k needs to be checked to see if it is an adversarial example of $N, \eta_0 \models x$, i.e. for the input layer. Recall that $Pre_{k'}(\alpha_{x,k})$ is not necessarily unique. This is equivalent to checking the emptiness of $Pre_0(\alpha_{x,k}) \cap \eta_0(\alpha_{x,0})$. If we start the analysis with a hidden layer k > 0 and there is no specification for η_0 , we can instead consider checking the emptiness of $\{\alpha_{y,0} \in Pre_0(\alpha_{x,k}) \mid \alpha_{y,n} \neq \alpha_{x,n}\}$.

4.2 The Verification Method

We summarise the theory developed thus far as a search-based recursive verification procedure given below. The method is parameterised by the region η_k around a given point and a family of manipulations Δ_k . The manipulations are specified by the user for the classification problem at hand, or alternatively can be selected automatically, as described in Section 4.4. The vector norm to identify the region can also be specified by the user and can vary by layer. The method can start in any layer, with analysis propagated into deeper layers, and terminates when a misclassification is found. If an adversarial example is found by manipulating a hidden layer, it can be mapped back to the input layer, see Section 4.5.

Algorithm 1 Given a neural network N and an input x, recursively perform the following steps, starting from some layer $l \ge 0$. Let $k \ge l$ be the current layer under consideration.

- 1. determine a region η_k such that if k > l then η_k and η_{k-1} satisfy Definition 6;
- 2. determine a manipulation set Δ_k such that if k > l then Δ_k is a refinement by layer of η_{k-1}, Δ_{k-1} and η_k according to Definition 7;
- 3. verify whether $N, \eta_k, \Delta_k \models x$,
 - (a) if $N, \eta_k, \Delta_k \models x$ then
 - i. report that N is safe at x with respect to $\eta_k(\alpha_{x,k})$ and Δ_k , and
 - ii. continue to layer k + 1;

We implement Algorithm 1 by utilising satisfiability modulo theory (SMT) solvers. The SMT problem is a decision problem for logical formulas with respect to combinations of background theories expressed in classical first-order logic with equality. For checking refinement by layer, we use the theory of linear real arithmetic with existential and universal quantifiers, and for verification within a layer (0-variation) we use the same theory but without universal quantification. The details of the encoding and the approach taken to compute the regions and manipulations are included in Section 4.4. To enable practical verification of deep neural networks, we employ a number of heuristics described in the remainder of this section.

4.3 Feature Decomposition and Discovery

While Theorem 1 and 2 provide a *finite* way to verify safety of neural network classification decisions, the high-dimensionality of the region $\eta_k(\alpha_{x,k})$ can make any computational approach impractical. We therefore use the concept of a *feature* to partition the region $\eta_k(\alpha_{x,k})$ into a set of features, and exploit their independence and low-dimensionality. This allows us to work with state-of-the-art networks that have hundreds, and even thousands, of dimensions.

Intuitively, a feature defines for each point in the high-dimensional space D_{L_k} the most explicit salient feature it has, e.g., the red-coloured frame of a street sign in Figure 10. Formally, for each layer L_k , a feature function $f_k: D_{L_k} \to \mathcal{P}(D_{L_k})$ assigns a small region for each activation $\alpha_{x,k}$ in the space D_{L_k} , where $\mathcal{P}(D_{L_k})$ is the set of subspaces of D_{L_k} . The region $f_k(\alpha_{x,k})$ may have lower dimension than that of D_k . It has been argued, in e.g. [16] for natural images, that natural data, for example natural images and sound, forms a high-dimensional manifold, which embeds tangled manifolds to represent their features. Feature manifolds usually have lower dimension than the data manifold, and a classification algorithm is to separate a set of tangled manifolds. By assuming that the appearance of features is independent, we can manipulate them one by one regardless of the manipulation order, and thus reduce the problem of size $O(2^{d_1+...+d_m})$ into a set of smaller problems of size $O(2^{d_1}), ..., O(2^{d_m})$.

The analysis of activations in hidden layers, as performed by our method, provides an opportunity to discover the features automatically. Moreover, defining the feature f_k on each activation as a single region corresponding to a specific feature is without loss of generality: although an activation may include multiple features, the independence relation between features suggests the existence of a total relation between these features. The function f_k essentially defines for each activation one particular feature, subject to certain criteria such as explicit knowledge, but features can also be explored in parallel.

Every feature $f_k(\alpha_{y,k})$ is identified by a pre-specified number $dims_{k,f}$ of dimensions. Let $dims_k(f_k(\alpha_{y,k}))$ be the set of dimensions selected according to some heuristic. Then we have that

$$f_k(\alpha_{y,k})(p) = \begin{cases} \eta_k(\alpha_{x,k})(p), & \text{if } p \in dims_k(f_k(\alpha_{y,k})) \\ [\alpha_{y,k}(p), \alpha_{y,k}(p)] & \text{otherwise.} \end{cases}$$
 (2)

Moreover, we need a set of features to partition the region $\eta_k(\alpha_{x,k})$ as follows.

Definition 8. A set $\{f_1, ..., f_m\}$ of regions is a partition of $\eta_k(\alpha_{x,k})$, written as $\pi(\eta_k(\alpha_{x,k}))$, if $dims_{k,f}(f_i) \cap dims_{k,f}(f_i) = \emptyset$ for $i, j \in \{1, ..., m\}$ and $\eta_k(\alpha_{x,k}) = \times_{i=1}^m f_i$.

Given such a partition $\pi(\eta_k(\alpha_{x,k}))$, we define a function acts(x,k) by

$$acts(x,k) = \{\alpha_{v,k} \in x \mid x \in \pi(\eta_k(\alpha_{x,k}))\}$$
 (3)

which contains one point for each feature. Then, we reduce the checking of 0-variation of a region $\eta_k(\alpha_{x,k})$ to the following problems:

- checking whether the points in acts(x, k) have the same class as $\alpha_{x,k}$, and
- checking the 0-variation of all features in $\pi(\eta_k(\alpha_{x,k}))$.

In the above procedure, the checking of points in acts(x, k) can be conducted either by following a pre-specified sequential order (single-path search) or by exhaustively searching all possible orders (multi-path search). In Section 5 we demonstrate that single-path search according to the prominence of features can enable us to find adversarial examples, while multi-path search may find other examples whose distance to the original input image is smaller.

4.4 Selection of Regions and Manipulations

The procedure summarised in Algorithm 1 is typically invoked for a given image in the input layer, but, providing insight about hidden layers is available, it can start from any layer L_l in the network. The selection of regions can be automated, as described below.

For the first layer to be considered, i.e., k = l, the region $\eta_k(\alpha_{x,k})$ is defined by first selecting the subset of $dims_k$ dimensions from P_k whose activation values are furthest away from the average activation value of the layer¹. Intuitively, the knowledge represented by these activations is more explicit than the knowledge represented by the other dimensions, and manipulations over more explicit knowledge are more likely to result in a class change. Let $avg_k = (\sum_{p \in P_k} \alpha_{x,k}(p))/n_k$ be the average activation value of layer L_k . We let $dims_k(\eta_k(\alpha_{x,k}))$ be the first $dims_k$ dimensions $p \in P_k$ with the greatest values $|\alpha_{x,k}(p) - avg|$ among all dimensions, and then define

$$\eta_k(\alpha_{x,k}) = \times_{p \in dims_k(\eta_k(\alpha_{x,k}))} [\alpha_{x,k}(p) - s_p * m_p, \alpha_{x,k}(p) + s_p * m_p] \tag{4}$$

i.e., a $dims_k$ -polytope containing the activation $\alpha_{x,k}$, where s_p represents a small span and m_p represents the number of such spans. Let $V_k = \{s_p, m_p \mid p \in dims_k(\eta_k(\alpha_{x,k}))\}$ be a set of variables.

Let d be a function mapping from $dims_k(\eta_k(\alpha_{x,k}))$ to $\{-1,0,+1\}$ such that $\{d(p) \neq 0 \mid p \in dims_k(\eta_k(\alpha_{x,k}))\} \neq \emptyset$, and $D(dims_k(\eta_k(\alpha_{x,k})))$ be the set of such functions. Let a manipulation δ_t^L be

$$\delta_k^d(\alpha_{y,k})(p) = \begin{cases} \alpha_{y,k}(p) - s_p & \text{if } d(p) = -1\\ \alpha_{y,k}(p) & \text{if } d(p) = 0\\ \alpha_{y,k}(p) + s_p & \text{if } d(p) = +1 \end{cases}$$
 (5)

¹ We also considered other approaches, including computing derivatives up to several layers, but for the experiments we conduct they are less effective.

for activation $\alpha_{y,k} \in \eta_k(\alpha_{x,k})$. That is, each manipulation changes a subset of the dimensions by the span s_p , according to the directions given in d. The set Δ_k is defined by collecting the set of all such manipulations. Based on this, we can define a set $\mathcal{L}(\eta_k(\alpha_{x,k}))$ of ladders, which is complete and covering.

Determining the region η_k according to η_{k-1} Given $\eta_{k-1}(\alpha_{x,k-1})$ and the functions ϕ_k and ψ_k , we can automatically determine a region $\eta_k(\alpha_{x,k})$ satisfying Definition 6 using the following approach. According to the function ϕ_k , the activation value $\alpha_{x,k}(p)$ of perceptron $p \in P_k$ is computed from activation values of a subset of perceptrons in P_{k-1} . We let $Vars(p) \subseteq P_{k-1}$ be such a set of perceptrons. The selection of dimensions in $dims_k(\eta_k(\alpha_{x,k}))$ depends on $dims_{k-1}(\eta_{k-1}(\alpha_{x,k-1}))$ and ϕ_k , by requiring that, for every $p' \in dims_{k-1}(\eta_{k-1}(\alpha_{x,k-1}))$, there is at least one dimension $p \in dims_k(\eta_k(\alpha_{x,k}))$ such that $p' \in Vars(p)$. We let

$$dims_{k}(\eta_{k}(\alpha_{x,k})) = \{ \arg \max_{p \in P_{k}} \{ |\alpha_{x,k}(p) - avg_{k}| \mid p' \in Vars(p) \} \mid p' \in dims_{k-1}(\eta_{k-1}(\alpha_{x,k-1})) \}$$
(6)

Therefore, the restriction of Definition 6 can be expressed with the following formula:

$$\forall \alpha_{v,k-1} \in \eta_k(\alpha_{x,k-1}) : \alpha_{v,k-1} \in \psi_k(\eta_k(\alpha_{x,k})). \tag{7}$$

We omit the details of rewriting $\alpha_{y,k-1} \in \eta_k(\alpha_{x,k-1})$ and $\alpha_{y,k-1} \in \psi_k(\eta_k(\alpha_{x,k}))$ into Boolean expressions, which follow from standard techniques. Note that this expression includes variables in V_k , V_{k-1} and $\alpha_{y,k-1}$. The variables in V_{k-1} are fixed for a given $\eta_{k-1}(\alpha_{x,k-1})$. Because such a region $\eta_k(\alpha_{x,k})$ always exists, a simple iterative procedure can be invoked to gradually increase the size of the region represented with variables in V_k to eventually satisfy the expression.

Determining the manipulation set Δ_k according to $\eta_k(\alpha_{x,k})$, $\eta_{k-1}(\alpha_{x,k-1})$, and Δ_{k-1} . The values of the variables V_k obtained from the satisfiability of Eqn (7) yield a definition of manipulations using Eqn (5). However, the obtained values for span variables s_p do not necessarily satisfy the "refinement by layer" relation as defined in Definition 7. Therefore, we need to adapt the values for the variables V_k while, at the same time, retaining the region $\eta_k(\alpha_{x,k})$. To do so, we could rewrite the constraint in Definition 7 into a formula, which can then be solved by an SMT solver. But, in practice, we notice that such *precise* computations easily lead to overly small spans s_p , which in turn result in an unacceptable amount of computation needed to verify the relation N, η_k , $\Delta_k \models x$.

To reduce computational cost, we work with a weaker "refinable in layer L_k " notion, parameterised with respect to precision ε . Given two activations $\alpha_{y,k}$ and $\alpha_{m,k}$, we use $dist(\alpha_{y,k}, \alpha_{m,k})$ to represent their distance.

Definition 9. A manipulation $\delta_{k-1}(\alpha_{y,k-1})$ is refinable in layer L_k with precision $\varepsilon > 0$ if there exists a sequence of activations $\alpha_{x_0,k},...,\alpha_{x_j,k} \in D_{L_k}$ and valid manipulations $\delta_k^1 \in V(\alpha_{x_0,k}),...,\delta_k^d \in V(\alpha_{x_{j-1},k})$ such that $\alpha_{y,k} = \alpha_{x_0,k}, \delta_{k-1,k}(\alpha_{y,k-1}) \in rec(\alpha_{x_{j-1},k},\alpha_{x_j,k})$, $dist(\alpha_{x_{j-1},k},\alpha_{x_j,k}) \le \epsilon$, and $\alpha_{x_i,k} = \delta_k^t(\alpha_{x_{i-1},k})$ for $1 \le t \le j$. Given a neural network N and an input x, the manipulations Δ_k are a refinement by layer of $\eta_k, \eta_{k-1}, \Delta_{k-1}$ with

precision ε if, for all $\alpha_{y,k-1} \in \eta_{k-1}(\alpha_{x,k-1})$, all its legal manipulations $\delta_{k-1}(\alpha_{y,k-1})$ are refinable in layer L_k with precision ε .

Comparing with Definition 7, the above definition replaces $\delta_{k-1,k}(\alpha_{y,k-1}) = \alpha_{x_j,k}$ with $\delta_{k-1,k}(\alpha_{y,k-1}) \in rec(\alpha_{x_{j-1},k},\alpha_{x_j,k})$ and $dist(\alpha_{x_{j-1},k},\alpha_{x_j,k}) \leq \varepsilon$. Intuitively, instead of requiring a manipulation to reach the activation $\delta_{k-1,k}(\alpha_{y,k-1})$ precisely, this definition allows for each $\delta_{k-1,k}(\alpha_{y,k-1})$ to be within the hyper-rectangle $rec(\alpha_{x_{j-1},k},\alpha_{x_j,k})$. To find suitable values for V_k according to the approximate "refinement-by-layer" relation, we use a variable h to represent the maximal number of manipulations of layer L_k used to express a manipulation in layer k-1. The value of h (and variables s_p and n_p in V_k) are automatically adapted to ensure the satisfiability of the following formula, which expresses the constraints of Definition 9:

$$\forall \alpha_{y,k-1} \in \eta_{k}(\alpha_{x,k-1}) \forall d \in D(dims_{k}(\eta_{k}(\alpha_{x,k-1}))) \forall \delta_{k-1}^{d} \in V_{k-1}(\alpha_{y,k-1})$$

$$\exists \alpha_{y_{0},k}, ..., \alpha_{y_{h},k} \in \eta_{k}(\alpha_{x,k}) : \alpha_{y_{0},k} = \alpha_{y,k} \land \bigwedge_{t=0}^{h-1} \alpha_{y_{t+1},k} = \delta_{k}^{d}(\alpha_{y_{t},k}) \land$$

$$\bigvee_{t=0}^{h-1} (\delta_{k-1,k}^{d}(\alpha_{y,k}) \in rec(\alpha_{y_{t},k}, \alpha_{y_{t+1},k}) \land dist(\alpha_{y_{t},k}, \alpha_{y_{t+1},k}) \leq \varepsilon).$$

$$(8)$$

It is noted that s_p and m_p for $p \in dims_k(\eta_k(\alpha_{x,k}))$ are employed when expressing δ_k^d . The manipulation δ_k^d is obtained from δ_{k-1}^d by considering the corresponding relation between dimensions in $dims_k(\eta_k(\alpha_{x,k}))$ and $dims_{k-1}(\eta_{k-1}(\alpha_{x,k-1}))$.

Adversarial examples shown in Figures 8, 9, and 10 were found using single-path search and automatic selection of regions and manipulations.

4.5 Mapping Back to Input Layer

When manipulating the hidden layers, we may need to map back an activation in layer k to the input layer to obtain an input image that resulted in misclassification, which involves computation of $Pre_0(\alpha_{y,k})$ described next. To check the 0-variation of a region $\eta_k(\alpha_{x,k})$, we need to compute $\text{diff}_n(\alpha_{x,n},\alpha_{y,n})$ for many points $\alpha_{y,x}$ in $\eta_k(\alpha_{x,k})$, where $\text{diff}_n: D_{L_n} \times D_{L_n} \to \{0,1\}$ is given by $\text{diff}_n(\alpha_{x,n},\alpha_{y,n}) = 0$ if $\alpha_{x,n} = \alpha_{y,n}$ and 1 otherwise. Because $\alpha_{x,n}$ is known, we only need to compute $\alpha_{y,n}$. We can compute $\alpha_{y,n}$ by finding a point $\alpha_{y,0} \in Pre_0(\alpha_{y,k})$ and then using the neural network to predict the value $\alpha_{y,n}$. It should be noted that, although $Pre_0(\alpha_{y,k})$ may include more than one point, all points have the same class, so any point in $Pre_0(\alpha_{y,k})$ is sufficient for our purpose.

To compute $\alpha_{y,0}$ from $\alpha_{y,k}$, we use functions $\psi_k, \psi_{k-1}, ..., \psi_1$ and compute points $\alpha_{y,k-1}, \alpha_{y,k-2}, ..., \alpha_{y,0}$ such that

$$\alpha_{y,j-1} = \psi_j(\alpha_{y,j}) \land \alpha_{y,j-1} \in \eta_{j-1}(\alpha_{x,j-1})$$

for $1 \le j \le k$. The computation relies on an SMT solver to encode the functions $\psi_k, \psi_{k-1}, ..., \psi_1$ if they are piecewise linear functions, and by taking the corresponding inverse functions directly if they are sigmoid functions. It is possible that, for some $1 \le j \le k$, no point can be found by SMT solver, which means that the point $\alpha_{y,k}$ does not have any corresponding point in the input layer. We can safely discard these points. The maxpooling function ψ_j selects from every m * m dimensions the maximal element for some m > 0. The computation of the maxpooling layer ψ_{j-1} is combined with the computation of the next layer ψ_j , that is, finding $\alpha_{v,j-2}$ with the following expression

$$\exists \alpha_{x,j-1} : \alpha_{y,j-2} = \psi_{j-1}(\psi_j(\alpha_{y,j})) \land \alpha_{y,j-1} \in \eta_{j-1}(\alpha_{x,j-1}) \land \alpha_{y,j-2} \in \eta_{j-2}(\alpha_{x,j-2})$$

This is to ensure that in the expression $\alpha_{y,j-2} = \psi_{j-1}(\psi_j(\alpha_{y,j}))$ we can reuse m * m - 1 elements in $\alpha_{x,j-2}$ and only need to replace the maximal element.

Figures 8, 9, and 10 show images obtained by mapping back from the first hidden layer to the input layer.

5 Experimental Results

The proposed framework has been implemented as a software tool called DLV (Deep Learning Verification) [2] written in Python, see Appendix of [20] for details of input parameters and how to use the tool. The SMT solver we employ is Z3 [8], which has Python APIs. The neural networks are built from a widely-used neural networks library Keras [3] with a deep learning package Theano [6] as its backend.

We validate DLV on a set of experiments performed for neural networks trained for classification based on a predefined multi-dimensional surface (small size networks), as well as image classification (medium size networks). These networks respectively use two representative types of layers: fully connected layers and convolutional layers. They may also use other types of layers, e.g., the ReLU layer, the pooling layer, the zero-padding layer, and the dropout layer. The first three demonstrate the single-path search functionality on the Euclidean (L^2) norm, whereas the fourth (GTSRB) multipath search for the L^1 and L^2 norms.

The experiments are conducted on a MacBook Pro laptop, with 2.7 GHz Intel Core i5 CPU and 8 GB memory.

Two-Dimensional Point Classification Network To demonstrate exhaustive verification facilitated by our framework, we consider a neural network trained for classifying points above and below a two-dimensional curve shown in red in Figure 6 and Figure 7. The network has three fully-connected hidden layers with the ReLU activation function. The input layer has two perceptrons, every hidden layer has 20 perceptrons, and the output layer has two perceptrons. The network is trained with 5,000 points sampled from the provided two-dimensional space, and has an accuracy of more than 99%.

For a given input x = (3.59, 1.11), we start from the input layer and define a region around this point by taking unit steps in both directions

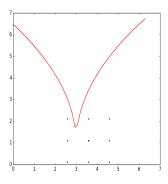
$$\eta_0(\alpha_{x,0}) = [3.59 - 1.0, 3.59 + 1.0] \times [1.11 - 1.0, 1.11 + 1.0] = [2.59, 4.59] \times [0.11, 2.11]$$

The manipulation set Δ_0 is shown in Figure 6: there are 9 points, of which the point in the middle represents the activation $\alpha_{x,0}$ and the other 8 points represent the activations resulting from applying one of the manipulations in Δ_0 on $\alpha_{x,0}$. Note that, although there are class changes in the region $\eta_0(\alpha_{x,0})$, the manipulation set Δ_0 is not able to detect such changes. Therefore, we have that $N, \eta_0, \Delta_0 \models x$.

Now consider layer k = 1. To obtain the region $\eta_1(\alpha_{x,1})$, the tool selects two dimensions $p_{1,17}, p_{1,19} \in P_1$ in layer L_1 with indices 17 and 19 and computes

$$\eta_1(\alpha_{x,1}) = [\alpha_{x,1}(p_{1,17}) - 3.6, \alpha_{x,1}(p_{1,17}) + 3.6] \times [\alpha_{x,1}(p_{1,19}) - 3.52, \alpha_{x,1}(p_{1,19}) + 3.52]$$

The manipulation set Δ_1 , after mapping back to the input layer with function ψ_1 , is given as Figure 7. Note that η_1 and η_0 satisfy Definition 6, and Δ_1 is a refinement by layer of



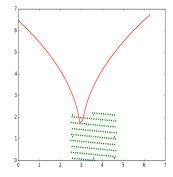


Fig. 6. Input layer

Fig. 7. First hidden layer

 η_0, Δ_0 and η_1 . We can see that a class change can be detected (represented as the red coloured point). Therefore, we have that $N, \eta_1, \Delta_1 \not\models x$.

Image Classification Network for the MNIST Handwritten Image Dataset The well-known MNIST image dataset contains images of size 28×28 and one channel and the network is trained with the source code given in [5]. The trained network is of medium size with 600,810 parameters, has an accuracy of more than 99%, and is state-of-the-art. It has 12 layers, within which there are 2 convolutional layers, as well as layers such as ReLU, dropout, fully-connected layers and a softmax layer. The images are preprocessed to make the value of each pixel within the bound [0, 1].

Given an image x, we start with layer k=1 and the parameter set to at most 150 dimensions (there are 21632 dimensions in layer L_1). All η_k, Δ_k for $k \ge 2$ are computed according to the simple heuristic mentioned in Section 4.2 and satisfy Definition 6 and Definition 7. For the region $\eta_1(\alpha_{x,1})$, we allow changes to the activation value of each selected dimension that are within [-1,1]. The set Δ_1 includes manipulations that can change the activation value for a subset of the 150 dimensions, by incrementing or decrementing the value for each dimension by 1. The experimental results show that for most of the examples we can find a class change within 100 dimensional changes in layer L_1 , by comparing the number of pixels that have changed, and some of them can have less than 30 dimensional changes. Figure 8 presents examples of such class changes for layer L_1 . We also experiment on images with up to 40 dimensional changes in layer L_1 ; the tool is able to check the entire network, reaching the output layer and claiming that $N, \eta_k, \Delta_k \models x$ for all $k \ge 1$. While training of the network takes half an hour, finding an adversarial example takes up to several minutes.

Image Classification Network for the CIFAR-10 Small Image Dataset We work with a medium size neural network, trained with the source code from [1] for more than 12 hours on the well-known CIFAR10 dataset. The inputs to the network are images of size 32×32 with three channels. The trained network has 1,250,858 real-valued pa-




Fig. 8. Adversarial examples for a neural network trained on MNIST

rameters and includes convolutional layers, ReLU layers, max-pooling layers, dropout layers, fully-connected layers, and a softmax layer.

As an illustration of the type of perturbations that we are investigating, consider the images in Figure 9, which correspond to the parameter setting of up to 25, 45, 65, 85, 105, 125, 145 dimensions, respectively, for layer k = 1. The manipulations change the activation values of these dimensions. Each image is obtained by mapping back from the first hidden layer and represents a point close to the boundary of the corresponding region. The relation N, η_1 , $\Delta_1 \models x$ holds for the first 7 images, but fails for the last one and the image is classified as a truck. Intuitively, our choice of the region $\eta_1(\alpha_{x,1})$ identifies the subset of dimensions with most extreme activations, taking advantage of the analytical capability of the first hidden layer. A higher number of selected dimensions implies a larger region in which we apply manipulations, and, more importantly, suggests a more dramatic change to the knowledge represented by the activations when moving to the boundary of the region.



Fig. 9. An illustrative example of mapping back to input layer from the Cifar-10 mataset: the last image classifies as a truck.

We also work with 500 dimensions and otherwise the same experimental parameters as for MNIST. Figure 13 in Appendix of [20] gives 16 pairs of original images (classified correctly) and perturbed images (classified wrongly). We found that, while the manipulations lead to human-recognisable modifications to the images, the perturbed images can be classified wrongly by the network. For each image, finding an adversarial example ranges from seconds to 20 minutes.

Image Classification Network for the ImageNet Dataset We also conduct experiments on a large image classification network trained on the popular ImageNet dataset. The images are of size 224×224 and have three channels. The network is the model of the 16-layer network [34], called VGG16, used by the VGG team in the ILSVRC-

2014 competition, downloaded from [7]. The trained network has 138,357,544 real-valued parameters and includes convolutional layers, ReLU layers, zero-padding layers, dropout layers, max-pooling layers, fully-connected layers, and a softmax layer. The experimental parameters are the same as for the previous two experiments, except that we work with 20,000 dimensions.

Several additional pairs of original and perturbed images are included in Figure 14 in Appendix of [20]. In Figure 10 we also give two examples of street sign images. The image on the left is reported unsafe for the second layer with 6346 dimensional changes (0.2% of the 3,211,264 dimensions of layer L_2). The one on the right is reported safe for 20,000 dimensional changes of layer L_2 . It appears that more complex manipulations, involving more dimensions (perceptrons), are needed in this case to cause a class change.



Fig. 10. Street sign images. Found an adversarial example for the left image (class changed into bird house), but cannot find an adversarial example for the right image for 20,000 dimensions.

5.1 The German Traffic Sign Recognition Benchmark (GTSRB)

We evaluate DLV on the GTSRB dataset (by resizing images into size 32*32), which has 43 classes. Figure 11 presents the results for the multi-path search. The first case (approx. 20 minutes to manipulate) is a stop sign (confidence 1.0) changed into a speed limit of 30 miles, with an L_1 distance of 0.045 and L_2 distance of 0.19. The confidence of the manipulated image is 0.79. The second, easy, case (seconds to manipulate) is a speed limit of 80 miles (confidence 0.999964) changed into a speed limit of 30 miles, with an L_1 distance of 0.004 and L_2 distance of 0.06. The confidence of the manipulated image is 0.99 (a very high confidence of misclassification). Also, a "go right" sign can be easily manipulated into a sign classified as "go straight".

Figure 16 in [20] presents additional adversarial examples obtained when selecting single-path search.

6 Comparison

We compare our approach with two existing approaches for finding adversarial examples, i.e., fast gradient sign method (FGSM) [36] and Jacobian saliency map algorithm




Fig. 11. Adversarial examples for the network trained on the GTSRB dataset by multipath search

(JSMA) [28]. FGSM calculates the optimal attack for a linear approximation of the network cost, whereas DLV explores a proportion of dimensions in the feature space in the input or hidden layers. JSMA finds a set of dimensions in the input layer to manipulate, according to the linear approximation (by computing the Jacobian matrix) of the model from current output to a nominated target output. Intuitively, the difference between DLV's manipulation and JSMA is that DLV manipulates over features discovered in the activations of the hidden layer, while JSMA manipulates according to the partial derivatives, which depend on the parameters of the network.

Experiment 1. We randomly select an image from the MNIST dataset. Figure 12 shows some intermediate and final images obtained by running the three approaches: FGSM, JSMA and DLV. FGSM has a single parameter, ϵ , where a greater ϵ represents a greater perturbation along the gradient of cost function. Given an ϵ , for each input example a perturbed example is returned and we test whether it is an adversarial example by checking for misclassification against the original image. We gradually increase the parameter $\epsilon = 0.05, 0.1, 0.2, 0.3, 0.4$, with the last image (i.e., $\epsilon = 0.4$) witnessing a class change, see the images in the top row of Figure 12. FGSM can efficiently manipulate a set of images, but it requires a relatively large manipulation to find a misclassification.

For the JSMA approach, we conduct the experiment on a setting with parameters $\epsilon=0.1$ and $\theta=1.0$. The parameter $\epsilon=0.1$ means that we only consider adversarial examples changing no more than 10% of all the pixels, which is sufficient here. As stated in [29], the parameter $\theta=1.0$, which allows a maximum change to every pixel, can ensure that fewer pixels need to be changed. The approach takes a series of manipulations to gradually lead to a misclassification, see the images in the middle row of Figure 12. The misclassified image has an L^2 (Euclidean) distance of 0.17 and an L^1 (Manhattan) distance of 0.03 from the original image. While JSMA can find adversarial examples with smaller distance from the original image, it takes longer to manipulate a set of images.

Both FGSM and JSMA follow their specific heuristics to deterministically explore the space of images. However, in some cases, the heuristics may omit better adversarial examples. In the experiment for DLV, instead of giving features a specific order and manipulating them sequentially, we allow the program to nondeterministically choose features. This is currently done by MCTS (Monte Carlo Tree Search), which has a theoretical guarantee of convergence for infinite sampling. Therefore, the high-dimensional space is explored by following many different paths. By taking the same manipulation

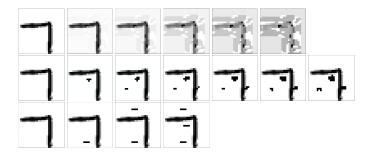


Fig. 12. FGSM vs. JSMA vs. DLV, where FGSM and JSMA search a single path and DLV multiple paths. Top row: Original image (7) perturbed deterministically by FGSM with $\epsilon = 0.05, 0.1, 0.2, 0.3, 0.4$, with the final image (i.e., $\epsilon = 0.4$) misclassified as 9. Middle row: Original image (7) perturbed deterministically by JSMA with $\epsilon = 0.1$ and $\theta = 1.0$. We show even numbered images of the 12 produced by JSMA, with the final image misclassified as 3. Bottom row: Original image (7) perturbed nondeterministically by DLV, for the same manipulation on a single pixel as that of JSMA (i.e., $s_p * m_p = 1.0$) and working in the input layer, with the final image misclassified as 3.

on a single pixel as that of JSMA (i.e., $s_p * m_p = 1.0$) and working on the input layer, DLV is able to find another perturbed image that is also classified as 3 but has a smaller distance (L^2 distance is 0.14 and L^1 distance is 0.02) from the original image, see the images in the last row of Figure 12. In terms of the time taken to find an adversarial example, DLV may take longer than JSMA, since it searches over many different paths.

	FGSM ($\epsilon = 0.1$)	(0.2)	(0.4)	DLV $(dims_l = 75)$	(150)	(450)	$JSMA (\theta = 0.1)$	(0.4)
L^2	0.08	0.15	0.32	0.19	0.22	0.27	0.11	0.11
L^1	0.06	0.12	0.25	0.04	0.06	0.09	0.02	0.02
%	17.5%	70.9%	97.2%	52.3%	79%	98%	92%	99%

Table 1. FGSM vs. DLV (on a single path) vs. JSMA

Experiment 2. Table 1 gives a comparison of robustness evaluation of the three appraoches on the MNIST dataset. For FGSM, we vary the input parameter ϵ according to the values $\{0.1, 0.2, 0.4\}$. For DLV, we select regions as defined in Section 4.4 on a single path (by defining a specific order on the features and manipulating them sequentially) for the first hidden layer. The experiment is parameterised by varying the maximal number of dimensions to be changed, i.e., $dims_l \in \{75, 150, 450\}$. For each input image, an adversarial example is returned, if found, by manipulating fewer than the maximal number of dimensions. When the maximal number has been reached, DLV will report failure and return the last perturbed example. For JSMA, the experiment is conducted by letting θ take the value in the set $\{0.1, 0.4\}$ and setting ϵ to 1.0.

We collect three statistics, i.e., the average L^1 distance over the adversarial examples, the average L^2 distance over the adversarial examples, and the success rate of

finding adversary examples. Let $L^d(x, \delta(x))$ for $d \in \{1, 2\}$ be the distance between an input x and the returned perturbed image $\delta(x)$, and diff $(x, \delta(x)) \in \{0, 1\}$ be a Boolean value representing whether x and $\delta(x)$ have different classes. We let

$$L^{d} = \frac{\sum_{\text{x in test set}} \operatorname{diff}(x, \delta(x)) \times L^{d}(x, \delta(x))}{\sum_{\text{x in test set}} \operatorname{diff}(x, \delta(x))}$$

and

$$\% = \frac{\sum_{x \text{ in test set}} \operatorname{diff}(x, \delta(x))}{\text{the number of examples in test set}}$$

We note that the approaches yield different perturbed examples $\delta(x)$.

The test set size is 500 images selected randomly. DLV takes 1-2 minutes to manipulate each input image in MNIST. JSMA takes about 10 minutes for each image, but it works for 10 classes, so the running time is similar to that of DLV. FGSM works with a set of images, so it is the fastest per image.

For the case when the success rates are very high, i.e., 97.2% for FGSM with $\epsilon = 0.4$, 98% for DLV with $dims_l = 450$, and 99% for JSMA with $\theta = 0.4$, JSMA has the smallest average distances, followed by DLV, which has smaller average distances than FGSM on both L^1 and L^2 distances.

We mention that a smaller distance leading to a misclassification may result in a lower rate of transferability [29], meaning that a misclassification can be harder to witness on another model trained on the same (or a small subset of) data-set.

7 Related Work

AI safety is recognised an an important problem, see e.g., [33,10]. An early verification approach for neural networks was proposed in [30], where, using the notation of this paper, safety is defined as the existence, for all inputs in a region $\eta_0 \in D_{L_0}$, of a corresponding output in another region $\eta_n \subseteq D_{L_n}$. They encode the entire network as a set of constraints, approximating the sigmoid using constraints, which can then be solved by a SAT solver, but their approach only works with 6 neurons (3 hidden neurons). A similar idea is presented in [32]. In contrast, we work layer by layer and obtain much greater scalability. Since the first version of this paper appeared [20], another constraint-based method has been proposed in [21] which improves on [30]. While they consider more general correctness properties than this paper, they can only handle the ReLU activation functions, by extending the Simplex method to work with the piecewise linear ReLU functions that cannot be expressed using linear programming. This necessitates a search tree (instead of a search path as in Simplex), for which a heuristic search is proposed and shown to be complete. The approach is demonstrated on networks with 300 ReLU nodes, but as it encodes the full network it is unclear whether it can be scaled to work with practical deep neural networks: for example, the MNIST network has 630,016 ReLU nodes. They also handle continuous spaces directly without discretisation, the benefits of which are not yet clear, since it is argued in [19] that linear behaviour in high-dimensional spaces is sufficient to cause adversarial examples.

Concerns about the instability of neural networks to adversarial examples were first raised in [13,36], where optimisation is used to identify misclassifications. A method

for computing the perturbations is also proposed, which is based on box-constrained optimisation and is approximate in view of non-convexity of the search space. This work is followed by [19], which introduced the much faster FGSM method, and [22], which employed a compromise between the two (iterative, but with a smaller number of iterations than [36]). In our notation, [19] uses a deterministic, iterative manipulation $\delta(x) = x + \epsilon sign(\nabla_x J(x, \alpha_{x,n}))$, where x is an image in matrix representation, ϵ is a hyper-parameter that can be tuned to get different manipulated images, and $J(x, \alpha_{x,n})$ is the cross-entropy cost function of the neural network on input x and class $\alpha_{x,n}$. Therefore, their approach will test a set of discrete points in the region $\eta_0(\alpha_{x,0})$ of the input layer. Therefore these manipulations will test a lasso-type ladder tree (i.e., a ladder tree without branches) $\mathcal{L}(\eta_k(\alpha_{x,k}))$, which does not satisfy the covering property. In [26], instead of working with a single image, an evolutionary algorithm is employed for a population of images. For each individual image in the current population, the manipulation is the mutation and/or crossover. While mutations can be nondeterministic, the manipulations of an individual image are also following a lasso-type ladder tree which is not covering. We also mention that [38] uses several distortions such as JPEG compression, thumbnail resizing, random cropping, etc, to test the robustness of the trained network. These distortions can be understood as manipulations. All these attacks do not leverage any specific properties of the model family, and do not guarantee that they will find a misclassified image in the constraint region, even if such an image exists.

The notion of robustness studied in [18] has some similarities to our definition of safety, except that the authors work with values averaged over the input distribution μ , which is difficult to estimate accurately in high dimensions. As in [36,22], they use optimisation without convergence guarantees, as a result computing only an approximation to the minimal perturbation. In [12] pointwise robustness is adopted, which corresponds to our general safety; they also use a constraint solver but represent the full constraint system by reduction to a convex LP problem, and only verify an approximation of the property. In contrast, we work directly with activations rather than an encoding of activation functions, and our method exhaustively searches through the complete ladder tree for an adversarial example by iterative and nondeterministic application of manipulations. Further, our definition of a manipulation is more flexible, since it allows us to select a subset of dimensions, and each such subset can have a different region diameter computed with respect to a different norm.

8 Conclusions

This paper presents an automated verification framework for checking safety of deep neural networks that is based on a systematic exploration of a region around a data point to search for adversarial manipulations of a given type, and propagating the analysis into deeper layers. Though we focus on the classification task, the approach also generalises to other types of networks. We have implemented the approach using SMT and validated it on several state-of-the-art neural network classifiers for realistic images. The results are encouraging, with adversarial examples found in some cases in a matter of seconds when working with few dimensions, but the verification process itself is exponential in the number of features and has prohibitive complexity for larger images. The

performance and scalability of our method can be significantly improved through parallelisation. It would be interesting to see if the notions of regularity suggested in [24] permit a symbolic approach, and whether an abstraction refinement framework can be formulated to improve the scalability and computational performance.

Acknowledgements. This paper has greatly benefited from discussions with several researchers. We are particularly grateful to Martin Fraenzle, Ian Goodfellow and Nicolas Papernot.

References

- 1. CIFAR10 model for Keras. https://github.com/fchollet/keras/blob/master/examples/cifar10_cnn.py.
- 2. DLV. https://github.com/verideep/dlv.
- 3. Keras. https://keras.io.
- 4. Large scale visual recognition challenge. http://www.image-net.org/challenges/LSVRC/.
- 5. MNIST CNN network. https://github.com/fchollet/keras/blob/master/examples/mnist_cnn.py.
- 6. Theano. http://deeplearning.net/software/theano/.
- 7. VGG16 model for Keras. https://gist.github.com/baraldilorenzo/07d7802847aaad0a35d3.
- 8. Z3. http://rise4fun.com/z3.
- Luigi Ambrosio, Nicola Fusco, and Diego Pallara. Functions of bounded variation and free discontinuity problems. Oxford Mathematical Monographs. Oxford University Press, 2000.
- Dario Amodei, Chris Olah, Jacob Steinhardt, Paul Christiano, John Schulman, Dario Amodei, Chris Olah, Jacob Steinhardt, Paul Christiano, John Schulman, and Dan Mané. Concrete problems in AI safety. *CoRR*, abs/1606.06565, 2016.
- Fabio Anselmi, Joel Z. Leibo, Lorenzo Rosasco, Jim Mutch, Andrea Tacchetti, and Tomaso Poggio. Unsupervised learning of invariant representations. *Theoretical Computer Science*, 633:112–121, 2016.
- Osbert Bastani, Yani Ioannou, Leonidas Lampropoulos, Dimitrios Vytiniotis, Aditya Nori, and Antonio Criminisi. Measuring neural net robustness with constraints. *CoRR*, abs/1605.07262, 2016. To appear in NIPS.
- Battista Biggio, Igino Corona, Davide Maiorca, Blaine Nelson, Nedim Srndic, Pavel Laskov, Giorgio Giacinto, and Fabio Roli. Evasion attacks against machine learning at test time. In ECML/PKDD 2013, pages 387–402, 2013.
- 14. Christopher M Bishop. *Neural networks for pattern recognition*. Oxford university press, 1995.
- 15. Mariusz Bojarski, Davide Del Testa, Daniel Dworakowski, Bernhard Firner, Beat Flepp, Prasoon Goyal, Lawrence D. Jackel, Mathew Monfort, Urs Muller, Jiakai Zhang, Xin Zhang, Jake Zhao, and Karol Zieba. End to end learning for self-driving cars. *arXiv:1604.07316*, 2016.
- Gunnar E. Carlsson, Tigran Ishkhanov, Vin de Silva, and Afra Zomorodian. On the local behavior of spaces of natural images. *International Journal of Computer Vision*, 76(1), 2008.
- 17. Lisa Anne Hendricks Dong Huk Park, Zeynep Akata, Bernt Schiele, Trevor Darrell, and Marcus Rohrbach. Attentive explanations: Justifying decisions and pointing to the evidence. arxiv.org/abs/1612.04757, 2016.
- 18. Alhussein Fawzi, Omar Fawzi, and Pascal Frossard. Analysis of classifiers' robustness to adversarial perturbations. *CoRR*, abs/1502.02590, 2015.
- Ian J. Goodfellow, Jonathon Shlens, and Christian Szegedy. Explaining and harnessing adversarial examples. CoRR, abs/1412.6572, 2014.
- 20. Xiaowei Huang, Marta Kwiatkowska, Sen Wang, and Min Wu. Safety verification of deep neural networks. https://arxiv.org/abs/1610.06940, 2016.

- 21. Guy Katz, Clark Barrett, David Dill, Kyle Julian, and Mykel Kochenderfer. Reluplex: An efficient SMT solver for verifying deep neural networks. In *CAV 2017*, 2017. To appear.
- Alexey Kurakin, Ian Goodfellow, and Samy Bengio. Adversarial examples in the physical world. arXiv:1607.02533, 2016.
- 23. Yann LeCun, Yoshua Bengio, and Geoffrey Hinton. Deep learning. *Nature*, 521:436–444, 2015.
- Stéphane Mallat. Understanding deep convolutional networks. Philosohical Transactions of the Royal Society A, 2016.
- 25. Seyed-Mohsen Moosavi-Dezfooli, Alhussein Fawzi, and Pascal Frossard. Deepfool: a simple and accurate method to fool deep neural networks. *CoRR*, abs/1511.04599, 2015.
- Anh Nguyen, Jason Yosinski, and Jeff Clune. Deep neural networks are easily fooled: High
 confidence predictions for unrecognizable images. In Computer Vision and Pattern Recognition (CVPR '15), 2015.
- Nicolas Papernot, Ian Goodfellow, Ryan Sheatsley, Reuben Feinman, and Patrick McDaniel. cleverhans v1.0.0: an adversarial machine learning library. arXiv preprint arXiv:1610.00768, 2016.
- 28. Nicolas Papernot, Patrick McDaniel, Somesh Jha, Matt Fredrikson, Z Berkay Celik, and Ananthram Swami. The limitations of deep learning in adversarial settings. In *Proceedings of the 1st IEEE European Symposium on Security and Privacy*, 2015.
- Nicolas Papernot, Patrick Drew McDaniel, Ian J. Goodfellow, Somesh Jha, Z. Berkay Celik, and Ananthram Swami. Practical black-box attacks against deep learning systems using adversarial examples. *CoRR*, abs/1602.02697, 2016.
- Luca Pulina and Armando Tacchella. An abstraction-refinement approach to verification of artificial neural networks. In CAV 2010, pages 243–257, 2010.
- 31. Marco Tulio Ribeiro, Sameer Singh, and Carlos Guestrin. "why should i trust you?": Explaining the predictions of any classifier. In ACM SIGKDD International Conference on Knowledge Discovery and Data Mining (KDD2016), 2016.
- Karsten Scheibler, Leonore Winterer, Ralf Wimmer, and Bernd Becker. Towards verification
 of artificial neural networks. In 18th Workshop on Methoden und Beschreibungssprachen
 zur Modellierung und Verifikation von Schaltungen und Systemen" (MBMV), pages 30–40,
 2015.
- 33. Sanjit A. Seshia and Dorsa Sadigh. Towards verified artificial intelligence. *CoRR*. abs/1606.08514, 2016.
- 34. Karen Simonyan and Andrew Zisserman. Very deep convolutional networks for large-scale image recognition. *arXiv:1409.1556*, 2014.
- 35. J. Stallkamp, M. Schlipsing, J. Salmen, and C. Igel. Man vs. computer: Benchmarking machine learning algorithms for traffic sign recognition. *Neural Networks*, 32:323–332, 2012.
- 36. Christian Szegedy, Wojciech Zaremba, Ilya Sutskever, Joan Bruna, Dumitru Erhan, Ian Goodfellow, and Rob Fergus. Intriguing properties of neural networks. In *International Conference on Learning Representations (ICLR-2014)*, 2014.
- 37. Vladimir Vapnik. Principles of risk minimization for learning theory. In *Advances in Neural Information Processing Systems 4*, [NIPS Conference, Denver, Colorado, USA, December 2-5, 1991], pages 831–838, 1991.
- 38. Stephan Zheng, Yang Song, Thomas Leung, and Ian Goodfellow. Improving the robustness of deep neural networks via stability training. In *CVPR* 2016, 2016.

A Input Parameters and Experimental Setup

The DLV tool accepts as input a network N and an image x, and has the following input parameters:

- an integer $l \in [0, n]$ indicating the starting layer L_l ,
- an integer $dims_l \ge 1$ indicating the maximal number of dimensions that need to be considered in layer L_l ,
- the values of variables s_p and m_p in V_l ; for simplicity, we ask that, for all dimensions p that will be selected by the automated procedure, s_p and m_p have the same values,
- the precision $\varepsilon \in [0, \infty)$,
- an integer $dims_{k,f}$ indicating the number of dimensions for each feature; for simplicity, we ask that every feature has the same number of dimensions and $dims_{k,f} = dims_{k',f}$ for all layers k and k', and
- type of search: either heuristic (single-path) or Monte Carlo Tree Search (MCTS) (multi-path).

A.1 Two-Dimensional Point Classification Network

```
- l = 0

- dims_l = 2,

- s_p = 1.0 and m_p = 1.0,

- \varepsilon = 0.1, and

- dims_{k,f} = 2
```

A.2 Network for the MNIST Dataset

```
- l = 1

- dims_l = 150,

- s_p = 1.0 and m_p = 1.0,

- \varepsilon = 1.0, and

- dims_{k,f} = 5
```

A.3 Network for the CIFAR-10 Dataset

```
- l = 1

- dims_l = 500,

- s_p = 1.0 and m_p = 1.0,

- \varepsilon = 1.0, and

- dims_{k,f} = 5
```

A.4 Network for the GTSRB Dataset

```
- l = 1

- dims_l = 1000,

- s_p = 1.0 and m_p = 1.0,

- \varepsilon = 1.0, and

- dims_{k,f} = 5
```

A.5 Network for the ImageNet Dataset

- l = 2
- $dim s_l = 20,000,$
- $s_p = 1.0$ and $m_p = 1.0$,
- $-\varepsilon = 1.0$, and
- $dim s_{k,f} = 5$

B Additional Adversarial Examples Found for the CIFAR-10, ImageNet, and MNIST Networks

Figure 13 and Figure 14 present additional adversarial examples for the CIFAR-10 and ImageNet networks by single-path search. Figure 15 presents adversarial examples for the MNIST network by multi-path search.



Fig. 13. Adversarial examples for a neural network trained on the CIFAR-10 dataset by single-path search

C Additional Adversarial Examples for the German Traffic Sign Recognition Benchmark (GTSRB)

Figure 16 presents adversarial examples obtained when selecting single-path search.



boxer to rhodesian ridgeback

great pyrenees to kuvasz

Fig. 14. Adversarial Examples for the VGG16 Network Trained on the imageNet Dataset By Single-Path Search




Fig. 15. Adversarial examples for the network trained on the MNIST dataset by multipath search




Fig. 16. Adversarial examples for the GTSRB dataset by single-path search

D Architectures of Neural Networks

Figure 17, Figure 18, Figure 19, and Figure 20 present architectures of the networks we work with in this paper. The network for the ImageNet dataset is from [34].

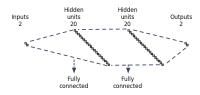


Fig. 17. Architecture of the neural network for two-dimensional point classification

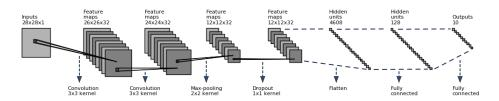
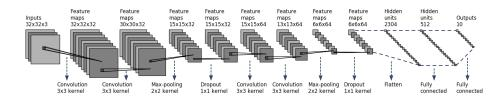


Fig. 18. Architecture of the neural network for the MNIST dataset



 $\textbf{Fig. 19.} \ \, \textbf{Architecture of the neural network for the CIFAR-10 dataset}$

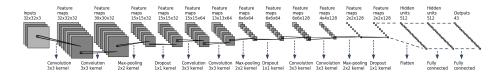


Fig. 20. Architecture of the neural network for the GTSRB dataset