Reconstructing protein and gene phylogenies by extending the framework of reconciliation

Esaie Kuitche¹, Manuel Lafond² and Aïda Ouangraoua¹

¹Department of Computer Science, Université de Sherbrooke, Sherbrooke, QC, Canada (esaie.kuitche.kamela, aida.ouangraoua)@usherbrooke.ca

²Department of Mathematics and Statistics, University of Ottawa, Ottawa, ON, Canada

Abstract

The architecture of eukaryotic coding genes allows the production of several different protein isoforms by genes. Current gene phylogeny reconstruction methods make use of a single protein product per gene, ignoring information on alternative protein isoforms. These methods often lead to inaccurate gene tree reconstructions that require to be corrected before being used in phylogenetic tree reconciliation analyses or gene products phylogeny reconstructions. Here, we propose a new approach for the reconstruction of accurate gene trees and protein trees accounting for the production of alternative protein isoforms by the genes of a gene family. We extend the concept of reconciliation to protein trees, and we define a new reconciliation problem called MINDRGT that consists in finding a gene tree that minimizes a double reconciliation cost with a given protein tree and a given species tree. We define a second problem called MINDRPGT that consists in finding a protein tree and a gene tree minimizing a double reconciliation cost, given a species tree and a set of protein subtrees. We provide algorithmic exact and heuristic solutions for some versions of the problems.

keywords: Protein Tree, Gene Tree, Species Tree, Reconciliation

1 Introduction

Recent genome analyses have revealed the ability of eukaryotic coding genes to produce several transcripts and proteins isoforms. This mechanism plays a major role in the functional diversification of genes [7, 10]. Still, current gene phylogeny reconstruction methods make use of a single protein product per gene that is usually the longest protein called the "reference protein", ignoring the production of alternative protein isoforms [1, 13, 14]. It has been shown that these sequence-based methods often return incorrect gene trees [5, 13]. Thus, several methods have been proposed for the correction of gene trees [11, 15]. Recently, a few models and algorithms aimed at reconstructing the evolution of full sets of gene products along gene trees were

introduced [3, 16]. Some models have also been proposed to study the evolution of alternative splicing and gene exonintron structures along gene trees [6, 7]. All these models require the input of accurate gene trees and are biased when the input gene trees contain errors.

Here, we explore a new approach in order to directly reconstruct accurate gene phylogenies and protein phylogenies while accounting for the production of alternative protein isoforms by genes. We introduce new models and algorithms for the reconstruction of gene phylogenies and full sets of proteins phylogenies using reconciliation [4]. We present a model of protein evolution along a gene tree that involves two types of evolutionary event called protein creation and protein loss, in addition to the classical evolutionary events of speciation, gene duplication and gene loss considered in gene-species tree reconciliation. We propose an extension of the framework of gene-species tree reconciliation in order to define the concept of protein-gene tree reconciliation, and we introduce new reconciliation problems aimed at reconstructing optimal gene trees and proteins trees. First, we define the problem of finding a gene tree minimizing the sum of the protein-gene and genespecies reconciliation costs, given the protein tree and the species tree. We call this problem the Minimum Double Reconciliation Gene Tree (MINDRGT) problem. Second, we define the problem of jointly finding a protein tree and a gene tree minimizing the sum of the protein-gene and genespecies reconciliation costs, given the species tree and a set of subtrees of the protein tree to be found. We call this problem the Minimum Double Reconciliation Protein and Gene Tree (MINDRPGT) problem.

In this paper, we first formally define, in Section 3, the new protein evolutionary models and the related reconciliation problems, MINDRGT and MINDRPGT, for the reconstruction of gene phylogenies and full sets of protein phylogenies. In Section 4, we prove the NP-hardness of some versions of MINDRGT, especially the one called MINDRGT $_{CD}$ that consists in minimizing the number of protein creation and gene duplication events. Next, in Section 5, we consider the MINDRGT problem in a special case where each gene is associated to a single protein. This restriction is relevant for the correction of gene trees output

by sequence-based gene phylogeny reconstruction methods using a single protein per gene. Such methods make the unsupported assumption that each pair of leaf proteins in the protein tree is related through a least common ancestral node that corresponds to a speciation or a gene duplication event, and then, they output a gene tree equivalent to the reconstructed protein tree. In this perspective, the MINDRGT problem under the restriction that each gene is associated to a single protein, allows pairs of proteins to be related through ancestral protein creation events, and then asks to find an optimal gene tree, possibly different from the input protein tree. In other terms, the protein tree is not confused with the gene tree, but it is used, together with the species tree, to guide the reconstruction of the gene tree. We first show that, with the additional restriction that each species contains a single gene of the gene family, one of the optimal gene trees for the MINDRGT_{CD} problem is equivalent to the input protein tree. Next, we show that, for most versions the MINDRGT problem, if species are allowed to contain more than one gene, then the optimal gene tree may differ from the input protein tree, even for the MINDRGT_{CD} problem. We then exhibit a heuristic algorithm for the MINDRGT problem that consists in building the optimal gene tree by applying modifications on the input protein tree guided by the species tree. In Section 6, we consider the MINDRPGT problem aimed at jointly reconstructing both a protein phylogeny and a gene phylogeny. We consider a restriction on the input data that requires the set of input protein subtrees to be the set of all inclusion-wise maximum subtrees of the target (real) protein tree P that contain no protein creation node. Under this restriction, we present a polynomial algorithm for reducing MINDRPGT to a special case of MINDRGT where the input protein tree P is given with a partial labeling of its nodes. The algorithm consists in first reconstructing complete subtrees of P and then combining them into P.

2 Preliminaries: protein trees, gene trees and species trees

In this section, we introduce some preliminary notations: $\mathcal S$ denotes a set of species, $\mathcal G$ a set of genes representing a gene family, and $\mathcal P$ a set of proteins produced by the genes of the gene family. The three sets are accompanied with a mapping function $s:\mathcal G\to\mathcal S$ mapping each gene to its corresponding species, and a mapping function $g:\mathcal P\to\mathcal G$ mapping each protein to its corresponding gene. In the sequel, we assume that $\mathcal S$, $\mathcal G$ and $\mathcal P$ satisfy $\{s(x):x\in\mathcal G\}=\mathcal S$ and $\{g(x):x\in\mathcal P\}=\mathcal G$, without explicitly mentioning it.

Phylogenetic trees: A tree T for a set L is a rooted binary tree whose leafset is L. The leafset of a tree T is denoted by L(T) and the set of node of T is denoted by $\mathcal{V}(T)$. Given a

node x of T, the complete subtree of T rooted at x is denoted by T[x]. The *lowest common ancestor* (lca) in T of a subset L' of L(T), denoted by $lca_T(L')$, is the ancestor common to all nodes in L' that is the most distant from the root of T. $T|_{L'}$ denotes the tree for L' obtained from the subtree of T induced by the subset of leaves L' by removing all internal nodes of degree 2, except the root. Given an internal node x of T, the children of x are arbitrarily denoted by x_l and x_r .

Proteins, genes, and species trees: In the sequel, S denotes a species tree for the set S, G denotes a gene tree for the set G, and P denotes a protein tree for the set G. The mapping function S is extended to be defined from V(G) to V(S) such that if S is an internal node of S, then $S(S) = lca_S(\{S(S') : S' \in L(G[S])\})$, i.e. the image of a node S is the leaves of S is the lea in the tree S of all the images of the leaves of S is extended to be defined from S is extended to be defined from S is extended to S is an internal node of S, then S is an internal node of S is the leaves of S is an internal node of S is the leaves of S is an internal node of S in the node of S is an internal node of S in the node of S is an internal node of S in the node of S in the node of S is an internal node of S in the node of S in the node of S is an internal node of S in the node of S in the node of S is an internal node of S in the node of S in the node of S is an internal node of S in the node of S in the node of S is an internal node of S in the node of S in the node of S is an internal node of S in the node of S in the node of S is an internal node of S in the node of S in the node of S is an internal node of S in the node of

Gene-species tree reconciliation: Each internal node of the species tree S represents an ancestral species at the moment of a speciation event (Spec) in the evolutionary history of S. The gene tree G represents the evolutionary history of the genes of the gene family G, and each internal node of G represents an ancestral gene at the moment of a Spec or a gene duplication event (Dup).

The LCA-reconciliation of G with S is a labeling function l_G from $\mathcal{V}(G) - \mathcal{L}(G)$ to $\{Spec, Dup\}$ such that the label of an internal node x of G is $l_G(x) = Spec$ if $s(x) \neq s(x_l)$ and $s(x) \neq s(x_r)$, and $l_G(x) = Dup$ otherwise. The LCA-reconciliation induces gene loss events on edges of G as follows: given an edge (x,y) of the tree G such that $y = x_l$ or $y = x_r$, a gene loss event is induced on (x,y) for each node located on the path between s(x) and s(y) in S (excluding s(x) and s(y)). If $l_G(x) = Dup$ and $s(x) \neq s(y)$, an additional loss event preceding all other loss events is induced on (x,y) for s(x). Figure 1 presents a species tree S on a set of species $S = \{a,b,c,d\}$ and a gene tree G on a gene family $G = \{a_2,a_3,b_0,b_1,b_2,b_3,c_1,c_2,c_3,d_3\}$ reconciled with S.

The LCA-reconciliation l_G induces the definition of three possible costs of reconciliation $C_{G \to S}$ between G and S. The duplication cost denoted by D(G,S) is the number of nodes x of G such that $l_G(x) = Dup$. The loss cost denoted by L(G,S) is the overall number of loss events induced by l_G on edges of G. The mutation cost denoted by M(G,S) is the sum of the duplication cost and the loss cost induced by l_G . In the example depicted in Figure 1, the duplication cost is 4, while the loss cost is 3, and the mutation cost is 7.

Homology relations between genes: Two genes x and y of the set \mathcal{G} are called *orthologs* if $l_G(lca_G(\{x,y\})) = Spec$, and *paralogs* otherwise.

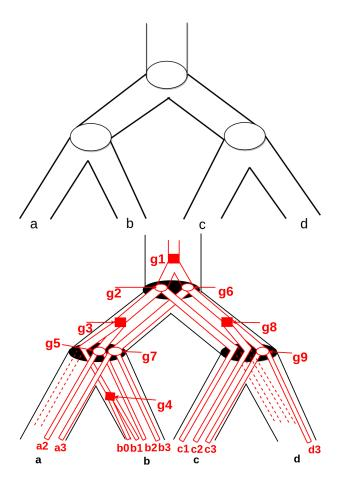


Figure 1: Top. A species tree S on a set of species $S = \{a,b,c,d\}$. Bottom. A gene tree G on a gene family $G = \{a_2,a_3,b_0,b_1,b_2,b_3,c_1,c_2,c_3,d_3\}$ such that $s(x_i) = x$ for any gene $x_i \in G$ and species $x \in S$. G is reconciled with S: a speciation node x of G is located inside the node $l_G(x)$ of S, and a duplication node x is located on the edge $(p,l_G(x))$ of S such that p is the parent of $l_G(x)$ in S. The gene tree G contains 9 ancestral nodes: g_1,g_3,g_4,g_8 are duplications represented as squared nodes and g_2,g_5,g_6,g_7,g_9 are speciations represented as circular nodes. G contains 3 loss events whose locations are indicated with dashed edges. The same labeled gene tree G is represented in Figure 3 (Top), not embedded in S.

3 Model of protein evolution along a gene tree and problem statements

In this section, we first formally describe the new model of protein evolution along a gene tree. Next, we describe an extension of the framework of phylogenetic tree reconciliation that makes use of the new model, and we state new optimization problems related to the extended framework.

Protein evolutionary model: The protein evolutionary model that we propose is based on the idea that the set of all

proteins \mathcal{P} produced by a gene family \mathcal{G} have derived from a set \mathcal{A}_P of common ancestral proteins that were produced by the ancestral gene located at the root of the gene tree G. This ancestral set of proteins evolved along the gene tree through different types of evolutionary and modification events including the classical events of speciation, gene duplication and gene loss. In the sequel, we consider that the ancestral set of proteins \mathcal{A}_P is composed of a single ancestral protein that is the root of a tree for the set of proteins \mathcal{P} , but all definitions can be directly extended to protein forests, i.e sets of independent proteins trees rooted at multiple ancestral proteins.

A protein tree P is a tree for the set of proteins \mathcal{P} representing the phylogeny of the proteins in \mathcal{P} . Each internal node of P represents an ancestral protein at the moment of a Spec, Dup, or a protein creation event (Creat). A protein creation event represents the appearance of a new protein isoform at a moment of the evolution of a gene family on an edge of the gene tree G. This evolutionary model is supported by recent studies on the evolution of gene alternative splicing patterns and inter-species comparison of gene exon-intron structures [6, 7]. In particular, these studies have highlighted that alternative splicing patterns may be gene-specific or shared by groups of homologous genes [2, 12]. A protein creation event thus leads to the observation of conserved protein isoforms called *orthologous splicing isoforms* [16] in a group of homologous extant genes descending from the ancestral gene that underwent the protein creation event. Based on these observations, the present model of protein evolution allows to describe the evolution of the full set of proteins produced by a gene family along the gene tree of the family. Figure 2 presents an example of labeled protein tree for a set of proteins $\mathcal{P} =$ ${a21, a31, b01, b02, b11, b21, b31, c11, c12, c21, c31, d31}.$

Protein-gene tree reconciliation: We naturally extend the concept of reconciliation to protein trees as follows. The LCA-reconciliation of P with G is a labeling function l_P from $\mathcal{V}(P) - \mathcal{L}(P)$ to $\{Spec, Dup, Creat\}$ that labels an internal node x of P as $l_P(x) = Spec$ if $g(x) \neq g(x_l)$ and $g(x) \neq g(x_l)$ and $l_G(g(x)) = Spec$, else $l_P(x) = Dup$ if $g(x) \neq g(x_l)$ and $g(x) \neq g(x_l)$ and g(x)

Similarly to the LCA-reconciliation l_G , the LCA-reconciliation l_P induces protein loss events on edges of P as follows: given an edge (x,y) of P such that $y = x_l$ or $y = x_r$, a protein loss event is induced on (x,y) for each node located on the path between g(x) and g(y) in G. If $l_P(x) = Creat$ and $g(x) \neq g(y)$, an additional protein loss event preceding all other protein loss events is induced on (x,y) for g(x). A protein loss event corresponds to the loss

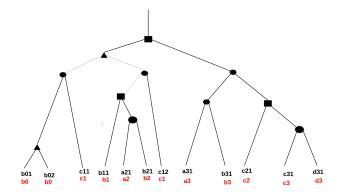


Figure 2: A protein tree P on the set of proteins $\mathcal{P} = \{a21, a31, b01, b02, b11, b21, b31, c11, c12, c21, c31, d31\}$. The nodes of the tree are labeled as speciation (circular nodes), gene duplication (squared nodes), of protein creation events (triangular nodes). For each protein leaf x_{ij} of P, the corresponding gene $x_i = g(x_{ij})$ is indicated below the protein. The LCA-reconciliation that resulted in the labeling of the nodes of P is illustrated in Figure 3.

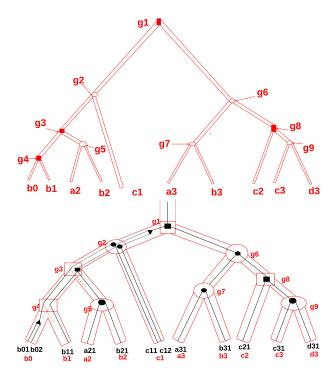


Figure 3: Top. The labeled gene tree G of Figure 1. Bottom. The protein tree P of Figure 2 reconciled with G. For each internal node x of P, the corresponding image g(x) in G is indicated. The protein tree P contains 2 protein creation nodes (triangular nodes), 3 gene duplication nodes (squared nodes), 6 speciation nodes (circular nodes), and 3 protein loss events indicated as dashed lines.

of the ability to produce a protein isoform for an ancestral gene at a moment of the evolution of the gene family.

We define the following three costs of reconciliation $C_{P \to G}$ induced by the LCA-reconciliation l_P of P with G. The *creation cost* denoted by C(P,G) is the number of nodes x of P such that $l_P(x) = Creat$. The *loss cost* denoted by L(P,G) is the overall number of loss events induced by l_P on edges of P. The *mutation cost* denoted by M(P,G) is the sum of the creation cost and the loss cost induced by l_P . In the example depicted in Figure 3, the creation cost is 2, while the loss cost is 3, and the mutation cost is 5.

Homology relations between proteins: Based on the LCA-reconciliation of P with G, we can define the following homology relations between proteins of the set \mathcal{P} . Two proteins x and y of \mathcal{P} are called orthologs if $l_P(lca_P(\{x,y\})) \neq Creat$, and in this case, we distinguish two types of orthology relationship: x and y are ortho-orthologs if $l_P(lca_P(\{x,y\})) = Spec$, and para-orthologs otherwise. Not that if x and y are ortho-orthologs (resp. para-orthologs), then the genes g(x) and g(y) are orthologs (resp. paralogs). Finally, x and y are called paralogs if $l_P(lca_P(\{x,y\})) = Creat$. Given a subset L' of L(P) such that any pair of proteins $(x,y) \in L'^2$ are orthologs, the tree $P|_{L'}$ induced by the set L' is called a creation-free subtree of P

Problem statements: Given a protein tree P, a gene tree G and a species tree S, the *double reconciliation cost* of G with P and S is the sum of a cost $C_{P \to G}$ of reconciliation of P with G and a cost $C_{G \to S}$ of reconciliation of G with G.

Depending on the costs of reconciliation $C_{P \to G}$ considered for P with G, and $C_{G \to S}$ considered for G with S, nine types of double reconciliation cost can be defined. They are denoted by XY(P,G,S) where X is either C for C(P,G) or L for L(P,G) or M for M(P,G), and Y is either D for D(G,S) or L for L(G,S) or M for M(G,S). For example, CD(P,G,S) considers the creation cost for $C_{P \to G}$ and the duplication cost for $C_{G \to S}$.

The definition of the double reconciliation cost naturally leads to the definition of our first reconciliation problem that consists in finding an optimal gene tree G, given a protein tree P and a species tree S. Nine versions of the problem can be defined, depending on the double reconciliation cost XY(P,G,S), $(X,Y) \in \{C,L,M\} \times \{D,L,M\}$, that is considered.

MINIMUM DOUBLE RECONCILIATION GENE TREE PROBLEM (MINDRGT $_{XY}$):

Input: A species tree S for S; a protein tree P for P; a gene family G.

Output: A gene tree G for G that minimizes the double reconciliation cost XY(P,G,S).

The problem MINDRGT assumes that the protein tree

P is known, but in practice, phylogenetic trees on full set of proteins are not available and the application of sequence-based phylogenetic reconstruction methods for constructing protein trees with more than one protein for some genes is likely to lead to incorrect trees as for the reconstruction of single-protein-per-gene trees [5, 13]. However, proteins subtrees of P can be obtained by building phylogenetic trees for sets of orthologous protein isoforms [16]. Such subtrees can then be combined in order to obtain the full protein tree P. One way to combine the orthologous protein subtrees consists in following an approach, successfully used in [8] for combining a set of gene subtrees into a gene tree. It consists in jointly reconstructing the combined protein tree P and the gene tree G while seeking to minimize the double reconciliation cost of G with P and S. We then define a second problem that consists in finding an optimal pair of protein tree P and gene tree G, given a species tree S and a set of known subtrees $P_{i,1 \le i \le k}$ of P. Nine versions of the problem can be defined, depending on the double reconciliation cost XY(P,G,S), $(X,Y) \in \{C,L,M\} \times \{D,L,M\}$, that is considered.

MINIMUM DOUBLE RECONCILIATION PROTEIN AND GENE TREE PROBLEM (MINDRPGT_{XY}):

Input: A species tree S for S; a set of proteins \mathcal{P} , a set of subsets $\mathcal{P}_{i,1 \leq i \leq k}$ of \mathcal{P} such that $\bigcup_{i=1}^{k} \mathcal{P}_i = \mathcal{P}$, and a set of protein trees $P_{i,1 \leq i \leq k}$ such that for each $i, 1 \leq i \leq k$, P_i is a tree for \mathcal{P}_i and a subtree of the target (real) protein tree.

Output: A protein tree P for \mathcal{P} such that $\forall i, P_{|\mathcal{P}_i} = P_i$ and a gene tree G for $\mathcal{G} = \{g(x) : x \in \mathcal{P}\}$ that minimize the double reconciliation cost XY(P,G,S).

4 NP-hardness of MINDRGT

In this section, we prove the NP-hardness of MINDRGT_{XY} for X = C and $Y \in \{D, L, M\}$.

Proposition 1 Given a protein tree P on P and a gene tree G on G with a protein-species mapping g, let G' be a gene tree on G' = P, and S' a species tree on S' = G with a genespecies mapping g = g. The reconciliation costs from P to G, and from G' to G' satisfy the following: (1) C(P,G) = D(G',S'); (2) L(P,G) = L(G',S'); (3) M(P,G) = M(G',S').

From Proposition 1, all algorithmic results for the reconciliation problems between gene and species trees can be directly transferred to the equivalent reconciliation problems between protein and gene trees. In particular, in [9], it is shown that, given a gene tree G, finding a species tree G minimizing G(G,S) is NP-hard. To our knowledge the complexity for the same problem with the G(G,S) or G(G,S) costs are still open, though we believe it is also NP-hard since they do not seem easier to handle than the

duplication cost. Theorem 1 uses these results to imply the NP-hardness of some versions of MINDRGT.

Theorem 1 Suppose that the problem of finding a species tree S minimizing the cost Y'(G,S) with a given gene tree G is NP-hard for $Y' \in \{D,L,M\}$. Let X = C if Y' = D, and X = Y' if $Y' \in \{L,M\}$.

Then for any reconciliation cost function $Y \in \{D, L, M\}$ and a given protein tree P and species tree S, the problem of finding a gene tree G minimizing the double-reconciliation cost XY(P,G,S) is NP-hard, even if |G| = |S| (Proof given in Appendix).

Corollary 1 *The* MINDRGT_{XY} *problem is NP-hard for* X = C *and* $Y \in \{D, L, M\}$.

5 MINDRGT for the case $|\mathcal{P}| = |\mathcal{G}|$

In Section 4, we have proved the NP-hardness of several versions of the MINDRGT problem. In this section, we consider the problem in a special case where $|\mathcal{P}| = |\mathcal{G}|$, i.e each gene is the image of a single protein by the mapping function g. In the remaining of the section, we assume that $|\mathcal{P}| = |\mathcal{G}|$ without explicitly mentioning it. We first study the subcase where $|\mathcal{P}| = |\mathcal{G}| = |\mathcal{S}|$, i.e each species contains a single gene of the family. Next, we study the case where $|\mathcal{P}| = |\mathcal{G}|$ and develop a heuristic method for it. In the sequel, given a protein tree P on P, g(P) denotes the gene tree for P obtained from P by replacing each leaf protein P by the gene P by the gene

5.1 Case where $|\mathcal{P}| = |\mathcal{G}| = |\mathcal{S}|$.

In this section, we consider the additional restriction that $|\mathcal{G}| = |\mathcal{S}|$. For a gene tree G on G, s(G) denotes the species tree for S obtained from G by replacing each leaf gene $x \in G$ by the species s(x).

The following lemma states that g(P) is a solution for MINDRGT_{CD} if $|\mathcal{P}| = |\mathcal{G}| = |\mathcal{S}|$.

Lemma 1 Given a protein tree P on P and a specie tree S on S, if |P| = |G| = |S|, then for any gene tree G' for G, $C(P,g(P)) + D(g(P),S) \le C(P,G') + D(G',S)$, and then the gene tree g(P) is a solution for the MINDRGT_{CD} problem.

Proof. First, we have C(P,g(P)) = 0 and C(P,G') = D(g(P),s(G')) from Proposition 1. Next, from [9] (Lemma 5.1), we know that the duplication cost satisfies the triangle inequality, i.e $D(g(P),S) \leq D(g(P),s(G')+D(G',S)$.

Lemma 1 naturally leads to the idea of extending it to every MINDRGT_{XY} problem with $X \in \{C, L, M\}$ and $Y \in \{D, L, M\}$ when $|\mathcal{P}| = |\mathcal{G}| = |\mathcal{S}|$. In other terms, we ask if g(P) is an optimal solution for any MINDRGT_{XY} problem. The answer is negative and Figure 4 shows an

example where g(P) is not a solution for some versions of MINDRGT.

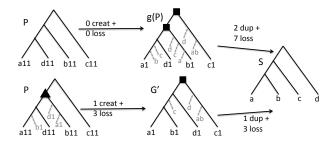


Figure 4: Example of protein tree P on $\mathcal{P} = \{a_{11},b_{11},c_{11},d_{11}\}$, species tree S on $S = \{a,b,c,d\}$ and gene family $G = \{a_1,b_1,c_1,d_1\}$, with $g(x_{ij}) = x_i$ and $s(x_i) = x$ for any protein $x_{ij} \in \mathcal{P}$, gene $x_i \in G$ and species $x \in S$. The gene tree G' on G induces a cost that is strictly lower than the cost induced by the gene tree g(P), for the following double reconciliation costs: CL, CM, LL, LM, MM.

Remark 1 In particular, Figure 4 illustrates that, under the restriction that $|\mathcal{P}| = |\mathcal{G}| = |\mathcal{S}|$, the lost cost and the mutation cost do not satisfy the triangle inequality, i.e., there may exists a gene tree G' on \mathcal{G} such that L(g(P),S) > L(g(P),s(G')) + L(G',S) and M(g(P),S) > M(g(P),s(G')) + M(G',S). Moreover, the gene tree g(P) is not a solution for any of MINDRGT_{CL}, MINDRGT_{CM}, MINDRGT_{LL}, MINDRGT_{LM}, and MINDRGT_{MM}.

5.2 Case where $|\mathcal{P}| = |\mathcal{G}|$.

In Section 5.1, we have shown that, if $|\mathcal{P}| = |\mathcal{G}| = |\mathcal{S}|$, the gene tree g(P) is not always an optimal solution for a MINDRGT_{XY} problem, except for XY = CD. Figure 5 shows that, if the restriction that $|\mathcal{G}| = |\mathcal{S}|$ is relaxed, then g(P) is no longer a trivial solution, even for the MINDRGT_{CD} problem.

Remark 2 Figure 5 illustrates that, if the restriction that $|\mathcal{G}| = |\mathcal{S}|$ is relaxed, keeping only the one that $|\mathcal{P}| = |\mathcal{G}|$, the duplication cost, lost cost and the mutation cost do not satisfy the triangle inequality, i.e., there may exists a gene tree G' on \mathcal{G} such that D(g(P),S) > D(g(P),s(G')) + D(G',S) and L(g(P),S) > L(g(P),s(G')) + L(G',S) and M(g(P),S) > M(g(P),s(G')) + M(G',S). Moreover, the gene tree g(P) is not a solution for any of MINDRGT_{CD}, MINDRGT_{CL}, MINDRGT_{CM}, MINDRGT_{LL}, and MINDRGT_{MM}.

In the following, we present a heuristic method for the MINDRGT_{XY} problem, under the restriction that $|\mathcal{P}| = |\mathcal{G}|$.

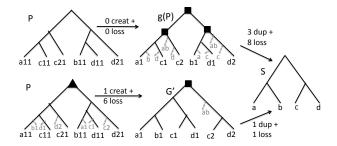


Figure 5: Example of protein tree P on $\mathcal{P} = \{a_{11}, b_{11}, c_{11}, c_{21}, d_{11}, d_{21}\}$, species tree for $\mathcal{S} = \{a, b, c, d\}$ and gene family $\mathcal{G} = \{a_1, b_1, c_1, c_2, d_1, d_2\}$, with $g(x_{ij}) = x_i$ and $s(x_i) = x$ for any protein $x_{ij} \in \mathcal{P}$, gene $x_i \in \mathcal{G}$ and species $x \in \mathcal{S}$. The gene tree G' on G induces a cost that is strictly lower than the cost induced by the gene tree g(P), for the following double reconciliation costs: CD, CL, CM, LL, LM, MM.

The intuition behind the algorithm is based on the idea that we seek for a gene tree G_{opt} on \mathcal{G} that decreases the reconciliation cost with S, while slightly increasing the reconciliation cost with P, in order to globally decreases the double reconciliation cost with P and S. Let G = g(P). The method consists in building G_{opt} from G by slightly modifying subtrees of G that are incongruent with S, in order to decrease the reconciliation cost with S. The heuristic method makes the following choices:

C1) the subtrees of G incongruent with S are those rooted at duplication nodes x with $l_G(x) \neq l_G(x_l)$ or $l_G(x) \neq l_G(x_r)$. C2) If $l_G(x) = Dup$ and $l_G(x) \neq l_G(x_l)$ w.l.o.g, we denote by Mix(G[x]) the set of trees G' on $\mathcal{L}(G[x])$ that can be obtained by grafting $G[x_l]$ onto an edge of $G[x_r]$ on which $s(x_l)$ is lost. Then, the slight modification applied on G[x] consists in replacing G[x] by a tree $G' \in Mix(G[x])$ that decreases the double reconciliation cost with P and S by at least 1.

Algorithm 1: Heuristic for MINDRGT $_{XY}$

Input: Tree P on \mathcal{P} , Tree S on S, gene set G, mappings g,s. Output: Tree G_{opt} on G such that $G_{opt} = g(P)$ or $XY(P,G_{opt},S) < XY(P,g(P),S)$

- 1) $G \leftarrow g(P)$
- 2) Compute l_G and let $\mathcal{D} = \{x \in \mathcal{V}(G) \mid l_G(x) = Dup \text{ and } l_G(x) \neq l_G(x_l) \text{ or } l_G(x) \neq l_G(x_r)\}$
- 3) For any node $x \in \mathcal{D}$:
 - a) $u \leftarrow$ the single node u of P s.t. g(u) = x;
 - b) $v \leftarrow$ the single node v of S s.t. v = s(x);
 - c) $G_{opt}[x] \leftarrow argmax_{G' \in Mix(G[x])}XY(P[u], G', S[v])$
 - d) $\delta(x) \leftarrow Y(G[x], S[v]) XY(P[u], G_{opt}[x], S[v])$
- 4) Find a subset \mathcal{D}' of \mathcal{D} s.t. $\forall x \in \mathcal{D}'$, $\delta(x) > 0$, and $\forall (x,y) \in \mathcal{D}'^2$, $lca(x,y) \neq x$ and $lca(x,y) \neq y$, and $\sum_{x \in \mathcal{D}'} \delta(x)$ is maximized.
- 5) Build G_{opt} from G by replacing any subtree $G[x], x \in \mathcal{D}'$ by $G_{opt}[x]$.

Complexity: For Step 4 of Algorithm 1, we use a lineartime heuristic greedy algorithm. The time complexity of Algorithm 1 is in $O(n^2)$ where $n = |\mathcal{G}|$, since $|\mathcal{V}(G)| =$ O(n), $|\mathcal{D}| = O(n)$ and |Mix(G[x])| = O(n) for any $x \in \mathcal{D}$, and Steps 4 and 5 are realized in linear-time.

For example, the application of Algorithm 1 on the example of protein tree P and species tree S depicted in Figure 4 would allow to reconstruct the optimal gene tree G' by moving the subtree of g(P) containing gene b_1 onto the branch leading to gene a_1 . However, the application of Algorithm 1 on the example depicted in Figure 5 would not reach the optimal gene tree G'. Algorithm 1 can be extended in order to solve this instance by modifying the choices C1 and C2 made by the algorithm: for example, in Step 2 set $\mathcal{D} = \{x \in V(G) \mid l_G(x) = Dup\}$, and in Step 3.c consider $Mix(G[x]) = \{G' \mid G'_{|\mathcal{L}(G[x_I])} = G[x_I] \text{ and } G_{|\mathcal{L}(G[x_I])} = G[x_I]\}$. The resulting algorithm would be an exponential time algorithm because of the exponential size of the sets Mix(G[x]).

6 MINDRPGT for inclusion-wise maximum creation-free protein subtrees

In this section, we consider the MINDRPGT problem in a special case where the input subtrees $P_{i,1 \le i \le k}$ are all the inclusion-wise maximum creation-free protein subtrees of the real protein tree, and we develop an exact algorithm for solving the problem.

For example, the inclusion-wise maximum creation-free protein subtrees of the labeled protein tree P depicted in Figure 2 are the subtrees P_1, P_2, P_3 of P induced by the subsets of proteins $\mathcal{P}_1 = \{b_{01}, c_{11}, a_{31}, b_{31}, c_{21}, c_{31}, d_{31}\},$ $\mathcal{P}_2 = \{b_{02}, c_{11}, a_{31}, b_{31}, c_{21}, c_{31}, d_{31}\},$ and $\mathcal{P}_3 = \{b_{11}, a_{21}, b_{21}, c_{12}, a_{31}, b_{31}, c_{21}, c_{31}, d_{31}\}.$

Let P be a protein tree for \mathcal{P} with a LCA-reconciliation l_P , and $\mathbb{P} = \{P_1, P_2, \dots, P_k\}$ the set of all the inclusion-wise maximum creation-free protein subtrees of P. We define the function span from the set of protein \mathcal{P} to the set $2^{\mathbb{P}}$ of subsets of \mathbb{P} such that, for any $x \in \mathcal{P}$, span(x) is the subset of \mathbb{P} such that x is a leaf of any tree in span(x), and x is not a leaf of any tree in $\mathbb{P} - span(x)$. For example, for Figure 2, $span(b_{01}) = \{P_1\}$, $span(c_{11}) = \{P_1, P_2\}$, $span(b_{11}) = \{P_3\}$, $span(a_{31}) = \{P_1, P_2, P_3\}$.

We define the *span partition* of \mathcal{P} according to \mathbb{P} as the partition $\mathbb{P}_{span} = \{S_1, S_2, \dots, S_m\}$ of \mathcal{P} such that for any set $S_u \in \mathbb{P}_{span}$, for any pair of proteins x, y in S_u , span(x) = span(y). Note that \mathbb{P} is unique. The function span is extended to be defined from $\mathcal{P} \cup \mathbb{P}_{span}$ to $2^{\mathbb{P}}$ such that for $S_u \in \mathbb{P}_{span}$, $span(S_u) = span(x)$ for any $x \in S_u$.

For example, for Figure 2, $\mathbb{P}_{span} = \{S_1 = \{b_{01}\}, S_2 = \{b_{02}\}, S_3 = \{b_{11}, a_{21}, b_{21}, c_{12}\}, S_4 = \{c_{11}\}, S_5 = \{a_{31}, b_{31}, c_{21}, c_{31}, d_{31}\}\}: span(S_1) = \{P_1\},$

 $span(S_2) = \{P_2\}, \ span(S_3) = \{P_3\}, \ span(S_4) = \{P_1, P_2\}$ and $span(S_5) = \{P_1, P_2, P_3\}.$

Lemma 2 Let \mathbb{P} be the set all inclusion-wise maximum creation-free protein subtrees of a labeled protein tree P. Let \mathbb{P}_{span} be the span partition of P according to \mathbb{P} .

If P contains at least one protein creation node, then there exist at least a pair of distinct sets S_u , S_v in \mathbb{P}_{span} such that the subtrees of P induced by S_u and S_v , $P_{|S_u}$ and $P_{|S_v}$, are complete subtrees of P, and the subtree of P induced by $S_u \cup S_v$ is also a complete subtree of P. In this case:

- (1) $l_P(lca_P(S_u \cup S_v)) = Creat$;
- (2) For any $t \in \{u, v\}$ and any $P_i \in span(S_t)$, $P_{|S_t} = P_{i|S_t}$;
- (3) $span(S_u) \cap span(S_v) = \emptyset$;
- (4) the following two sets of subtrees are equal: $\{P_{i|L(P_i)-S_u} \mid P_i \in span(S_u)\} = \{P_{i|L(P_i)-S_v} \mid P_i \in span(S_v)\}.$

Proof. There must exist a node w in P such that $l_P(w) = Creat$ and no node $x \neq w$ in P[w] satisfies $l_P(x) = Creat$. Then, $S_u = \mathcal{L}(P[w_l])$ and $S_v = \mathcal{L}(P[w_r])$.

For any set $S_t \in \mathbb{P}_{span}$, $tree(S_t)$ denotes the (possibly partial) subtree of P such that, for any $P_i \in span(S_t)$, $tree(S_t) = P_{i|S_t}$.

Algorithm 2: for reconstructing P from the set \mathbb{P}

Input : Set $\mathbb P$ of all inclusion-wise maximum creation-free protein subtrees of a labeled protein tree P on $\mathcal P$.

Output : Protein tree *P*.

- 1) Compute the span partition, $Q \leftarrow \mathbb{P}_{span} = \{S_1, \dots, S_m\}$;
- 2) Set $\{tree(S_u) \mid S_u \in \mathbb{P}_{span}\}$ as subtrees of P;
- 3) While |Q| > 1:
- a) If there exist two distinct sets S_u, S_v in Q such that $span(S_u) \cap span(S_v) = \emptyset$ and $\{P_{i|L(P_i)-S_u} \mid P_i \in span(S_u)\}$ = $\{P_{i|L(P_i)-S_v} \mid P_i \in span(S_v)\}$, then:
- i) Add a node w in P such that $tree(S_u)$, $tree(S_v)$ become the left and right subtrees of w, resulting in a subtree P';
- ii) Set $l_P(w) \leftarrow Creat$ and for any $S_t \in Q$, $span(S_t) \leftarrow span(S_t) span(S_v)$;
- b) Otherwise,
- i) Find two distinct sets S_u , S_v in Q such that $P_{|S_u}$ was built at a previous iteration of Step 3;
- ii) Graft $P_{|S_u}$ onto $P_{|S_v}$ as the sibling of the node of $P_{|S_v}$ such that the resulting tree P' on $S_u \cup S_v$ is compatible with all subtrees $P_i \in span(S_v)$, i.e. $P'_{|S_t} = P_{i|S_t}$ with $S_t = (S_u \cup S_v) \cap \mathcal{L}(P_i)$;
- c) Set $S_w \leftarrow S_u \cup S_v$ and $Q \leftarrow Q \{S_u, S_v\} \cup \{S_w\}$ with $span(S_w) \leftarrow span(S_u)$;

Theorem 2 Given the set \mathbb{P} of all inclusion-wise maximum creation-free protein subtrees of a labeled protein tree P on \mathcal{P} , Algorithm 2 reconstruct P and its time complexity is in $O(n^3)$ (Proof given in Appendix).

Applying Algorithm 2 on an instance of MINDRPGT such that the input subtrees $P_{i,1 < i < k}$ are all the inclusion-wise

maximum creation-free protein subtrees of the real protein tree P, allows to reconstruct P with a partial labeling l_P indicating all protein creation nodes. Then, MINDRPGT is reduced to MINDRGT in the special case where a partial labeling of the input protein tree is given.

7 Conclusion

In this work, we have argued the importance of distinguishing gene trees from protein trees, and introduced the notion of protein trees into the framework of reconciliation. We have shown that, just as gene trees are thought of as evolving "inside" a species tree, protein trees evolve "inside" a gene tree, leading to two layers of reconciliation. We also provided evidence that, even if each gene in a given family encodes a single protein, the gene phylogeny does not have to be the same as the protein phylogeny, and may rather behave like a "median" between the protein tree and the species tree in terms of mutation cost. It remains to evaluate the ability of the developed methods to infer more accurate gene trees on real datasets.

On the algorithmic side, many questions related to the double-reconciliation cost deserve further investigation. For instance, what is the complexity of finding an optimal gene tree in the case that $|\mathcal{P}| = |\mathcal{G}| = |\mathcal{S}|$? Also, given that the general MINDRGT problem is NP-hard, can the optimal gene tree G be approximated within some constant factor? Or is the problem fixed-parameter tractable with respect to some interesting parameter, e.g. the number of apparent creations in the protein tree, or the maximum number of proteins per gene? As for the MINDRPGT problem, it remains to explore how the partially labeled protein trees can be used to infer the gene tree. Moreover, we have studied an ideal case where all maximum creatoin-free protein subtrees could be inferred perfectly. Future work should consider relaxing this assumption by allowing the input subtrees to have missing or superfluous leaves, or to contain errors.

References

- [1] Örjan Åkerborg, Bengt Sennblad, Lars Arvestad, and Jens Lagergren. Simultaneous bayesian gene tree reconstruction and reconciliation analysis. *Proceedings of the National Academy of Sciences*, 106(14):5714–5719, 2009.
- [2] Nuno L Barbosa-Morais, Manuel Irimia, Qun Pan, Hui Y Xiong, Serge Gueroussov, Leo J Lee, Valentina Slobodeniuc, Claudia Kutter, Stephen Watt, Recep Çolak, et al. The evolutionary landscape of alternative splicing in vertebrate species. *Science*, 338(6114):1587–1593, 2012.
- [3] Yann Christinat and Bernard ME Moret. Inferring transcript phylogenies. BMC bioinformatics, 13(9):1, 2012.

- [4] Oliver Eulenstein, Snehalata Huzurbazar, and David A Liberles. Reconciling phylogenetic trees. *Evolution after gene duplication*, pages 185–206, 2010.
- [5] Matthew W Hahn. Bias in phylogenetic tree reconciliation methods: implications for vertebrate genome evolution. *Genome biology*, 8(7):1, 2007.
- [6] Manuel Irimia, Jakob L Rukov, David Penny, and Scott W Roy. Functional and evolutionary analysis of alternatively spliced genes is consistent with an early eukaryotic origin of alternative splicing. *BMC Evolutionary Biology*, 7(1):188, 2007.
- [7] Hadas Keren, Galit Lev-Maor, and Gil Ast. Alternative splicing and evolution: diversification, exon definition and function. *Nature Reviews Genetics*, 11(5):345– 355, 2010.
- [8] Manuel Lafond, Cedric Chauve, Nadia El-Mabrouk, and Aida Ouangraoua. Gene tree construction and correction using supertree and reconciliation. IEEE/ACM Transactions on Computational Biology and Bioinformatics (Proceedings of Asia Pacific Bioinformatics Conference APBC'17), 2017. To appear.
- [9] Bin Ma, Ming Li, and Louxin Zhang. From gene trees to species trees. SIAM Journal on Computing, 30(3):729–752, 2000.
- [10] Timothy W Nilsen and Brenton R Graveley. Expansion of the eukaryotic proteome by alternative splicing. *Nature*, 463(7280):457–463, 2010.
- [11] E. Noutahi, M. Semeria, M. Lafond, J. Seguin, B. Boussau, L. Guguen, N. El-Mabrouk, and E. Tannier. Efficient gene tree correction guided by genome evolution. *Plos One*, 2016. To appear.
- [12] Joana Osório. Evolutionary genetics: Alternative splicing shapes vertebrate evolution. *Nature Reviews Genetics*, 16(10):565–565, 2015.
- [13] Matthew D Rasmussen and Manolis Kellis. A bayesian approach for fast and accurate gene tree reconstruction. *Molecular Biology and Evolution*, 28(1):273–290, 2011.
- [14] Albert J Vilella, Jessica Severin, Abel Ureta-Vidal, Li Heng, Richard Durbin, and Ewan Birney. Ensembleompara genetrees: Complete, duplication-aware phylogenetic trees in vertebrates. *Genome research*, 19(2):327–335, 2009.
- [15] Yi-Chieh Wu, Matthew D Rasmussen, Mukul S Bansal, and Manolis Kellis. Treefix: statistically informed gene tree error correction using species trees. *Systematic biology*, 62(1):110–120, 2013.
- [16] Federico Zambelli, Giulio Pavesi, Carmela Gissi, David S Horner, and Graziano Pesole. Assessment of orthologous splicing isoforms in human and mouse orthologous genes. *BMC genomics*, 11(1):1, 2010.

Appendix

Proof of Theorem 1.

Let $\{\hat{G}, \hat{G}, \hat{S}, \hat{s}\}\$ be an instance of the problem of finding an optimal species tree minimizing Y', such that \hat{G} is the set of genes, \hat{G} the gene tree, \hat{S} the set of species, and \hat{S} is the gene-species mapping. We will reduce this problem to that of minimizing the double reconciliation cost for an instance $\{\mathcal{P}, P, \mathcal{G}, \mathcal{S}, S, g, s\}$. We create the protein set \mathcal{P} , protein tree P, species set S and species tree S with proteingene mapping g and gene-species mapping s, as follows: $G = \hat{S}$ (i.e. the species become the genes), and S is such that |S| = |G|, and the mapping s a bijection between S and G (i.e. each species has one gene). The tree S is an arbitrary tree over leafset S. Denote n = |S| = |G|. The protein set \mathcal{P} consists in n^3 copies of $\hat{\mathcal{G}}$, i.e. $\mathcal{P} = \bigcup_{\hat{g} \in \hat{\mathcal{G}}} \{g_1, g_2, \dots, g_{n^3}\}.$ For each protein $g_i \in \mathcal{P}$ corresponding to gene $\hat{g} \in \hat{\mathcal{G}}$, we set the mapping $g(g_i) = \hat{s}(\hat{g})$. To construct the protein tree P, first create a set of n^3 copies $\mathbb{P} = \{P_1, \dots, P_{n^3}\}$ of \hat{G} such that for each $i \in [n^3]$, the tree P_i is obtained from \hat{G} by replacing each gene $\hat{g} \in \mathcal{L}(\hat{G})$ by its *i*-th corresponding protein $g_i \in \mathcal{P}$. Next, let T be any binary tree with n^3 leaves l_1, \ldots, l_{n^3} , and for each $i \in [n^3]$, replace l_i by the tree P_i . Note that every of the $n^3 - 1$ internal node x initially in T must be an apparent creation node Also note that no matter what the gene tree G is, x will be mapped to the root of G, as well as its two children x_l and x_r , implying that there are no losses on a branch incident to a node initially in T. The hardness of $MINDRGT_{XY}$ follows from the next (crude) upper bound:

Claim 1 Let T_1, T_2 be two trees on the same leafset L. Then for any cost $Z \in \{D, L, M\}$, $Z(T_1, T_2) < 5|L|^2$.

Proof. It suffices to prove the claim for the mutation cost M. When reconciled with T_2 , the tree T_1 has at most $|\mathcal{V}(T_1) \setminus \mathcal{L}(T_1)| \leq |L|$ duplication nodes. As for the losses, each branch of T_1 induces at most $|\mathcal{V}(T_2)| \leq 2L$ losses, and so T_1 has a total of at most $|E(T_1)|2L \leq 2|L|2|L| = 4|L|^2$ losses. Thus $M(T_1, T_2) \leq 4|L|^2 + |L| \leq 5|L|^2$.

We now show that there is a species tree \hat{S} with $Y'(\hat{G}, \hat{S}) \le k$ if and only if there is a gene tree G with double reconciliation cost $XY(P, G, S) \le k(n^3 + 1) + 5n^2$.

(⇒): let \hat{S} be such that $Y'(\hat{G},\hat{S}) \leq k$. Then our solution is $G = \hat{S}$. Since there are no losses on the branches incident to the nodes initially in T, and because each subtree P_i of \mathbb{P} is a copy of \hat{G} , we have $X(P,G) = \sum_{P_i \in \mathbb{P}} X(P_i,G) + n^3 - 1 = \sum_{P_i \in \mathbb{P}} Y'(\hat{G},\hat{S}) + n^3 - 1 \leq n^3(k+1)$. Moreover, by Claim 1, $Y(G,S) \leq 5n^2$, and so the double reconciliation cost is at most $n^3(k+1) + 5n^2$, as desired.

(\Leftarrow): let G be a gene tree with $XY(P,G,S) \le (k+1)n^3 + 5n^2$. We claim that letting $\hat{S} = G$, we obtain a solution with $Y'(\hat{G},\hat{S}) \le k$. Suppose otherwise that $Y'(\hat{G},\hat{S}) \ge k+1$. Then as each P_i is a copy of \hat{G} and $\hat{S} = G$, $\sum_{P_i \in \mathbb{P}} X(P_i,G) =$

 $\sum_{P_i \in \mathbb{P}} Y'(\hat{G}, \hat{S}) \ge (k+1)n^3$. Moreover, there are $n^3 - 1$ creation nodes above the P_i 's, and so $X(P,G) \ge (k+2)n^3 - 1$. But for large enough n (i.e. $n \ge 6$), $(k+2)n^3 - 1 > (k+1)n^3 + 5n^2$, contradicting our assumption on XY(P,G,S). This completes the proof.

Proof of Theorem 2. The proof follows from the two points below:

- (1) For any $S_u \in \mathbb{P}_{span}$, $tree(S_u)$ is a (possibly partial) subtree of P:
- (2) At the end of each iteration of Loop 3, (*Invariant*₁) the subtree P' constructed is a complete subtree of P, and (*Invariant*₂) for any set S_u in Q, there is at most one set $S_v \neq S_u$ in Q such that $span(S_u) = span(S_v)$:
- (i) At the first iteration, Q necessarily satisfies case (3.a), and by Lemma 2, the subtree $P' = P_{|S_u \cup S_v|}$ must be a complete subtree of P. Moreover, at the end of the iteration, $Invariant_2$ is satisfied.
- (ii) Now, let $k \ge 2$. We show that if at the end of each of the first k-1 iterations of Loop 3, $Invariant_1$ and $Invariant_2$ were satisfied, then, they are also satisfied at the end of the k^{th} iteration. At the k^{th} iteration:
- If we are in case (3.a) of the algorithm, then there exist two distinct sets S_u, S_v in Q such that $span(S_u) \cap span(S_v) = \emptyset$ and $\{P_{i|L(P_i)-S_u} \mid P_i \in span(S_u)\} = \{P_{i|L(P_i)-S_v} \mid P_i \in span(S_v)\}$. If S_u and S_v were both elements of the initial partition $Q = \mathbb{P}_{span}$, then from Lemma 2, $P' = P_{|S_u \cup S_v|}$ is a complete subtree of P. If one of them, say S_u was not an element of \mathbb{P}_{span} , then $P_{|S_u|}$ is a complete subtree of P by hypothesis.
- If we are in case (3.b) i.e $span(S_u) = span(S_v)$, then S_u and S_v can not be both elements of \mathbb{P}_{span} . So, by hypothesis, one of them, say S_u , is such that $P_{|S_u}$ is a complete subtree.
- So, in both cases (3.a) and (3.b), either $P' = P_{|S_u \cup S_v}$ is a complete subtree of P, or one of the two merged subtrees, say $P_{|S_u}$, is a complete subtree of P. In the later case, suppose that $P_{|S_u \cup S_v}$ is not a complete subtree of P. Then, there exists a protein $x \in \mathcal{P} \{S_u \cup S_v\}$ such that $x \in \mathcal{L}(P_{|S_v})$ but $x \notin \mathcal{L}(P_{|S_u})$. Let $S_t \in Q$ be the set such that $x \in S_t$. We have $span(S_u) \subseteq span(S_t) \subseteq span(S_v)$, and then $span(S_u) = span(S_t) = span(S_v)$. So, at the end of the $(k-1)^{th}$ iteration, we had $span(S_t) = span(S_u) = span(S_v)$, which is impossible.
- At the end of the k^{th} iteration, $Invariant_2$ is satisfied, otherwise there were two sets S_t, S_q in Q at the end of the $(k-1)^{th}$ iteration such that $span(S_t) = span(S_q)$, which is impossible.

The time complexity of Algorithm 2 is in $O(n^3)$ since the loop at Step 3 is in O(n) and Steps 3.a and 3.b are in $O(n^2)$.