Michael Matheny<sup>1</sup> and Jeff M. Phillips<sup>1</sup>

1 University of Utah
{mmath|jeffp}@cs.utah.edu

#### - Abstract

Consider a geometric range space  $(X, \mathcal{A})$  where each data point  $x \in X$  has two or more values (say r(x) and b(x)). Also consider a function  $\Phi(A)$  defined on any subset  $A \in (X, \mathcal{A})$  on the sum of values in that range e.g.,  $r_A = \sum_{x \in A} r(x)$  and  $b_A = \sum_{x \in A} b(x)$ . The  $\Phi$ -maximum range is  $A^* = \arg\max_{A \in (X, \mathcal{A})} \Phi(A)$ . Our goal is to find some  $\hat{A}$  such that  $|\Phi(\hat{A}) - \Phi(A^*)| \leq \varepsilon$ . We develop algorithms for this problem for range spaces with bounded VC-dimension, as well as significant improvements for those defined by balls, halfspaces, and axis-aligned rectangles. This problem has many applications in many areas including discrepancy evaluation, classification, and spatial scan statistics.

1998 ACM Subject Classification Theory of computation ~ Computational geometry

Keywords and phrases Scan Statistics, Discrepancy, Rectangles

Digital Object Identifier blank

### 1 Introduction

Let X be a set of m points in  $\mathbb{R}^d$  for constant d. Let  $X = R \cup B$  be the union (possibly not disjoint) of two sets R, the red set, and B, the blue set. Also consider an associated range space  $(X, \mathcal{A})$ ; we are particularly interested in range spaces defined by geometric shapes such as rectangles in  $\mathbb{R}^d$   $(X, \mathcal{R}_d)$ , disks in  $\mathbb{R}^2$   $(X, \mathcal{D})$ , and d-dimensional halfspaces  $(X, \mathcal{H}_d)$ .

Now consider a function  $\Phi_X(A)$  defined on any range  $A \in \mathcal{A}$ . For instance, when  $\mu_R(A) = |R \cap A|/|R|$  and  $\mu_B(A) = |B \cap A|/|B|$ , then a common "linear" choice is  $\Phi_X(A) = |\mu_R(A) - \mu_B(A)|$ , the difference between the percentage of red and the percentage of blue points. For brevity, we write  $\Phi(A)$  in place of  $\Phi_X(A)$  when clear.

A typical goal is to compute the range  $A^* = \arg \max_{A \in \mathcal{A}} \Phi(A)$  and value  $\Phi^* = \Phi(A^*)$  that maximizes the given function  $\Phi$ . In this paper our goal is to find a range  $\hat{A}_{\varepsilon}$  that satisfies the following approximation bound

$$\Phi(A^*) - \varepsilon \le \Phi(\hat{A}_{\varepsilon}) \le \Phi(A^*) + \varepsilon.$$

The exact version of this problem arises in many scenarios. Consider the mapping to bivariate function  $\phi$  defined  $\phi(\mu_R(A), \mu_B(A)) = \Phi(A)$ . When  $\phi(r, b) = |r - b|$ , then this is the classic discrepancy maximization problem [3, 7]. The rectangle version is a core subroutine in algorithms ranging from computer graphics [8] to association rules in data mining [12]. Also, for instance, in the world of discrepancy theory [22, 6], this is the task of evaluating how large the discrepancy for a given coloring is. For the halfspace setting, this maps to the minimum disagreement problem in machine learning (i.e., building a linear classifier) [19]. When we move beyond linear functions, then this task (typically focusing on disks or rectangles) is the core subroutine in the GIScience goal of computing the spatial scan statistic [15, 16, 14, 24] to identify spatial anomalies [24, 2, 1]. Here the most common function is  $\phi(r, b) = r \ln(r/b) + (1 - r) \ln((1 - r)/(1 - b))$ .

The approximate versions of these problems are often just as useful. Low-discrepancy colorings [22, 6] are often used to create the associated  $\varepsilon$ -approximations of range spaces, so

an approximate evaluation is typically as good. In spatial scan statistics, the approximate versions are as statistically powerful as the exact version and significantly more scalable [21].

While the exact versions take super-linear polynomial time in m, e.g., the rectangle version with linear functions takes  $\Omega(m^2)$  time assuming APSP [4], we show approximation algorithms with  $O(m+\operatorname{poly}(1/\varepsilon))$  runtime. This improvement is imperative when considering massive spatial data, such as geotagged social media, road networks, wildlife sightings, or population/census data. In each case the size m can reach into the 100s of millions.

While most prior work has focused on improving the polynomials on the exact algorithms for various shapes [11, 17, 27] or on using heuristics to ignore regions [30, 24], little work exists on approximate versions. These include [1, 2] which introduced ways to approximate  $\phi$  (e.g., for scan statistics) with linear functions, [21] which showed that a two-stage random sampling can provide some error guarantees, and [29] which showed approximation guarantees under the Bernoulli model. In this paper, we apply a variety of techniques from combinatorial geometry to produce significantly faster algorithms; see Table 1.

**Our results.** Our work involves constructing a two-part coreset of the initial range space  $(X, \mathcal{A})$ ; it approximates the ground set X and the set of ranges  $\mathcal{A}$ . This needs to be done in a way so that ranges can still be effectively enumerated and  $\mu_R(A)$  and  $\mu_B(A)$  values tabulated. We develop fast coreset *constructions*, and then extend and adapt exact scanning algorithms to the sparsified range space. For rectangles specifically much of our work involves developing fast methods to maximize a linear function and then approximating the maximum of the given function with multiple evaluations.

We develop notation and review known solutions in Section 2; also see Table 1. Then we describe a general sampling result in Section 3 for ranges with bounded VC-dimension. In particular, many of these results can be seen as formalizations and refinements (in theory and practice) of the two-stage random sampling ideas introduced in [21].

Then in Section 4 we improve upon the sampling analysis to approximate ranges  $\mathcal{H}_2$ . By carefully annotating and traversing the dual arrangement from the approximate range space, we improve further upon the general construction.

Then in Section 5 we describe our improved results for rectangles. The scanning can be done much faster if we assume that the function  $\phi(r,b)$  is linear in r and b; then we can extend an exact fast scanning technique by Barbay  $et\ al.\ [4]$ . The two-part approximation of the ground set and ranges requires several intricate extensions of the exact technique. Finally in Section 6 we show how to approximate a general convex function  $\phi(r,b)$  with a small number of linear functions, improving previous bounds of  $O(\frac{1}{\varepsilon}\log\frac{1}{\varepsilon})$  [2] to  $O(1/\sqrt{\varepsilon})$ .

In Section 7 we show on rectangles strong empirical improvement over state of the art [21].

		Known Exact	Known Approx [21]	New Runtime Bounds			
General Range Space		$O(m^{\nu+1})$	_	$O\left(m + \frac{1}{\varepsilon^{\nu+2}}\log^{\nu}\frac{1}{\varepsilon}\right)$			
Halfspaces	$\mathbb{R}^d$	$O(m^d)$ [8]	_	$O\left(m + \frac{1}{\varepsilon^{d+1/3}}\log^{2/3}\frac{1}{\varepsilon}\right)$			
Disks	$\mathbb{R}^2$	$O(m^3)$ [8]	$O(m + \frac{1}{\varepsilon^4} \log^3 \frac{1}{\varepsilon})$	$O\left(m + \frac{1}{\varepsilon^{3+1/3}}\log^{2/3}\frac{1}{\varepsilon}\right)$			
Rectangles Linear	$\mathbb{R}^2$	$O(m^2)$ [4]	$O(m + \frac{1}{\varepsilon^4} \log \frac{1}{\varepsilon})$ [2, 1]	$O\left(m + \frac{1}{\varepsilon^2}\log\frac{1}{\varepsilon}\right)$			
Rectangles SDF $(\star)$	$\mathbb{R}^2$	$O(m^4)$	$O(m + \frac{1}{\varepsilon^4} \log^4 \frac{1}{\varepsilon})$	$O\left(m + \frac{1}{\varepsilon^{2.5}}\log\frac{1}{\varepsilon}\right)$			
Rectangles General	$\mathbb{R}^2$	$O(m^4)$	$O(m + \frac{1}{\varepsilon^4} \log^4 \frac{1}{\varepsilon}))$	$O\left(m+\frac{1}{\varepsilon^4}\right)$			

**Table 1** Algorithms for (ε-approximately) maximizing different range spaces. Here dimension d, Lipschitz factor  $\tau$  of  $\phi$ , VC-dimension  $\nu$ , and probability of failure are all constants. (\*) SDF = statistical discrepancy function, see Section 6.

# 2 Background

To review, a range space  $(X, \mathcal{A})$  is composed of a ground set X (for instance a set of points in  $\mathbb{R}^d$ ) and a family of subsets  $\mathcal{A}$  of that set. In this paper we are interested in geometrically defined range spaces  $(X, \mathcal{A})$ , where  $X \subset \mathbb{R}^d$ . We formalize the requirements of this geometry via a conforming geometric mapping  $\psi$ . Specifically, it maps from a subset  $Y \subset X$  to subset of  $\mathbb{R}^d$ . Typically, the result is a Lebesgue measureable subset of  $\mathbb{R}^d$ , for instance  $\psi_{\mathcal{D}}(Y)$ , defined for disk range space  $(X, \mathcal{D})$ , could map to the smallest enclosing disk of Y.

We say this mapping  $\psi_{\mathcal{A}}$  is conforming to  $\mathcal{A}$  if for any  $N \subset X$  it has the properties:

- for any subset  $A \in (N, \mathcal{A})$  then  $\psi_{\mathcal{A}}(A) \cap N = A$  [the mapping recovers the same subset]
- for any subset  $Y \subset X$  then  $\psi_{\mathcal{A}}(Y) \cap X \in (X, \mathcal{A})$  [the mapping result is always in  $(X, \mathcal{A})$ ]

# 2.1 Basic Combinatorial Properties of Geometric Range Spaces

We highlight two general combinatorial properties of geometric range spaces. These are critical in sparsification of the data and ranges and enumeration of the ranges.

**Sparsification.** An  $\varepsilon$ -sample  $S \subset X$  of a range space  $(X, \mathcal{A})$  preserves the density for all ranges as  $\max_{A \in \mathcal{A}} |\frac{|X \cap A|}{|X|} - \frac{|S \cap A|}{|S|}| \leq \varepsilon$ . An  $\varepsilon$ -net  $N \subset X$  of a range space  $(X, \mathcal{A})$  hits large ranges, specifically for all ranges  $A \in \mathcal{A}$  such that  $|X \cap A| \geq \varepsilon |X|$  we guarantee that  $N \cap A \neq \emptyset$ . Consider range space  $(X, \mathcal{A})$  with VC-dimension  $\nu$ . Then a random sample  $S \subset X$  of size  $O(\frac{1}{\varepsilon^2}(\nu + \log \frac{1}{\delta})$  is an  $\varepsilon$ -sample with probability at least  $1 - \delta$  [28, 18]. Also a random sample  $N \subset X$  of size  $O(\frac{\nu}{\varepsilon} \log \frac{1}{\varepsilon \delta})$  is an  $\varepsilon$ -net with probability at least  $1 - \delta$ . For our ranges of interest, the VC-dimensions of  $(X, \mathcal{H}_d)$ ,  $(X, \mathcal{D})$ , and  $(X, \mathcal{R}_d)$  are d, 3, and 2d.

**Enumeration.** For the ranges spaces we will consider, each range can be defined by a basis B, a point set. That is, given a geometric conforming map  $\psi$  and subset Y, its basis  $B \subset Y$  is such that  $\psi(B) = \psi(Y)$  but for  $B' \subset B$  that is a strict subset of B, then  $\psi(B')$  is different (and usually smaller under some measure) than  $\psi(B)$ . We will use  $\beta$  to denote the maximum size of the basis for any subset  $Y \subset X$ . For instance for  $\psi_{\mathcal{D}}$  then  $\beta = 3$ , for  $\psi_{\mathcal{R}_d}$  then  $\beta = 2d$ , and for  $\psi_{\mathcal{H}_d}$  then  $\beta = d$ . Recall, by Sauer's Lemma [25], if a range space  $(X, \mathcal{A})$  has VC-dimension  $\nu$ , then  $\beta \leq \nu$ .

This implies that for m = |X| points, there are at most  $\binom{m}{\beta} = O(m^{\beta})$  different ranges to consider. We assume  $\beta$  is constant; then it is possible to construct  $\psi(Y)$  in O(|Y|) time, and to determine if  $\psi(Y)$  contains a point  $x \in X$  in O(1) time. This means we can enumerate all  $O(m^{\beta})$  possible bases in  $O(m^{\beta})$  time, construct their maps  $\psi(B)$  in as much time, and for all of them count which points are inside in  $O(m^{\beta+1})$  time. This is also sufficient time to evaluate any function  $\phi(A)$  on all ranges, finding the maximum  $A^*$ .

For the specific range spaces we study, the time to find  $A^* \in \mathcal{A}$  can be improved by faster enumeration techniques. For  $\mathcal{H}_d$ , Dobkin and Eppstein [7] reduced the runtime to find  $A^*$  from  $O(m^{d+1})$  to  $O(m^d)$ ; this implies for  $\mathcal{D}$  the runtime is reduced from  $O(m^4)$  to  $O(m^3)$ . For  $\mathcal{R}_d$ , Dobkin *et al.* [9] show how to find  $A^*$  in  $O(m^{2d-2}\log(m))$  time for linear function, then this was improved to  $O(m^d)$  by Barbay *et al.* [4]. This was recently shown to be tight [3] in  $\mathbb{R}^2$ , assuming APSP takes quadratic time.

### 2.2 Coverings

Our main approach towards efficient approximate range maximization, is to sparsify the range space  $(X, \mathcal{A})$ . This will have two parts. The first is simply replacing X with an  $\varepsilon$ -sample. The second is sparsifying the ranges  $\mathcal{A}$ , using a concept we refer to as an  $\varepsilon$ -covering.

Recall that the symmetric difference of two sets  $A \triangle B$  is  $(A \cup B) \setminus (A \cap B)$ . Define an  $\varepsilon$ -covering  $(X, \mathcal{A}_{\triangle})$  of a range space  $(X, \mathcal{A})$  where  $(X, \mathcal{A}_{\triangle}) \subset (X, \mathcal{A})$ , so that for any

 $A \in \mathcal{A}$  there exists a  $A' \in \mathcal{A}_{\triangle}$  such that  $|A \triangle A'| \leq \varepsilon |X|$ . If a range space satisfies the above condition for any one specific range A, but not necessarily all ranges  $A \in \mathcal{A}$  simultaneously, then it is a weak  $\varepsilon$ -covering of  $(X, \mathcal{A})$ .

We will use subsets of the ground set to define subsets of the ranges. For a subset  $N \subset X$ , let  $\mathcal{A}_{|N} = \{A \cap N | A \in \mathcal{A}\}$  be the restriction of  $\mathcal{A}$  to the points in N. We will define  $(X, \mathcal{A}_{\triangle})$  using  $\mathcal{A}_{|N}$  or a subset thereof. However, as each  $A \in \mathcal{A}_{|N}$  is a subset of N, which itself is a subset of X, we need a conforming map  $\psi_{\mathcal{A}}$  to take a region  $A \in \mathcal{A}_{\triangle}$  and map it back to some region in  $\mathcal{A}$ , a subset of X. Given  $\mathcal{A}'_{|N}$  (which is  $\mathcal{A}_{|N}$  or a subset) we define  $(X, \mathcal{A}_{\triangle})$  as

$$(X, \mathcal{A}_{\triangle}) = \{ X \cap \psi_{\mathcal{A}}(A) \mid A \in (N, \mathcal{A}'_{|N}) \}.$$

A small sized  $\varepsilon$ -covering is implied by a result of Haussler [13] that for every range space  $(X, \mathcal{A})$  of VC-dimension  $\nu$ , with m = |X|, there always exist a maximal set of ranges  $A_{\triangle}$  of size  $O((\frac{m}{k+\nu})^{\nu})$  where for every pair of ranges  $A, A' \in A_{\triangle}$  the symmetric difference  $|A \triangle A'| \geq k$ . Setting  $k = m\varepsilon$  then  $(\frac{m}{k+\nu})^{\nu} = O(\frac{1}{\varepsilon^{\nu}})$ , and the result is an  $\varepsilon$ -covering.

**Symmetric difference nets.** We can construct an  $\varepsilon$ -net over the symmetric difference range space of  $\mathcal{A}$  and then use these points to define  $\mathcal{A}_{\triangle}$ .

For a family of ranges  $\mathcal{A}$ , let  $\mathcal{S}_{\mathcal{A}}$  be the family of ranges made up of the symmetric difference of ranges of  $\mathcal{A}$ . Specifically  $\mathcal{S}_{\mathcal{A}} = \{A_1 \triangle A_2 \mid A_1, A_2 \in \mathcal{A}\}$ . If range space  $(X, \mathcal{A})$  has VC-dimension  $\nu$ , then  $(X, \mathcal{S}_{\mathcal{A}})$  has VC-dimension at most  $O(\nu \log \nu)$  [23]. Thus for constant  $\nu$  we can use asymptotically the same size random sample as before. Matheny et al. [21] pointed out two important properties connecting nets over symmetric difference range spaces and  $\varepsilon$ -coverings and then finding  $\hat{A}_{\varepsilon}$ .

- (P1) An  $\varepsilon$ -net N for  $(X, \mathcal{S}_{\mathcal{A}})$  induces  $(N, \mathcal{A}_{|N})$  which is an  $\varepsilon$ -covering of  $(X, \mathcal{A})$  [21].
- (P2) Given an  $\frac{\varepsilon}{2}$ -covering  $(N, \mathcal{A}_{\triangle})$  and an  $\frac{\varepsilon}{2}$ -sample S over  $(X, \mathcal{A})$  then for any range  $A \in (X, \mathcal{A})$ , there exists a range  $\psi_{\mathcal{A}}(A') \cap X$  for  $A' \in \mathcal{A}_{|N|}$  so  $\left| \frac{|A \cap X|}{|X|} \frac{|\psi_{\mathcal{A}}(A') \cap S|}{|S|} \right| \leq \varepsilon$  [21].

For an appropriate constant C, by constructing  $(\varepsilon/C)$ -nets  $N_R$  and  $N_B$ , of size n, on the red  $(R, \mathcal{S}_A)$  and blue  $(B, \mathcal{S}_A)$  points, also constructing  $(\varepsilon/C)$ -samples of size s on  $(R, \mathcal{A})$  and  $(B, \mathcal{A})$ , and invoking (P2) on the results, Matheny et al. [21] observed we can maximize  $\Phi(\psi_{\mathcal{A}}(A') \cap S)$  over  $A' \in \mathcal{A}_{|N_R} \cup \mathcal{A}_{|N_B}$  to find an  $\varepsilon$ -approximate  $\hat{A}_{\varepsilon}$ . They construct the  $\varepsilon$ -nets and  $\varepsilon$ -samples using random sampling, and apply the results to scan disk  $\mathcal{D}$  and rectangle  $\mathcal{R}_2$  range spaces towards finding  $\hat{A}_{\varepsilon}$ . Enumerating all ranges in  $A' \in \mathcal{A}_{|N_R} \cup \mathcal{A}_{|N_B}$  and counting the intersections with the  $(\varepsilon/C)$ -samples, when C is a constant, is sufficient to find an  $\hat{A}_{\varepsilon}$  in time  $O(m + n^2 s \log n) = O(m + \frac{1}{\varepsilon^4} \log^3 \frac{1}{\varepsilon})$  for disks  $(X, \mathcal{D})$  and time  $O(m + n^4 + s \log n) = O(m + \frac{1}{\varepsilon^4} \log^4 \frac{1}{\varepsilon})$  for rectangles  $(X, \mathcal{R}_2)$ .

In practice, the above constant C depends on the function  $\phi$ . We say a function is  $(\tau, \gamma)$ -linear if it can be represented (potentially within  $\varepsilon$ -error) as the upper envelope of  $\gamma$  functions of slope at most  $\tau$ . When using the upper envelope, we can simply maximize each function, and take the maximum of the resulting scores. When  $\gamma$  and  $\tau$  are constant, we simply say that the function is linear; this is the case for discrepancy evaluation and disagreement maximization. For the spatial scan statistic application,  $\gamma = O(\frac{1}{\varepsilon} \log \frac{1}{\varepsilon})$  [2].

It also follows that we can ignore the distinct red and blue points, and will now focus on three aspects of this problem which can be further optimized:

- More efficiently constructing a sparse set of  $\varepsilon$ -covering ranges  $(X, \mathcal{A}_{\triangle})$ .
- $\blacksquare$  More efficiently constructing a smaller ε-sample S of (X, A).
- More efficiently scanning the resulting  $(S, \mathcal{A}_{\triangle})$ .

# **3** General Results via $\varepsilon$ -Coverings

We can directly apply the insights of Matheny et al. [21] to get a bound for ranges spaces of constant VC-dimension  $\nu$ . A random sample N of size  $O(\frac{\nu \log \nu}{\varepsilon} \log \frac{\nu}{\varepsilon})$  induces an  $\varepsilon$ -covering  $(X, \mathcal{A}_{|N})$  with constant probability by (P1). A random sample S of size  $O(\frac{\nu}{\varepsilon^2})$  induces an  $\varepsilon$ -sample with constant probability. And by (P2), scanning the ranges in  $(X, \mathcal{A}_{|N})$  and evaluating  $\Phi(A)$  on each ranges A using S, and returning the maximum  $\hat{A}_{\varepsilon}$  induces the  $\varepsilon$ -approximation of  $\Phi(A^*)$  we desire. Including the time to calculate N and S we can obtain the following result.

▶ **Theorem 1.** Consider a range space (X, A) with constant VC-dimension  $\nu$ , with |X| = m, and conforming map  $\psi_A$ . For a linear function  $\Phi$  with maximum range  $A^* = \arg\max_{A \in \mathcal{A}} \Phi(A)$ , with probability at least  $1 - \delta$ , in time  $O(m + \frac{1}{\varepsilon^{\nu+2}} \log^{\nu} \frac{1}{\varepsilon} \log \frac{1}{\delta})$ , we can find a range  $\hat{A}_{\varepsilon}$  so that  $|\Phi(A^*) - \Phi(\hat{A}_{\varepsilon})| \leq \varepsilon$ .

**Proof.** First calculate random samples N and S of size  $O(\frac{1}{\varepsilon}\log\frac{1}{\varepsilon})$  and  $O(\frac{1}{\varepsilon^2})$  respectively. The algorithm naively considers all  $O((\frac{1}{\varepsilon}\log\frac{1}{\varepsilon})^{\nu})$  subsets  $B\subset N$  of size  $\nu$ , and calculates the quantity  $\Phi(S\cap\psi_{\mathcal{A}}(B))$ . By (P2), this can be used to  $\varepsilon$ -approximate  $\Phi(A)$  for any range  $A\in\mathcal{A}$  with in an  $\varepsilon$ -symmetric difference of B. Moreover, since  $(X,\mathcal{A}_{|N})$  is an  $\varepsilon$ -cover, with constant probability any range A is within symmetric difference at most  $\varepsilon m$  of one induced by some subset B. Thus, with constant probability we observe some range  $\hat{A}_{\varepsilon} = X \cap \psi_{\mathcal{A}}(B)$  for which  $|\Phi(A^*) - \Phi(\hat{A}_{\varepsilon})| \leq \varepsilon$  (after adjusting constants in the size of N and S). To amplify the probability of success to  $1 - \delta$ , we repeat this process  $O(\log \frac{1}{\delta})$  times, and return the  $\hat{A}_{\varepsilon}$  with median score.

# 4 Halfspaces

Our general additive error results applied to arbitrary halfspaces,  $(X, \mathcal{H}_d)$ , would require  $O(m + \frac{1}{\varepsilon^{d+2}}\log^d\frac{1}{\varepsilon}\log\frac{1}{\delta})$  time. In this section, we improve this runtime to  $O(m + \frac{1}{\varepsilon^{d+1}}\log\frac{1}{\delta})$  by improving along two aspects. First we create a weak  $\varepsilon$ -covering of  $(X, \mathcal{A})$  using  $(X, \mathcal{A}_{|N})$  where N is of size  $O(1/\varepsilon)$ . Then, we show how to enumerate these ranges while maintaining the counts from S with less overhead than the previous brute force approaches.

First, a companion paper [20] shows that with constant probability an  $\varepsilon$ -sample S for  $(X, \mathcal{H}_2)$  of size  $s = O(\frac{1}{\varepsilon^{4/3}} \log^{2/3} \frac{1}{\varepsilon})$  can be constructed in  $O(m + \frac{1}{\varepsilon^2} \log(\frac{1}{\varepsilon}))$  time.

#### 4.1 Smaller Coverings

We show that a random sample N of only  $O(1/\varepsilon)$  points induces a range space  $(X, \mathcal{A}_{|N})$  which is a weak  $\varepsilon$ -covering of  $(X, \mathcal{H}_d)$ .

▶ **Lemma 2.** A random sample N of size  $|N| = O(\frac{d^2}{\varepsilon} \log d)$  induces a weak  $\varepsilon$ -covering  $(X, \mathcal{H}_{d|N})$  for  $(X, \mathcal{H}_d)$  with constant probability.

**Proof.** For any halfspace range  $H \in \mathcal{H}_d$ , we aim to show that  $(X, \mathcal{H}_{d|N})$  contains some H' within  $\varepsilon m$  symmetric difference of H (recall m = |X|). For any halfspace range H, we can translate and rotate this to define the geometric halfspace h, until it has at least d points  $\{x_1, x_2, \ldots, x_d\}$  incident to its boundary (some may be inside H and some may be just outside). We will let h denote the geometric shape and H the range defined  $H = X \cap h$ .

We can fix the last d-1 points  $B_1 = \{x_2, \ldots, x_d\}$ , and consider a rotation of h so that those d-1 points stay incident to its boundary. This defines an ordering over all points in  $X \setminus B_1$ . Denote the first  $2\varepsilon m/d$  points closest to  $x_1$  in this ordering as the set  $Y_1$ . If we take the union of any  $y \in Y_1$  with  $B_1$  it induces another range  $H'_1$  that has symmetric

difference of size at most  $\varepsilon m/d$  with H. A randomly chosen point from X is in this set  $Y_1$  with probability  $2\varepsilon/d$ . If we randomly choose k points iid, then none of these will be from  $Y_1$  with probability at least  $\delta' = (1 - 2\varepsilon/d)^k \le \exp(-2k\varepsilon/d)$ . Hence setting  $k = \frac{d}{2\varepsilon} \log \frac{1}{\delta'}$  will result in one point within  $Y_1$  with probability at least  $1 - \delta'$ . Let the halfspace induced by  $B_1 \cup y_1$  be  $\hat{h}_1$ .

If we assume we have chosen some point  $y_1 \in Y_1$  from this first set of k points, then we fix this point in  $B_2$ , and also put the last d-2 points from  $B_1$  in  $B_2$ . This again results in d-1 points in  $B_2$ , and we can order the points to rotate a halfspace  $h_2$  that is incident to these points. We put the points within  $\varepsilon/d$  of  $x_2$  in this ordering in  $Y_2$ . Then again if we iid sample another k points from X, with probability at least  $1-\delta'$  one falls into  $Y_2$ . Let such a point be  $y_2$  and the halfspace induced by  $y_2 \cup B_2$  is  $\hat{h}_2$  and the symmetric difference  $|(X \cap \hat{h}_1) \triangle (X \cap \hat{h}_2)| \le \varepsilon m/d$ .

We repeat this for d-2 more steps, until we obtain a set  $\{y_1,y_2,\ldots,y_d\}$ . This succeeds with probability at least  $1-d\cdot\delta'$ . The induced halfspace space  $\hat{h}_d$  is within symmetric difference  $|(X\cap\hat{h}_d)\triangle(X\cap\hat{h})|\leq d\cdot\varepsilon m/d=\varepsilon m$ , by triangle inequality.

Setting  $\delta' = \delta/d$ , and  $k = \frac{\overline{d}}{\varepsilon} \log \frac{d}{\delta}$  this implies after  $\frac{\overline{d}^2}{\varepsilon} \log \frac{d}{\delta}$  iid samples from X, with probability at least  $1 - \delta$ , the resulting set N induces a weak  $\varepsilon$ -covering of  $(X, \mathcal{H}_d)$ .

### 4.2 Fast Enumeration of Halfspaces

Now using our sets |N| = n and |S| = s we enumerate over the ranges in the weak  $\varepsilon$ -covering  $O(X, \mathcal{H}_{d|N})$ , and for each range we count the intersection with an  $\varepsilon$ -sample S of  $(X, \mathcal{H}_d)$ . We first consider the case when d = 2; the general case will reduce to this case.

Our technique follows that of Dobkin and Eppstein [7]. This first builds the dual arrangement  $A(N^*)$ , where in the dual the points in N are halfspaces in  $N^*$ . Each halfspace  $h \in N^*$  intersects at most O(n) other halfspaces, and takes as long to insert in the arrangement; thus construction of  $A(N^*)$  takes total  $O(n^2)$  time. Also,  $A(N^*)$  has  $O(n^2)$  vertices and edges, each edge representing a combinatorial range from  $\mathcal{H}_{2|N}$ . At a vertex, we are incident to 4 edges, these correspond to 4 ranges in  $\mathcal{H}_{2|N}$  that only toggle the inclusion of the two relevant points  $x_1, x_2 \in N$  whose dual halfspaces  $h_1$  and  $h_2$  cross at that vertex.

Then our technique extends that of Dobkin and Eppstein [7] in that we annotate each edge of  $A(N^*)$  with each halfspace  $g \in S^*$ , the dual set of S. Each such  $g \in S^*$  intersects at most O(n) edges of  $A(N^*)$  and these edges can be found and annotated in O(n) time. Annotating all takes O(ns) time. This annotation describes how many halfspaces are crossed when moving between vertices in the arrangement. By considering the counts of S at all vertices of  $A(N^*)$ , we evaluate S on all ranges in  $(S, \mathcal{H}_{2|N})$ .

We can traverse  $A(N^*)$  using a topological sweep [10] in  $O(n^2)$  time. Starting at the far left, corresponding to ranges that contain no points, we maintain at each vertex of  $A(N^*)$  how many halfspaces  $g \in S^*$  we are below, and thus how large is  $S \cap H$  for all  $H \in (S, \mathcal{H}_{2|N})$ .

Combining the results for  $n = O(1/\varepsilon)$  from Lemma 2 and  $s = O(1/\varepsilon^{\frac{4}{3}} \log^{\frac{2}{3}} 1/\varepsilon)$  [20] both for constant d, we can state our result for  $\mathcal{H}_2$ .

▶ Lemma 3. Consider a range space  $(X, \mathcal{H}_2)$  with |X| = m. For a linear function  $\Phi$  with maximum range  $H^* = \arg\max_{H \in \mathcal{H}_2} \Phi(H)$ , with constant probability, in time  $O(m + \frac{1}{\varepsilon^{7/3}} \log^{2/3} \frac{1}{\varepsilon})$ , we can find a range  $\hat{H}_{\varepsilon}$  so that  $|\Phi(H^*) - \Phi(\hat{H}_{\varepsilon})| \leq \varepsilon$ .

To extend this to  $(X, \mathcal{H}_d)$  we start with a weak  $\varepsilon$ -covering  $(X, \mathcal{H}_{d|N})$  of size  $n = O(\frac{1}{\varepsilon})$  and a random sample S of size  $O(\frac{1}{\varepsilon^2})$  which is an  $\varepsilon$ -sample with constant probability [18].

To search  $(X, \mathcal{H}_{d|N})$  we consider all  $O(n^{d-2})$  subsets  $L \subset N$  of size d-2. For each subset L we define a projection  $\pi_L$  orthogonal to the span of L, resulting in a 2-dimensional space.

Restricting to this 2-dimensional space, we follow Dobkin and Eppstein [7], and scan  $\mathcal{H}_{d|N}$  under this projection, which enforces they have boundary incident to L. Here we can again construct each pertinent dual arrangement in 2 dimensions in  $O(n^2)$  time.

We can then reduce S to a set  $S_L$  of size  $s = O(\frac{1}{\varepsilon^{4/3}}\log^{2/3}\frac{1}{\varepsilon})$ , which is an  $\varepsilon$ -sample restricted to L. This takes  $O(\frac{1}{\varepsilon^2}\log\frac{1}{\varepsilon})$  time for each L [20]. Then we annotate the 2-dimensional dual arrangement of  $\pi_L(N)$  with  $S_L$  in  $O(ns) = O(\frac{1}{\varepsilon} \cdot \frac{1}{\varepsilon^{4/3}}\log^{2/3}\frac{1}{\varepsilon})$  time. The topological sweep, and evaluation of each range takes  $O(n^2)$  time, and does not dominate the cost. Ultimately for all  $O(n^{d-2})$  subsets L, the total running time is  $O(n^{d-2}(ns + \frac{1}{\varepsilon^2}\log\frac{1}{\varepsilon})) = O(\frac{1}{\varepsilon^{d+1/3}}\log^{2/3}\frac{1}{\varepsilon})$ , for constant d. To amplify the success probability to at least  $1 - \delta$ , we repeat the entire construction  $O(\log\frac{1}{\delta})$  times, and return the  $\hat{H}_{\varepsilon}$  with median value  $\Phi(\hat{H}_{\varepsilon})$ .

▶ Theorem 4. Consider a range space  $(X, \mathcal{H}_d)$  with |X| = m. For a linear function  $\Phi$  with maximum range  $H^* = \arg\max_{H \in \mathcal{H}_d} \Phi(H)$ , with probability at least  $1 - \delta$ , in time  $O(m + \frac{1}{\varepsilon^{d+1/3}} \log^{2/3} \frac{1}{\varepsilon} \log \frac{1}{\delta})$ , we can find a range  $\hat{H}_{\varepsilon}$  so that  $|\Phi(H^*) - \Phi(\hat{H}_{\varepsilon})| \leq \varepsilon$ .

**Disks and other ranges.** Many other geometric ranges can be mapped to halfspaces through various lifting maps including disks, ellipses, slabs, and annuli. For disks, we can solve the approximate maximum range problem for  $(X, \mathcal{D}_2)$  by using the lifting  $(x, y) \to (x, y, x^2 + y^2)$ . Then invoking the result for  $(X, \mathcal{H}_3)$  from Theorem 4 takes  $O(m + \frac{1}{\epsilon^{3+1/3}} \log^{2/3} \frac{1}{\epsilon})$  time.

# 5 Rectangles

For the case of rectangles  $(X, \mathcal{R}_d)$ , we will describe two classes of algorithms. One simply creates an  $\varepsilon$ -cover  $(X, \mathcal{R}_{d|N})$  and evaluates each rectangle A in this cover on an  $\varepsilon$ -sample S as before. The other takes specific advantage of the orthogonal structure of the rectangles and of linearity of  $\Phi$ ; this algorithm can find the maximum in  $\Phi$  among ranges in  $(X, \mathcal{R}_{d|N})$  without considering every possible range. In this linear case, our techniques are inspired by several algorithms [4, 26, 8] for the exact maximization problem, but requires new ideas to efficiently take advantage of using both N and S. Common to all techniques will be an efficient way to compute an  $\varepsilon$ -cover based on a grid.

### 5.1 Grid $\varepsilon$ -Covers for Rectangles

We can create a grid G defined as the cross-product of  $r = O(1/\varepsilon)$  cells along each axis. Straightforward details of its construction and use are detailed in Appendix A. We label the rectangular ranges of X restricted to this grid boundary as  $(X, \mathcal{R}_{d|G})$ ; it is an  $\varepsilon$ -cover of  $(X, \mathcal{R}_d)$ . The main results of this  $\varepsilon$ -cover and its use are in the next lemma and theorem.

- ▶ Lemma 5. For range space  $(X, \mathcal{R}_d)$  where |X| = m, the construction of grid G takes  $O(m \log m + \frac{1}{\varepsilon^d})$  time, has  $O(1/\varepsilon)$  cells on each side, and induces an  $\varepsilon$ -cover  $(X, \mathcal{R}_{d|G})$  of  $(X, \mathcal{R}_d)$  for constant d > 1.
- ▶ Theorem 6. Consider a range space  $(X, \mathcal{R}_d)$  with |X| = m and an Lipschitz-continuous function  $\Phi$  with maximum range  $A^* = \arg\max_{A \in \mathcal{R}_d} \Phi(A)$ . With probability at least  $1 1/e^{1/\varepsilon}$ , in time  $O(m + \frac{1}{\varepsilon^{2d}})$  we can find a range  $\hat{A}_{\varepsilon}$  so that  $|\Phi(A^*) \Phi(\hat{A}_{\varepsilon})| \leq \varepsilon$ .

# 5.2 Algorithms for Linear Functions

We now show improvements when considering linear functions  $\Phi$ . Critically, we can decompose a rectangle A into two parts  $A_1$  and  $A_2$ , and then by linearity  $\Phi(A) = \Phi(A_1) + \Phi(A_2)$ . In particular, this allows us (following exact algorithms [4]) to decompose the problem

along a separating line. The solution then either lies completely on one half, or spans the line. In the exact case on s points, this ultimately leads to a run time recurrence of  $\mathcal{T}_1(s) = 2\mathcal{T}_1(s/2) + \mathcal{T}_2(s)$  where  $\mathcal{T}_2(s)$  is the time to compute the problem spanning the line. The line spanning problem can then be handled using a different recurrence that leads to  $\mathcal{T}_2(s) = O(s^2)$  and a total runtime for the problem of  $\mathcal{T}_1(s) = 2\mathcal{T}_1(s/2) + O(s^2) = O(s^2)$  [4].

First we show we can efficiently construct a special sample S of size  $s = O(1/(\varepsilon^2 \log \frac{1}{2}))$ , but this still would require runtime of roughly  $1/\varepsilon^4$ .

Our approximate algorithm will significantly improve upon this be compressing the representation at various points, but requiring some extra bookkeeping and a bit more complicated recurrence to analyze. In short, we can map S to an  $r \times r$  grid (using Lemma 5), and then realize the recurrence interacts with the dyadic y-intervals of the grid. We can compress each such interval to have only  $\varepsilon s/\log r$  error, since each query only touches about  $\log r$  of these intervals. The challenge then falls to maintaining this compressed structure more efficiently during the recurrence.

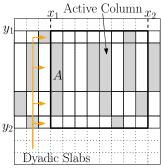
The dense exact case on an  $r \times r$  grid is also well studied. There exists a practically efficient  $O(r^3)$  time method [5] based on Kadane's algorithm (which performs best as gridScan linear; see Section 7), and a more complicated method taking  $O(r^3(\frac{\log \log r}{\log r})^{\frac{1}{2}})$  time [26]. By allowing an approximation, we ultimately reduce this runtime to  $O(r^2 \log r) = O(\frac{1}{\varepsilon^2} \log \frac{1}{\varepsilon})$ .

We will focus on the 2d case. This is where the advantage over the Theorem 6 bound of  $O(m+1/\varepsilon^4)$  is most notable. Generalization to high dimensions is straightforward: enumerate over pairs of grid cells to define the first d-2 dimensions, then apply the 2-dimensional result on the remaining dimensions.

**Tree and slab approximation.** The algorithm builds a binary tree over the rows (the y values) of G. We will assume that the number of cells in each axis  $r = O(1/\varepsilon)$  is a power of 2 (otherwise we can round up), so it is a perfectly balanced binary tree.

At the ith level of the tree, each node contains  $r/2^i$  rows and there are  $2^i$  nodes. We refer to the family of rows represented by a subtree as a slab. Any grid-aligned rectangle  $A = [x_1, x_2] \times [y_1, y_2]$  can be defined as the intersection of  $[x_1, x_2]$  with at most  $2 \log_2 r$ slabs in the y-coordinate – the classic dyadic decomposition. This implies we can tolerate  $\eta s = O(\varepsilon s / \log r)$  additive error in each slab to have at most  $O(\varepsilon s)$  additive error overall (which implies the percentage of red and of blue points in each range has additive  $O(\varepsilon)$  error).

Since the rectangle will span the entire vertical extent (y)direction) of each slab in this decomposition, the additive error of a slab can be obtained along just the horizontal (x) direction. Thus, we can scan cells from left to right within a slab, and only retain the cumulative weight in a cell when it exceeds  $\eta s$ . We refer to this operation as  $\eta$ -compression. We denote each column (and x value) within a slab where it has retained a non-zero value as active, all other columns are inactive. We store the active cells in a linked list.



Since there are  $\Theta(s/r)$  points per row, it implies we can approximate each slab consisting of 1 row (a leaf of the tree, level  $\log_2 r$ ) with weights in only  $O(1/(r\eta)) = O(\log r)$  cells (since  $r = O(\frac{1}{\epsilon})$ ). And a slab at level i (originally with  $\Theta(s/2^i)$ points) can be approximated by accumulating weight in  $O(\min\{r, 1/(\eta 2^i)\})$  cells. For level  $i > \log 1/\eta r$ , this compresses the points in that slab.

**Lemma 7.** In  $O(r^2)$  time, we can compress all slabs in the tree, so a slab at level i contains  $\ell_i = O(\min\{r, 1/(\eta 2^i)\})$  active columns where  $\eta = O(\varepsilon/\log r)$ .

 $T_b$ 

 $\overline{B_t}$ 

 $B_b$ 

Interval Preprocessing and Merging. Now consider a subproblem, where we seek to find a rectangle  $A = [x_1, x_2] \times [y_1, y_2]$  to maximize the total weight, restricted to a given horizontal extent  $[y_1, y_2]$  (e.g., within a slab). We reduce this to a 1d problem by summing the weights for each x-coordinate to  $w_x = \sum_{y \in [y_1, y_2]} w_{x,y}$ . Then there is an often-used [4, 7, 2] way to preprocess intervals  $[x'_1, x'_2]$  so they can be merged and updated. It maintains 3 maximal weight subintervals: (1) the maximal weight subinterval in  $[x'_1, x'_2]$ , (2) the maximal weight interval including the right boundary  $x'_2$ . Given two preprocessed adjacent intervals  $[x'_1, x'_2]$  and  $[x'_2 + 1, x'_3]$ , we can update these subintervals to  $[x'_1, x'_3]$  in O(1) time [4]. Thus given a horizontal extent with a active intervals, we can find the maximum weight subinterval in O(a) time.

**Recursive construction.** Now we can describe our recursive algorithm for finding the maximal weight rectangle on the grid G. We find the maximum weight rectangle through 3 options: (1) completely in the top child's subtree, (2) completely in the bottom child's subtree, (3) overlapping both the top and bottom child's subtree. The total time can be written as a recurrence as  $\mathcal{T}_1(r) = 2\mathcal{T}_1(r/2) + \mathcal{T}_2(r)$ , where  $\mathcal{T}_2$  is the time to solve case (3).

Case (3) requires another recurrence to understand, and it closely follows the "strip-constrained" algorithm of Barbay *et al.* [4]; our version will account for the dense grid.

We consider the STRIP-CONSTRAINED GRID SEARCH problem: First fix a strip M which is a consecutive set of rows. Then consider two slabs T and B where T is directly above (on top of) M and B is directly below M. A column of M is active if it is active in T or B. Counts in active columns of M are maintained, and intervals of M described by consecutive inactive columns have been merged. The goal is to find the maximum weight rectangle with vertical span  $[y_1, y_2]$  where  $y_2$  is in T and  $y_1$  is in B (it must cross M).

We specifically want to solve this problem when M is empty, T is the top child and B the bottom child of the root, and all columns are initially active. We call this the case of size r since there are still r rows.

▶ **Lemma 8.** The Strip-constrained grid search problem of size r over an  $\eta$ -compressed binary tree takes  $O(r/\eta)$  time.

**Proof.** Following Barbay et al. [4] we split the problem into 4 subcases, following the subtrees of the slabs. Slab T has a top  $T_t$  and bottom  $T_b$  sub-slab, and similarly  $B_t$  and  $B_b$  for B. Then we consider 4 recursive cases with new strip M': (1) slabs  $T_t$  and  $B_b$  with  $M' = T_b \cup M \cup B_t$ , (2) slabs  $T_b$  and  $B_b$  with  $M' = M \cup B_t$ , (3) slabs  $T_t$  and  $B_t$  with  $M' = T_b \cup M$ , and (4) slabs  $T_b$  and  $B_t$  with M' = M. The cost in a recursive step is the preprocessing of the new slab M'. We will describe the largest case (1); the others are similar.

Strip M already maintains preprocessed intervals of inactive columns. When  $T_b$  or  $B_t$  has an active column which is inactive in  $T_t$  and  $B_b$ , we treat this as a new inactive interval that needs to be maintained within M'. The weights from  $T_b$  and  $B_t$  are added to that in the column for M. If inactive intervals of M' are then adjacent to each other, they are merged, in O(1) time each. This completes the recursive step for case (1).

In the base case when slabs T and B are single rows (at depth  $O(\log r)$ ), the range maximum is restricted to use their active columns. We sum weights on active columns in T, B, and M. Then also considering the inactive intervals on M, invoke the interval merging procedure [4] to find the maximal range, in time proportional to the number of active intervals, in  $O(1/(2^{\log r}\eta)) = O(1/(r\eta))$  time.

The cost of recursing in any case is also proportional to the number of active columns since this bounds the number of potential merges, and the time it takes to scan the linked lists of active columns to detect where the merging is needed. At level *i* this is bounded by

At each level i there are  $4^i$  recursive sub instances and at most  $O(1/(2^i\eta))$  active columns, and therefore merging takes  $Z_i = 4^i O(1/(2^i\eta)) = 2^i O(1/\eta)$  time. The cost is asymptotically dominated by the last level, which takes time  $2^{\log_2 r} O(1/\eta) = O(r/\eta)$ .

Letting  $\eta = \varepsilon/(\log r) = O(1/(r\log r))$  (since  $r = O(1/\varepsilon)$ ) as it is in Lemma 7 we have a bound of  $\mathcal{T}_2(r) = O(r^2\log r)$ . We can solve the first recurrence of  $\mathcal{T}_1(r) = 2\mathcal{T}_1(r/2) + \mathcal{T}_2(r) = 2\mathcal{T}_1(r/2) + O(r^2\log r) = O(r^2\log r)$ . Using  $r = O(1/\varepsilon)$  this bounds the overall runtime of finding  $\max_{R \in (S, \mathcal{R}_{d|G})} \Phi(R)$  as  $O(\frac{1}{\varepsilon^2}\log \frac{1}{\varepsilon})$ .

▶ Theorem 9. Consider a range space  $(X, \mathcal{R}_2)$  with |X| = m. For a linear function  $\Phi$  with maximum range  $A^* = \arg\max_{A \in \mathcal{R}_2} \Phi(A)$ , with probability at least  $1 - \delta$ , in time  $O(m + \frac{1}{\varepsilon^2} \log \frac{1}{\delta})$ , we can find a range  $\hat{A}_{\varepsilon}$  so that  $|\Phi(A^*) - \Phi(\hat{A}_{\varepsilon})| \leq \varepsilon$ .

For  $(X, \mathcal{R}_d)$  and d constant, the runtime increases to  $O(m + \frac{1}{\varepsilon^{2d-2}} \log \frac{1}{\varepsilon} + \frac{1}{\varepsilon^2} \log \frac{1}{\varepsilon \delta})$ .

### 6 Function Approximation

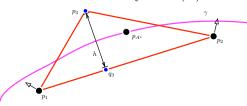
In this section we address approximating  $\max_{A \in (X, \mathcal{A})} \Phi(A)$  when the corresponding bivariate function  $\phi(\mu_R(A), \mu_B(A)) = \Phi(A)$  is non-linear. The most common such function, the Kulldorff discrepancy function [15] is defined  $\phi_K(r, b) = r \ln \frac{r}{b} + (1 - r) \ln \frac{1 - r}{1 - b}$ . Recall that  $r, b \in [0, 1]$ . We also assume that  $\phi(r, b) = 0$  when r = b and this is its minimum value, that  $\phi(r, b)$  is convex on  $(0, 1)^2$ , that it suffices to consider a range  $[\xi, 1 - \xi]^2$  for a small constant  $\xi$  (c.f. [2, 1, 21]), and that in this range  $\phi$  is  $\tau$ -Lipschitz where  $\tau$  is a constant depending only  $\xi$ . We call such a  $\phi$  a statistical discrepancy function.

Agarwal et al. [2] approximated such functions by considering  $O(\frac{1}{\varepsilon}\log\frac{1}{\varepsilon})$  linear functions, each tangent to  $\phi$ , so their upper envelope  $\tilde{\phi}$  satisfied  $\max_{(r,b)\in[\xi,1-\xi]^2}|\phi(r,b)-\tilde{\phi}(r,b)|\leq \varepsilon$ . We will construct an approximation of  $\phi$  with linear functions with a very different approach. Unlike the previous approach which only considers the function  $\phi$ , our approach adapts the set of linear functions to the function  $\phi$  and data (X, A). It uses  $O(1/\sqrt{\varepsilon})$  linear functions.

**Function approximation.** Consider the distinct ranges in  $(X, \mathcal{A})$ ; each range A corresponds to a point  $p_A = (\mu_R(A), \mu_B(A))$ . Let  $P = \{p_A \mid A \in (X, \mathcal{A})\}$  be this set of points. Then  $p_{A^*}$ , must lie on  $\mathsf{CH}(P)$ , the convex hull of P, where  $A^* = \arg\max_{A \in (X, \mathcal{A})} \Phi(A)$ .

Moreover, each point p on  $\mathsf{CH}(P)$  maximizes some linear function,  $f(r,b) = \alpha r + \beta b$ . If  $p = \arg\max_{p' \in P} f(r_p, b_p)$ , then it also maximizes  $f_c(r,b) = (\alpha/c)r + (\beta/c)b$  for any c > 0. We can therefore restrict our attention (by implicit choice of c) to only functions with  $\alpha^2 + \beta^2 = 1$ . These functions correspond to a dot product  $\langle (\alpha, \beta), (r, b) \rangle$  and are maximized by points on  $\mathsf{CH}(P)$  where  $(\alpha, \beta)$  is between two adjacent normals on the boundary of  $\mathsf{CH}(P)$ .

To further simplify, we now parameterize these functions by an angle  $\theta = \arccos(-\alpha)$  (where still  $\alpha^2 + \beta^2 = 1$ ). We focus on  $\theta \in [0, \pi/2]$  as we can always repeat the procedure on the other 3 quadrants. Now let  $f_{\theta}^*$  be any linear function such that  $p_{A^*} = 1$ 



 $\arg\max_{p\in P} f_{\theta}^*(p)$  is maximized by the point  $p_{A^*}$  corresponding to the optimal range  $A^*$ .

▶ **Lemma 10.** Consider  $p_1 = \arg\max_{p \in P} f_{\theta_1}(p)$  and  $p_2 = \arg\max_{p \in P} f_{\theta_2}(p)$  so that  $p_{A^*} = \arg\max_{p \in P} f_{\theta}^*(p)$  and  $\theta_1 \le \theta \le \theta_2$ . Then  $\phi(p_{A^*}) \le \max\{\phi(p_i), \phi(p_j)\} + \tau \cdot \frac{\|p_1 - p_2\|}{2} \tan(\frac{\theta_2 - \theta_1}{2})$ .

**Proof.** Define a triangle through points  $p_1$ ,  $p_2$ , and a point  $p_3$ . The point  $p_3$  is defined at the intersections of the normals to  $f_{\theta_1}$  at  $p_1$  and to  $f_{\theta_2}$  at  $p_2$ . We refer to "above" in the normal direction of the edge between  $p_1$  and  $p_2$ , and in the direction of  $p_3$ .

First we show that  $p_{A^*}$  must be inside the triangle. If it is above the edge connecting  $p_1$  and  $p_3$ , then it would be  $\arg \max_{p \in P} f_{\theta_1}(p)$ . Similarly it cannot be above the edge connecting  $p_2$  and  $p_3$ . Also, it must be above the edge connecting  $p_1$  and  $p_2$ , since otherwise by convexity  $\max(\phi(p_1), \phi(p_2)) > \phi(p_{A^*})$  and one of  $p_1$  or  $p_2$  would maximize  $f_{\theta}^*$ .

We say the height of the triangle h is defined as the distance from  $p_3$  to  $q_3$ , where  $q_3$  is the closest point on the edge through  $p_1$  and  $p_2$ . Let  $\angle_1$  be the internal triangle angle at  $p_1$ , and  $\angle_2$  at  $p_2$ . Then  $(\theta_2 - \theta_1) = \angle_1 + \angle_2$ . Now  $h = ||p_1 - q_3|| \tan(\angle_1) = ||p_2 - q_3|| \tan(\angle_2)$  which, fixing  $||p_1 - p_2||$ , is maximized when  $\angle_1 = \angle_2 = \frac{(\theta_2 - \theta_1)}{2}$ . Summing  $h \le ||p_1 - q_3|| \tan((\theta_2 - \theta_1)/2)$  and  $h \le ||p_2 - q_3|| \tan((\theta_2 - \theta_1)/2)$  it can be seen that  $h \le \frac{1}{2}(||p_1 - q_3|| + ||p_2 - q_3||) \tan((\theta_2 - \theta_1)/2) = \frac{1}{2}(||p_1 - p_2||) \tan((\theta_2 - \theta_1)/2)$ . Finally, we argue that  $\min\{\phi(p_{A^*}) - \phi(p_1), \phi(p_{A^*}) - \phi(p_2)\} \le \tau \cdot h$ . Let  $\gamma$  be the iso-curve of  $\phi$  at value  $\phi(p_{A^*})$ . It must pass above  $p_1$  and  $p_2$ , otherwise they would be the maximum. It also must pass within a distance of h from either  $p_1$  or  $p_2$  since  $\gamma$  is convex, it contains  $p_{A^*}$ , and  $p_{A^*}$  is within h of the edge between  $p_1$  and  $p_2$ . Then the lemma follows since  $\phi$  is  $\tau$ -Lipschitz.

To choose a set of linear functions we start with two linear functions  $f_0$  and  $f_{\pi/2}$ , whose maximum in P are points  $p_1$  and  $p'_1$ . These induce a triangle as in the proof of Lemma 10, and  $p_{A^*}$  must be in this triangle. If its height  $h = \frac{\|p_1 - p'_1\|}{2} \tan(\frac{\pi}{4}) > \varepsilon/\tau$ , then we choose a new function  $f_{\pi/4}$  (at the midpoint of the two angles) whose maximum is point  $p_2$ . Now recurse on triangles defined by  $p_1$  and  $p_2$ , and by  $p_2$  and  $p'_1$ .

▶ **Lemma 11.** The recursive algorithm considers at most  $\sqrt{\tau/\varepsilon}$  functions to maximize.

**Proof.** Index the points found by the algorithm  $\{p_1, p_2, \dots, p_{k+1}\}$  in the order they appear on the convex hull. Each consecutive pair  $p_i$  and  $p_{i+1}$  defines a triangle with height at most  $\varepsilon/\tau$ . Let  $\ell_i = \|p_i - p_{i+1}\|$  and  $\gamma_i = \theta_{i+1} - \theta_i$  where the  $p_i$  and  $p_{i+1}$  where chosen by maximizing functions  $f_{\theta_i}$  and  $f_{\theta_{i+1}}$ , respectively. It follows that  $\sum_{i=1}^k \ell_i \leq 2$  and  $\sum_{i=1}^k \gamma_i = \pi/2$ . We also have for each triangle that  $\frac{\varepsilon}{\tau} \leq \frac{\ell_i}{2} \tan(\frac{\gamma_i}{2}) \leq \frac{\ell_i}{2} \cdot \frac{2\gamma_i}{\pi}$ . Thus for each term we have  $\ell_i \geq \frac{\varepsilon\pi}{\tau} \frac{1}{\gamma_i}$ , and summing over k terms  $\sum_{i=1}^k \frac{\varepsilon\pi}{\tau} \frac{1}{\gamma_i} \leq \sum_{i=1}^k \ell_i \leq 2$ . Now in the inequality  $\frac{2\tau}{\varepsilon\pi} \geq \sum_{i=1}^k \frac{1}{\gamma_i}$  such that  $\sum_{i=1}^k \gamma_i = \pi/2$ , then k is the largest when all of the  $\gamma_i$  have the same value  $\gamma_i = \frac{\pi}{2k}$ . In this case, then  $\frac{2\tau}{\varepsilon\pi} \geq \sum_{i=1}^k \frac{1}{\gamma_i} = \sum_{i=1}^k \frac{2k}{\pi} = k^2 \frac{2}{\pi}$ . Solving for k reveals  $k \leq \sqrt{\varepsilon/\tau}$ .

Now we analyze the full algorithm for maximizing a statistical discrepancy function over  $(X, \mathcal{R}_d)$  with  $\tau$  and d as constants. We first invoke Lemma 5 to construct the grid in  $O(m + \frac{1}{\varepsilon^2} \log \frac{1}{\varepsilon} \log \frac{1}{\delta} + \frac{1}{\varepsilon^d})$  time. We then use Theorem 9 in  $F = O(\frac{1}{\varepsilon^{2d-2}} \log \frac{1}{\varepsilon})$  time to find the approximate maximum range for any linear function  $\Phi'$ .

Then we run the above recursive triangle algorithm repeatedly on the constructed grid, and each function maximization takes F time. By Lemma 11 we need to make  $O(\sqrt{1/\varepsilon})$  calls. And by Lemma 10 one of the function calls must find an approximately correct answer.

▶ Theorem 12. Consider a range space  $(X, \mathcal{R}_d)$  with |X| = m and d constant. For a statistical discrepancy function  $\Phi$  with  $\tau$  constant and with maximum range  $A^* = \arg\max_{A \in \mathcal{R}_d} \Phi(A)$ , then with probability at least  $1 - \delta$ , in time  $O(m + \frac{1}{\varepsilon^{2d-1.5}} \log \frac{1}{\varepsilon} + \frac{1}{\varepsilon^2} \log \frac{1}{\delta})$ , we can find a range  $\hat{A}_{\varepsilon}$  so that  $|\Phi(A^*) - \Phi(\hat{A}_{\varepsilon})| \leq \varepsilon$ .

### 7 Experiments on Rectangles

We implemented 5 rectangle scanning algorithms. For baselines, we consider

- 1. Scanning all rectangles without sampling (based on common software for disks [16]) (SatScan (no sampling)),
- 2. Scanning all rectangles on one random sample [1] (SatScan), and
- 3. Scanning all rectangles on two random samples N and S [21] (netScan).

Then we compare our algorithms which first round to a grid then

- 4. Efficiently enumerate the grid rectangles (gridScan, Theorem 6), or
- 5. Evaluate the maximum grid rectangle in  $O(r^3)$  time [5] for a linear  $\phi$  (gridScan\_linear, Section 5.2) and using the linearization for non-linear  $\phi$  (Section 6).

This is the core operation within spatial scan statistics; it is typically run 1000 times to detect a region and determine significance [15], therefore scalability of this operation is paramount. Solutions with approximate  $\phi$  within  $\varepsilon$ -error retain high statistical power [21], so it will be useful to directly compare the runtime performance of these algorithms which allow approximation.

First, fixing a tolerable error at 1% of  $\phi(A^*)$ , we run each algorithm on m=1000 points, for a planted range with 5% of the data, and use  $\phi$  as the Kuldorff scan statistic [15]. The results are in Table 2. All sampling methods drastically improve over the brute force approach, and using two-level sampling significantly improves over one random sample. Our method (gridScan\_linear) improves over the previous best (netScan) by a factor of about 3.5.

	SatScan (no sampling)	SatScan	netScan	gridScan	gridScan_linear
Time (sec)	5287	7.44	.0279	.0194	.0082

**Table 2** Runtimes on 1000 points with 1% error, over 20 trials; roughly n = 19 and s = 350.

We also compare the time-accuracy trade-off for sampling-based algorithms on m=1 million points. SatScan without sampling is not tractable at this scale, so is not compared. We again plant a random rectangle A overlapping 1% of the data. Within A, points are made red (measured value 1) at rate 0.08, and outside at rate 0.01. The runtime includes the time to construct the grid, but not time to generate the initial sample – common to all algorithms. We calculate  $\Phi(A^*) - \Phi(\hat{A})$  for the planted  $A^*$  and found  $\hat{A}$  regions, using a linear  $\phi(m,b) = \frac{1}{\sqrt{2}}(m-b)$  function and the non-linear Kuldorff [15]  $\phi$  function. Figure 1 shows a kernel regression trend line (with 1 std-dev error bars) for 300 trials with various n,s values, always maintaining  $n \approx \sqrt{s}$  as suggested the samping theorems. Again gridScan\_linear is much faster than gridScan, which is slightly faster than netScan, which is significantly faster than SatScan. The improvement is more pronounced in the non-linear setting where  $\phi$  is steeper; this is perhaps surprisingly even true for gridScan\_linear which has an extra  $\sqrt{1/\varepsilon}$ -factor in runtime in that case due to the multiple linear functions considered.

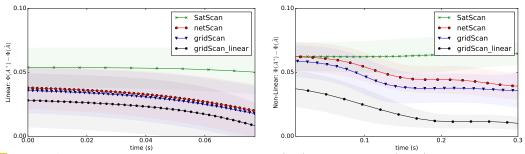


Figure 1 Trend of time versus error for on linear (left) and non-linear (right) functions.

Ultimately, these plots show that discrete geometric approaches providing asymptotically efficient algorithms also give significant empirical improvements, even compared to the ubiquitous and simple random sampling approaches.

#### References

- Deepak Agarwal, Andrew McGregor, Jeff M. Phillips, Suresh Venkatasubramanian, and Zhengyuan Zhu. Spatial scan statistics: Approximations and performance study. In KDD, 2006
- 2 Deepak Agarwal, Jeff M. Phillips, and Suresh Venkatasubramanian. The hunting of the bump: On maximizing statistical discrepancy. In *SODA*, January 2006.
- 3 Arturs Backurs, Nishanth Dikkala, and Christos Tzamos. Tight hardness results for maximum weight rectangles. In ICALP, 2016.
- 4 Jérémy Barbay, Timothy M. Chan, Gonzalo Navarro, and Pablo Pérez-Lantero. Maximum-weight planar boxes in time (and better). *Information Processing Letters*, 114(8):437 445, 2014.
- 5 Jon Bentley. Programming pearls perspective on performance. Communications of ACM, 27:1087–1092, 1984.
- **6** Bernard Chazelle. The Discrepancy Method. Cambridge, 2000.
- 7 David Dobkin and David Eppstein. Computing the discrepancy. In *Proceedings 9th Annual Symposium on Computational Geometry*, 1993.
- 8 David P. Dobkin, David Eppstein, and Don P. Mitchell. Computing the discrepancy with applications to supersampling patterns. *ACM Trans. Graph.*, 15(4):354–376, October 1996.
- 9 David P. Dobkin, Dimitrios Gunopulos, and Wolfgang Maass. Computing the maximum bichromatic discrepancy with applications to computer graphics and machine learning. Journal of Computational Systems Science, 52(3):453–470, 1996.
- 10 Herbert Edelsbrunner and Leonidas J. Guibas. Topologically sweeping an arrangement. Journal of Computer and System Sciences, 38(1):165 – 194, 1989.
- E. Eftelioglu, S. Shekhar, D. Oliver, X. Zhou, M. R. Evans, Y. Xie, J. M. Kang, R. Laubscher, and C. Farah. Ring-shaped hotspot detection: A summary of results. In 2014 IEEE International Conference on Data Mining, pages 815–820, Dec 2014.
- 12 Takeshi Fukuda, Yasukiko Morimoto, Shinichi Morishita, and Takeshi Tokuyama. Data mining using two-dimensional optimized association rules: Scheme, algorithms, and visualization. SIGMOD Rec., 25(2):13–23, June 1996.
- David Haussler. Sphere packing numbers for subsets of the boolean n-cube with bounded Vapnik-Chervonenkis dimension. Journal of Combinatorial Theory, Series A, 69:217–232, 1995.
- 14 Lan Huang, Martin Kulldorff, and David Gregorio. A spatial scan statistic for survival data. *BioMetrics*, 63:109–118, 2007.
- Martin Kulldorff. A spatial scan statistic. Communications in Statistics: Theory and Methods, 26:1481–1496, 1997.
- 16 Martin Kulldorff. SatScan User Guide. http://www.satscan.org/, 7.0 edition, 2006.
- 17 Martin Kulldorff, Lan Huang, Linda Pickle, and Luiz Duczmal. An elliptic spatial scan statistic. *Statistics in medicine*, 25 22:3929–43, 2006.
- 18 Yi Li, Philip M. Long, and Aravind Srinivasan. Improved bounds on the samples complexity of learning. *J. Comp. and Sys. Sci.*, 62:516–527, 2001.
- 19 Ming C Lin and Dinesh Manocha. Applied Computational Geometry. Towards Geometric Engineering: FCRC'96 Workshop, WACG'96, Philadelphia, PA, May 27-28, 1996, Selected Papers, volume 114. Springer Science & Business Media, 1996.
- Michael Matheny and Jeff M. Phillips. Practical low-dimensional halfspace range space sampling. In *European Symposium on Algorithms* (under review, track B), 2018.
- 21 Michael Matheny, Raghvendra Singh, Liang Zhang, Kaiqiang Wang, and Jeff M. Phillips. Scalable spatial scan statistics through sampling. In *Proceedings of the 24th ACM SIG-SPATIAL International Conference on Advances in Geographic Information Systems*, GIS '16, pages 20:1–20:10, New York, NY, USA, 2016. ACM.

- 22 Jiri Matousek. Geometric Discrepancy. Springer, 1999.
- 23 Jiri Matousek. Lectures in Discrete Geometry. (Graduate Texts in Mathematics). Springer, 2002.
- 24 Daniel B. Neill and Andrew W. Moore. Rapid detection of significant spatial clusters. In *KDD*, 2004.
- Norbert Sauer. On the density of families of sets. *Journal of Combinatorial Theory, Series* A, 13:145–147, 1972.
- 26 Tadao Takaoka. Cats'02, computing: the australasian theory symposium efficient algorithms for the maximum subarray problem by distance matrix multiplication. Electronic Notes in Theoretical Computer Science, 61:191 200, 2002.
- Toshiro Tango and Kunihiko Takahashi. A flexibly shaped spatial scan statistic for detecting clusters. *International Journal of Health Geographics*, 4(1):11, May 2005.
- Vladimir Vapnik and Alexey Chervonenkis. On the uniform convergence of relative frequencies of events to their probabilities. *Theo. of Prob and App*, 16:264–280, 1971.
- **29** Guenther Walther. Optimal and fast detection of spatial clusters with scan statistics. *Ann. Statist.*, 38(2):1010–1033, 04 2010.
- 30 Mingxi Wu, Xiuyao Song, Chris Jermaine, Sanjay Ranka, and John Gums. A LRT framework for fast spatial anomaly detection. In KDD, 2009.

# **A** Grid ε-Covers for Rectangles

We will create a grid G via a set of  $r=O(1/\varepsilon)$  cells along each axis. The grid is then the cross-product of these cells on each axis. The grid is defined so no row or column contains more than  $\varepsilon m/(2d)$  points. Given any rectangle A define  $A'\subset\mathbb{R}^d$  to be A rounded to these grid boundaries. Rounding A to A' incurs at most  $\varepsilon m/(2d)$  change in points on each side, so that in total for all 2d sides there is  $|(X\cap A)\triangle(X\cap A')|\leq 2d\cdot\frac{\varepsilon m}{2d}=\varepsilon m$  error.

We can sort X along each axis in  $O(m \log m)$  time, and take a set  $N_i$  of r-1 points along the ith axis of points evenly spaced in this sorted order. These define the grid boundaries on each axis. If we choose  $r-1=m\cdot 4d/\varepsilon$ , then no row contains more than  $\varepsilon m/(2d)$  points as desired.

We label the rectangular ranges of X restricted to this grid boundary as  $(X, \mathcal{R}_{d|G})$ , and as argued above it is an  $\varepsilon$ -cover of  $(X, \mathcal{R}_d)$ . We can then efficiently annotate each grid cell with approximately how many points it contains from X. For each point  $x \in X$  we assign it to the count of each grid cell in  $O(\log \frac{1}{\varepsilon})$  time, for constant d. Since any rectangle in  $(X, \mathcal{R}_{d|G})$  is also a rectangle in  $(X, \mathcal{R}_d)$  then the count on any rectangle in  $(X, \mathcal{R}_{d|G})$  can be estimated within  $\varepsilon m$  by examining G.

▶ **Lemma 13** (Restatement of Lemma 5). For range space  $(X, \mathcal{R}_d)$  where |X| = m, the construction of grid G takes  $O(m \log m + \frac{1}{\varepsilon^d})$  time, has  $O(1/\varepsilon)$  cells on each side, and induces an  $\varepsilon$ -cover  $(X, \mathcal{R}_{d|G})$  of  $(X, \mathcal{R}_d)$  for constant d > 1.

Simple enumeration algorithm. Given the point set m we take an  $(\varepsilon/4d)$ -sample S and then construct a grid G on it in  $O(m+\frac{1}{\varepsilon^2}\log\frac{1}{\varepsilon}+\frac{1}{\varepsilon^d})$  time. S is also an  $(\varepsilon/4d)$ -sample for intervals along each axis, so running our grid construction on S induces an  $\varepsilon$ -cover of  $(X, \mathcal{R}_d)$ . Once we have the approximate count in each grid cell of G, we can build subset sum information. That is, in each of  $O(1/\varepsilon^d)$  grid cells, we compute the sum of counts for all grid cells with smaller or equal indexes in each dimension. Straightforward dynamic programming solves this in  $O(1/\varepsilon^d)$  time. Then for any rectangle on  $(S, \mathcal{R}_{d|G})$  can have its count calculated in O(1) time using inclusion-exclusion formulas from a constant number of subset sum values; for instance when d=2, 4 values are required.

We evaluate all rectangles by enumerating all pairs of grid cells (defining upper and lower corners in each dimension), and calculating the count for S (technically a separate red count from  $S_R$  and blue count from  $S_B$ ) in O(1) time.

▶ Theorem 14 (Restatement of Theorem 6). Consider a range space  $(X, \mathcal{R}_d)$  with |X| = m and an Lipschitz-continuous function  $\Phi$  with maximum range  $A^* = \arg\max_{A \in \mathcal{R}_d} \Phi(A)$ . With probability at least  $1 - 1/e^{1/\varepsilon}$ , in time  $O(m + \frac{1}{\varepsilon^{2d}})$  we can find a range  $\hat{A}_{\varepsilon}$  so that  $|\Phi(A^*) - \Phi(\hat{A}_{\varepsilon})| \leq \varepsilon$ .