Review of high-contrast imaging systems for current and future ground- and space-based telescopes

I. Coronagraph design methods and optical performance metrics

G. Ruane^{a,†}, A. Riggs^b, J. Mazoyer^c, E. H. Por^d, M. N'Diaye^e, E. Huby^f, P. Baudoz^f, R. Galicher^f, E. Douglas^g, J. Knight^h, B. Carlomagnoⁱ, K. Fogarty^j, L. Pueyo^j, N. Zimmerman^k, O. Absilⁱ, M. Beaulieu^e, E. Cady^b, A. Carlottil^l, D. Doelman^d, O. Guyon^{h,m,n}, S. Haffert^d, J. Jewell^b, N. Jovanovic^a, C. Keller^d, M. A. Kenworthy^d, J. Kühn^o, K. Miller^h, D. Sirbu^p, F. Snik^d, J. Kent Wallace^b, M. Wilby^d, and M. Ygouf^q

^aDepartment of Astronomy, California Institute of Technology, 1200 E. California Blvd., Pasadena, CA 91125, USA

^bJet Propulsion Laboratory, California Institute of Technology, 4800 Oak Grove Dr., Pasadena, CA 91109, USA

^cJohns Hopkins University, Zanvyl Krieger School of Arts and Sciences, Department of Physics and Astronomy,

Bloomberg Center for Physics and Astronomy, 3400 North Charles Street, Baltimore, MD 21218, USA

^dLeiden Observatory, Leiden University, P.O. Box 9513, 2300 RA Leiden, The Netherlands

^eUniversité Côte d'Azur, Observatoire de la Côte d'Azur, CNRS, Laboratoire Lagrange, Bd de l'Observatoire, CS 34229,

06304 Nice cedex 4, France

JLESIA, Observatoire de Paris, PSL Research University, CNRS, Sorbonne Universits, Univ. Paris Diderot, UPMC
 Univ. Paris 06, Sorbonne Paris Cité, 5 place Jules Janssen, 92190 Meudon, France
 Department of Aeronautics and Astronautics, Massachusetts Institute of Technology, Cambridge, MA 02139, USA

 $h_{
m University}$ of Arizona, Tucson, AZ 85721, USA

iSpace sciences, Technologies, and Astrophysics Research (STAR) Institute, University of Liège, Liège, Belgium
 jSpace Telescope Science Institute, 3700 San Martin Dr, Baltimore, MD 21218, USA
 kNASA Goddard Space Flight Center, 8800 Greenbelt Rd., Greenbelt, MD, 20771 USA
 lInstitut de Plantologie et d'Astrophysique de Grenoble (IPAG), Grenoble, France
 mAstrobiology Center, National Institutes of Natural Sciences, 2-21-1 Osawa, Mitaka, Tokyo, Japan
 National Astronomical Observatory of Japan, Subaru Telescope, National Institutes of Natural Sciences, Hilo, HI
 96720, USA

 o Institute for Particle Physics and Astrophysics, ETH Zurich, 8093 Switzerland p NASA Ames Research Center, Moffett Field, Mountain View, CA, 94035, USA q IPAC, California Institute of Technology, 1200 E. California Blvd., Pasadena, CA 91125, USA

ABSTRACT

The Optimal Optical Coronagraph (OOC) Workshop at the Lorentz Center in September 2017 in Leiden, the Netherlands gathered a diverse group of 25 researchers working on exoplanet instrumentation to stimulate the emergence and sharing of new ideas. In this first installment of a series of three papers summarizing the outcomes of the OOC workshop, we present an overview of design methods and optical performance metrics developed for coronagraph instruments. The design and optimization of coronagraphs for future telescopes has progressed rapidly over the past several years in the context of space mission studies for Exo-C, WFIRST, HabEx, and LUVOIR as well as ground-based telescopes. Design tools have been developed at several institutions to optimize a variety of coronagraph mask types. We aim to give a broad overview of the approaches used, examples of their utility, and provide the optimization tools to the community. Though it is clear that the basic function of coronagraphs is to suppress starlight while maintaining light from off-axis sources, our community lacks a general set of standard performance metrics that apply to both detecting and characterizing exoplanets. The attendees of the OOC workshop agreed that it would benefit our community to clearly define quantities for comparing the performance of coronagraph designs and systems. Therefore, we also present a set of metrics that may be applied to theoretical designs, testbeds, and deployed instruments. We show how these quantities may be used to easily relate the basic properties of the optical instrument to the detection significance of the given point source in the presence of realistic noise.

Keywords: High contrast imaging, instrumentation, exoplanets, direct detection, coronagraphs

[†]Send correspondence to gruane@caltech.edu

1. INTRODUCTION

The field of coronagraph instrument design has advanced considerably since Bernard Lyot initially inserted a brass disk in the focal plane of his instrument to take the first images of the solar corona without an eclipse circa 1930.¹ In recent decades, coronagraphy has expanded well beyond its original purpose. The idea to use Lyot's coronagraph to observe the circumstellar environment of nearby stars came in the 1970's, ² leading to the detection of the first debris disks in the 1980's and 1990's. ^{3–6} With major improvements to observatories, the advent of adaptive optics (AO) in astronomy, ^{7–10} and the discovery of exoplanets, ^{11–13} coronagraphs are now routinely used at the World's largest telescope facilities to peer within a fraction of arcsecond of stars to search for and characterize faint companions, including brown dwarfs^{10,14} and giant exoplanets, ^{15–17} and map the dust distributions of circumstellar disks. It is also becoming increasingly feasible to discover and characterize potentially habitable planets and detect potential biomarkers via direct imaging and spectroscopy with current and future ground- and space-based telescopes. ^{18,19}

The Optimal Optical Coronagraph (OOC) Workshop at the Lorentz Center in September 2017 in Leiden, the Netherlands gathered 25 researchers to facilitate progress and international collaboration in the field of instrumentation for exoplanet imaging. In this first installment of a series of three papers summarizing the outcomes of the OOC workshop, we review optical performance metrics and optimization methods developed for coronagraph instruments.

2. PERFORMANCE METRICS

In this section, we define the key performance metrics considered during the design of a coronagraph instrument for ground- and space-based telescopes.

The best feasible combination of performance parameters is the one that ultimately maximizes the estimated scientific yield of an instrument or mission. Depending on the observing goals or circumstances (e.g., wavelength coverage and desired field of view), more than one coronagraph may be used in a single instrument to maximize multiple yield metrics, including the number of planets discovered and characterized. Optimizing the coronagraph masks to do so requires a thorough understanding of the dominant noise sources present in the system.

In the case of ground-based telescopes, coronagraphs are generally situated downstream of a closed-loop AO system that corrects for atmospheric turbulence. Coronagraph design for ground-based telescopes relies on an analysis of the expected wavefront errors (as in e.g. Fusco et al. 2006²⁰). Coronagraph designs therefore evolve with the rapid development of deformable mirror (DM) and wavefront sensing technology, which are pushing the performance of adaptive optics toward the conventionally accepted limits of AO systems²¹ and potentially even beyond that using predictive control.²²

Although space telescopes have the advantage of being above the Earth's atmosphere, wavefront sensing and control is still a critical aspect of space-based exoplanet imaging with coronagraphs. The goal of imaging Earth-like planets in the habitable zone around solar type stars drives wavefront correction and stability to picometers of error at mid-spatial frequencies (approximately 2-30 cycles per pupil diameter) to maintain small enough levels of leaked starlight. Other dominant noise sources include detector read noise and dark current.

2.1 Engineering metrics

Many papers have defined metrics that describe the optical performance of coronagraphs. $^{23-26}$ Here, we outline a number of useful metrics and relate them to the smallest detectable planet-to-star flux ratio.

We define two types of point spread functions (PSFs). The first, $PSF_0(\mathbf{x}, \lambda)$, is the PSF of the imaging system assuming a perfect wavefront, flat deformable mirrors, and all of the coronagraph masks removed including apodizers, focal plane masks, and Lyot stops. \mathbf{x} is the position vector in the image plane and λ is the wavelength. In this case, the PSF is theoretically shift invariant. The second type, $PSF_{coro}(\mathbf{x}, \mathbf{x_0}, \lambda)$, is the PSF with the coronagraph masks in place and DMs set to minimize starlight in the desired "dark hole" region of the image plane. PSF_{coro} is different from PSF_0 in that it is varies as a function of source position $\mathbf{x_0}$. The PSFs are normalized such that

$$\int PSF_0(\mathbf{x})d\mathbf{x} = 1 \tag{1}$$

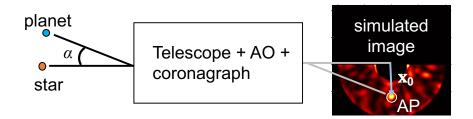


Figure 1. Qualitative schematic of a system to directly image exoplanets. The star and planet are separated by angle α . The star is aligned to the optical axis and suppressed by the coronagraph. The planet image appears at a distance $\mathbf{x_0}$ from the optical axis. The signal from the planet is integrated within the aperture for photometric estimation (AP). The diffracted starlight that appears within AP is a dominant source of noise.

and the total energy in PSF_{coro} is the fraction of light that passes through the coronagraph masks.

The signal detected in photo-electrons from the planet and star at position $\mathbf{x_0}$ is

$$S_p(\mathbf{x_0}) = \int_{\Delta\lambda} \eta_p(\mathbf{x_0}, \lambda) \Phi_p(\lambda) A \Delta t \, q(\lambda) T(\lambda) d\lambda, \tag{2}$$

$$S_s(\mathbf{x_0}) = \int_{\Delta\lambda} \eta_s(\mathbf{x_0}, \lambda) \Phi_s(\lambda) A \Delta t \, q(\lambda) T(\lambda) d\lambda, \tag{3}$$

respectively, where η_p and η_s are the fraction of collected planet and star light that is detected. Specifically, η_p and η_s may be computed by

$$\eta_p(\mathbf{x_0}, \lambda) = \int_{\text{AP}(\mathbf{x_0})} \text{PSF}_{\text{coro}}(\mathbf{x}, \mathbf{x_0}, \lambda) d\mathbf{x}$$
(4)

$$\eta_s(\mathbf{x_0}, \lambda) = \int_{\text{AP}(\mathbf{x_0})} \text{PSF}_{\text{coro}}(\mathbf{x}, 0, \lambda) d\mathbf{x},$$
(5)

where each is integrated over a finite circular aperture for photometric estimation in the image plane, $AP(\mathbf{x_0})$, centered on $\mathbf{x_0}$. Alternatively, η_p and η_s may also be defined in terms of the result of a matched-filter or the fraction of light coupled into single mode fibers, for example. $\Phi_p(\lambda)$ and $\Phi_s(\lambda)$ are the flux owing to the planet and star (photons per unit area per unit time per unit wavelength at the primary mirror), Δt is the integration time, $\Delta \lambda$ is the spectral bandwidth, A is the collecting area of the telescope, $q(\lambda)$ is the detective quantum efficiency, and $T(\lambda)$ is the transmission of the instrument describing losses that affect the star and planet equally. The variables are summarized in Table 1.

The most widely used coronagraph performance metric is raw contrast defined by

$$C(\mathbf{x_0}, \lambda) = \frac{\eta_s(\mathbf{x_0}, \lambda)}{\eta_p(\mathbf{x_0}, \lambda)}.$$
 (6)

The raw contrast may also be integrated in over spatial and spectral dimensions.

The throughput is defined in a number of ways. The absolute coronagraph throughput is $\eta_p(\mathbf{x_0}, \lambda)$. The relative throughput is normalized to the throughput of the system without the coronagraph masks: $\eta_p(\mathbf{x_0}, \lambda)/\eta_{\text{tel}}(\lambda)$, where

$$\eta_{\text{tel}}(\lambda) = \int_{\text{AP}(0)} \text{PSF}_0(\mathbf{x}, \lambda) d\mathbf{x}.$$
(7)

The total energy throughput is the integral of $\eta_p(\mathbf{x_0}, \lambda)$ with respect to $\mathbf{x_0}$ over the image plane and with respect to λ over the spectral bandwidth $\Delta\lambda$. The spectral bandwidth is most often reported as a fraction $(\Delta\lambda/\lambda)$ or percentage $(\Delta\lambda/\lambda \times 100)$ for broadband imaging, whereas the spectral resolution of spectrographs is typically given by $R = \lambda/\Delta\lambda$.

Parameter	Definition					
PSF_0	Point spread function with all coronagraph masks removed. Shift invariant.					
PSF_{coro}	Point spread function with the coronagraph masks in place. Shift variant.					
S_p	Detected signal from the planet (photo-electrons).					
S_s	Detected signal from the star at the position of the planet (photo-electrons).					
η_p	Fraction of available planet light detected. The "absolute coronagraph throughput."					
η_s	Fraction of available star light detected.					
$\eta_{ m tel}$	Fraction of light detection from a point source with coronagraph masks removed.					
Φ_p	Planet flux (photons/m ² / μ m/sec at the primary mirror).					
Φ_s	Stellar flux (photons/m ² / μ m/sec at the primary mirror).					
A	Area of the telescope aperture (m).					
Δt	Integration time (sec).					
\overline{q}	Quantum efficiency.					
T	Telescope transmission. Accounts for losses that affect the planet and star equally.					
λ	Wavelength (μm) .					
$\Delta \lambda$	Spectral bandwidth (μm) .					
R	Spectral resolution.					
AP	Aperture for photometric estimation.					
C	$C = \eta_s/\eta_p$. Raw contrast.					
ϵ	$\epsilon = \Phi_p/\Phi_s$. Planet-to-star flux ratio.					
SNR	Signal-to-noise ratio.					
N_{\star}	Total signal from star (photo-electrons).					
I	Spectral irradiance in image plane. $(W/m^2/\mu m)$					
E_0	Field due to on-axis star in image without aberrations.					
$E_{\rm speck}$	Stellar field due to mid-spatial frequency pupil aberrations (i.e. speckles).					
$\sigma_{ m speck}$	Speckle noise.					
S_{speck}	Effective speckle signal (photo-electrons).					
S_0	Effective signal from star without aberrations (photo-electrons).					
C_{speck}	Raw contrast due to speckles alone.					
C_0	Raw contrast without aberrations.					
ξ	Spatial frequency vector.					
F#	Focal ratio.					
ω	Wavefront error at critical spatial frequency (waves rms).					
$\epsilon_{\mathrm{speck},1}$	Flux ratio limit set by speckles.					
$\epsilon_{\mathrm{speck,2}}$	Flux ratio limit set by the speckle interference cross term.					
$\epsilon_{ m phot}$	Flux ratio limit set by photon noise.					

Table 1. List of variables used to derived coronagraph metrics.

The inner working angle and outer working angle of a coronagraph give the range of angular separations over which the system is designed to provide high sensitivity to planets. The inner working angle is either defined as the minimum angular separation at which the total energy throughput reaches 50% of its maximum value or the raw contrast reaches a threshold value. Similarly, the outer working angle is either defined as the maximum angular separation where throughput is greater than 50% of its maximum or the raw contrast increases above a threshold.

It is important to include expected imperfections in the coronagraph performance analysis. All ground- and space-based telescopes have significant, dynamic wavefront errors. Those that change on time scales much faster than the single exposures are known as jitter. Tip-tilt jitter is typically simulated by propagating an ensemble of incoherent point sources in a small region about the optical axis through the instrument, summing the point spread functions, and determining the effective η_p and η_s . The ensemble of incoherent point sources should represent the convolution of the tip-tilt jitter and stellar brightness distributions to also account for the finite size of the star.

Another key coronagraph design consideration is the sensitivity to low order aberrations. A coronagraph designed to only suppress a plane wave may set unmanageable wavefront error requirements on the telescope

and/or AO system to achieve the goal raw contrast. On the other hand, a coronagraph that is more robust to low order aberrations generally has a larger inner working angle, but passively rejects starlight in the presence of certain wavefront errors (depending on the design). A more robust coronagraph relaxes stability requirements on the telescope and AO instrument needed to maintain the desired raw contrast in the presence of AO residuals as well as mechanical and thermal motions in the telescope and instrument. What is more, such coronagraph designs are also less sensitive to differential polarization aberrations, which are generally well described by a linear combination of the few lowest order Zernike polynomials.

The coronagraph masks must be designed to be robust to optical alignment errors and beam magnification. For instance, the pupil magnification uncertainty at the exit pupil of the James Webb Space Telescope (JWST) is ± 1 -2%. For the WFIRST CGI, the magnification and translation uncertainties are 0.5% and 0.2-0.5% of pupil diameter, respectively. Pupil masks in apodized coronagraphs must therefore oversize input pupil obstructions such as the secondary mirror, its support struts, and/or gaps between mirror segments at the cost of throughput performance.

2.2 Planet-to-star flux ratio limits

In the presence of stellar photon noise, the signal-to-noise ratio for detection is SNR = $S_p/\sqrt{S_s}$. For the sake of simplicity in this discussion, we assume η_s , η_p , and the planet-to-star flux ratio, $\epsilon = \Phi_p/\Phi_s$, are approximately constant as a function of wavelength. The expression for the planet and star signals simplify to

$$S_p = \eta_p \epsilon N_{\star},\tag{8}$$

$$S_s = \eta_s N_{\star},\tag{9}$$

where

$$N_{\star} = \int_{\Delta\lambda} \Phi_s(\lambda) A \Delta t \, q(\lambda) T(\lambda) d\lambda \tag{10}$$

is the maximum possible stellar signal in units of photo-electrons. From this point, we assume the $\mathbf{x_0}$ argument is implicit. The stellar photon noise limited SNR becomes

$$SNR = \frac{\eta_p}{\sqrt{\eta_s}} \epsilon \sqrt{N_{\star}} = \epsilon \sqrt{\frac{\eta_p N_{\star}}{C}}.$$
 (11)

The detection limits of a observation are most often communicated in terms of the minimum detectable planet-to-star flux ratio ϵ_{lim} . To achieve an SNR of unity,

$$\epsilon_{\lim} = \sqrt{\frac{C}{\eta_p N_{\star}}}.$$
 (12)

An exoplanet with $\epsilon = 10^{-10}$ may be detected if the C is small enough to ensure that the flux ratio limit set by photon noise $\epsilon_{\rm lim}$ is less than 10^{-10} . A system with $\eta_p = 10\%$ and $N_\star \approx 10^{12}$, which is typical for a one hour integration on a solar type star at 10 pc, requires $C \approx 10^{-10}$.

The dominant noise source in high-contrast images is often spatial speckle noise. Speckles appear as blobs in the image whose spectral irradiance at a single wavelength is described by

$$I(\mathbf{x}, \lambda) = |E_0(\mathbf{x}, \lambda)|^2 + |E_{\text{speck}}(\mathbf{x}, \lambda)|^2 + 2\text{Re}\{E_0(\mathbf{x}, \lambda)^* E_{\text{speck}}(\mathbf{x}, \lambda)\},$$
(13)

where $|E_0(\mathbf{x}, \lambda)|^2 \approx \mathrm{PSF}_{\mathrm{coro}}(\mathbf{x}, 0, \lambda)$ with unaberrated wavefront and $E_{\mathrm{speck}}(\mathbf{x}, \lambda)$ represents the field due to a small additive wavefront error normalized by the coronagraph throughput.^{27–32} The additive wavefront errors that cause speckles interfere with the underlying residual starlight.

Aberrations that change slowly may be calibrated using differential imaging techniques, such as Angular Differential Imaging (ADI).^{18,33} Those that change on small timescales (e.g. atmospheric residuals) average out into a speckle halo, which may also be subtracted from the image. In these cases, we are only left with the photon noise from the subtracted speckles. However, aberrations that vary on intermediate timescales (i.e. quasi-static)

are the most problematic since they are responsible for residual spatial speckle noise after differential imaging. The remaining spatial speckle noise introduces a systematic noise floor for detecting companions through direct imaging.

The SNR when limited by spatial speckle noise is SNR = $S_p/\sigma_{\rm speck}$, where^{31,32}

$$\sigma_{\text{speck}}^2 \approx S_{\text{speck}}^2 + 2S_{\text{speck}}S_0,$$
 (14)

where S_{speck} and S_0 are the signals that would be detected from the aberrated and unaberrated wavefronts alone. Expanding the signal terms:

$$S_{\rm speck} \approx C_{\rm speck} \eta_p N_{\star},$$
 (15)

$$S_0 \approx C_0 \eta_p N_{\star},\tag{16}$$

where we have made the approximation that η_p is constant over the spectral bandwidth. The raw contrast of a speckle at a position \mathbf{x}' is directly tied to the amplitude of an aberration at spatial frequency $\boldsymbol{\xi} = \mathbf{x}'/\lambda F \#$ cycles per pupil diameter, where F# is the focal ratio. For a wavefront error ω at the spatial frequency $\boldsymbol{\xi}$, the raw contrast at \mathbf{x} is $C_{\text{speck}} = 2(\pi\omega)^2$, where ω is in units of waves rms.^{34,35} C_0 is the minimum possible raw contrast (unaberrated case). The SNR may be written

$$SNR = \frac{\epsilon \eta_p N_{\star}}{\sqrt{C_{\text{speck}}^2 \eta_p^2 N_{\star}^2 + 2C_{\text{speck}} C_0 \eta_p^2 N_{\star}^2}} = \frac{\epsilon}{\sqrt{C_{\text{speck}}^2 + 2C_{\text{speck}} C_0}}.$$
 (17)

The planet-to-star flux ratio at which SNR is unity is given by

$$\epsilon_{\text{lim}} = \sqrt{C_{\text{speck}}^2 + 2C_{\text{speck}}C_0}.$$
 (18)

More generally, we write the flux ratio limits as three terms added in quadrature:

$$\epsilon_{\text{lim}} = \sqrt{\epsilon_{\text{speck},1}^2 + \epsilon_{\text{speck},2}^2 + \epsilon_{\text{phot}}^2},$$
(19)

where $\epsilon_{\rm speck,1} = C_{\rm speck}$, $\epsilon_{\rm speck,2} = \sqrt{2C_{\rm speck}C_0}$, and $\epsilon_{\rm phot} = \sqrt{C/\eta_p N_{\star}}$ represent the individual flux ratio limit terms.

Coronagraph instruments are often designed to minimize the limiting flux ratio. The first term, $\epsilon_{\rm speck,1}$, is set by wavefront stability and the effectiveness of the differential imaging strategy. It is minimized by creating a dark hole in the stellar PSF with the adaptive optics system and maintaining it throughout the observation. The second term, $\epsilon_{\rm speck,2}$, describes the interaction between wavefront errors and starlight diffracted through the coronagraph in the unaberrated case. Lastly, $\epsilon_{\rm phot}$ is the stellar photon noise term.

Another way to define coronagraph design metrics is to predict and minimize the expected integration time for detection. For example, in the stellar photon noise limited regime, the integration time for SNR=1 is

$$\Delta t = \frac{C}{\eta_p} \frac{1}{\epsilon^2 \dot{N}_{\star}} = \frac{\eta_s}{\eta_p^2} \frac{1}{\epsilon^2 \dot{N}_{\star}},\tag{20}$$

where $\dot{N}_{\star} = N_{\star}/\Delta t$ is the count rate. Thus, an optimal coronagraph minimizes η_s/η_p^2 . Generalizing the SNR expressions above to include other noise sources,

$$SNR = \frac{S_p}{\sqrt{S_s + \sigma_{det}^2 + \sigma_{bkgd}^2}},$$
(21)

where σ_{det} is the detector noise and σ_{bkgd} is the background noise (e.g. thermal background). Since the additional noise terms do not depend on the coronagraph throughput, we can characterize the relative importance of each additional noise term as constants a_n , where $\sigma_n^2 = a_n N_{\star}$, and write the integration time as follows:

$$\Delta t = \frac{1}{\eta_p^2 \epsilon^2 \dot{N}_{\star}} \left[\eta_s + \sum_n a_n \right]. \tag{22}$$

Thus, the coronagraph is only designed to suppress starlight enough such that the stellar photon noise no longer dominates the error budget.

Finally, when limited by mid-spatial frequency aberrations that generate speckles, an optimal coronagraph minimizes their photon noise contribution by maximizing the coronagraph throughput. We write $\sigma_{\text{speck}} = bN_{\star}$, where b is a constant representing the strength of the spatial speckle noise. The expression for the integration time becomes

$$\Delta t = \frac{1}{\epsilon^2 \dot{N}_{\star}} \left[\frac{\eta_s + \sum_n a_n}{\eta_p^2 - b^2 / \epsilon^2} \right]. \tag{23}$$

If $b > \eta_p \epsilon$, spatial speckle noise prevents detection (i.e. integration time is negative). Therefore, an optimal coronagraph minimizes $|\Delta t|$, but maintains $\eta_p > b/\epsilon$ to ensure planets may be detected. What is more, the removal of speckles through differential imaging is most efficient when the coronagraph throughput any maximized because the SNR of the speckle measurement is also maximized in each frame.

2.3 Planet characterization metrics

Requirements for planet characterization differ from that of planet detection in a number of ways. First, the planet photon noise must be included in the SNR calculation when measuring planet photometry. More importantly, residual spatial speckle noise outside of AP can be ignored. A coronagraph optimized to minimize the photon noise terms is optimal for planet characterization.

In addition to modifying the noise terms included in the SNR expression above, the optical performance is also improved when characterizing a known directly imaged planet. By focusing the wavefront control degrees of freedom on creating a localized dark hole at the planet position, starlight can be further suppressed. Futhermore, template matching methods can provide gains by defining observables that use high spectral resolution information to better differentiate between planet and starlight and constrain the abundance of molecules in the planet's atmosphere. $^{36-41}$

2.4 Predicting scientific yield

Often improving one coronagraph performance metric implies a trade-off with another. To find the optimal balance between the performance metrics listed above, scientific yield calculations can serve as a comprehensive coronagraph performance metric as opposed to optimizing the instrument for a given star or planet type. For example, the requirements of HabEx and LUVOIR are articulated in terms of the number of HZs searched and the number of planets with well determined spectra and/or orbits. Other than the spectral range and resolution, the coronagraph requirements are set by optical designers. The trade studies in that case are carried out using the Altruistic Yield Optimization (AYO) method developed by Stark et al. ^{42,43}

3. CORONAGRAPH DESIGN ELEMENTS

Many coronagraph design studies have been carried out in the context of ground-based imagers (e.g. Palomar/P1640, ⁴⁴ Gemini/GPI, ⁴⁵ and VLT/SPHERE⁴⁶) and coronagraph instruments for space telescope concepts (TPF-C, ⁴⁷ PICTURE, ^{48,49} Exo-C, ⁵⁰ WFIRST/CGI, ⁵¹ HabEx, ⁵² and LUVOIR⁵³). Most can be thought of as a subset of the optical layout shown in Fig. 2. Typical coronagraph layouts are listed in Table 2 with their components and the instruments in which they have been implemented or will be in the future. In this section, we describe the most common coronagraph components and their behaviors. The ultimate goal in coronagraph design is to jointly optimize the degrees of freedom provided by each component to maximize the scientific yield of the instrument.

3.1 Apodizers

Apodizers are masks placed in the pupil of an optical system to reduce the diffraction from a point source away from the core of the PSF.^{54–57} The simplest example of an apodization function is a Gaussian function whose Fourier transform in self-similar and has no diffraction rings. However, in real imaging systems, only apodization functions with compact support are possible to implement.

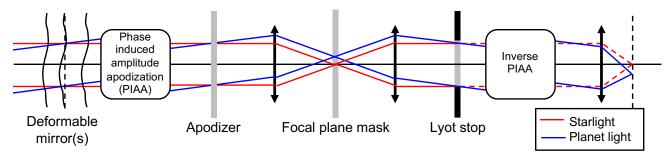


Figure 2. Schematic of a coronagraph with one or more deformable mirrors (DMs), optics for phase induced amplitude apodization (PIAA), an apodizer mask, focal plane mask, Lyot stop, and inverse PIAA optics. The system is optimized to suppress the light from the star (red rays) while maintaining the planet light (blue rays).

Coronagraph type	Pupil apodization		Focal plane mask		Lyot Stop	Instrument or R&D bench	
	Ampl.	Phase	$PIAA^{\dagger}$	Ampl.	Phase		
Lyot				×		×	Ubiquitous
Band-limited Lyot				×		×	JPL/HCIT
Hybrid Lyot	×	×	×	×	×	×	JPL/HCIT, WFIRST, Exo-C
Roddier, Dual zone,					×	×	Paris/THD, VLT/SPHERE
Four quadrant							JWST
phase masks							
Vortex					×	×	JPL/HCIT, Caltech/HCST,
							Keck/NIRC2,Subaru/SCExAO
							LBT/LMIRCam, VLT/NACO,
							HabEx
Apodized Vortex	×	×	×		×	×	Caltech/HCST
Shaped pupil	×						Subaru/SCExAO, Princeton/HCIL
Shaped pupil Lyot	×			×		×	WFIRST, LUVOIR
Apodized pupil Lyot	×			×		×	Gemini/GPI, VLT/SPHERE,
							STScI/HiCAT, LUVOIR
Apodizing Phase Plate		×					MagAO, Subaru/SCExAO
PIAA [†] coronagraph			×	×		×	Subaru/SCExAO, Ames/ACE
$\mathrm{PIAACMC}^{\dagger\dagger}$			×	×	×	×	Subaru/SCExAO, Ames/ACE
$VNC^{\dagger\dagger\dagger}$		×				×	PICTURE(-B), Goddard VNT

Table 2. Common coronagraph architectures, their components, and example instruments in which they have been implemented or are part of a planned design. Pupil apodization may be in the form of amplitude, phase, or phase induced amplitude. Focal plane masks apply amplitude, phase, or both. †Phase induced amplitude apodization. †PIAA complex mask coronagraph.

Early work on apodized pupil Lyot coronagraphs (APLCs) solved for the apodization function using an integral eigenvalue problem, which produced prolate spheroidal functions optimized for circular or annular pupil shapes. ^{58–62} In the APLC concept, the starlight is concentrated behind a circular focal plane mask to prevent it from reaching the final image plane. Later work used more generalized numerical optimization to produce smooth and continuous apodization functions with improved spectral bandwidth, inner working angle, and robustness to low order aberrations. ⁶³

Smooth, grayscale apodization functions may be converted into binary amplitude masks by using patterned microdots. $^{64-72}$ Half-toning, or error diffusion techniques, are effective for reproducing the desired amplitude functions assuming the dots are sufficiently small with respect to the pupil area. 73,74 This approach was used to manufacture the Palomar/P1640, 44 Gemini/GPI 69 and VLT/SPHERE 65 APLC coronagraphs.

Simultaneous developments on binary amplitude apodizers used linear programming methods to design shaped pupil apodizers.⁷⁵ Shaped pupils are apodizers with a limited outer working angle; that is, they produce a dark hole about the point source with a set outer radius. Making use of powerful optimization tools such

as Gurobi* has extended the use of binary amplitude apodizers to arbitrary telescope pupils.⁷⁶ Combining the design methods used for shaped pupils into Lyot coronagraphs have led to promising solutions for centrally obscured apertures on future space telescopes.^{77,78}

Apodized phase plate (APP) coronagraphs^{79–81} are similar in principle to shaped pupils, but produce a dark hole in the PSF by only modifying the phase in the pupil. APPs are enabled by the direct writing of vector phase masks in liquid crystal⁸² and the use of multiple layers to create broadband achromatic phase shifts.⁸³ A key advantage of the APP approach over shaped pupils is that it is possible to produce a dark hole on one side of the PSF, which results in a more favorable trade-off between inner working angle, throughput, and spectral bandwidth. Splitting the PSF by circular polarization gives two PSFs with the dark hole on either side, allowing for full 360° coverage.^{84,85}

In addition to Lyot coronagraphs, apodizers have also been designed for phase mask coronagraphs for obstructed and/or segmented pupils. The shaped pupil approach may be used with finite-radius focal plane masks. For focal plane phase masks with infinite radius, the grayscale apodizers needed to account for the central obscuration may be derived analytically. Another approach known as Auxiliary Field Optimization (AFO) can be used to design grayscale apodizers for phase masks coronagraphs on arbitrary pupils. 90,91

3.2 Focal plane masks

Long after the initial invention of the Lyot coronagraph,¹ adaptive optics provided a means to correct and stabilize the wavefront allowing for the introduction of smaller inner working angle coronagraphs. The first evolution of the Lyot coronagraph was the introduction of band-limited^{92,93} and phase-only focal plane masks that diffract the starlight outside of the Lyot stop. Early phase mask designs were the Roddier-Roddier coronagraph⁹⁴ and the dual phase mask coronagraph (DZPM),⁹⁵ which apply phase shifts in circular and annuluar regions near the center of the stellar PSF.

Another family of masks was introduced with the advantage of having no radial features to improve broadband performance and robustness to tip-tilt errors associated with pointing the star beam at the center of the focal plane. The first effective version was the four quadrant phase mask (FQPM)^{96–98} followed by designs with increased the number of sectors.^{99,100} Masks that use continuouse azimuthal phase ramps are the known as vortex coronagraphs, which avoid dead zones between the mask segments.^{101,102} It was noted early on that sector-based and vortex coronagraph masks can all be expressed as linear combinations of azimuthal Fourier modes with even topological charge.¹⁰³ Achromatic phase masks of these varieties have been fabricated using both scalar-¹⁰⁴ and vector-based methods (e.g. liquid crystal¹⁰⁵ and photonic crystal¹⁰⁶ technology).

More general complex focal plane masks have been developed for coronagraphs on arbitrary apertures using numerical optimization in the context of PIAACMC designs $^{107-111}$ and phase-only focal plane masks. 112 Current design efforts for WFIRST and future space telescopes combine phase and amplitude in the focal plane using metal and dielectric layers. Among those are the Hybrid Lyot Coronagraph (HLC) 113 and recently developed hybrid APLC 114 designs.

3.3 Phase induced amplitude apodization (PIAA)

Phase Induced Amplitude Apodization (PIAA)²³ relies on geometrically remapping of the rays in order to redistribute the light and generate an apodization function in the pupil. For the case of Gaussian apodization, this is typically done with two optics: one to refract rays at the edge of the pupil inwards and one to recollimate the beam. PIAA was first practically demonstrated in the laboratory¹¹⁵ within an early version of the SCExAO testbed. The original tests used two aspheric CaF_2 lenses which acted to fill in the secondary obstruction. Due to limitations in manufacturing, the field did not reach zero amplitude at the edges of the pupil as per the design. Instead a binary apodizer was used in conjunction with the lenses to eliminate the ringing in the focal plane.

Given the manufacturing restrictions on creating aspheric surfaces with rapid changes in sag profile, Guyon et al. reworked the original PIAA design to soften the apodization and utilize a complex mask in the focal plane in conjunction with the lenses. This new coronagraph is known as a PIAACMC¹⁰⁷ and offers an inner working

^{*}http://www.gurobi.com/

angle as low as 1 λ/D . It has also been demonstrated through simulation that the PIAACMC can reach similar performance levels on the segmented and obscured apertures and was therefore an early candidate design for the WFIRST/CGI.¹¹⁷

3.4 Active correction with deformable mirrors

Deformable mirrors (DMs) are used to correct for small wavefront errors that otherwise limit the performance of coronagraphs. The DM is usually controlled using a interaction matrix built to link the movements on the DM actuators to their effect in the image plane using a focal plane wavefront sensing technique. Example wavefront sensing techniques are pair-wise probing, ^{118,119} the self-coherent camera (SCC), ¹²⁰ and coronagraphic focal-plane wave-front estimation for exoplanet detection (COFFEE). ¹²¹ Control techniques that aim to minimize the estimated electrical field in the focal plane use matrix inversion with regularization, also known as electric field conjugation (EFC). ¹²² EFC algorithms have been refined to minimize the actuator strokes ¹²³ and finally to include the use of Kalman filters to estimate the stellar electric field recursively during wavefront correction. ¹²⁴

Similar techniques may be used to correct for amplitude aberrations with a single DM on a half dark hole ¹¹⁸ or on a symmetrical dark hole with two DMs. ¹²³ These matrix-based techniques typically rely on a linear relationship between the relatively small phase introduced by the DM(s) and its effect in the focal plane.

A technique called Active Correction for Aperture Discontinuities (ACAD)¹²⁵ expanded the formalism of the PIAA coronagraph to correct for these non-axisymmetric discontinuities in the aperture. However, DM correction is limited in both achievable spatial frequencies and in actuator stroke. For this reason, the original ACAD algorithms produced limited results with realistic DMs.¹²⁶ Therefore, the Active Correction for Aperture Discontinuities-Optimized Stroke Minimization (ACAD-OSM) method¹²⁷ adopted a new approach, also based on an interaction matrix and a focal plane wavefront sensor technique to obtain higher contrast levels. To overcome the limitation of the small-stroke assumption, the interaction matrix is frequently re-computed using a new initial state. The strokes introduced with each matrix remain small but the final DM shape corrects for discontinuities in the aperture. A similar technique (using re-computation of the matrix) is also used by the EFC-based Fast Linearized Coronagraph Optimizer (FALCO)¹²⁸ as well as the hybrid Lyot coronagraph mode of WFIRST.^{24,113} The Auxiliary field optimization (AFO)⁹⁰ technique uses an expectation-maximization algorithm to compute the DM shapes.

The main advantage of active techniques using DMs is that they may be used to correct simultaneously for known static aberrations, diffraction from struts supporting the secondary mirror and gaps between segments in the primary mirror, as well as evolving and unknown aberrations, such as phase errors due to the atmosphere, segment phasing, 127 or amplitude aberrations due to misalignment of the optics. 129 Performance in terms of raw contrast and throughput depends on the DM arrangement, particularly the size of the DMs and distance between them. 130, 131

All of the active techniques described here are compatible with most coronagraphs layouts described above. Since DMs are limited in number of actuators and strokes, some diffraction will preferentially be suppressed with fixed optics (e.g. apodizers), while others, especially those expected to vary over time, will need to be corrected with DMs.

3.5 Lyot stops

The invention of the coronagraph as we use it today was marked by Lyot's introduction of an iris downstream of the opaque focal plane mask to suppress diffraction rings in the image plane. Now, the Lyot stop is a critical component of all coronagraphs that make use of a focal plane mask. In many coronagraph designs, the main suppression mechanism is to relocated starlight outside of the geometric pupil after the focal plane mask where it is blocked by a specially designed Lyot stop. A typical Lyot stop resembles the re-imaged pupil, with oversized boundaries to account for misalignment and optical distortion in the instrument. Only a few studies have explored optimizing the Lyot stop numerically. Apodizers in the plane of the Lyot stop may also be designed to help suppress on-axis starlight as well as diffraction from an off-axis stellar companion. 133

4. PUBLICLY AVAILABLE CORONAGRAPH DESIGN TOOLS

4.1 PROPER: Optical propagation library

PROPER[†] is an optical wave propagation library for simulating an optical system using Fourier transform algorithms, namely Fresnel propagation and angular spectrum methods. It is currently available for IDL (Interactive Data Language), Matlab, and Python (2.7 & 3.x). It includes routines to create complex apertures, aberrated wavefronts, and deformable mirrors.^{134,135} PROPER is especially useful for the simulation of high contrast imaging telescopes with coronagraphs. It is distributed as source code, is well documented with a detailed manual, and is relatively easy to use.

4.2 POPPY: Physical Optics Propagation in Python

POPPY is an object-oriented Python module for simulating diffraction effects[‡]. POPPY was developed as the wavefront propagator for the WebbPSF module¹³⁶ in an Astropy¹³⁷ compatible framework. WebbPSF performs system level diffraction simulations of point-spread-functions from the James Webb Space Telescope, including coronagraph masks, in the Fraunhofer domain. POPPY defines convenient wavefront and optical system classes and supports simultaneous diffraction calculations using multiple processors. Additional performance gains over a pure-python implementation are provided by a variety of high-performance numerical libraries, including graphics processing units.¹³⁸ Recent work has extended POPPY to the Fresnel domain, which has enabled plane-to-plane simulation of near-field effects¹³⁹ for both space and ground-based coronagraphic observatories, e.g. the Magellan Extreme Adaptive optics system (MagAO-X¹⁴⁰).

4.3 HCIPy: High Contrast Imaging for Python

HCIPy¹⁴¹ is an object-oriented framework written in Python for performing end-to-end simulations of high-contrast imaging instruments. It relies on the concept of Fields, which unify both the sampling of space and the values at those points. The ubiquitous usage of Fields throughout the whole library makes writing code less error prone. Furthermore, most sampling calculations are handled seamlessly in the background by the library allowing the user to focus on the high-level structure of their own code.

The library defines wavefronts and optical elements for defining an optical system. It provides both Fraunhofer and Fresnel diffraction propagators. Polarization is supported using Jones calculus, with polarizers and waveplates. It implements atmospheric turbulence using thin infinitely-long phase screens and can model scintillation using Fresnel propagation between individual layers. Many wavefront sensors are implemented including a Shack-Hartmann and Pyramid wavefront sensor. Implemented coronagraphs include the vortex, Lyot, and APP coronagraphs. Methods are available for globally optimizing the pupil-plane of any coronagraph, both in phase and amplitude. This code is based on linear optimization. 81,86 Coronagraphs that belong to this category include APLCs, APP coronagraphs, shaped pupil coronagraphs, apodized vortex coronagraphs and more.

By including simulation of both adaptive optics and coronagraphy in the same framework, HCIPy allows simulations including feedback from post-coronagraphic focal-plane wavefront sensors to the AO system. HCIPy is available as open-source software[§]. Community input and contributions are welcome.

4.4 STScI SCDA toolkit

The SCDA (Segmented Coronagraph Design & Analysis) research team at the Space Telescope Science Institute (STScI) developed a corongraph design survey toolkit¹⁴² with the support of the NASA Exoplanet Exploration Program (ExEP) to explore apodized/shaped pupil Lyot coronagraph solutions for segmented telescope pupils. For each set of design survey parameters, the toolkit generates a pool of AMPL¹⁴³ linear program scripts to then be executed in queued batches on a computing cluster. These linear programs rely on the Gurobi¹⁴⁴ solver to determine the apodizer mask solution with maximum off-axis transmission for a given set of design constraints (namely the raw contrast goal, dark zone extent and spectral bandwidth, telescope pupil, occulting mask, IWA, OWA, and Lyot stop profile). The object-oriented approach of the SCDA toolkit simplifies the

[†]http://proper-library.sourceforge.net/

[‡]https://github.com/mperrin/poppy

[§]https://github.com/ehpor/hcipy

interface for sampling large parameter spaces, and enables flexibility for implementing various mask architectures and symmetry cases. The core module, example notebooks, and documentation are publicly hosted. A detailed algebraic description of the linear Lyot coronagraph propagation models built into the toolkit is given in the appendix of Zimmerman et al. (2016).

The original version of the SCDA toolkit used the AMPL language to encode the optimization problem, but recent effort has directly configured the problem in matrix form in Python, thereby speeding up the execution. In this implementation, the Gurobi solver is directly called from Python using the gurobipy package. This code implementation is currently privately hosted at \parallel but it will be made public by the end of 2018. Work is ongoing to integrate this new implementation into the SCDA toolkit and the first applications are presented in these proceedings. 145

4.5 COFFEE: Coronagraph Optimization For Fast Exoplanets Exploration

COFFEE is a diffraction-based PIAACMC/APLCMC simulation and optimization software package written in the C programming language. COFFEE source code** is organized into modules capable of performing image-based tasks in shared memory; many of these tasks are used during the coronagraph optimization process. COFFEE uses multi-threaded processing and the high-performance parallel computing libraries CUDA and MAGMA for matrix linear algebra computations. To simulate and optimize coronagraphs, the user interfaces with COFFEE through bash scripting to a custom command line interface, calling a sequence of commands to execute each step of the optimization routine.

The coronagraph design exists as an unfolded configuration in collimated space. The multi-step optimization approach first simulates a monochromatic PIAACMC using an ideal, non-physical focal plane mask while assuming a centrally obscured circular telescope pupil. In subsequent steps the input telescope pupil replaces the centrally obscured telescope pupil so that each coronagraph component can be individually tuned to improve raw contrast and throughput performance. Briefly, the optimization process from an ideal PIAACMC proceeds as follows: the Lyot stop shapes and locations are optimized by Fresnel propagating through a search range along the optical axis from the Lyot plane and applying thresholds at each position to determine where the Lyot stop has the most significant impact. Then the aspheric PIAA shapes are fitted with 2D Fourier and radial cosine basis modes and the ideal focal plane mask transmission is adjusted, both to improve performance given the new Lyot stop location. This process is repeated a number of times to create a high-performance monochromatic PIAACMC for the input telescope pupil. To achieve polychromatic performance with this pupil, the ideal focal plane mask is split into a number of phase-shifting zones of some material, each zone serving as a free parameter in a method of steepest descent algorithm to minimize star light in the coronagraphic point spread function. Once a target contrast value is reported, or the search time expires, the optimization process is complete.

4.6 FALCO: Fast Linearized Coronagraph Optimizer

Fast Linearized Coronagraph Optimizer (FALCO)¹²⁸ is a freely available^{††} MATLAB-based code for wavefront sensing and control with the coronagraph types listed in Table 2 and combinations thereof. FALCO makes use of the PROPER routines to simulate the DMs, optical surfaces, and most optical propagation steps. The DM shapes are optimized for any coronagraph using electric field conjugation. Figure 3 shows example solutions for shaped pupil Lyot, vortex, and conventional Lyot coronagraphs. A key feature of FALCO is a 10-100× reduction in the calculation time of linearized DM response matrices over the typical approach with large, padded FFTs. These speed gains are obtained without loss of accuracy via semi-analytical methods (e.g., Babinet's principle) and sub-windowed propagation in the region of influence for each DM actuator (only a fraction of the full beam is needed). FALCO's efficiency and generality enables comprehensive DM-integrated coronagraph design surveys.

[¶]https://github.com/spacetelescope/SCDA

https://github.com/astromam/Coronagraphs

^{**}https://github.com/coffee-org/

^{††}https://github.com/ajeldorado/falco-matlab

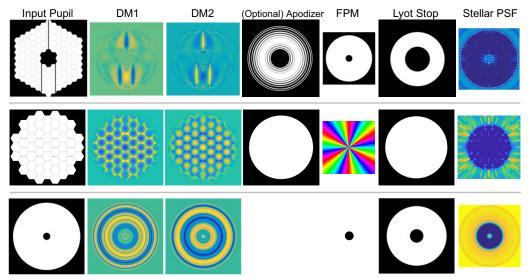


Figure 3. Example coronagraph designs from the FALCO software. Each design achieves raw contrast $\leq 10^{-10}$. First row: A 2DM (64×64 actuators each) apodized Lyot coronagraph for a potential LUVOIR aperture. The dark hole is generated over 3.8-27.0 λ/D in a 10% bandwidth. Second row: a 20% BW, 2DM (64×64) vortex design from FALCO for the unobscured, segmented aperture. Third row: Lyot coronagraph with optimized DM shapes that gives a dark hole from 2.4-10 λ/D .

5. SUMMARY

We have reviewed optical performance metrics, components, and open-source software available for finding optimal instrument designs for imaging exoplanets with stellar coronagraphs. This document is the first of a series of three papers summarizing the outcomes of the Optimal Optical Coronagraph (OOC) Workshop at the Lorentz Center in September 2017 in Leiden, the Netherlands.

ACKNOWLEDGMENTS

The authors would like to acknowledge the Lorentz Center for hosting and to a large extent funding the Optimal Optical Coronagraph workshop held September 25-29, 2017 at the Lorentz Center in Leiden, the Netherlands. Additional funding for the workshop was provided by the European Research Council under ERC Starting Grant agreement 678194 (FALCONER) granted to Frans Snik. This formed the platform where this work was carried out. G. Ruane is supported by an NSF Astronomy and Astrophysics Postdoctoral Fellowship under award AST-1602444.

REFERENCES

- [1] Lyot, B., "The study of the solar corona and prominences without eclipses," Mon. Not. R. Astron. Soc. 99, 580–594 (1939).
- [2] Bonneau, D., Josse, M., and Labyrie, A., "Lock-In Image Subtraction Detectability of Circumstellar Planets with the Large Space Telescope," in [Image Processing Techniques in Astronomy], de Jager, C. and Nieuwenhuijzen, H., eds., Astrophysics and Space Science Library 54, 403 (1975).
- [3] Smith, B. A. and Terrile, R. J., "A circumstellar disk around Beta Pictoris," Science 226, 1421–1424 (1984).
- [4] Golimowski, D. A., Durrance, S. T., and Clampin, M., "Coronagraphic imaging of the Beta Pictoris circumstellar disk Evidence of changing disk structure within 100 AU," Astrophys. J. Lett. 411, L41–L44 (1993).
- [5] Kalas, P. and Jewitt, D., "Asymmetries in the Beta Pictoris Dust Disk," Astron. J. 110, 794 (1995).
- [6] Mouillet, D., Larwood, J. D., Papaloizou, J. C. B., and Lagrange, A. M., "A planet on an inclined orbit as an explanation of the warp in the Beta Pictoris disc," *Mon. Not. R. Astron. Soc.* **292**, 896 (1997).
- [7] Babcock, H. W., "The possibility of compensating astronomical seeing," Publ. Astron. Soc. Pac. 65(386), 229 (1953).
- [8] Beckers, J. M., "Adaptive optics for astronomy: Principles, performance, and applications," Annu. Rev. Astron. Astrophys. **31**(1), 13–62 (1993).

- [9] Troy, M., Dekany, R. G., Brack, G. L., Oppenheimer, B. R., Bloemhof, E. E., Trinh, T., Dekens, F. G., Shi, F., Hayward, T. L., and Brandl, B. R., "Palomar adaptive optics project: status and performance," Proc. SPIE 4007 (2000).
- [10] Oppenheimer, B. R., Golimowski, D. A., Kulkarni, S. R., Matthews, K., Nakajima, T., Creech-Eakman, M., and Durrance, S. T., "A Coronagraphic Survey for Companions of Stars within 8 Parsecs," Astron. J. 121, 2189–2211 (2001).
- [11] Campbell, B., Walker, G. A. H., and Yang, S., "A search for substellar companions to solar-type stars," Astrophys. J. 331, 902–921 (1988).
- [12] Wolszczan, A. and Frail, D. A., "A planetary system around the millisecond pulsar PSR1257 + 12," Nature 355, 145–147 (1992).
- [13] Mayor, M. and Queloz, D., "A Jupiter-mass companion to a solar-type star," Nature 378, 355–359 (1995).
- [14] Nakajima, T., Oppenheimer, B. R., Kulkarni, S. R., Golimowski, D. A., Matthews, K., and Durrance, S. T., "Discovery of a cool brown dwarf," *Nature* **378**, 463–465 (1995).
- [15] Marois, C., Macintosh, B., Barman, T., Zuckerman, B., Song, I., Patience, J., Lafrenire, D., and Doyon, R., "Direct Imaging of Multiple Planets Orbiting the Star HR 8799," Science 322(5906), 1348–1352 (2008).
- [16] Lagrange, A.-M., Gratadour, D., Chauvin, G., Fusco, T., Ehrenreich, D., Mouillet, D., Rousset, G., Rouan, D., Allard, F., Gendron, E., Charton, J., Mugnier, L., Rabou, P., Montri, J., and Lacombe, F., "A probable giant planet imaged in the β Pictoris disk," Astron. Astrophys. 493(2), L21–L25 (2009).
- [17] Macintosh, B., Graham, J. R., Barman, T., De Rosa, R. J., Konopacky, Q., and et al., "Discovery and spectroscopy of the young Jovian planet 51 Eri b with the Gemini Planet Imager," *Science* **350**(6256), 64–67 (2015).
- [18] Davies, D., "Direct imaging of planetary systems around nearby stars," Icarus 42(1), 145–148 (1980).
- [19] Trauger, J. T. and Traub, W. A., "A laboratory demonstration of the capability to image an Earth-like extrasolar planet," Nature 446, 771–773 (2007).
- [20] Fusco, T., Rousset, G., Sauvage, J.-F., Petit, C., Beuzit, J.-L., Dohlen, K., Mouillet, D., Charton, J., Nicolle, M., Kasper, M., Baudoz, P., and Puget, P., "High-order adaptive optics requirements for direct detection of extrasolar planets: Application to the SPHERE instrument," Opt. Express 14(17), 7515–7534 (2006).
- [21] Guyon, O., "Limits of adaptive optics for high-contrast imaging," Astrophys. J. 629(1), 592 (2005).
- [22] Males, J. R. and Guyon, O., "Ground-based adaptive optics coronagraphic performance under closed-loop predictive control," J. Astron. Telesc. Instrum. Syst. 4(1), 019001 (2018).
- [23] Guyon, O., Pluzhnik, E. A., Galicher, R., Martinache, F., Ridgway, S. T., and Woodruff, R. A., "Exoplanet Imaging with a Phase-induced Amplitude Apodization Coronagraph. I. Principle," *Astrophys. J.* **622**, 744–758 (2005).
- [24] Krist, J. E., Nemati, B., and Mennesson, B. P., "Numerical modeling of the proposed WFIRST-AFTA coronagraphs and their predicted performances," J. Astron. Telesc. Instrum. Syst. 2, 011003 (2015).
- [25] Nemati, B., Krist, J. E., and Mennesson, B., "Sensitivity of the WFIRST coronagraph performance to key instrument parameters," *Proc. SPIE* **10400**, 1040007 (2017).
- [26] Jensen-Clem, R., Mawet, D., Gomez Gonzalez, C. A., Absil, O., Belikov, R., Currie, T., Kenworthy, M. A., Marois, C., Mazoyer, J., Ruane, G., Tanner, A., and Cantalloube, F., "A new standard for assessing the performance of high contrast imaging systems," Astron. J. 155(1), 19 (2018).
- [27] Racine, R., Walker, G. A. H., Nadeau, D., Doyon, R., and Marois, C., "Speckle noise and the detection of faint companions," Publ. Astron. Soc. Pac. 111(759), 587 (1999).
- [28] Bloemhof, E. E., Dekany, R. G., Troy, M., and Oppenheimer, B. R., "Behavior of remnant speckles in an adaptively corrected imaging system," *Astrophys. J. Lett.* **558**(1), L71 (2001).
- [29] Sivaramakrishnan, A., Lloyd, J. P., Hodge, P. E., and Macintosh, B. A., "Speckle Decorrelation and Dynamic Range in Speckle Noise-limited Imaging," *Astrophys. J. Lett.* **581**(1), L59 (2002).
- [30] Perrin, M. D., Sivaramakrishnan, A., Makidon, R. B., Oppenheimer, B. R., and Graham, J. R., "The Structure of High Strehl Ratio Point-Spread Functions," Astrophys. J. 596(1), 702 (2003).
- [31] Aime, C. and Soummer, R., "The usefulness and limits of coronagraphy in the presence of pinned speckles," *Astrophys. J. Lett.* **612**(1), L85 (2004).
- [32] Soummer, R., Ferrari, A., Aime, C., and Jolissaint, L., "Speckle noise and dynamic range in coronagraphic images," Astrophys. J. 669(1), 642 (2007).
- [33] Marois, C., Lafrenière, D., Doyon, R., Macintosh, B., and Nadeau, D., "Angular Differential Imaging: A Powerful High-Contrast Imaging Technique," *Astrophys. J.* **641**, 556–564 (2006).
- [34] Malbet, F., Yu, J. W., and Shao, M., "High-dynamic-range imaging using a deformable mirror for space coronography," *Publ. Astron. Soc. Pac.* **107**(710), 386 (1995).
- [35] Ruane, G., Mawet, D., Mennesson, B., Jewell, J., and Shaklan, S., "Vortex coronagraphs for the Habitable Exoplanet Imaging Mission (HabEx) concept: theoretical performance and telescope requirements," J. Astron. Telesc. Instrum. Syst. 4(1), 015004 (2018).
- [36] Sparks, W. B. and Ford, H. C., "Imaging spectroscopy for extrasolar planet detection," Astrophys. J. 578(1), 543 (2002).

- [37] Riaud, P. and Schneider, J., "Improving Earth-like planets' detection with an ELT: the differential radial velocity experiment," Astron. Astrophys. 469, 355–361 (2007).
- [38] Snellen, I., de Kok, R., Birkby, J. L., Brandl, B., Brogi, M., Keller, C., Kenworthy, M., Schwarz, H., and Stuik, R., "Combining high-dispersion spectroscopy with high contrast imaging: Probing rocky planets around our nearest neighbors," *Astron. Astrophys.* **576**, A59 (2015).
- [39] Wang, J., Mawet, D., Ruane, G., Hu, R., and Benneke, B., "Observing Exoplanets with High Dispersion Coronagraphy. I. The Scientific Potential of Current and Next-generation Large Ground and Space Telescopes," *Astron. J.* **153**(4), 183 (2017).
- [40] Mawet, D., Ruane, G., Xuan, W., Echeverri, D., Klimovich, N., Randolph, M., Fucik, J., Wallace, J. K., Wang, J., Vasisht, G., Dekany, R., Mennesson, B., Choquet, E., Delorme, J.-R., and Serabyn, E., "Observing Exoplanets with High-dispersion Coronagraphy. II. Demonstration of an Active Single-mode Fiber Injection Unit," Astrophys. J. 838(2), 92 (2017).
- [41] Lovis, C., Snellen, I., Mouillet, D., Pepe, F., Wildi, F., Astudillo-Defru, N., Beuzit, J.-L., Bonfils, X., Cheetham, A., Conod, U., Delfosse, X., Ehrenreich, D., Figueira, P., Forveille, T., Martins, J. H. C., Quanz, S. P., Santos, N. C., Schmid, H.-M., Sgransan, D., and Udry, S., "Atmospheric characterization of Proxima b by coupling the SPHERE high-contrast imager to the ESPRESSO spectrograph," Astron. Astrophys. 599, A16 (2017).
- [42] Stark, C. C., Roberge, A., Mandell, A., Clampin, M., Domagal-Goldman, S. D., McElwain, M. W., and Stapelfeldt, K. R., "Lower limits on aperture size for an exoearth detecting coronagraphic mission," Astrophys. J. 808(2), 149 (2015).
- [43] Štark, C. C., Shaklan, S., Lisman, D., Cady, E., Savransky, D., Roberge, A., and Mandell, A. M., "Maximized exoEarth candidate yields for starshades," J. Astron. Telesc. Instrum. Syst. 2, 041204 (2016).
- [44] Hinkley, S., Oppenheimer, B. R., Zimmerman, N., Brenner, D., Parry, I. R., Crepp, J. R., Vasisht, G., Ligon, E., King, D., Soummer, R., Sivaramakrishnan, A., Beichman, C., Shao, M., Jr., L. C. R., Bouchez, A., Dekany, R., Pueyo, L., Roberts, J. E., Lockhart, T., Zhai, C., Shelton, C., and Burruss, R., "A New High Contrast Imaging Program at Palomar Observatory," Publ. Astron. Soc. Pac. 123(899), 74 (2011).
- [45] Macintosh, B., Troy, M., Doyon, R., Graham, J., Baker, K., Bauman, B., Marois, C., Palmer, D., Phillion, D., Poyneer, L., Crossfield, I., Dumont, P., Levine, B. M., Shao, M., Serabyn, G., Shelton, C., Vasisht, G., Wallace, J. K., Lavigne, J.-F., Valee, P., Rowlands, N., Tam, K., and Hackett, D., "Extreme adaptive optics for the Thirty Meter Telescope," Proc. SPIE 6272, 62720N (2006).
- [46] Beuzit, J.-L., Feldt, M., Dohlen, K., Mouillet, D., Puget, P., and et al., "SPHERE: a 'Planet Finder' instrument for the VLT," *Proc. SPIE* **7014**, 701418 (2008).
- [47] Mouroulis, P. and Shaklan, S. B., "Optical design of the Terrestrial Planet Finder Coronagraph starlight suppression system," Proc. SPIE 5874, 58740J (2005).
- [48] Mendillo, C. B., Hicks, B. A., Cook, T. A., Bifano, T. G., Content, D. A., Lane, B. F., Levine, B. M., Rabin, D., Rao, S. R., Samuele, R., Schmidtlin, E., Shao, M., Wallace, J. K., and Chakrabarti, S., "PICTURE: a sounding rocket experiment for direct imaging of an extrasolar planetary environment," *Proc. SPIE* 8442, 84420E (2012).
- [49] Douglas, E. S., Hewawasam, K., Mendillo, C. B., Cahoy, K. L., Cook, T. A., Finn, S. C., Howe, G. A., Kuchner, M. J., Lewis, N. K., Marinan, A. D., Mawet, D., and Chakrabarti, S., "End-to-end simulation of high-contrast imaging systems: methods and results for the picture mission family," *Proc. SPIE* **9605**, 96051A (2015).
- [50] Stapelfeldt, K., "Exo-C STDT Final Report." https://exep.jpl.nasa.gov/stdt/Exo-C_Final_Report_for_Unlimited_Release_150323.pdf (2015). Document CL#15-1197.
- [51] Noecker, M. C., Zhao, F., Demers, R., Trauger, J., Guyon, O., and Kasdin, N. J., "Coronagraph instrument for WFIRST-AFTA," J. Astron. Telesc. Instrum. Syst. 2(1), 011001 (2016).
- [52] Mennesson, B., Gaudi, S., Seager, S., Cahoy, K., Domagal-Goldman, S., Feinberg, L., Guyon, O., Kasdin, J., Marois, C., Mawet, D., Tamura, M., Mouillet, D., Prusti, T., Quirrenbach, A., Robinson, T., Rogers, L., Scowen, P., Somerville, R., Stapelfeldt, K., Stern, D., Still, M., Turnbull, M., Booth, J., Kiessling, A., Kuan, G., and Warfield, K., "The Habitable Exoplanet (HabEx) Imaging Mission: preliminary science drivers and technical requirements," Proc. SPIE 9904, 99040L (2016).
- [53] Pueyo, L., Zimmerman, N., Bolcar, M., Groff, T., Stark, C., Ruane, G., Jewell, J., Soummer, R., Laurent, K. S., Wang, J., Redding, D., Mazoyer, J., Fogarty, K., Juanola-Parramon, R., Domagal-Goldman, S., Roberge, A., Guyon, O., and Mandell, A., "The LUVOIR architecture" A" coronagraph instrument," *Proc. SPIE* 10398, 103980F (2017).
- [54] Jacquinot, P. and Roizen-Dossier, B., "Apodisation," Progress in Optics 3, 29–186 (1964).
- [55] Breckinridge, J. B., Kuper, T. G., and Shack, R. V., "Space Telescope Low Scattered Light Camera-A Model," *Proc. SPIE* 0331 (1982).
- [56] Watson, S. M., Mills, J. P., Gaiser, S. L., and Diner, D. J., "Direct imaging of nonsolar planets with infrared telescopes using apodized coronagraphs," *Appl. Opt.* **30**(22), 3253–3262 (1991).
- [57] Nisenson, P. and Papaliolios, C., "Detection of Earth-like Planets Using Apodized Telescopes," Astrophys. J. Lett. **548**(2), L201 (2001).
- [58] Slepian, D., "Analytic solution of two apodization problems," J. Opt. Soc. Am. 55(9), 1110–1115 (1965).

- [59] Soummer, R., Aime, C., and Falloon, P. E., "Stellar coronagraphy with prolate apodized circular apertures," Astron. Astrophys. 397, 1161–1172 (2003).
- [60] Soummer, R., "Apodized Pupil Lyot Coronagraphs for Arbitrary Telescope Apertures," Astrophys. J. Lett. 618(2), L161 (2005).
- [61] Soummer, R., Pueyo, L., Ferrari, A., Aime, C., Sivaramakrishnan, A., and Yaitskova, N., "Apodized Pupil Lyot Coronagraphs for Arbitrary Apertures. II. Theoretical Properties and Application to Extremely Large Telescopes," Astrophys. J. 695(1), 695 (2009).
- [62] Soummer, R., Sivaramakrishnan, A., Pueyo, L., Macintosh, B., and Oppenheimer, B. R., "Apodized Pupil Lyot Coronagraphs for Arbitrary Apertures. III. Quasi-achromatic Solutions," *Astrophys. J.* **729**(2), 144 (2011).
- [63] N'Diaye, M., Pueyo, L., and Soummer, R., "Apodized Pupil Lyot Coronagraphs for Arbitrary Apertures. IV. Reduced Inner Working Angle and Increased Robustness to Low-order Aberrations," Astrophys. J. 799(2), 225 (2015).
- [64] Dorrer, C. and Zuegel, J. D., "Design and analysis of binary beam shapers using error diffusion," J. Opt. Soc. Am. B 24(6), 1268–1275 (2007).
- [65] Guerri, G., Robbe-Dubois, S., Daban, J.-B., Abe, L., Douet, R., Bendjoya, P., Vakili, F., Carbillet, M., Beuzit, J.-L., Puget, P., Dohlen, K., and Mouillet, D., "Apodized Lyot coronagraph for VLT-SPHERE: laboratory tests and performances of a first prototype in the visible," *Proc. SPIE* **7014**, 70143J (2008).
- [66] Martinez, P., Dorrer, C., Aller Carpentier, E., Kasper, M., Boccaletti, A., Dohlen, K., and Yaitskova, N., "Design, analysis, and testing of a microdot apodizer for the Apodized Pupil Lyot Coronagraph," Astron. Astrophys. 495(1), 363–370 (2009).
- [67] Martinez, P., Dorrer, C., Kasper, M., Boccaletti, A., and Dohlen, K., "Design, analysis, and testing of a microdot apodizer for the apodized pupil Lyot coronagraph - II. Impact of the dot size," Astron. Astrophys. 500(3), 1281–1285 (2009).
- [68] Sivaramakrishnan, A., Soummer, R., Carr, G. L., Dorrer, C., Bolognesi, A., Zimmerman, N., Oppenheimer, B., Roberts, R., and Greenbaum, A., "Calibrating IR optical densities for the Gemini Planet Imager extreme adaptive optics coronagraph apodizers," Proc. SPIE 7440, 74401C (2009).
- [69] Sivaramakrishnan, A., Soummer, R., Oppenheimer, B. R., Carr, G. L., Mey, J. L., Brenner, D., Mandeville, C. W., Zimmerman, N., Macintosh, B. A., Graham, J. R., Saddlemyer, L., Bauman, B., Carlotti, A., Pueyo, L., Tuthill, P. G., Dorrer, C., Roberts, R., and Greenbaum, A., "Gemini Planet Imager coronagraph testbed results," Proc. SPIE 7735, 773586 (2010).
- [70] Thomas, S. J., Soummer, R., Dillon, D., Macintosh, B., Gavel, D., and Sivaramakrishnan, A., "Testing the Apodized Pupil Lyot Coronagraph on the Laboratory for Adaptive Optics Extreme Adaptive Optics Testbed," *Astron. J.* **142**(4), 119 (2011).
- [71] Mawet, D., Shelton, C., Wallace, J. K., Bottom, M., Kuhn, J., Mennesson, B., Burruss, R., Bartos, R., Pueyo, L., Carlotti, A., and Serabyn, E., "Demonstration of vortex coronagraph concepts for on-axis telescopes on the Palomar Stellar Double Coronagraph," Proc. SPIE 9143, 91432T (2014).
- [72] Zhang, M., Ruane, G., Delorme, J.-R., Mawet, D., Jovanavic, N., Jewell, J., Shaklan, S., and Wallace, J. K., "Characterization of microdot apodizers for imaging exoplanets with next-generation space telescopes," *Proc. SPIE* 10698, 106985X (2018).
- [73] Floyd, R. W. and Steinberg, L., "An adaptive algorithm for spatial grey scale," *Proc. Soc. Inf. Disp.* 17, 75–77 (1976).
- [74] Ulichney, R. A., "Dithering with blue noise," Proc. IEEE 76(1), 56–79 (1988).
- [75] Kasdin, N. J., Vanderbei, R. J., Spergel, D. N., and Littman, M. G., "Extrasolar planet finding via optimal apodized-pupil and shaped-pupil coronagraphs," *Astrophys. J.* **582**(2), 1147 (2003).
- [76] Carlotti, A., Vanderbei, R., and Kasdin, N. J., "Optimal pupil apodizations of arbitrary apertures for high-contrast imaging," Opt. Express 19, 26796 (2011).
- [77] Zimmerman, N. T., Eldorado Riggs, A. J., Kasdin, N. J., Carlotti, A., and Vanderbei, R. J., "Shaped pupil Lyot coronagraphs: high-contrast solutions for restricted focal planes," J. Astron. Telesc. Instrum. Syst. 2(1), 011012 (2016).
- [78] N'Diaye, M., Soummer, R., Pueyo, L., Carlotti, A., Stark, C. C., and Perrin, M. D., "Apodized Pupil Lyot Coronagraphs for Arbitrary Apertures. V. Hybrid Shaped Pupil Designs for Imaging Earth-like planets with Future Space Observatories," Astrophys. J. 818(2), 163 (2016).
- [79] Codona, J. L. and Angel, R., "Imaging extrasolar planets by stellar halo suppression in separately corrected color bands," Astrophys. J. 604(2), L117 (2004).
- [80] Kenworthy, M. A., Codona, J. L., Hinz, P. M., Angel, J. R. P., Heinze, A., and Sivanandam, S., "First on-sky high-contrast imaging with an apodizing phase plate," Astrophys. J. 660(1), 762 (2007).
- [81] Por, E. H., "Optimal design of apodizing phase plate coronagraphs," Proc. SPIE 10400, 104000V (2017).
- [82] Miskiewicz, M. N. and Escuti, M. J., "Direct-writing of complex liquid crystal patterns," Opt. Express 22(10), 12691–12706 (2014).

- [83] Komanduri, R. K., Lawler, K. F., and Escuti, M. J., "Multi-twist retarders: broadband retardation control using self-aligning reactive liquid crystal layers," *Opt. Express* **21**(1), 404–420 (2013).
- [84] Snik, F., Otten, G., Kenworthy, M., Miskiewicz, M., Escuti, M., Packham, C., and Codona, J., "The Vector-APP: a Broadband Apodizing Phase Plate that yields Complementary PSFs," *Proc. SPIE* **8450**, 84500M (2012).
- [85] Otten, G. P. P. L., Snik, F., Kenworthy, M. A., Keller, C. U., Males, J. R., Morzinski, K. M., Close, L. M., Codona, J. L., Hinz, P. M., Hornburg, K. J., Brickson, L. L., and Escuti, M. J., "On-sky Performance Analysis of the Vector Apodizing Phase Plate Coronagraph on MagAO/Clio2," Astrophys. J. 834(2), 175 (2017).
- [86] Carlotti, A., "Apodized phase mask coronagraphs for arbitrary apertures," Astron. Astrophys. 551, A10 (2013).
- [87] Carlotti, A., Pueyo, L., and Mawet, D., "Apodized phase mask coronagraphs for arbitrary apertures. II. Comprehensive review of solutions for the vortex coronagraph," Astron. Astrophys. 566, A31 (2014).
- [88] Mawet, D., Pueyo, L., Carlotti, A., Mennesson, B., Serabyn, E., and Wallace, J. K., "Ring-apodized Vortex Coronagraphs for Obscured Telescopes. I. Transmissive Ring Apodizers," *Astrophys. J. Suppl. Ser.* **209**, 7 (2013).
- [89] Fogarty, K., Pueyo, L., Mazoyer, J., and N'Diaye, M., "Polynomial apodizers for centrally obscured vortex coronagraphs," Astron. J. 154(6), 240 (2017).
- [90] Jewell, J., Ruane, G., Shaklan, S., Mawet, D., and Redding, D., "Optimization of coronagraph design for segmented aperture telescopes," *Proc. SPIE* **10400**, 104000H (2017).
- [91] Ruane, G., Jewell, J., Mawet, D., Pueyo, L., and Shaklan, S., "Apodized vortex coronagraph designs for segmented aperture telescopes," *Proc. SPIE* **9912**, 99122L (2016).
- [92] Kuchner, M. J. and Traub, W. A., "A Coronagraph with a Band-limited Mask for Finding Terrestrial Planets," Astrophys. J. 570, 900–908 (2002).
- [93] Crepp, J. R., Heuvel, A. D. V., and Ge, J., "Comparative Lyot Coronagraphy with Extreme Adaptive Optics Systems," Astrophys. J. 661(2), 1323 (2007).
- [94] Roddier, F. and Roddier, C., "Stellar Coronograph with Phase Mask," Publ. Astron. Soc. Pac. 109, 815–820 (1997).
- [95] Soummer, R., Dohlen, K., and Aime, C., "Achromatic dual-zone phase mask stellar coronagraph," Astron. Astrophys. 403, 369–381 (2003).
- [96] Rouan, D., Riaud, P., Boccaletti, A., Clénet, Y., and Labeyrie, A., "The Four-Quadrant Phase-Mask Coronagraph. I. Principle," Publ. Astron. Soc. Pac. 112, 1479–1486 (2000).
- [97] Riaud, P., Boccaletti, A., Rouan, D., Lemarquis, F., and Labeyrie, A., "The Four-Quadrant Phase-Mask Coronagraph. II. Simulations," *Publ. Astron. Soc. Pac.* **113**(787), 1145 (2001).
- [98] Lloyd, J. P., Gavel, D. T., Graham, J. R., Hodge, P. E., Sivaramakrishnan, A., and Voit, G. M., "Four-quadrant phase mask: analytical calculation and pupil geometry," *Proc. SPIE* **4860** (2003).
- [99] Murakami, N., Uemura, R., Baba, N., Nishikawa, J., Tamura, M., Hashimoto, N., and Abe, L., "An Eight-Octant Phase-Mask Coronagraph," *Publ. Astron. Soc. Pac.* **120**, 1112 (2008).
- [100] Murakami, N., Nishikawa, J., Traub, W. A., Mawet, D., Moody, D. C., Kern, B. D., Trauger, J. T., Serabyn, E., Hamaguchi, S., Oshiyama, F., Sakamoto, M., Ise, A., Oka, K., Baba, N., Murakami, H., and Tamura, M., "Coronagraph focal-plane phase masks based on photonic crystal technology: recent progress and observational strategy," Proc. SPIE 8442, 5 (2012).
- [101] Mawet, D., Riaud, P., Absil, O., and Surdej, J., "Annular Groove Phase Mask Coronagraph," Astrophys. J. 633, 1191–1200 (2005).
- [102] Foo, G., Palacios, D. M., and Swartzlander, G. A., "Optical vortex coronagraph," Opt. Lett. 30, 3308–3310 (2005).
- [103] Jenkins, C., "Optical vortex coronagraphs on ground-based telescopes," Mon. Not. R. Astron. Soc. 384, 515–524 (2008).
- [104] Swartzlander, G. A., Ford, E. L., Abdul-Malik, R. S., Close, L. M., Peters, M. A., Palacios, D. M., and Wilson, D. W., "Astronomical demonstration of an optical vortex coronagraph," Opt. Express 16, 10200 (2008).
- [105] Mawet, D., Serabyn, E., Liewer, K., Hanot, C., McEldowney, S., Shemo, D., and O'Brien, N., "Optical Vectorial Vortex Coronagraphs using Liquid Crystal Polymers: theory, manufacturing and laboratory demonstration," Opt. Express 17, 1902–1918 (2009).
- [106] Murakami, N., Hamaguchi, S., Sakamoto, M., Fukumoto, R., Ise, A., Oka, K., Baba, N., and Tamura, M., "Design and laboratory demonstration of an achromatic vector vortex coronagraph," Opt. Express 21, 7400-7410 (2013).
- [107] Guyon, O., Martinache, F., Belikov, R., and Soummer, R., "High Performance PIAA Coronagraphy with Complex Amplitude Focal Plane Masks," Astrophys. J. Suppl. Ser. 190, 220–232 (2010).
- [108] Guyon, O., Hinz, P. M., Cady, E., Belikov, R., and Martinache, F., "High Performance Lyot and PIAA Coronagraphy for Arbitrarily Shaped Telescope Apertures," Astrophys. J. 780, 171 (2014).
- [109] Newman, K., Guyon, O., Balasubramanian, K., Belikov, R., Jovanovic, N., Martinache, F., and Wilson, D., "An Achromatic Focal Plane Mask for High-Performance Broadband Coronagraphy," Publ. Astron. Soc. Pac. 127, 437–444 (2015).
- [110] Newman, K., Conway, J., Belikov, R., and Guyon, O., "Focal Plane Phase Masks for PIAA: Design and Manufacturing," Publ. Astron. Soc. Pac. 128(963), 055003 (2016).

- [111] Knight, J. M., Brewer, J., Hamilton, R., Ward, K., Milster, T. D., and Guyon, O., "Design, fabrication, and testing of stellar coronagraphs for exoplanet imaging," *Proc. SPIE* **10400**, 104000N (2017).
- [112] Ruane, G., Absil, O., Huby, E., Mawet, D., Delacroix, C., Carlomagno, B., Piron, P., and Swartzlander, G. A., "Optimized focal and pupil plane masks for vortex coronagraphs on telescopes with obstructed apertures," Proc. SPIE 9605, 96051I (2015).
- [113] Trauger, J., Moody, D., Krist, J., and Gordon, B., "Hybrid Lyot coronagraph for WFIRST-AFTA: coronagraph design and performance metrics," J. Astron. Telesc. Instrum. Syst. 2(1), 011013 (2016).
- [114] N'Diaye, M., Fogarty, K., Soummer, R., Carlotti, A., Kjetil, D., Mazoyer, J., Pueyo, L., Laurent, K. E. S., and Zimmerman, N., "Apodized Pupil Lyot Coronagraphs with arbitrary aperture telescopes: novel designs using hybrid focal plane masks," Proc. SPIE 10698 (2018).
- [115] Lozi, J., Martinache, F., and Guyon, O., "Phase-Induced Amplitude Apodization on Centrally Obscured Pupils: Design and First Laboratory Demonstration for the Subaru Telescope Pupil," Publ. Astron. Soc. Pac. 121, 1232 (2009).
- [116] Jovanovic, N., Martinache, F., Guyon, O., Clergeon, C., Singh, G., and et al., "The Subaru Coronagraphic Extreme Adaptive Optics System: Enabling High-Contrast Imaging on Solar-System Scales," Publ. Astron. Soc. Pac. 127(955), 890 (2015).
- [117] Kern, B., Guyon, O., Belikov, R., Wilson, D., Muller, R., Sidick, E., Balasubramanian, B., Krist, J., Poberezhskiy, I., and Tang, H., "Phase-induced amplitude apodization complex mask coronagraph mask fabrication, characterization, and modeling for WFIRST-AFTA," J. Astron. Telesc. Instrum. Syst. 2(1), 011014 (2016).
- [118] Bordé, P. J. and Traub, W. A., "High-Contrast Imaging from Space: Speckle Nulling in a Low-Aberration Regime," Astrophys. J. 638, 488–498 (2006).
- [119] Give'on, A., Kern, B. D., and Shaklan, S., "Pair-wise, deformable mirror, image plane-based diversity electric field estimation for high contrast coronagraphy," *Proc. SPIE* **8151**, 815110 (2011).
- [120] Mazoyer, J., Baudoz, P., Galicher, R., and Rousset, G., "High-contrast imaging in polychromatic light with the self-coherent camera," *Astron. Astrophys.* **564**, L1 (2014).
- [121] Paul, B., Sauvage, J.-F., and Mugnier, L. M., "Coronagraphic phase diversity: performance study and laboratory demonstration," Astron. Astrophys. 552, A48 (2013).
- [122] Give'on, A., Kern, B., Shaklan, S., Moody, D. C., and Pueyo, L., "Broadband wavefront correction algorithm for high-contrast imaging systems," Proc. SPIE 6691, 66910A (2007).
- [123] Pueyo, L., Kay, J., Kasdin, N. J., Groff, T., McElwain, M., Give'on, A., and Belikov, R., "Optimal dark hole generation via two deformable mirrors with stroke minimization," Appl. Opt. 48, 6296 (2009).
- [124] Riggs, A. J. E., Kasdin, N. J., and Groff, T. D., "Recursive starlight and bias estimation for high-contrast imaging with an extended Kalman filter," J. Astron. Telesc. Instrum. Syst. 2(1), 011017 (2016).
- [125] Pueyo, L. and Norman, C., "High-contrast Imaging with an Arbitrary Aperture: Active Compensation of Aperture Discontinuities," Astrophys. J. 769, 102 (2013).
- [126] Mazoyer, J., Pueyo, L., Norman, C., N'Diaye, M., van der Marel, R. P., and Soummer, R., "Active compensation of aperture discontinuities for WFIRST-AFTA: analytical and numerical comparison of propagation methods and preliminary results with a WFIRST-AFTA-like pupil," J. Astron. Telesc. Instrum. Syst. 2, 011008 (2016).
- [127] Mazoyer, J., Pueyo, L., N'Diaye, M., Fogarty, K., Zimmerman, N., Leboulleux, L., Laurent, K. E. S., Soummer, R., Shaklan, S., and Norman, C., "Active Correction of Aperture Discontinuities-Optimized Stroke Minimization. I. A New Adaptive Interaction Matrix Algorithm," Astron. J. 155(1), 7 (2018).
- [128] Riggs, A. J. E., Ruane, G., Coker, C. T., Sidick, E., Shaklan, S. B., and Kern, B. D., "Fast linearized coronagraph optimizer (FALCO) I: a software toolbox for rapid coronagraphic design and wavefront correction," Proc. SPIE 10698 (2018).
- [129] Mazoyer, J., Pueyo, L., N'Diaye, M., Fogarty, K., Leboulleux, L., Egron, S., and Norman, C., "Capabilities of ACAD-OSM, an active method for the correction of aperture discontinuities," *Proc. SPIE* **10400**, 104000G (2017).
- [130] Beaulieu, M., Abe, L., Martinez, P., Baudoz, P., Gouvret, C., and Vakili, F., "High-contrast imaging at small separations: impact of the optical configuration of two deformable mirrors on dark holes," *Mon. Not. R. Astron. Soc.* 469, 218–230 (2017).
- [131] Mazoyer, J., Pueyo, L., N'Diaye, M., Fogarty, K., Zimmerman, N., Soummer, R., Shaklan, S., and Norman, C., "Active Correction of Aperture Discontinuities-Optimized Stroke Minimization. II. Optimization for Future Missions," Astron. J. 155(1), 8 (2018).
- [132] Ruane, G., Huby, E., Absil, O., Mawet, D., Delacroix, C., Carlomagno, B., and Swartzlander, G. A., "Lyot-plane phase masks for improved high-contrast imaging with a vortex coronagraph," *Astron. Astrophys.* **583**, A81 (2015).
- [133] Käufl, H.-U., Kasper, M., Arsenault, R., Jakob, G., Leveratto, S., Zins, G., Fuenteseca, E., Riquelme, M., Siebenmorgen, R., Sterzik, M., Ageorges, N., Gutruf, S., Kampf, D., Reutlinger, A., Absil, O., Carlomagno, B., Guyon, O., Klupar, P., Mawet, D., Ruane, G., Karlsson, M., Pantin, E., and Dohlen, K., "NEAR: New Earths in the Alpha Cen Region (bringing VISIR as a "visiting instrument" to ESO-VLT-UT4)," *Proc. SPIE* 10702, 107020D (2018).
- [134] Krist, J. E., "PROPER: an optical propagation library for IDL," Proc. SPIE 6675, 66750P (2007).

- [135] Krist, J., "Assessing the performance limits of internal coronagraphs through end-to-end modeling." https://exoplanets.nasa.gov/exep/files/exep/krist_TDEM_milestone2_report_revised.pdf (2012). JPL Document D-74426.
- [136] Perrin, M. D., Soummer, R., Elliott, E. M., Lallo, M. D., and Sivaramakrishnan, A., "Simulating point spread functions for the James Webb Space Telescope with WebbPSF," Proc. SPIE 8442, 84423D (2012).
- [137] The Astropy Collaboration, Robitaille, T. P., Tollerud, E. J., Greenfield, P., Droettboom, M., Bray, E., and et al., "Astropy: A community Python package for astronomy," Astron. Astrophys. 558, A33 (2013).
- [138] Douglas, E. S. and Perrin, M. D., "Accelerated Modeling of Near and Far-Field Diffraction for Coronagraphic Optical Systems," Proc. SPIE 10698, 106982U (2018).
- [139] Lawrence, G. N., "Optical Modeling," in [Applied Optics and Optical Engineering.], Shannon, R. R. and Wyant., J. C., eds., XI, Academic Press, New York (1992).
- [140] Lumbres, J., Males, J., Douglas, E., Close, L., Guyon, O., Cahoy, K., Carlton, A., Clark, J., Doelman, D., Feinberg, L., Knight, J., Marlow, W., Miller, K., Morzinski, K., Por, E., Rodack, A., Schatz, L., Snik, F., Gorkom, K. V., and Wilby, M., "Modeling Coronagraphic Extreme Wavefront Control Systems for High Contrast Imaging in Ground and Space Telescope Missions," Proc. SPIE 10703 (2018).
- [141] Por, E. H., Haffert, S. Y., Radhakrishnan, V. M., Doelman, D. S., Van Kooten, M., and Bos, S. P., "High contrast imaging for Python (HCIPy): an open-source adaptive optics and coronagraph simulator," *Proc. SPIE* 10703 (2018).
- [142] Zimmerman, N. T., N'Diaye, M., St. Laurent, K. E., Soummer, R., Pueyo, L., Stark, C. C., Sivaramakrishnan, A., Perrin, M., Vanderbei, R. J., Kasdin, N. J., Shaklan, S., and Carlotti, A., "Lyot coronagraph design study for large, segmented space telescope apertures," *Proc. SPIE* **9904**, 99041Y (2016).
- [143] Fourer, R., Gay, D. M., and Kernighan, B. W., "A modeling language for mathematical programming," *Management Science* **36**(5), 519–554 (1990).
- [144] Gurobi Optimization, Inc., "Gurobi optimizer reference manual," (2016).
- [145] Fogarty, K., Mazoyer, J., St. Laurent, K., N'Diaye, M., and Pueyo, L., "Optimal deformable mirror and pupil apodization combinations for coronagraphs with obstructed pupils," *Proc. SPIE* **10698**, 106981J (2018).