Superfluid spin transport in ferro- and antiferromagnets

E. B. Sonin

Racah Institute of Physics, Hebrew University of Jerusalem, Givat Ram, Jerusalem 91904, Israel

(Dated: October 11, 2024)

The paper focuses on spin superfluid transport, observation of which was recently reported in antiferromagnet Cr_2O_3 [Yuan *et al.*, Sci. Adv. **4**, eaat1098 (2018)]. The paper analyzes the role of dissipation in transformation of spin current injected with incoherent magnons to a superfluid spin current near the interface where spin is injected. It is shown that the Gilbert damping parameter in the Landau–Lifshitz–Gilbert theory does not describe dissipation properly, and the dissipation parameters are calculated from the Boltzmann equation for magnons scattered by defects. The two-fluid theory is developed similar to the two-fluid theory for superfluids. This theory shows that the influence of temperature variation in bulk on the superfluid spin transport (bulk Seebeck effect) is weak at low temperatures. The scenario that the results of Yuan *et al.* are connected with the Seebeck effect at the interface between the spin detector and the sample is also discussed.

The Landau criterion for an antiferromagnet put in a magnetic field is derived from the spectrum of collective spin modes. The Landau instability starts in the gapped mode earlier than in the Goldstone gapless mode, in contrast to easy-plane ferromagnets where the Goldstone mode becomes unstable. The structure of the magnetic vortex in the geometry of the experiment is determined. The vortex core has the skyrmion structure with finite magnetization component normal to the magnetic field. This magnetization creates stray magnetic fields around the exit of the vortex line from the sample, which can be used for experimental detection of vortices.

I. INTRODUCTION

The concept of spin superfluidity is based on the analogy of the equations of magnetodynamics with the equations of superfluid hydrodynamics.¹. The analogy led to the suggestion that in magnetically ordered media persistent spin currents are possible, which are able to transport spin on macroscopical distances without essential losses.²

The phenomenon of spin superfluidity has already been discussed a number of decades.²⁻¹⁵ We define the term superfluidity in its original meaning known from the times of Kamerlingh Ohnes and Kapitza: transport of some physical quantity (mass, charge, or spin) over macroscopical distances without essential dissipation. This requires a constant or slowly varying phase gradients at large distances with the total phase variation along the macroscopic sample equal to 2π multiplied by a very large number. This provides a finite phase gradient at macroscopical scale. Spin superfluidity require special topology of the order parameter space. This topology is realized at the presence of the easy-plane magnetic anisotropy, which confines the magnetization of the ferromagnet or sublattice magnetizations of the antiferromagnet in an easy plane. In this case one may expect that the current state is stable with respect to phase slips, which lead to relaxation of the supercurrent. In the phase slip event a vortex with 2π phase variation around it crosses streamlines of the supercurrent decreasing the total phase variation across streamlines by 2π . The concept of the phase slip was introduced by Anderson¹⁶ for superfluid ⁴He and later was used in studying spin superfluidity.^{2,3}

Phase slips are suppressed by energetic barriers for vortex expansion. But these barriers disappear when phase gradients reach critical values determined by the Landau criterion. The physical meaning of the Landau criterion is straightforward: the current state becomes unstable when there are elementary excitations with negative energy. So, in order to check the Landau criterion one must know the full spectrum of collective modes.

Spin superfluidity assumes the existence of spin current proportional to the gradient of the phase (spin supercurrent). In magnetically ordered media the phase is an angle of rotation in spin space around the axis normal to the easy plane (hard axis). In contrast to the dissipative spin-diffusion current proportional to the gradient of spin density, the spin supercurrent is not accompanied by dissipation. Sometimes any presence of spin current proportional to the phase gradient is considered as a manifestation of spin superfluidity.^{17,18} However, spin current proportional to the phase gradient is ubiquitous and exists in any spin wave or domain wall, also in the ground state of disordered magnetic media. In all these cases the total variation of the phase is smaller, or on the order of π . Connecting these cases with spin superfluidity makes this phenomenon trivial and already observed in old experiments on spin waves in the middle of the 20th century. One may call the supercurrent produced by the total phase variation of the order or less than 2π microscopical supercurrent, in contrast to persistent macroscopical supercurrents able to transport spin over macroscopical distances.

The analogy with usual superfluids is exact only if the spin space is invariant with respect to spin rotation around the hard axis normal to the easy plane. Then there is the conservation law for the spin component along the hard axis. In reality this invariance is broken by in-plane anisotropy. But this anisotropy is usually weak, because it originates from the spin-orbit interaction, which is relativistically small compared to the exchange interaction, i.e., inversely proportional to the speed of light.¹⁹ Macroscopical spin supercurrents are still possible if the energy of supercurrents exceeds the in-plane anisotropy energy. Thus, one cannot observe macroscopical spin supercurrents not only at large currents as in usual superfluids, but also at small currents.²

From the time when the concept of spin superfluidity (in our definition of this term) was suggested², it was debated about whether the superfluid spin current is a "real" transport current. As a response to these concerns, in Ref 2 a Gedanken (at that time) experiment for demonstration of reality of superfluid spin transport was proposed. The spin is injected to one side of a magnetically ordered layer of thickness d and spin accumulation is checked at another side. If the layer is not spinsuperfluid, the spin is transported by spin diffusion. The spin current and the spin density exponentially decay at the distance of the spin diffusion length, and the density of spin accumulated at the other side decreases exponentially with growing distance d. However, if the conditions for spin superfluidity are realized in the layer, the superfluid spin current decays much slower, and the accumulated spin density at the side opposite to the side where the spin is injected is inversely proportional to d + C, where C is some constant.

The interest to long-distance spin transport, especially to spin superfluid transport, revived recently. Takei and Tserkovnyak⁷ carried out a microscopic analysis of injection of spin to and ejection of spin out of the spinsuperfluid medium in an easy-plane ferromagnet justifying the aforementioned scheme of superfluid spin transport. Takei *et al.*⁸ extended this analysis to easy-plane antiferromagnets. Finally Yuan *et al.*²⁰ were able to realize the suggested experiment in antiferromagnetic Cr_2O_3 observing spin accumulation inversely proportional to the distance from the interface where spin was injected into Cr_2O_3 .

Previously Borovik-Romanov et al.²¹ reported evidence of spin superfluidity in the B phase of superfluid ³He. They detected phase slips in a channel with superfluid spin current close to its critical value. It was important evidence that persistent spin currents are possible. But real long-distance transportation of spin by these currents was not demonstrated. Moreover, it is impossible to do in the non-equilibrium magnon Bose-Einstein condensate, which was realized in the B phase of ³He superfluid⁶ and in yttrium-iron-garnet magnetic films.²² The non-equilibrium magnon Bose–Einstein condensate requires pumping of spin in the whole bulk for its existence. In the geometry of the aforementioned superfluid spin transport experiment this would mean that spin is permanently pumped not only by a distant injector but also all the way up the place where its accumulation is probed. Thus, the spin detector measures not only spin coming from a distant injector but also spin pumped close to the detector. Therefore, the experiment does not prove the existence of long-distance spin superfluid transport. There were also reports on experimental detection of spin superfluidity in magnetically ordered solids^{17,18}, but they addressed microscopical spin supercurrent.²³ As explained above, "superfluidity" connected with such currents was well proved by numerous old experiments on spin waves and does not need new experimental confirmations. The work of Yuan *et al.*²⁰ was the first report on long-distance superfluid spin transport with spin accumulation decreasing with distance from the injector as expected from the theory. Long distance superfluid spin transport was also recently reported in a graphene quantum antiferromagnet.²⁴

The experiment on superfluid spin transport²⁰ has put to rest another old dispute about the spin superfluidity concept. At studying spin superfluidity in the *B* phase of superfluid ³He, it was believed⁴ that spin superfluidity is possible only if there are mobile carriers of spin and a counterflow of carriers with opposite spins transports spin. If so, spin superfluidity is impossible in insulators. Moreover, Shi *et al.*²⁵ argued that it is a critical flaw of spin-current definition if it predicts spin currents in insulators. Since Cr_2O_3 is an insulator the experiment of Yuan *et al.*²⁰ rules out this presumption.

Boosted by the superfluid spin transport experiment²⁰ this paper addresses some issues deserving further investigation. It is especially needed because Lebrun *et al.*²⁶ made an experiment in an antiferromagnetic iron oxide similar to that of Yuan *et al.*²⁰ and observed similar dependence of spin accumulation on the distance from the injector. However, Lebrun *et al.*²⁶ explain it not by spin transport from the distant injector but by the Seebeck effect at the detector, which is warmed by the heat flow from the injector. We shall compare these two interpretations in Sec. IX.

We analyzed the role of dissipation in the superfluid spin transport using first the Landau–Lifshitz–Gilbert (LLG) theory with the Gilbert damping parameter. But we came to the conclusion that the Gilbert damping does not provide a proper description of dissipation processes in easy-plane ferromagnets. The Gilbert damping is described by a single parameter, which scales all dissipation processes independently from whether they do violate the spin conservation law, or do not. Meanwhile, the processes violating the spin conservation law, the Bloch spin relaxation in particular, originate from spin-orbit interaction and must be relativistically small as explained above. This requires the presence of a small factor in the intensity of the Bloch spin relaxation, which is absent in the Gilbert damping approach. So we determined the dissipation parameters from the Boltzmann equation for magnons scattered by defects. Dissipation is possible only in the presence of thermal magnons, and we developed the two-fluid theory for easy-plane ferromagnets similar to that in superfluid hydrodynamics for the clamped regime, when the gas of quasiparticles cannot freely drift without dissipation in the laboratory frame.

As mentioned above, in order to check the Landau criterion for superfluidity, one must calculate the spectrum of collective modes and check whether some modes have

negative energies. The Landau critical gradient is determined by easy-plane crystal anisotropy and was known qualitatively both for ferro- and antiferromagnets long ago.² For easy-plane ferromagnets the Landau critical gradient was recently determined quantitatively from the spin-wave spectrum in the analysis of ferromagnetic spin-1 BEC of cold atoms.¹⁵ But Cr_2O_3 , which was investigated in the experiment,²⁰ has no crystal easy-plane anisotropy, and an "easy plane" necessary for spin superfluidity is produced by an external magnetic field. The magnetic field should exceed the spin-flop field, above which magnetizations of sublattices in antiferromagnet are kept in a plane normal to the magnetic field. We analyze the magnon spectrum in the spin current states in this situation. The analysis has shown that the Landau critical gradient is determined by the gapped mode, but not by the Goldstone gapless mode as in the cases of easy-plane ferromagnets.

Within the two-fluid theory the role of spatial temperature variation was investigated. This variation produces the bulk Seebeck effect. But the effect is weak because it is proportional not to the temperature gradient, but to a higher (third) spatial derivative of the temperature.

The transient processes near the interface through which spin is injected were also discussed. Conversion from spin current of incoherent thermal magnons to coherent (superfluid) spin transport is among these processes. The width of the transient layer (healing length), where formation of the superfluid spin current occurs, can be determined by different scales at different condition. But at low temperatures it is apparently not less than the magnon mean-free-path.

In reality the decay of superfluid currents starts at values less than the Landau critical value via phase slips. In a phase slip event a vortex is nucleated and after nucleation moves across streamlines of a superfluid current. The difference in the spectrum of collective modes in ferro- and antiferromagnets leads to the difference in the structure of magnetic vortices. In the past magnetic vortices were investigated mostly in ferromagnets (see Ref. 15 and references therein). The present work analyzes a vortex in an antiferromagnet. The vortex core has a structure of skyrmion with sublattice magnetizations deviated from the direction normal to the magnetic field. At the same time inside the core the total magnetization has a component normal to the magnetic field. In the geometry of the Cr_2O_3 experiment this transverse magnetization creates surface magnetic charges at the point of the exit of the vortex line from the sample. Dipole stray magnetic fields produced by these charges hopefully can be used for detection of magnetic vortices experimentally.

Section II reminds the phenomenological model of Ref. 2 describing the spin diffusion and superfluid spin transport. Section III analyzes dissipation in the LLG theory with the Gilbert damping. It is argued that this theory predicts dissipation coefficients incompatible with the spin conservation law. Section IV reproduces the derivation of the spectrum of the collective spin mode and the Landau criterion in a spin current state of an easy-plane ferromagnet known before¹⁵. This is necessary for comparison with the spectrum of the collective spin modes and the Landau criterion in a spin current state of an easy-plane antiferromagnet derived in Sec. V. Thus, Sec. IV, as well as Sec. II, do not contain new results, but were added to the paper in order to make it self-sufficient and more readable. In Sec. VI we address two-fluid effects and dissipative parameters (spin diffusion and second viscosity coefficients) deriving them from the Boltzmann equation for magnons. The section also estimates the bulk Seebeck effect and shows that it is weak. Section VII analyzes the transient layer near the interface through which spin is injected and where the bulk superfluid spin current is formed. Various scales determining the width of this layer (healing length) are discussed. In Sec. VIII the skyrmion structure of the magnetic vortex in an antiferromagnets is investigated. The concluding Sec. IX summarizes the results of the work and presents some numerical estimations for the antiferromagnetic Cr_2O_3 investigated in the experiment.²⁰

II. SUPERFLUID SPIN TRANSPORT VS SPIN DIFFUSION

Here we remind the simple phenomenological model of spin transport suggested in Ref. 2 (see also more recent Refs. 5, 7, and 8). The equations of magnetodynamics are

$$\frac{dM_z}{dt} = -\boldsymbol{\nabla} \cdot \boldsymbol{J} - \frac{M'_z}{T_1},\tag{1}$$

$$\frac{d\varphi}{dt} = -\frac{\gamma M_z'}{\chi} + \zeta \nabla^2 \varphi.$$
⁽²⁾

Here χ is the magnetic susceptibility along the axis z, φ is the angle of rotation (spin phase) in the spin space around the axis z, and $M'_z = M_z - \chi H$ is a nonequilibrium part of the magnetization density along the magnetic field H parallel to the axis z. The time T_1 is the Bloch time of the longitudinal spin relaxation. The term $\propto \nabla^2 \varphi$ in Eq. (2) is an analog of the second viscosity in superfluid hydrodynamic.²⁷ The magnetization density M_z and the magnetization current J differ from the spin density and the spin current by sign and by the gyromagnetic factor γ . Nevertheless, we shall call the current Jthe spin current in order to stress its connection with spin transport. The total spin current $J = J_s + J_d$ consists of the superfluid spin current

$$\boldsymbol{J}_s = \mathcal{A} \boldsymbol{\nabla} \boldsymbol{\varphi}, \tag{3}$$

and the spin diffusion current

$$\boldsymbol{J}_d = -D\boldsymbol{\nabla}M_z. \tag{4}$$

The pair of the hydrodynamical variables (M_z, φ) is a pair of conjugate Hamiltonian variables analogous to

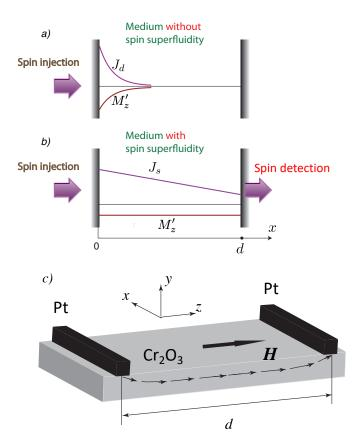


FIG. 1. Long distance spin transport. (a) Spin injection to a spin-nonsuperfluid medium. (b) Spin injection to a spinsuperfluid medium. (c) Geometry of the experiment by Yuan *et al.*²⁰. Spin is injected from the left Pt wire and flows along the Cr_2O_3 film to the right Pt wire, which serves as a detector. The arrowed dashed line shows a spin-current streamline. In contrast to (a) and (b), the spin current is directed along the same axis z as a magnetization parallel to the external magnetic field **H**.

the pair "particle density–superfluid phase" in superfluid hydrodynamics. $^{\rm 1}$

There are two kinds of spin transport illustrated in Fig. 1. In the absence of spin superfluidity $(\mathcal{A} = 0)$ there is no superfluid current. Equation (2) is not relevant, and Eq. (1) describes pure spin diffusion (Fig. 1a). Its solution, with the boundary condition that the spin current J_0 is injected at the interface x = 0, is

$$J = J_d = J_0 e^{-x/L_d}, \quad M'_z = J_0 \sqrt{\frac{T_1}{D}} e^{-x/L_d}, \quad (5)$$

where

$$L_d = \sqrt{DT_1} \tag{6}$$

is the spin-diffusion length. Thus the effect of spin injection exponentially decays at the scale of the spin-diffusion length.

On the other hand, if spin superfluidity is possible $(\mathcal{A} \neq 0)$, the spin precession equation (2) becomes rele-

vant. As a result of it, in a stationary state the magnetization M'_z cannot vary in space (Fig. 1b) since according to Eq. (2) the gradient $\nabla M'_z$ is accompanied by the linear in time growth of the gradient $\nabla \varphi$. The requirement of constant in space magnetization M_z is similar to the requirement of constant in space chemical potential in superfluids, or the electrochemical potential in superconductors. As a consequence of this requirement, spin diffusion current is impossible in the bulk since it is simply "short-circuited" by the superfluid spin current. Only in AC processes the oscillating spin injection can produce an oscillating bulk spin diffusion current coexisting with an oscillating superfluid spin current.

In the superfluid spin transport the spin current can reach the other boundary opposite to the boundary where spin is injected. We locate it at the plane x = d. As a boundary condition at x = d, one can use a phenomenological relation connecting the magnetization current with the magnetization: $J_s(d) = M'_z v_d$. This boundary condition was derived from the microscopic theory by Takei and Tserkovnyak⁷. Together with the boundary condition $J_s(0) = J_0$ at x = 0 this yields the solution of Eqs. (1) and (2):

$$M'_{z} = \frac{T_{1}}{d + v_{d}T_{1}}J_{0}, \quad J_{s}(x) = J_{0}\left(1 - \frac{x}{d + v_{d}T_{1}}\right).$$
(7)

Thus, the spin accumulated at large distance d from the spin injector slowly decreases as the inverse distance 1/d (Fig. 1a), in contrast to the exponential decay $\propto e^{-d/L_d}$ in the spin diffusion transport (Fig. 1b).

In Figs. 1a and 1b the spin flows along the axis x, while the magnetization and the magnetic field are directed along the axis z. In the geometry of the experiment of Yuan *et al.*²⁰ the spin flows along the magnetization axis z parallel to the magnetic field. This geometry is shown in Fig. 1c. The difference between two geometries is not essential if spin-orbit coupling is ignored. In this section we chose the geometry with different directions of the spin current and the magnetization in order to stress the possibility of the independent choice of axes in the spin and the configurational spaces. But in Sec. VIII addressing a vortex in an antiferromagnet we shall switch to the geometry of the experiment because in this case the difference between geometries is important.

III. DISSIPATION IN THE LLG THEORY

Let us compare the phenomenological theory of the previous section with the LLG theory taking into account dissipation. For ferromagnets the LLG equation is

$$\frac{d\boldsymbol{M}}{dt} = \gamma \left[\boldsymbol{H}_{eff} \times \boldsymbol{M} \right] + \frac{\alpha}{M} \left[\boldsymbol{M} \times \frac{d\boldsymbol{M}}{dt} \right], \qquad (8)$$

where α is the dimensionless Gilbert damping parameter and

$$\boldsymbol{H}_{eff} = -\frac{\delta \mathcal{H}}{\delta \boldsymbol{M}} = -\frac{\partial \mathcal{H}}{\partial \boldsymbol{M}} + \nabla_j \frac{\partial \mathcal{H}}{\partial \nabla_j \boldsymbol{M}}$$
(9)

is the effective field determined by the functional derivative of the hamiltonian \mathcal{H} . For a ferromagnet with uniaxial anisotropy the hamiltonian is

$$\mathcal{H} = \frac{GM_z^2}{2} + A\nabla_i \boldsymbol{M} \cdot \nabla_i \boldsymbol{M} - M_z H.$$
(10)

Here H is an external constant magnetic field parallel to the axis z, and the exchange constant A determines stiffness with respect to deformations of the magnetization field. The anisotropy parameter G > 0 coincides with the inverse susceptibility: $G = 1/\chi$.

For small α the LLG equation (8) is identical to the equation with the Landau–Lifshitz damping term:

$$\frac{1}{\gamma} \frac{d\boldsymbol{M}}{dt} = \left[\boldsymbol{M} \times \frac{\delta \mathcal{H}}{\delta \boldsymbol{M}} \right] + \frac{\alpha}{M} \left[\boldsymbol{M} \times \left[\boldsymbol{M} \times \frac{\delta \mathcal{H}}{\delta \boldsymbol{M}} \right] \right].$$
(11)

Since the absolute value M of the magnetization is a constant, one can describe the 3D magnetization vector M only by two Hamiltonian conjugate variables: the magnetization z component M_z and the angle φ of rotation around the z axis. Then the LLG theory yields two equations

$$\dot{M}_z = -\boldsymbol{\nabla} \cdot \boldsymbol{J}_s - \frac{\partial R}{\partial \mu},\tag{12}$$

$$\dot{\varphi} = -\gamma \mu + \frac{\partial R}{\partial (\boldsymbol{\nabla} \cdot \boldsymbol{J}_s)},\tag{13}$$

with the hamiltonian in new variables

$$\mathcal{H} = \frac{M_z^2}{2\chi} + \frac{AM_\perp^2 \nabla \varphi^2}{2} + \frac{AM^2 (\nabla M_z)^2}{2M_\perp^2} - M_z H. \quad (14)$$

Here $M_{\perp} = \sqrt{M^2 - M_z^2}$, and the spin "chemical potential" and the superfluid spin current are

$$\mu = \frac{\delta \mathcal{H}}{\delta M_z} = \frac{\partial \mathcal{H}}{\partial M_z} - \nabla_j \frac{\partial \mathcal{H}}{\partial \nabla_j M_z}, \quad \boldsymbol{J}_s = \gamma \frac{\partial \mathcal{H}}{\partial \boldsymbol{\nabla} \varphi}.$$
 (15)

The vector LLG equation (11) is identical to Eqs. (12) and (13) if the dissipation function is determined as

$$R = \frac{\alpha \gamma M_{\perp}^2}{2M} \mu^2 + \frac{\alpha M}{2M_{\perp}^2} \left(\boldsymbol{\nabla} \cdot \boldsymbol{J}_s \right)^2.$$
(16)

The phenomenological equations (1) and (2) follow from Eqs. (12) and (13) if one ignores products of gradients and dependence of the spin chemical potential on gradients $\nabla \varphi$ and ∇M_z in Eq. (13) assuming that $\mu \approx M'_z/\chi = M_z/\chi - \chi H$ and M_{\perp} in other terms is determined by its value $\sqrt{M^2 - \chi^2 H^2}$ in the equilibrium. But one cannot ignore the dependence of μ on the ∇M_z in the dissipation function because just the ∇M_z dependent term in the dissipation function is responsible for the spin diffusion current. Under these assumption one obtains Eqs. (1) and (2) with $\mathcal{A} = \gamma A M_{\perp}^2$, the equal spin diffusion and spin second viscosity coefficients,

$$D = \zeta = \alpha \gamma M A, \tag{17}$$

and the inverse Bloch relaxation time

$$\frac{1}{T_1} = \frac{\alpha \gamma M_\perp^2}{\chi M}.$$
(18)

In the analogy of magnetodynamics and superfluid hydrodynamics the magnetization M_z corresponds to the fluid density. In hydrodynamics the fluid density gradients are usually not taken into account in the hamiltonian since they become important only at small scales beyond the hydrodynamical approach. Similarly, one may delete the gradient term $\propto (\nabla M_z)^2$ in the hamiltonian. Indeed, the analysis of the magnon spectrum in Secs. IV and V shows the term $\propto (\nabla M_z)^2$ yields the quadratic correction $\propto k^2$ to the sound-like spectrum $\propto k$, which is not important for small wave vectors k. But as was just mentioned, within the concept of the Gilbert damping spin diffusion is impossible without ∇M_{z} -dependent term. The conclusion that the spin diffusion does not exist in the hydrodynamical limit looks bizarre. But this is not the only problem with the Gilbert damping in the LLG theory.

The Landau–Lifshitz theory of magnetism¹⁹ is based on the idea that the spin-orbit interaction, which violates the spin conservation law, is relativistically small compared to the exchange interaction because the former is inversely proportional to the speed of light. So the spin conservation law is not exact but it is a good approximation (see Sec. I). According to the Noether theorem the total spin is conserved if the hamiltonian is invariant with respect to rotations around the axis z. Most of results of the present paper assume the spin conservation law except for the inclusion of the relativistically small Bloch spin relaxation into the spin continuity equation (1) since it, however small, is essential for long-distance transport of spin. The spin conservation law forbids the dependence of the dissipation on the spin chemical potential. So this law is incompatible with the Gilbert damping in the LLG theory. Even if the spin conservation law is only approximate, one cannot expect that the same Gilbert parameter determines both the spin Bloch relaxation, which violates the conservation law, and other dissipation coefficients, which do not.

The conflict of the Gilbert damping with the spin conservation law can be repaired by deleting the first μ -dependent term in the dissipation function (16) and adding the term, which depends on the gradient $\nabla \mu$. The latter does not contradict the spin conservation law. We shall discuss the phenomenological model with this term within the two-fluid theory presented in Sec. VI.

The insufficiency of the LLG theory for description of dissipation was discussed before, but mostly at higher temperatures. It was suggested to replace of the LLG equation by the Landau–Lifshitz–Bloch equation, in which the Bloch longitudinal spin relaxation is present explicitly (see, e.g., Ref. 28 and references to earlier works therein). Our analysis shows that the problem exists also at low temperatures.

IV. COLLECTIVE MODES AND THE LANDAU CRITERION IN EASY-PLANE FERROMAGNETS

Now we are going to solve Eqs. (12) and (13) without dissipation terms. After substitution of explicit expressions for functional derivatives of the hamiltonian (14)the equations become

$$\frac{M_z}{\gamma} = -\boldsymbol{\nabla} \cdot (AM_\perp^2 \boldsymbol{\nabla} \varphi), \tag{19}$$

$$\frac{\dot{\varphi}}{\gamma} = -M_z \left(\frac{1}{\chi} - A(\nabla\varphi)^2 - \frac{AM^2(\nabla M_z)^2}{M_\perp^4}\right) + \frac{AM^2}{M_\perp^2} \nabla^2 M_z$$
(20)

Further in this section the angle variable θ will be introduced instead of the variable $M_z = M \sin \theta$. Let us consider a current state with constant gradient $\mathbf{K} = \nabla \varphi$ and constant magnetization

$$M_z = M \sin \theta = \frac{\chi H}{1 - \chi A K^2}.$$
 (21)

In order to derive the spectrum of collective modes, we consider weak perturbations Θ and Φ of this state: $\theta \rightarrow \theta + \Theta$, $\varphi \rightarrow \varphi + \Phi$. The equations of motion for them are Eqs. (19) and (20) linearized with respect to Θ and Φ :

$$\dot{\Theta} - 2\gamma M_z A \mathbf{K} \cdot \nabla \Theta = -\gamma A M \cos \theta \nabla^2 \Phi, \dot{\Phi} - 2\gamma M_z A \mathbf{K} \cdot \nabla \Phi = - \frac{\gamma M \cos \theta}{\chi} \left(1 - \chi A K^2 \right) \Theta + \gamma A M \cos \theta \nabla^2 \Theta.$$
(22)

For plane waves $\propto e^{i \mathbf{k} \cdot \mathbf{r} - i \omega t}$ these equations describe the gapless Goldstone mode with the spectrum:^{13,15}

$$(\omega + \boldsymbol{w} \cdot \boldsymbol{k})^2 = \tilde{c}_s^2 k^2.$$
(23)

Here

$$\tilde{c}_s = \sqrt{\frac{\chi}{\tilde{\chi}}} c_s^2, \tag{24}$$

$$\tilde{\chi} = \frac{\chi}{1 - \chi A \left(K^2 - \frac{M^2 k^2}{M_\perp^2} \right)},\tag{25}$$

and

$$c_s = \gamma M_\perp \sqrt{\frac{A}{\chi}} \tag{26}$$

is the spin-wave velocity in the ground state without any spin current. In this state the spectrum becomes

$$\omega = c_s k \sqrt{1 + \chi A \frac{M^2 k^2}{M_\perp^2}}.$$
(27)

The velocity

$$\boldsymbol{w} = 2\gamma M_z A \boldsymbol{K},\tag{28}$$

can be called Doppler velocity because its effect on the mode frequency is similar to the effect of the mass velocity on the mode frequency in a Galilean invariant fluid (Doppler effect). But our system is not Galilean invariant,¹³ and the gradient K is present also in the right-hand side of the dispersion relation (23).

In the long-wavelength limit magnons have the soundlike spectrum linear in k. Quadratic corrections $\propto k^2$ become important at $k \sim M_{\perp}/M\sqrt{\chi A}$ [see Eq. (27)]. These corrections emerge from the terms in the hamiltonian, which depend on ∇M_z . So the hydrodynamic approach is valid at scales exceeding

$$\xi_0 = \frac{M}{M_\perp} \sqrt{\chi A},\tag{29}$$

which can be called the coherence length, in analogy with the coherence length in the Gross–Pitaevskii theory for BEC. Also in analogy with BEC, the coherence length diverges at $M_{\perp} \rightarrow 0$, i.e., at the second-order phase transition from the easy-plane to the easy-axis anisotropy. The same scale determines the Landau critical gradient and the vortex core radius. Telling about hydrodynamics we bear in mind hydrodynamics of a perfect fluid without dissipation. Later in this paper we shall discuss hydrodynamics with dissipation. In this case the condition $k \ll 1/\xi_0$ is not sufficient, and an additional restriction on using hydrodynamics is determined by the mean-free path of magnons.

According to the Landau criterion, the current state becomes unstable at small k when k is parallel to w and the frequency ω becomes negative. This happens at the gradient K equal to the Landau critical gradient

$$K_c = \frac{M_{\perp}}{\sqrt{4M^2 - 3M_{\perp}}} \frac{1}{\sqrt{\chi A}} \sim \frac{1}{\xi_0}.$$
 (30)

Spin superfluidity becomes impossible at the phase transition to the easy-axis anisotropy $(M_{\perp} = 0)$. In the opposite limit of small $M_z \ll M$ the pseudo-Doppler effect is not important, and the Landau critical gradient K_c is determined from the condition that the spin-wave velocity \tilde{c}_s vanishes at small k:

$$K_c = \frac{1}{\sqrt{\chi A}} = \frac{\gamma M}{\chi c_s}.$$
(31)

Expanding the hamiltonian (14) with respect to weak perturbations Θ and Φ up to the second order one obtains the energy of the spin wave mode per unit volume,

$$E_{sw} = \frac{M_{\perp}\omega(\mathbf{k})}{\gamma\sqrt{\tilde{\chi}Ak}}|\Theta_k|^2, \qquad (32)$$

where $|\Theta_k|^2$ is the squared perturbation of the angle θ with the wave vector \mathbf{k} averaged over the wave period.

In the quantum theory the energy density E_{sw} corresponds to the magnon density

$$\frac{n(\boldsymbol{k})}{V} = \frac{E_{sw}}{\hbar\omega(\boldsymbol{k})} = \frac{M_{\perp}|\Theta_k|^2}{\hbar\gamma\sqrt{\chi}Ak},$$
(33)

where $n(\mathbf{k})$ is the number of magnons in the plane-wave mode with the wave vector \mathbf{k} and V is the volume of the sample. Summing over the whole \mathbf{k} space, the averaged squared perturbation is

$$\langle \Theta^2 \rangle = \sum_{\boldsymbol{k}} |\Theta_k|^2 = \frac{\hbar \gamma \sqrt{A}}{M_\perp} \int \sqrt{\tilde{\chi}} n(\boldsymbol{k}) k \frac{d_3 \boldsymbol{k}}{(2\pi)^3}.$$
 (34)

Further we proceed within the hydrodynamical approach neglecting quadratic corrections to the spectrum. There are quadratic in spin-wave amplitudes corrections to the spin superfluid current and to the spin chemical potential:

$$\boldsymbol{J}_s|_{sw} = -\gamma M_{\perp} A(M_{\perp} \langle \Theta^2 \rangle \boldsymbol{K} + 2M_z \langle \Theta \boldsymbol{\nabla} \Phi \rangle), \quad (35)$$

$$\mu|_{sw} = -A(M_z \langle (\nabla \Phi)^2 \rangle + 2M_\perp \mathbf{K} \cdot \langle \Theta \nabla \Phi \rangle). \quad (36)$$

Using Eq. (34) and the relation

$$\boldsymbol{\nabla}\Phi = \frac{\Theta}{\sqrt{\chi A}} \frac{\boldsymbol{k}}{\boldsymbol{k}},\tag{37}$$

which follows from the equations of motion (22), one obtains:

$$\boldsymbol{J}_{s}|_{sw} = -\frac{\chi^{2}\hbar c_{s}^{3}}{\gamma M_{\perp}^{2}} \int n(\boldsymbol{k}) \left(\boldsymbol{K} + \frac{2\gamma M_{z}}{\chi c_{s}} \frac{\boldsymbol{k}}{\boldsymbol{k}}\right) k \frac{d_{3}\boldsymbol{k}}{(2\pi)^{3}},$$
(38)

$$\mu|_{sw} = -\frac{\hbar c_s^2}{\gamma M_\perp^2} \int n(\mathbf{k}) \left(\frac{\gamma M_z}{\chi c_s} + \frac{2\mathbf{K} \cdot \mathbf{k}}{k}\right) k \frac{d_3 \mathbf{k}}{(2\pi)^3}.$$
(39)

V. COLLECTIVE MODES AND THE LANDAU CRITERION IN ANTIFERROMAGNETS

For ferromagnetic state of localized spins the derivation of the LLG theory from the microscopic Heisenberg model was straightforward.²⁹ The quantum theory of the antiferromagnetic state even for the simplest case of a two-sublattice antiferromagnet, which was widely used for Cr_2O_3 , is more difficult. This is because the state with constant magnetizations of two sublattices is not a well defined quantum-mechanical eigenstate.²⁹ Nevertheless, long time ago it was widely accepted to ignore this complication and to describe the long-wavelength dynamics by the LLG theory for two sublattices coupled via exchange interaction:³⁰

$$\frac{d\boldsymbol{M}_{i}}{dt} = \gamma \left[\boldsymbol{H}_{i} \times \boldsymbol{M}_{i} \right], \qquad (40)$$

where the subscript i = 1, 2 points out to which sublattice the magnetization M_i belongs, and

$$\boldsymbol{H}_{i} = -\frac{\delta \mathcal{H}}{\delta \boldsymbol{M}_{i}} = -\frac{\partial \mathcal{H}}{\partial \boldsymbol{M}_{i}} + \nabla_{j} \frac{\partial \mathcal{H}}{\partial \nabla_{j} \boldsymbol{M}_{i}} \qquad (41)$$

is the effective field for the *i*th sublattice determined by the functional derivative of the hamiltonian \mathcal{H} . For an isotropic antiferromagnet the hamiltonian is

$$\mathcal{H} = \frac{\boldsymbol{M}_1 \cdot \boldsymbol{M}_2}{\chi} + \frac{\boldsymbol{A}(\nabla_i \boldsymbol{M}_1 \cdot \nabla_i \boldsymbol{M}_1 + \nabla_i \boldsymbol{M}_2 \cdot \nabla_i \boldsymbol{M}_2)}{2} + A_{12} \nabla_j \boldsymbol{M}_1 \cdot \nabla_j \boldsymbol{M}_2 - \boldsymbol{H} \cdot (\boldsymbol{M}_1 + \boldsymbol{M}_2).(42)$$

In the uniform ground state without the magnetic field H the two magnetizations are antiparallel, $M_2 = -M_1$, and the total magnetization $M_1 + M_2$ vanishes. At $H \neq 0$ the sublattice magnetizations are canted, and in the uniform ground state the total magnetization is parallel to H:

$$\boldsymbol{m} = \boldsymbol{M}_1 + \boldsymbol{M}_2 = \chi \boldsymbol{H}. \tag{43}$$

The first term in the hamiltonian (42), which determines the susceptibility χ , originates from the exchange interaction between spins of two sublattices. This is the susceptibility normal to the staggered magnetization (antiferromagnetic vector) $\boldsymbol{L} = \boldsymbol{M}_1 - \boldsymbol{M}_2$. Since in the LLG theory absolute values of magnetizations \boldsymbol{M}_1 and \boldsymbol{M}_2 are fixed the susceptibility parallel to \boldsymbol{L} vanishes.

In the uniform state only the uniform exchange energy $\propto 1/\chi$ and the Zeeman energy (the first and the last terms) are present in the hamiltonian, which can be rewritten as

$$\mathcal{H} = -\frac{L^2 - m^2}{4\chi} - \boldsymbol{H} \cdot \boldsymbol{m} = -\frac{M^2}{\chi} + \frac{m^2}{2\chi} - mH_m, \quad (44)$$

where $H_m = -(\boldsymbol{H} \cdot \boldsymbol{m})/m$ is the projection of the magnetic field on the direction of the total magnetization \boldsymbol{m} . Minimizing the hamiltonian with respect to the absolute value of \boldsymbol{m} (at it fixed direction, i.e. at fixed H_m) one obtains

$$\mathcal{H} = -\frac{M^2}{\chi} - \frac{\chi H_m^2}{2} = -\frac{M^2}{\chi} - \frac{\chi H^2}{2} + \frac{\chi H_L^2}{2}, \quad (45)$$

where $H_L = -(\boldsymbol{H} \cdot \boldsymbol{L})/L$ is the projection of the magnetic field on the staggered magnetization \boldsymbol{L} . The first two terms are constant, while the last term plays the role of

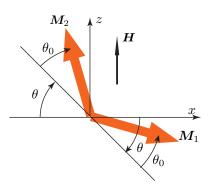


FIG. 2. Angle variables θ and θ_0 for the case when the both magnetizations are in the plane $xz \ (\varphi_0 = \varphi = 0)$.

the easy-plane anisotropy energy confining L in the plane normal to H. For H parallel to the axis z:

$$E_a = \frac{\chi H^2 L_z^2}{2L^2} = \frac{\chi H^2 \sin \theta}{2}.$$
 (46)

Here θ is the angle between the staggered magnetization L and the xy plane (see Fig. 2).

We introduce the pairs of angle variables θ_i , φ_i determining directions of the sublattice magnetizations:

$$M_{ix} = M \cos \theta_i \cos \varphi_i, \quad M_{iy} = M \cos \theta_i \sin \varphi_i, M_{iz} = M \sin \theta_i.$$
(47)

The equations of motion in the angle variables are

$$\frac{\cos \theta_i \dot{\theta}_i}{\gamma} = \frac{1}{M} \left(\frac{\partial \mathcal{H}}{\partial \varphi_i} - \nabla \frac{\partial \mathcal{H}}{\partial \nabla \varphi_i} \right),$$
$$\frac{\cos \theta_i \dot{\varphi}_i}{\gamma} = -\frac{1}{M} \left(\frac{\partial \mathcal{H}}{\partial \theta_i} - \nabla \frac{\partial \mathcal{H}}{\partial \nabla \theta_i} \right).$$
(48)

In the further analysis it is convenient to use other angle variables:

$$\theta_{0} = \frac{\pi + \theta_{1} - \theta_{2}}{2}, \quad \theta = \frac{\theta_{1} + \theta_{2} - \pi}{2}, \varphi_{0} = \frac{\varphi_{1} + \varphi_{2}}{2}, \quad \varphi = \frac{\varphi_{1} - \varphi_{2}}{2}.$$
(49)

In these variables the hamiltonian becomes

$$\mathcal{H} = -\frac{M^2}{\chi} (\cos 2\theta_0 \cos^2 \varphi - \cos 2\theta \sin^2 \varphi) - 2HM \cos \theta \sin \theta_0) + AM^2 [(1 + \cos 2\theta_0 \cos 2\theta) \frac{\nabla \varphi_0^2 + \nabla \varphi^2}{2} + \sin 2\theta_0 \sin 2\theta \nabla \varphi_0 \cdot \nabla \varphi + \nabla \theta_0^2 + \nabla \theta^2] + A_{12}M^2 \{(\cos 2\theta \sin^2 \varphi + \cos 2\theta_0 \cos^2 \varphi) (\nabla \theta_0^2 - \nabla \theta^2) - \frac{\cos 2\theta_0 + \cos 2\theta}{2} \cos 2\varphi (\nabla \varphi_0^2 - \nabla \varphi^2) + \sin 2\varphi [\sin 2\theta (\nabla \theta_0 \cdot \nabla \varphi_0 - \nabla \theta \cdot \nabla \varphi) + \sin 2\theta_0 (\nabla \theta \cdot \nabla \varphi_0 - \nabla \theta_0 \cdot \nabla \varphi)] \}$$
(50)

The polar angles θ for the staggered magnetization L and the canting angle θ_0 are shown in Fig. 2 for the case when the both magnetizations are in the plane xz ($\varphi_0 = \varphi = 0$).

In the uniform ground state $\theta = 0$, $\varphi = 0$, $m_z = 2M \sin \theta_0 = \chi H$, while the angle φ_0 is an arbitrary constant. Since we consider fields H weak compared to the exchange field, θ_0 is always small. In the state with constant current $\mathbf{K} = \nabla \varphi_0$ the magnetization along the magnetic field is

$$m_z = \frac{\chi H}{1 - \chi A_- K^2/2},$$
 (51)

where $A_{-} = A - A_{12}$.

In a weakly perturbed current state small but nonzero θ and φ appear. Also the angles θ_0 and φ_0 differ from their values in the stationary current state: $\theta_0 \to \theta_0 + \Theta$, $\varphi_0 \to \varphi_0 + \Phi$. Linearization of the nonlinear equations of motion with respect to weak perturbations Θ , Φ , θ , and φ yields decoupled linear equations for two pairs of variables (Θ, Φ) and (θ, φ) :

$$\frac{\Theta}{\gamma} - A_{-}m_{z}\boldsymbol{K}\cdot\boldsymbol{\nabla}\Theta = -A_{-}M_{\perp}\boldsymbol{\nabla}^{2}\Phi,$$
$$\frac{\dot{\Phi}}{\gamma} - A_{-}m_{z}\boldsymbol{K}\cdot\boldsymbol{\nabla}\Phi = -\left(1 - \frac{\chi A_{-}K^{2}}{2}\right)\frac{M_{\perp}}{\chi}\Theta$$
$$+\frac{(A + A_{12}\cos 2\theta_{0})}{\cos \theta_{0}}M\boldsymbol{\nabla}^{2}\Theta, (52)$$

$$\frac{\dot{\theta}}{\gamma} - A_{-}m_{z} \boldsymbol{K} \cdot \boldsymbol{\nabla}\theta$$

$$= 2\left(\frac{M}{\chi} + A_{12}MK^{2}\right)\varphi - A_{+}M\nabla^{2}\varphi,$$

$$\frac{\dot{\varphi}}{\gamma} - A_{-}m_{z}\cos\theta_{0}\boldsymbol{K} \cdot \nabla\varphi$$

$$= -(H\theta_{0} - A_{-}MK^{2})\theta + A_{-}M\nabla^{2}\theta \qquad (53)$$

For plane waves $\propto e^{i \mathbf{k} \cdot \mathbf{r} - i \omega t}$ Eq. (52) describes the gapless Goldstone mode with the spectrum:

$$(\omega + \gamma m_z A_- \mathbf{K} \cdot \mathbf{k})^2 = c_s^2 \left[1 - \frac{\chi A_- K^2}{2} + \frac{\chi (A + A_{12} \cos 2\theta_0) k^2}{2 \cos^2 \theta_0} \right] k^2.$$
(54)

Here

$$c_s = \gamma M_\perp \sqrt{\frac{2A_-}{\chi}} \tag{55}$$

is the spin-wave velocity in the ground state without spin current. Apart from quadratic corrections k^2 to the frequency, the gapless mode in an antiferromagnet does not differ from that in a ferromagnet, if one replaces in all expressions for the ferromagnet A by $A_{-}/2$ and the parameter M by 2M.

Equation (53) describes the gapped mode with the

spectrum

$$(\omega + \gamma m_z A_- \mathbf{K} \cdot \mathbf{k})^2 = \left[\frac{\gamma^2 m_z^2}{\chi^2} - c_s^2 (K^2 - k^2) \right] \\ \times \left(1 + \chi A_{12} K^2 + \frac{\chi A_+ k^2}{2} \right), (56)$$

where $A_{+} = A + A_{12}$. Without spin current and neglecting the term $\propto A_{+}k^{2}$ the spectrum is

$$\omega = \sqrt{\frac{\gamma^2 m_z^2}{\chi^2} + c_s^2 k^2}.$$
(57)

This spectrum determines a new correlation length

$$\xi = \frac{M}{H} \sqrt{\frac{2A_{-}}{\chi}} = \frac{c_s}{\gamma H},\tag{58}$$

which is connected with the easy-plane anisotropy energy (46) and determines the wave vector $k = 1/\xi$ at which the gap and the k dependent frequency become equal.

Applying the Landau criterion to the gapless mode one obtains the critical gradient $\sqrt{2/\chi A_-}$ similar to the value (31) obtained for a ferromagnet. But in contrast to a ferromagnet where the susceptibility χ is connected with weak anisotropy energy, in an antiferromagnet the susceptibility χ is determined by a much larger exchange energy and is rather small. As a result, in an antiferromagnet the gapless Goldstone mode becomes unstable at the very high value of K. But at much lower values of K the gapped mode becomes unstable. According to the spectrum (56), the gap in the spectrum vanishes at the critical gradient

$$K_c = \frac{1}{\xi} = \frac{\gamma H}{c_s} = \frac{\gamma m_z}{\chi c_s}.$$
(59)

VI. TWO-FLUID EFFECTS AND DISSIPATION FROM THE BOLTZMANN EQUATION FOR MAGNONS

Knowledge of the spectrum of collective modes allows to derive the dynamical equations for our system at finite temperatures. Dissipation is possible due to the presence of thermal magnons. Further we follow the procedure of the derivation of the two-fluid hydrodynamics in superfluids.³¹ We address the hydrodynamic limit when all parameters (M_z, \mathbf{K}, T) of the system slowly vary in space and time.

We shall focus on ferromagnets. The equilibrium Planck distribution of magnons in a ferromagnet with a small spin current $\propto \mathbf{K}$ is

$$n_{\boldsymbol{K}} = \frac{1}{e^{\hbar\omega(\boldsymbol{k})/T} - 1} \approx n_0(\omega_0) - \frac{2\chi c_s^2 M_z}{\gamma M_\perp^2} \frac{\partial n_0(\omega_0)}{\partial \omega_0} \boldsymbol{K} \cdot \boldsymbol{k},$$
(60)

where $\omega_0 = c_s k$ and

$$n_0(\omega_0) = \frac{1}{e^{\hbar\omega_0/T} - 1}$$
(61)

is the Planck distribution in the state without spin current.

In the theory of superfluidity the Plank distribution of phonons in general depends not only on density and superfluid velocity (analogs of our M_z and K) but also on the normal velocity, which characterizes a possible drift of the gas of quasiparticles with respect to the laboratory frame of coordinates. This drift is possible because of the Galilean invariance of superfluids. In our case the Galilean invariance is broken by possible interaction of magnons with defects, and in the equilibrium the drift of the quasiparticle gas is impossible. The case of broken Galilean invariance, when the normal velocity vanishes, was also investigated for superfluids in porous media or in very thin channels, when the Galilean invariance is broken by interaction with channel walls. It was called the clamped regime.^{32,33}

Substituting the Planck distribution (60) into Eqs. (38) and (39) one obtains the contribution of equilibrium magnons to the spin current and the spin chemical potential:

$$\begin{aligned} \boldsymbol{J}_{s}|_{eq} &= \gamma \frac{\partial \Omega}{\partial \boldsymbol{K}} = -\frac{\chi^{2} \hbar c_{s}^{3}}{\gamma M_{\perp}^{2}} \boldsymbol{K} \int_{0}^{\infty} n_{\boldsymbol{K}} k \frac{d_{3} \boldsymbol{k}}{(2\pi)^{3}} \\ &= -\frac{\pi^{2} \chi^{2} T^{4}}{30 \gamma M_{\perp}^{2} \hbar^{3} c_{s}} \boldsymbol{K} \left(1 + \frac{16 M_{z}^{2}}{3 M_{\perp}^{2}} \right), \quad (62) \end{aligned}$$

$$\mu|_{eq} = \frac{\partial\Omega}{\partial M_z} = \frac{\hbar c_s M_z}{M_\perp^2} \int n_0 k \frac{d_3 \mathbf{k}}{(2\pi)^3} = \frac{\pi^2 M_z T^4}{30\hbar^3 c_s^3 M_\perp^2},$$
(63)

where

$$\Omega = T \int \ln(1 - e^{-\hbar\omega(\mathbf{k})/T}) \frac{d_3 \mathbf{k}}{(2\pi)^3}.$$
 (64)

is the thermodynamical potential for the magnon Bosegas. The contribution (62) decreases the superfluid spin current at fixed phase gradient K, similarly to the decrease of the mass superfluid current after replacing the total mass density by the lesser superfluid density.

Yuan *et al.*²⁰ used in their experiment very thin film at low temperature, when de Broglie wavelength of magnons exceeds film thickness, and it is useful to give also the two-fluid corrections for a two-dimensional case. Repeating our calculations after replacing integrals $\int d_3 \mathbf{k}/(2\pi)^3$ by integrals $W \int d_2 \mathbf{k}/(2\pi)^2$, one obtains:

$$\left. \boldsymbol{J}_{s} \right|_{eq} = -\frac{\zeta(3)\chi^{2}T^{3}}{\pi W \gamma M_{\perp}^{2}\hbar^{2}} \boldsymbol{K} \left(1 + \frac{6M_{z}^{2}}{M_{\perp}^{2}} \right), \qquad (65)$$

$$\mu|_{eq} = \frac{\zeta(3)M_z T^3}{\pi W \hbar^2 c_s^2 M_\perp^2},$$
(66)

where the value of the Riemann zeta function $\zeta(3)$ is 1.202 and W is the film thickness.

Dissipation is connected with non-equilibrium corrections to the magnon distribution, which can be found from the Boltzmann equation. At low temperatures magnon-magnon interaction is weak and the meanfree-path for magnon-magnon interaction becomes much longer than the mean-free-path for scattering by defects simply because the number of magnons decreases when the temperature decreases. Then the main source of dissipation is scattering of magnons by defects. The Boltzmann equation with the collision term in the relaxationtime approximation is

$$\dot{n} + \frac{\partial \omega}{\partial \mathbf{k}} \cdot \boldsymbol{\nabla} n - \boldsymbol{\nabla} \omega \cdot \frac{\partial n}{\partial \mathbf{k}} = -\frac{n - n_{\mathbf{K}}}{\tau}.$$
 (67)

If parameters, which determine the magnon distribution function n, vary slowly in space and time one can substitute the equilibrium Planck distribution $n_{\mathbf{K}}$ into the lefthand side of the Boltzmann equation (67). This yields:

$$\frac{\partial n_0}{\partial \omega} \dot{\omega} + \frac{\partial n_0}{\partial T} \left(\dot{T} + \frac{\partial \omega}{\partial k} \cdot \boldsymbol{\nabla} T \right) = -\frac{n - n_0}{\tau}, \qquad (68)$$

We consider small gradients K when the difference between n_K and n_0 is not important. But weak dependence of ω on K is important at calculation of $\dot{\omega}$. One can see that at the constant temperature T in any stationary state the left-hand side vanishes, and there is no non-equilibrium correction to the magnon distribution. Correspondingly, there is no dissipation. This is one more illustration that stationary superfluid currents do not decay.

In non-stationary cases time derivatives are determined by the equations of motions. The equations of motion for M_z and K are not sufficient, and the equation of heat balance is needed for finding \dot{T} . In general the heat balance equation is rather complicated since it must take into account interaction of magnons with other subsystems, e. g., phonons. Instead of it we consider a simpler case, when magnons are not important in the heat balance, i.e., the temperature does not depend on magnon processes. In other words we consider the isothermal regime when $\dot{T} = 0$. But we allow slow temperature variation in space.

The temporal variation of the frequency ω emerges from slow temporal variation of M_z and K, and at small K

$$\dot{\omega} = \frac{\partial \omega}{\partial M_z} \dot{M}_z + \frac{\partial \omega}{\partial \mathbf{K}} \dot{\mathbf{K}} = -\frac{M_z}{M_\perp^2} \left(c_s k \dot{M}_z + \frac{2\chi c_s^2}{\gamma} \mathbf{k} \cdot \dot{\mathbf{K}} \right).$$
(69)

The partial derivatives $\partial \omega / \partial M_z$ and $\partial \omega / \partial K$ were determined from the spectrum (23), while the time derivatives of M_z and K were found from the linearized equations (19) and (20) assuming that $\nabla \varphi = K$ is small and ignoring gradients of M_z in the right-hand side of Eq. (20), which are beyond the hydrodynamical limit. Then

$$\dot{\omega} = \frac{M_z}{M_\perp^2} c_s^2 \left[\frac{\chi}{\gamma} c_s k \boldsymbol{\nabla} \cdot \boldsymbol{K} + 2(\boldsymbol{k} \cdot \boldsymbol{\nabla}) M_z \right].$$
(70)

Eventually the non-equilibrium correction to the magnon distribution function is

$$n' = n - n_0 = -\frac{M_z}{M_\perp^2} c_s \left[\frac{\chi c_s}{\gamma} k \boldsymbol{\nabla} \cdot \boldsymbol{K} + 2(\boldsymbol{k} \cdot \boldsymbol{\nabla}) M_z - \frac{M_\perp^2}{M_z T} (\boldsymbol{k} \cdot \boldsymbol{\nabla}) T \right] \tau \frac{\partial n}{\partial k}$$
(71)

Substituting n' into Eqs. (38 and (39) one obtains dissipation terms in the spin current and the spin chemical potential:

$$\boldsymbol{J}_{d} = -D\left(\boldsymbol{\nabla}M_{z} - \frac{1}{2T}\frac{M_{\perp}^{2}}{M_{z}}\boldsymbol{\nabla}T\right)\,dk,\qquad(72)$$

$$\mu_d = -\frac{\zeta}{\gamma} \boldsymbol{\nabla} \cdot \boldsymbol{K},\tag{73}$$

where

$$D = -\frac{2\chi\hbar c_s^3}{3\pi^2} \frac{M_0^2}{M_\perp^4} \int \tau \frac{\partial f}{\partial k} k^4 \, dk,$$

$$\zeta = -\frac{\chi\hbar c_s^3}{2\pi^2} \frac{M_0^2}{M_\perp^4} \int \tau \frac{\partial f}{\partial k} k^4 \, dk \tag{74}$$

In contrast to the LLG theory, D and ζ are not exactly equal. In addition to the spin diffusion current, the dissipative spin current J_d contains also the current proportional to the temperature gradient. This is the bulk Seebeck effect. Estimation of the integral in these expressions requires knowledge of possible dependence of the relaxation time τ on the energy. Under the assumption that τ is independent from the energy

$$D = \frac{8\pi^2 \tau \gamma^2 T^4 M_z^2}{45\hbar^3 c_s^3 M_\perp^2}, \quad \zeta = \frac{2\pi^2 \tau \gamma^2 T^4 M_z^2}{15\hbar^3 c_s^3 M_\perp^2}, \tag{75}$$

or for the two-dimensional case:

$$D = \frac{16\zeta(3)\tau\gamma^2 T^3 M_z^2}{3\pi W \hbar^2 c_s^2 M_\perp^2}, \quad \zeta = \frac{4\zeta(3)\tau\gamma^2 T^3 M_z^2}{\pi W \hbar^2 c_s^2 M_\perp^2}.$$
 (76)

Although in antiferromagnets the Landau critical gradient is connected with the gapped mode, at small phase gradients the gapless Goldstone mode has lesser energy, and at low temperatures most of magnons belong to this mode. Since the Goldstone modes in ferromagnets and antiferromagnets are similar, our estimation of dissipation coefficients for ferromagnets is valid also for antiferromagnets after replacing A by $A_{-}/2$ and M by 2M.

The microscopic analysis of this section agrees with the following phenomenological equations similar to the hydrodynamical equations for superfluids in the clamped regime:

$$\dot{M}_z = -\boldsymbol{\nabla} \cdot \boldsymbol{J}_s + \boldsymbol{\nabla} \frac{\partial R}{\partial \boldsymbol{\nabla} \mu},\tag{77}$$

$$\dot{\varphi} = -\gamma \mu + \frac{\partial R}{\partial (\boldsymbol{\nabla} \cdot \boldsymbol{J}_s)},\tag{78}$$

where the free energy is

$$F = \mathcal{H} + \Omega - TS,\tag{79}$$

and the dissipation function is given by

$$R = \frac{\chi D}{2} \boldsymbol{\nabla} \mu^2 - \frac{D}{2T} \frac{M_{\perp}^2}{M_z} \boldsymbol{\nabla} \mu \cdot \boldsymbol{\nabla} T + \frac{\zeta}{2\gamma A M_{\perp}^2} \left(\boldsymbol{\nabla} \cdot \boldsymbol{J}_s \right)^2.$$
⁽⁸⁰⁾

Now the spin chemical potential and the superfluid spin current are determined by derivatives of the free energy at fixed temperature:

$$\mu = \frac{\partial F}{\partial M_z}, \quad \boldsymbol{J}_s = \gamma \frac{\partial F}{\partial \boldsymbol{\nabla} \varphi}.$$
 (81)

In general the dissipation function contains also the term $\propto \nabla T^2$ responsible for the thermal conductivity. But it is important only for the heat balance equation, which is not considered here. In contrast to the LLG theory with the Gilbert damping, the dissipation function depend on $\nabla \mu$ but not on μ . Then the spin conservation law is not violated. At zero temperature Eqs. (77) and (78) are identical to Eqs. (1) and (2) assuming the relation $\mu = M_z/\chi - H$.

If the temperature does not vary in space the only temperature effect is a correction to the spin chemical potential. This does not affect the basic feature of superfluid spin transport: there is no gradient of the chemical potential in a stationary current state, and all dissipation processes are not effective except for the relativistically small spin Bloch relaxation. If there is spatial variation of temperature the spin chemical potential also varies in space. One can find its gradient by exclusion of $\nabla \cdot J_s$ from Eqs. (77) and (78):

$$\boldsymbol{\nabla}\boldsymbol{\mu} = \frac{\boldsymbol{\nabla}M_z}{\chi} = -\frac{D\zeta}{2\gamma^2 A M_z T} \boldsymbol{\nabla}(\boldsymbol{\nabla}^2 T). \tag{82}$$

Note that the spin chemical potential gradient is proportional not to the first but to the third spatial derivative of the temperature. The constant temperature gradient does not produce spatial variation of the chemical potential. This is an analog of the absence of thermoelectric effects proportional to the temperature gradients in superconductors.³⁴ Naturally the effect produced by higher derivatives of the temperature is weaker than produced by the first derivative.

The nonuniform correction to the spin chemical potential strongly depends on temperature. Assuming the T^4 dependence of the dissipation parameters D and ζ in Eq. (75) the coefficient before the temperature-gradient term in Eq. (82) is proportional to T^8 . Now the spin diffusion current $-\chi D \nabla \mu$ does not disappear in the equation (77) of continuity for the spin, but it is proportional to T^{12} .

Earlier Zhang and Zhang³⁵ used the Boltzmann equation for derivation of the spin diffusion coefficient and the Bloch relaxation time in an isotropic ferromagnet in a constant magnetic field. We derived the spin diffusion and the second viscosity coefficients in an easy-plane ferromagnet with different spin-wave spectrum. Two-fluid effects in easy-plane ferromagnets were investigated by Flebus *et al.*³⁶. They solved the Boltzmann equation using the equilibrium magnon distribution function with non-zero chemical potential of magnon (do not confuse it with the spin chemical potential introduced in the present paper). In contrast, we assumed complete thermalization of the magnon distribution when the magnon chemical potential vanishes. The thermalization assumption is questionable in the transient layer near the interface through which spin is injected, and in this layer the approach Flebus *et al.*³⁶ may become justified. The transient layer is discussed in the next section.

VII. TRANSIENT (HEALING) LAYER NEAR THE INTERFACE INJECTING SPIN

Injection of spin from a medium without spin superfluidity to a medium with spin superfluidity may produce not only a superfluid spin current but also a spin current of incoherent magnons. But at some distance from the interface between two media, which will be called the conversion healing length, the spin current of incoherent magnons (spin diffusion current) must inevitably transform to superfluid spin current, as we shall show now.

We return back to Eqs. (1) and (2) but now we neglect the relativistically small Bloch spin relaxation (the term $\propto 1/T_1$). In Sec. II we considered the stationary solution of the these equations with constant magnetization and absent spin diffusion current. But it is not the only stationary solution. Another solution is an evanescent mode $M'_z \propto \nabla \varphi \propto e^{-x/\lambda}$, where

$$\lambda = \sqrt{\frac{\chi D\zeta}{\gamma \mathcal{A}}} \tag{83}$$

is the conversion healing length. We look for superposition of two solutions, which satisfies the condition that the injected current J_0 transforms to the spin diffusion current, while the superfluid current vanishes at x = 0:

$$J_0 = -D\nabla M'_z(0), \ \nabla \varphi(0) = 0.$$
 (84)

This superposition is

$$M'_{z}(x) = M'_{z} + \frac{\lambda J_{0}}{D} e^{-x/\lambda}, \ \nabla \varphi(x) = \frac{J_{0}}{\mathcal{A}} (1 - e^{-x/\lambda}), \ (85)$$

where M'_z in the right-hand side is a constant magnetization far from the interface x = 0. Thus, at the length λ the spin diffusion current J_d drops from J_0 to zero, while the superfluid spin current grows from zero to J_0 and remains at larger distances constant.

Up to now the analysis of the transient surface layer was done under the assumption that the spin chemical potential μ is connected with the magnetization by a simple linear relation $\mu = M_z/\chi$, where χ is the magnetic susceptibility [see the paragraph after Eq. (16)]. However, the dissipation coefficients D and ζ decrease very sharply with temperature, and the conversion healing length eventually becomes much smaller than the scale ξ_0 [see Eq. (29)], when the dependence of the free energy and the chemical potential on the gradients ∇M_z becomes important. Repeating the analysis for the general case of μ dependent on M_z and ∇M_z one obtains Eqs. (1), (2), and (85) again but with the magnetization M'_z replaced by $\chi \mu'$, where μ' is the deviation of μ from its value in the bulk outside the transient layer.

Transformation of the injected incoherent magnon spin current to the superfluid spin current is not the only transient process near the interface between a spin-superfluid and a non-spin-superfluid medium. Even in the absence of spin current the interface may affect the equilibrium magnetic structure. For example, the interface can induce anisotropy different from easy-plane anisotropy in the bulk. Then the crossover from surface to bulk anisotropy occurs at the healing length of the order of the correlation length ξ_0 determined by Eq. (29) in ferromagnets, or the correlation length ξ determined by Eq. (58) in antiferromagnets. The similar healing length was suggested for ferromagnets by Takei and Tserkovnyak⁷ and for antiferromagnets by Takei *et al.*⁸ although using different arguments.

The expression (83) for λ was derived within hydrodynamics with dissipation. At distances shorter than the mean-free path incoherent magnons are in the ballistic regime and cannot converge to the superfluid current, since conversion is impossible without dissipation. Altogether this means that the real healing length at which the bulk superfluid spin current state is formed cannot be less than the longest from three scales: λ , ξ_0 , and the magnon mean-free path $c_s \tau$. Apparently at low temperatures and weak magnetization M_z the latter is the longest one from three scales. On the other hand, close to the phase transition to the easy-axis anisotropy ($M_z = M$) the coherence length ξ_0 diverges and becomes the longest scale.

Solving the Boltzmann equation we assumed complete thermalization of the magnon distribution. At low temperatures when magnon-magnon interaction is weak the length at which thermalization occurs essentially exceeds the mean-free path on defects. It could be that the healing length would grow up to the thermalization length. This requires a further analysis.

VIII. MAGNETIC VORTEX IN AN EASY-PLANE ANTIFERROMAGNET

Let us consider structure of an axisymmetric vortex in an antiferromagnet with one quantum of circulation of the angle φ_0 of rotation around the vortex axis. Now we consider the geometry of the experiment²⁰ when the magnetic field \boldsymbol{H} (the axis z) is in the film plane. The vortex axis is the axis y normal to the film plane (Fig, 3a).

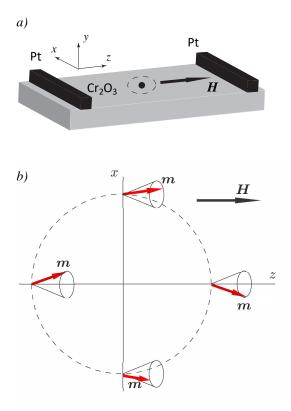


FIG. 3. Precession of magnetization \boldsymbol{m} around the direction of the magnetic field \boldsymbol{H} along the path around the vortex axis. a) The geometry of the experiment²⁰ with the magnetic field (the axis z) in the plane of the Cr₂O₃ film. The vortex axis is normal to the film (the axis y). b) Precession of the magnetization \boldsymbol{m} is shown in the plane xz (the plane of the film). The path around the vortex axis (dashed lines) is inside the vortex core where the total magnetization is not parallel to \boldsymbol{H} ($\theta \neq 0$).

The azimuthal component of the angle φ_0 gradient is

$$\nabla \varphi_0 = \frac{1}{r}.\tag{86}$$

At the same time $\varphi = 0$ and θ_0 is small. Then the hamiltonian (50) transforms to

$$\mathcal{H} = \frac{2M^2}{\chi}\theta_0^2 - 2HM\cos\theta\theta_0 + A_-M^2\left(\frac{\cos^2\theta}{r^2} + \nabla\theta^2\right).$$
(87)

Minimization with respect to small θ_0 yields

$$\theta_0 = \frac{\chi H \cos \theta}{2M},\tag{88}$$

and finally the Hamiltonian is

$$\mathcal{H} = \frac{-\chi H^2 \cos^2 \theta}{2} + A_- M^2 \left(\frac{\cos^2 \theta}{r^2} + \nabla \theta^2\right).$$
(89)

The Euler–Lagrange equation for this hamiltonian describes the vortex structure in polar coordinates:

$$\frac{d^2\theta}{dr^2} + \frac{1}{r}\frac{d\theta}{dr} - \frac{\sin 2\theta}{2}\left(\frac{1}{\xi^2} - \frac{1}{r^2}\right) = 0, \qquad (90)$$

13

where the correlation length ξ is given by Eq. (58) and determines the size of the vortex core.

The vortex core has a structure of a skyrmion, in which the total weak magnetization deviates from the direction of the magnetic field H ($\theta \neq 0$). The component of magnetization transverse to the magnetic field is

$$m_{\perp} = \frac{\gamma H \sin 2\theta}{2}.$$
 (91)

The transverse magnetization creates stray magnetic fields at the exit of the vortex line from the sample. Figure 3 shows variation of the magnetization inside the core along the path around the vortex axis parallel to the axis y. Along the path the magnetization m revolves around the direction of the magnetic field forming a cone. The precession in space creates an oscillating y component of magnetization $m_y = m_{\perp}(r) \sin \phi$, where ϕ is the azimuthal angle at the circular path around the vortex line. This produces surface magnetic charges $4\pi m_y$ at the exit of the vortex to the boundary separating the sample from the vacuum. These charges generate the curl-free stray field $\mathbf{h} = \nabla \psi$. At distances from the vortex exit point much larger that the core radius the stray field is a dipole field with the scalar potential

$$\psi(\mathbf{R}) = \frac{\pi \chi H}{2} \frac{(\mathbf{R} \cdot \mathbf{n})}{R^3} \int_0^\infty \sin 2\theta(r) r^2 dr$$
$$= 1.2\pi \chi H \xi^3 \frac{(\mathbf{R} \cdot \mathbf{n})}{R^3} = \frac{1.2\pi \chi c_s^3}{\gamma^3 H^2} \frac{(\mathbf{R} \cdot \mathbf{n})}{R^3}.$$
(92)

Here $\mathbf{R}(x, y, z)$ is the position vector with the origin in the vortex exit point and \mathbf{n} is a unit vector in the plane xz along which the surface charge is maximal ($\phi = \pi/2$). In our model the direction of \mathbf{n} is arbitrary, but it will be fixed by spin-orbit interaction or crystal magnetic anisotropy violating invariance with respect to rotations around the axis z. These interactions were ignored in our model. In principle, the stray field can be used for detection of vortices nucleated at spin currents approaching the critical value.

IX. DISCUSSION AND SUMMARY

The paper analyzes the role of dissipation in the longdistance superfluid spin transport. The superfluid spin transport does not require a gradient of the spin chemical potential (as the electron supercurrent in superconductors does not require a gradient of the electrochemical potential). As result of it, mechanisms of dissipation are suppressed except for weak Bloch spin relaxation. Other dissipation mechanisms affect the spin transport only at the transient (healing) layer close to the interface through which spin is injected, or in non-stationary processes. The dissipation parameters (spin diffusion and second viscosity coefficient) were determined from the LLG theory with the Gilbert damping parameter. We argue that the Gilbert damping is not able to properly describe dissipation in easy-plane magnetic insulators. Describing the whole dissipation by a single Gilbert parameter one cannot differentiate between strong processes connected with high exchange energy (e.g., spin diffusion) and weak processes connected with spin-orbit interaction (Bloch spin relaxation), which violate the spin conservation law. Therefore the dissipation parameters were determined from the Boltzmann equation for magnons scattered by defects. The phenomenological model similar to the superfluid two-fluid hydrodynamics was suggested.

The paper calculates the Landau critical spin phase gradient when the easy-plane topology of the magnetic order parameter in an antiferromagnet is provided not by crystal magnetic anisotropy but by an external magnetic field. This was the case realized in the experiment by Yuan *et al.*²⁰. For this goal it was necessary to derive the spin wave spectrum in spin current states. The Landau instability destroying spin superfluidity sets on not in the Goldstone gapless mode as in easy-plane ferromagnets but in the gapped mode, despite that at small spin currents the latter has energy larger than the Goldstone mode.

The paper investigates formation of the superfluid spin current in the transient (healing) layer near the interface through which spin is injected. The width of this layer (healing length) is determined by processes of dissipation, and at low temperatures can reach the scale of relevant mean-free paths of magnons including those at which the magnon distribution is thermalized.

The structure of the magnetic vortex in the geometry of the experiment on Cr_2O_3 is investigated. In the vortex core there is a magnetization along the vortex line, which is normal to the magnetic field. This magnetization produces magnetic charges at the exit of the vortex line from the sample. The magnetic charges create a stray dipole magnetic field, which probably can be used for detection of vortices.

Within the two-fluid theory the paper investigates the role of the temperature variation in space on the superfluid spin transport. This is important because in the experiment of Yuan et al.²⁰ the spin is created in the Pt injector by heating (the Seebeck effect). Thus the spin current to the detector is inevitably accompanied by heat flow. The temperature variation produces the bulk Seebeck effect, which is estimated to be rather weak at low temperatures. However, it was argued²⁶ that probably Yuan et al.²⁰ detected a signal not from spin coming from the injector but from spin produced by the Seebeck effect at the interface between the heated antiferromagnet and the Pt detector. Such effect has already been observed for antiferromagnet Cr_2O_3 .³⁷ If true Yuan *et al.*²⁰ observed not long-distance spin transport but long-distance heat transport. It is not supported by the fact that Yuan et al. observed a threshold for superfluid spin transport at low intensity of injection, when according to the theory⁵ violation of the approximate spin conservation law becomes essential. Investigation of superfluid spin transport at low-intensity injection is more difficult both for theory and the experiment. But the existence of the threshold

is supported by extrapolation of the signal dependence on high-intensity injection to low-intensity injection. According to the experiment, the signal at the detector is not simply proportional to the squared electric current j^2 responsible for the Joule heating in the injector, but to $j^2 + a$. The offset *a* is evidence of the threshold. Similarly the offset of *IV* curves in type II superconductors determines the critical current for depinning. With all that said, the heat-transport interpretation cannot be ruled out and deserves further investigation. According to this interpretation, one can see the signal observed by Yuan *et al.*²⁰ at the detector even if the Pt injector is replaced by a heater, which produces the same heat but no spin. An experimental check of this prediction would confirm or reject the heat-transport interpretation.

Let us make some numerical estimations for Cr₂O₃ using the formulas of the present paper. It follows from neutron scattering data³⁸ that the spin-wave velocity is $c_s = 8 \times 10^5$ cm/sec. According to Foner³⁹, the magnetization of sublattices is M = 590 G and the magnetic susceptibility is $\chi = 1.2 \times 10^{-4}$. Then the total magnetization $m_z = \chi H$ in the magnetic field H = 9 T used

- ¹ B. I. Halperin and P. C. Hohenberg, Phys. Rev. B **188**, 898 (1968).
- ² E. B. Sonin, Zh. Eksp. Teor. Fiz. **74**, 2097 (1978), [Sov. Phys.-JETP, **47**, 1091–1099 (1978)].
- ³ E. B. Sonin, Usp. Fiz. Nauk **137**, 267 (1982), [Sov. Phys.-Usp., **25**, 409 (1982)].
- ⁴ Y. Bunkov, in *Progress of Low Temperature Physics*, Vol. 14, edited by W. P. Halperin (Elsevier, 1995) p. 68.
- ⁵ E. B. Sonin, Adv. Phys. **59**, 181 (2010).
- ⁶ Y. M. Bunkov and G. E. Volovik, "Novel superfluids," (Oxford University Press, 2013) Chap. IV, pp. 253–311.
- ⁷ S. Takei and Y. Tserkovnyak, Phys. Rev. Lett. **112**, 227201 (2014).
- ⁸ S. Takei, B. I. Halperin, A. Yacoby, and Y. Tserkovnyak, Phys. Rev. B **90**, 094408 (2014).
- ⁹ H. Chen and A. H. MacDonald, in Universal themes of Bose-Einstein condensation, edited by N. Proukakis, D. Snoke, and P. Littlewood (Cambridge University Press, 2017) Chap. 27, pp. 525–548, arXiv:1604.02429.
- ¹⁰ C. Sun, T. Nattermann, and V. L. Pokrovsky, Phys. Rev. Lett. **116**, 257205 (2016).
- ¹¹ E. B. Sonin, Phys. Rev. B **95**, 144432 (2017).
- ¹² J. Armaitis and R. A. Duine, Phys. Rev. A **95**, 053607 (2017).
- ¹³ E. Iacocca, T. J. Silva, and M. A. Hoefer, Phys. Rev. Lett. 118, 017203 (2017).
- ¹⁴ A. Qaiumzadeh, H. Skarsvåg, C. Holmqvist, and A. Brataas, Phys. Rev. Lett. **118**, 137201 (2017).
- ¹⁵ E. B. Sonin, Phys. Rev. B **97**, 224517 (2018).
- ¹⁶ P. W. Anderson, in *Quantum Fluids*, edited by D. F. Brewer (North–Holand, Amsterdam, 1966) pp. 146–171.
- ¹⁷ Y. M. Bunkov, E. M. Alakshin, R. R. Gazizulin, A. V. Klochkov, V. V. Kuzmin, V. S. L'vov, and M. S. Tagirov, Phys. Rev. Lett. **108**, 177002 (2012).
- ¹⁸ D. A. Bozhko, A. A. Serga, P. Clausen, V. I. Vasyuchka,

in the experiment is about 10 G, and the canting angle $\theta_0 = m_z/2M \approx 0.01$ is small as was assumed in our analysis. For the gyromagnetic ratio $\gamma = 1.76 \times 10^{11}$ rad/T sec and the temperature 2 K in the experiment the Gilbert damping parameter according to Eq. (75) is $\alpha \approx 1.6 \times 10^5 \tau$ where τ is in seconds. The correlation length (58), which determines vortex core radius, is about $\xi \approx 0.5 \times 10^{-6}$ cm. The stray magnetic fields produced by magnetic charges at the exit of the vortex line from the sample is $10(\xi^3/R^3)$ G, where R is the distance from the vortex exit point. The task to detect such fields does not look easy, but hopefully within possibilities of modern experimental technique.

ACKNOWLEDGMENTS

I thank Eugene Golovenchits, Wei Han, Mathias Kläui, Romain Lebrun, Alireza Qaiumzadeh, Victoria Sanina, So Takei, and Yaroslav Tserkovnyak for fruitful discussions and comments.

- F. Heussner, G. A. Melkov, A. Pomyalov, V. S. L'vov, and B. Hillebrands, Nat. Phys. **12**, 1057 (2016).
- ¹⁹ L. D. Landau and E. M. Lifshitz, *Electrodynamics of con*tinuum media (Pergamon Press, 1984).
- ²⁰ W. Yuan, Q. Zhu, T. Su, Y. Yao, W. Xing, Y. Chen, Y. Ma, X. Lin, J. Shi, R. Shindou, X. C. Xie, and W. Han, Sci. Adv. 4, eaat1098 (2018).
- ²¹ A. S. Borovik-Romanov, Y. Bunkov, V. V. Dmitriev, and Y. Mukharskii, Pis'ma Zh. Eksp. Teor. Fiz. **45**, 98 (1987), [JETP Lett. **45**, 124–128 (1987)].
- ²² S. O. Demokritov, V. E. Demidov, O. Dzyapko, G. A. Melkov, A. A. Serga, B. Hillebrands, and A. N. Slavin, Nature **443**, 430 (2006).
- ²³ E. B. Sonin, J. Phys. Conf. Ser. **969**, 012116 (2018).
- ²⁴ P. Stepanov, S. Che, D. Shcherbakov, J. Yang, R. Chen, K. Thilahar, G. Voigt, M. W. Bockrath, D. Smirnov, K. Watanabe, T. Taniguchi, R. K. Lake, Y. Barlas, A. H. MacDonald, and C. N. Lau, Nat. Phys. **14**, 907 (2018).
- ²⁵ J. Shi, P. Zhang, D. Xiao, and Q. Niu, Phys. Rev. Lett. 96, 076604 (2006).
- ²⁶ R. Lebrun, A. Ross, S. A. Bender, A. Qaiumzadeh, L. Baldrati, J. Cramer, A. Brataas, R. A. Duine, and M. Kläui, Nature **561**, 222 (2018).
- ²⁷ E. B. Sonin, Dynamics of quantised vortices in superfluids (Cambridge University Press, 2016).
- ²⁸ P. Nieves, D. Serantes, U. Atxitia, and O. Chubykalo-Fesenko, Phys. Rev. B **90**, 104428 (2014).
- ²⁹ L. D. Landau and E. M. Lifshitz, *Statistical physics. Part II* (Pergamon Press, 1980).
- ³⁰ F. Keffer and C. Kittel, Phys. Rev. **85**, 329 (1951).
- ³¹ I. M. Khalatnikov, An introduction to the theory of superfluidity (Perseus Publishing, Cambridge, 2000).
- ³² K. Atkins, Phys. Rev. **113**, 962 (1959).
- ³³ A. Hartog and H. van Beelen, Physica B **100**, 297 (1980).
- ³⁴ V. L. Ginzburg and G. F. Zharkov, Usp. Fiz. Nauk **125**,

- 19 (1978), [Sov. Phys. Usp., 21, 381–404 (1978)].
 ³⁵ S. S.-L. Zhang and S. Zhang, Phys. Rev. Lett. 109, 096603 (2012).
- ^{(2012).}
 ³⁶ B. Flebus, S. A. Bender, Y. Tserkovnyak, and R. A. Duine, Phys. Rev. Lett. **116**, 117201 (2016).
 ³⁷ S. Seki, T. Ideue, M. Kubota, Y. Kozuka, R. Takagi,

M. Nakamura, Y. Kaneko, M. Kawasaki, and Y. Tokura, ^{NI} Ivakandra, F. Rahcao, M. Rawasaki, and F.
 ^{Phys.} Rev. Lett. **115**, 266601 (2015).
 ³⁸ E. Samuelsen, Physics Letters A **26**, 160 (1968).
 ³⁹ S. Foner, Phys. Rev. **130**, 183 (1963).