Modular S_3 invariant flavor model in SU(5) GUT

Tatsuo Kobayashi 1 , Yusuke Shimizu 2 , Kenta Takagi 2 , Morimitsu Tanimoto 3 , Takuya H. Tatsuishi 1

¹Department of Physics, Hokkaido University, Sapporo 060-0810, Japan

²Graduate School of Science, Hiroshima University, Higashi-Hiroshima 739-8526

³Department of Physics, Niigata University, Niigata 950-2181

Abstract

We present a flavor model with the S_3 modular invariance in the framework of SU(5) GUT. The S_3 modular forms of weights 2 and 4 give the quark and lepton mass matrices with a common complex parameter, the modulus τ . The GUT relation of down-type quarks and charged leptons is imposed by the VEV of adjoint 24-dimensional Higgs multiplet in addition to the VEVs of 5 and $\bar{5}$ Higgs multiples of SU(5). The observed CKM and PMNS mixing parameters as well as the mass eigenvalues are reproduced properly. We discuss the leptonic CP phase and the effective mass of the neutrinoless double beta decay with the sum of neutrino masses.

1 Introduction

The standard model (SM) was well established by the discovery of the Higgs boson. The SM, however, does not answer a fundamental question about the origin of flavor structure. In order to understand the origin of the flavor structure, many works have addressed to the discrete groups for flavors. The S_3 group was used in early models of quark masses and mixing angles [1,2]. This group was also studied to explain the large mixing angle [3] in the oscillation of atmospheric neutrinos [4]. After the discovery of the neutrino oscillations, the discrete symmetries of flavors have been developed to reproduce observed lepton mixing angles [5–13].

Superstring theory with certain compactifications can lead to non-Abelian discrete flavor symmetries. (See, e.g., [14–20].) The torus and orbifold compactifications have the modular symmetry of the modulus parameter. The flavors of both quarks and leptons transform non-trivially under the modular transformation [21–26]. In this sense, the modular symmetry is a non-Abelian discrete flavor symmetry. Yukawa couplings as well as other couplings depend on the moduli parameters in four-dimensional low-energy effective field theory derived from superstring theory. Each coupling therefore transforms non-trivially under the modular symmetry, which is an important difference from the conventional flavor symmetries.

The modular group includes S_3 , A_4 , S_4 , and A_5 as its finite subgroups [27]. An attractive flavor model has been put forward based on the $\Gamma_3 \simeq A_4$ modular group [28]. This work stimulates model buildings based on $\Gamma_2 \simeq S_3$ [29], $\Gamma_4 \simeq S_4$ [30] and $\Gamma_5 \simeq A_5$ [31]. Phenomenological discussions of the neutrino flavor mixing have been presented based on A_4 [32, 33], S_4 [34] and A_5 [35] modular groups. In particular, the comprehensive analysis of the A_4 modular group has provided a distinct prediction of the neutrino mixing angles and the CP violating phase [33]. The applications of the modular symmetry begin to develop in quark and lepton flavors. The A_4 modular symmetry also has been applied to the SU(5) grand unified theory (GUT) of quarks and leptons [36], while the residual symmetry of the A_4 modular symmetry has been investigated phenomenologically [37]. The modular forms for $\Delta(96)$ and $\Delta(384)$ were also constructed [38], and the extension of the traditional flavor group is discussed with modular symmetries [39]. Moreover, multiple modular symmetries are proposed as the origin of flavor [40]. The modular invariance has been also studied combined with the generalized CP symmetries for theories of flavors [41]. The quark mass matrix has been discussed in the S_3 and A_4 modular symmetries as well [42,43]. Besides mass matrices of the quarks and leptons, related topics such as the baryon number violation [42], the dark matter [44], radiatively induced neutrino masses [45], and the modular symmetry anomaly [46] have been discussed.

Among them, the unification of quark and lepton flavors based on the modular symmetry is an important work in the standpoint of the quark-lepton unification [36,47] since the modulus τ is common in both quarks and leptons. In this paper, we construct S_3 flavor model with modular invariance in the framework of SU(5) GUT and discuss the Dirac CP violating phases in both quark and lepton sectors as well as the neutrino masses and mixing, the effective neutrino mass of the neutrinoless double beta decay, and Majorana CP violating phases. We consider a

six-dimensional compact space X^6 in addition to our four-dimensional spacetime in superstring theory. Suppose that the six-dimensional compact space has some constituent spaces and they include a two-dimensional compact space X^2 . Note that X^2 can have geometrical symmetry such as the modular symmetry. The quark mixing and lepton mixing are explained by a single flavor symmetry originated from X^2 . The modular forms for quark and lepton sectors are the same and determined by a common value of τ in our setup. The other four-dimensional part of X^6 may contribute to an overall factor of Yukawa couplings, but not to their ratios.

We assume the S_3 modular symmetry for flavors of quarks and leptons since it is the minimal non-Abelian discrete symmetry. Furthermore, we assume SU(5) GUT as a first step to build a realistic flavor model with the modular invariance for both quarks and leptons. It is emphasized that the vacuum expectation value (VEV) of 24-dimensional adjoint Higgs multiplet H_{24} makes a difference between mass eigenvalues of down-type quarks and charged leptons. Our mass matrices reproduce the observed Cabibbo-Kobayashi-Maskawa (CKM) and Pontecorvo-Maki-Nakagawa-Sakata (PMNS) parameters successfully. We predict the leptonic CP violation phase and the effective mass of the neutrinoless double beta decay versus the sum of neutrino masses, respectively.

This paper is composed as follows. In section 2, we present our SU(5) GUT model with the finite modular symmetry $\Gamma_2 \simeq S_3$. In section 3, we present numerical analyses of our model. Section 4 is devoted to a summary. Appendix A shows the modular forms of S_3 briefly and appendix B presents relevant parameters in the lepton flavor mixing.

2 Quark and lepton mass matrices in SU(5) GUT

Let us present our framework in supersymmetric (SUSY) SU(5) GUT. Matter fields can be accommodated in the $\bar{F}=5$ and T=10 representations as

$$F(\bar{\mathbf{5}}) = \begin{pmatrix} d_1^c \\ d_2^c \\ d_3^c \\ e \\ -\nu \end{pmatrix}_L, \quad T(\mathbf{10}) = \begin{pmatrix} 0 & u_3^c & -u_2^c & u_1 & d_1 \\ -u_3^c & 0 & u_1^c & u_2 & d_2 \\ u_2^c & -u_1^c & 0 & u_3 & d_3 \\ -u_1 & -u_2 & -u_3 & 0 & e^c \\ -d_1 & -d_2 & -d_3 & -e^c & 0 \end{pmatrix}_L, \tag{1}$$

where subscripts 1, 2, 3 denote the quark colors, the superscript c denote CP-conjugated fermions, and the flavor indices are omitted. In addition, we introduce the right-handed neutrinos $N_i^c(i=1,2,3)$, which are SU(5) singlets. We present the charge assignments of superfields for SU(5) gauge group, S_3 flavor symmetry and modular weights in Table 1 where the subscript i of F_i and T_i denotes the i-th family. An adjoint representation of scalars H_{24} breaks the SU(5) gauge symmetry and leads to the mass differences among quarks and charged leptons. The electroweak breaking of the SM is realized by a $5(\bar{5})$ of Higgs, $H_5(H_{\bar{5}})$ which also contribute to the fermion mass matrices. These Higgs multiplets are listed in Table 1. It also presents the modular forms of weights 2 and 4 we use.

	$T_{1,2}$	T_3	$F_{1,2}$	F_3	$N_{1,2}^{c}$	N_3^c	H_5	$H_{ar{5}}$	H_{24}	$Y_{2}^{(2)}$	$Y_{1}^{(4)}, Y_{2}^{(4)}$
SU(5)	10	10	$\bar{5}$	$\bar{5}$	1	1	5	$\bar{5}$	24	1	1
S_3	2	1'	2	1'	1	1'	1	1	1	2	1, 2
weight	-2	0	-2	0	0	0	0	0	0	2	4

Table 1: The charge assignments of SU(5), S_3 and weight for superfields and modular forms. The subscript i of F_i and T_i denotes the i-th family.

For Yukawa interactions, the S_3 modular invariant superpotential is written as

$$w = w_{10} + w_{10.\bar{5}} + w_{\nu} , \qquad (2)$$

where three terms of r.h.s. lead to the mass terms of up-type quarks, down-type quarks and charged leptons, and neutrinos, respectively. The up-type quark mass matrix is derived from w_{10} , which is explicitly given as:

$$w_{10} = (\alpha_1' Y_1^{(4)} + \alpha_2' Y_2^{(4)}) T_{1,2} T_{1,2} H_5 \left(1 + k_1' \frac{H_{24}}{\Lambda} \right) + \beta' Y_2^{(2)} T_{1,2} T_3 H_5 \left(1 + k_2' \frac{H_{24}}{\Lambda} \right)$$

$$+ \gamma' T_3 T_3 H_5 \left(1 + k_3' \frac{H_{24}}{\Lambda} \right),$$
(3)

where $\alpha'_{1,2}$, β' , $k'_{1,2,3}$ and γ' are dimensionless complex constants. Here, Λ denotes the cut-off scale around the SU(5) energy scale. We set $\langle H_{24} \rangle / \Lambda = 0.3$. Thus, the next order corrections of $\langle H_{24} \rangle^2 / \Lambda^2$ are $\mathcal{O}(0.1)$. We neglect its effect because the experimental values of masses and mixing angles for the quarks and leptons include errors in $\mathcal{O}(10\%)$. We focus on the parameter regions $|k'_i| = [0, 1.5]$ in the following numerical analysis. By using the S_3 tensor product of doublets in Appendix A, the mass matrix of up-type quarks is given in terms of modular forms $Y_1(\tau)$ and $Y_2(\tau)$ of Appendix A as

$$M_{u} = \begin{pmatrix} \varepsilon^{u} & 2c'^{u}Y_{1}Y_{2} & c_{13}^{u}Y_{2} \\ 2c'^{u}Y_{1}Y_{2} & \varepsilon^{u} - 2c'^{u}(Y_{1}^{2} - Y_{2}^{2}) & -c_{13}^{u}Y_{1} \\ c_{13}^{u}Y_{2} & -c_{13}^{u}Y_{1} & c_{33}^{u} \end{pmatrix},$$
(4)

where the argument τ of modular forms is omitted, and parameters are redefined as follows:

$$\varepsilon^{u} \equiv v_{u} \left[\alpha'_{1} (Y_{1}^{2} + Y_{2}^{2}) + \alpha'_{2} (Y_{1}^{2} - Y_{2}^{2}) \right] (1 + k'_{1} \langle H_{24} \rangle / \Lambda),
c'^{u} \equiv v_{u} \alpha'_{2} (1 + k'_{1} \langle H_{24} \rangle / \Lambda), \quad c_{13}^{u} \equiv v_{u} \beta' (1 + k'_{2} \langle H_{24} \rangle / \Lambda), \quad c_{33}^{u} \equiv v_{u} \gamma' (1 + k'_{3} \langle H_{24} \rangle / \Lambda),$$
(5)

and v_u is the VEV for the doublet component H_u of H_5 . This mass matrix was investigated in our previous work [42].

Suppose the neutrinos to be Majorana particles, which are realized by the seesaw mechanism.

Then, the neutrino mass matrix is derived from the superpotential w_{ν} :

$$w_{\nu} = \tilde{m}_{3} N_{3}^{c} N_{3}^{c} + \sum_{i=1}^{2} \tilde{m}_{i} N_{i}^{c} N_{i}^{c} + b_{3}^{\nu} N_{3}^{c} F_{3} H_{5}$$

$$+ a_{3}^{\nu} (Y_{1} F_{2} - Y_{2} F_{1}) H_{5} N_{3}^{c} + \sum_{i=1}^{2} a_{i}^{\nu} (Y_{1} F_{1} + Y_{2} F_{2}) H_{5} N_{i}^{c} + \Delta w_{\nu},$$

$$(6)$$

where $a_i^{\nu}(i=1-3)$, b_3^{ν} are dimensionless complex constants. The additional term Δw_{ν} is the contribution to the right-handed Majorana mass terms from the dimension-five operators as:

$$\Delta w_{\nu} = f_3 \frac{1}{\Lambda} H_{24} H_{24} N_3^c N_3^c + \sum_{i=1}^2 f_i \frac{1}{\Lambda} H_{24} H_{24} N_i^c N_i^c , \qquad (7)$$

where f_i are arbitrary coefficients. Here, we take the diagonal basis of $N_i^c N_i^c$.

After integrating out $N_i^c(i=1-3)$ fields, the Majorana left-handed neutrino mass matrix is therefore given as follows:

$$M_{\nu} = \frac{v_u^2}{m_{N3}} \begin{pmatrix} a_0 & 2a_2Y_1Y_2 & bY_2 \\ 2a_2Y_1Y_2 & a_0 - 2a_2(Y_1^2 - Y_2^2) & -bY_1 \\ bY_2 & -bY_1 & c \end{pmatrix}_{LL} , \tag{8}$$

where parameters a_0 , a_1 , a_2 , b and c are redefined as:

$$a_1 \equiv \frac{1}{8} \left(\frac{m_{N3}}{m_{N1}} (a_1^{\nu})^2 + \frac{m_{N3}}{m_{N2}} (a_2^{\nu})^2 + (a_3^{\nu})^2 \right) , \qquad a_2 \equiv \frac{1}{8} \left(\frac{m_{N3}}{m_{N1}} (a_1^{\nu})^2 + \frac{m_{N3}}{m_{N2}} (a_2^{\nu})^2 - (a_3^{\nu})^2 \right)$$

$$b \equiv -\frac{1}{4}a_3^{\nu}b_3^{\nu} , \qquad c \equiv \frac{1}{4}(b_3^{\nu})^2 , \qquad a_0 \equiv a_1(Y_1^2 + Y_2^2) + a_2(Y_1^2 - Y_2^2) , \qquad (9)$$

and

$$m_{Ni} \equiv \tilde{m}_i + f_i \frac{1}{\Lambda} \langle H_{24} \rangle^2, \qquad (i = 1, 2, 3).$$
 (10)

The superpotentials for the down-type quarks and charged leptons are written as

$$w_{10,\bar{5}} = (\alpha_1 Y_{\mathbf{1}}^{(4)} + \alpha_2 Y_{\mathbf{2}}^{(4)}) T_{1,2} F_{1,2} H_{\bar{5}} \left(1 + k_1 \frac{H_{24}}{\Lambda} \right) + \beta_1 Y_{\mathbf{2}}^{(2)} T_{1,2} F_3 H_{\bar{5}} \left(1 + k_2 \frac{H_{24}}{\Lambda} \right) + \beta_2 Y_{\mathbf{2}}^{(2)} T_3 F_{1,2} H_{\bar{5}} \left(1 + k_3 \frac{H_{24}}{\Lambda} \right) + \gamma T_3 F_3 H_{\bar{5}} \left(1 + k_4 \frac{H_{24}}{\Lambda} \right),$$

$$(11)$$

where $\alpha_{1,2}$, $\beta_{1,2}$, $k_{1,2,3,4}$ and γ are dimensionless complex constants. We focus on the parameter region $|k_i| = [0, 1.5]$ in the following numerical analysis. We can construct a mass matrix for the down-type quarks and charged leptons:

$$M_{10,\bar{5}} = v_d \begin{pmatrix} \alpha_0 (1 + k_1 \langle H_{24} \rangle / \Lambda) & 2\alpha_2 (1 + k_1 \langle H_{24} \rangle / \Lambda) Y_1 Y_2 & \beta_1 (1 + k_2 \langle H_{24} \rangle / \Lambda) Y_2 \\ 2\alpha_2 (1 + k_1 \langle H_{24} \rangle / \Lambda) Y_1 Y_2 & (1 + k_1 \langle H_{24} \rangle / \Lambda) [\alpha_0 - 2\alpha_2 (Y_1^2 - Y_2^2)] & -\beta_1 (1 + k_2 \langle H_{24} \rangle / \Lambda) Y_1 \\ \beta_2 (1 + k_3 \langle H_{24} \rangle / \Lambda) Y_2 & -\beta_2 (1 + k_3 \langle H_{24} \rangle / \Lambda) Y_1 & \gamma (1 + k_4 \langle H_{24} \rangle / \Lambda) \end{pmatrix}_{RL} (12)$$

where we have introduced a new parameter α_0 defined as

$$\alpha_0 \equiv \alpha_1 (Y_1^2 + Y_2^2) + \alpha_2 (Y_1^2 - Y_2^2), \tag{13}$$

and v_d for the VEV of the doublet component of H_5 . We can obtain a successful mass matrix of the down-type quarks:

$$M_d = \begin{pmatrix} \varepsilon^d & 2c'^d Y_1 Y_2 & c_{13}^d Y_2 \\ 2c'^d Y_1 Y_2 & \varepsilon - 2c'^d (Y_1^2 - Y_2^2) & -c_{13}^d Y_1 \\ c_{31}^d Y_2 & -c_{31}^d Y_1 & c_{33}^d \end{pmatrix}, \tag{14}$$

where we have redefined some parameters likewise with Eq. (5).

The quark mass matrices in Eqs. (4) and (14) can reproduce the observed CKM mixing matrix elements and quark mass ratios at the GUT scale [48,49]. Indeed, we have obtained the successful up-type and down-type quark mass matrices with the hierarchical flavor structure, which are completely consistent with observed masses and CKM parameters [42].

Let us discuss the charged lepton mass matrix which is possibly related to the down-type quark mass matrix by using the SU(5) GUT relation. We rewrite coefficients in down-type quark mass matrix elements in terms of sum of contributions from VEVs of $H_{\bar{5}}$ and H_{24} as follows:

$$\varepsilon^d = \varepsilon^5 + \varepsilon^{24}, \quad c'^d = c'^5 + c'^{24}, \quad c^d_{13} = c^5_{13} + c^{24}_{13}, \quad c^d_{31} = c^5_{31} + c^{24}_{31}, \quad c^d_{33} = c^5_{33} + c^{24}_{33}, \quad (15)$$

where we have the following relations for parameters of Eq.(12),

$$\alpha_0 = \varepsilon^5 / v_d, \quad \alpha_2 = c'^5 / v_d, \quad \beta_1 = c_{31}^5 / v_d, \quad \beta_2 = c_{13}^5 / v_d, \quad \gamma = c_{33}^5 / v_d.$$
 (16)

Let us give the Clebsch–Gordan (CG) factor C which is derived by the ratio of VEVs for the charged lepton sector and down-type quark sector:

$$C \equiv \frac{\langle H_{24}^l \rangle}{\langle H_{24}^q \rangle} = -3/2 , \qquad (17)$$

since H_{24} takes the VEV as $\langle H_{24} \rangle \propto \text{diag}[2, 2, 2, -3, -3]$. The charged lepton mass matrix is therefore obtained in terms of the elements of down-type quark mass matrix and the coefficient C by transposing the down-type quark mass matrix:

$$M_{e} = \begin{pmatrix} \varepsilon^{5} + C\varepsilon^{24} & 2(c'^{5} + Cc'^{24})Y_{1}Y_{2} & (c_{31}^{5} + Cc_{31}^{24})Y_{2} \\ 2(c'^{5} + Cc'^{24})Y_{1}Y_{2} & (\varepsilon^{5} + C\varepsilon^{24}) - 2(c'^{5} + Cc'^{24})(Y_{1}^{2} - Y_{2}^{2}) & -(c_{31}^{5} + Cc_{31}^{24})Y_{1} \\ (c_{13}^{5} + Cc_{13}^{24})Y_{2} & -(c_{13}^{5} + Cc_{13}^{24})Y_{1} & c_{33}^{5} + Cc_{33}^{24} \end{pmatrix}.$$
(18)

In the quark and lepton sectors, we obtained enough parameter sets including the value of modulus τ which reproduce quark and lepton masses and CKM mixing. For example, we set

$$Re[\tau] = 0.465, \quad Im[\tau] = 1.31,$$
 (19)

which lead to $Y_1 = 0.116 \exp[4.98 \times 10^{-4} \pi i]$ and $Y_2 = 0.0267 \exp[0.461 \pi i]$. We show a typical sample of our parameter sets:

$$\varepsilon^{u} = 7.81 \times 10^{-6} \text{ e}^{-0.508\pi i}, \quad \varepsilon^{5} = 6.42 \times 10^{-4} \text{ e}^{-0.788\pi i}, \quad \varepsilon^{24} = 2.19 \times 10^{-4} \text{ e}^{-0.874\pi i},$$

$$c'^{u} = 2.04 \times 10^{-4} \text{ e}^{-0.807\pi i}, \quad c'^{5} = 2.42 \times 10^{-2} \text{ e}^{-0.174\pi i}, \quad c'^{24} = 8.29 \times 10^{-3} \text{ e}^{-0.261\pi i},$$

$$c_{13}^{u} = 0.443 \text{ e}^{0.802\pi i}, \qquad c_{13}^{5} = 2.12 \text{ e}^{0.184\pi i}, \qquad c_{13}^{24} = 0.619 \text{ e}^{-0.876\pi i},$$

$$c_{31}^{5} = 1.03 \text{ e}^{-0.505\pi i}, \qquad c_{31}^{24} = 0.428 \text{ e}^{0.561\pi i},$$

$$c_{33}^{5} = 0.995 \text{ e}^{-0.0524\pi i}, \qquad c_{33}^{24} = 0.164 \text{ e}^{0.465\pi i},$$

in $c^u_{33}=c^d_{33}=1~{\rm GeV}$ units. These are obtained from the parameters

$$\alpha'_{1} = 1.05 e^{0.201\pi i}, \quad \alpha'_{2} = 1.92 \times 10^{-4} e^{-0.797\pi i},
\beta' = 0.417 e^{0.801\pi i}, \quad \gamma' = 0.935 e^{0.00331\pi i},
k'_{1} = 0.238 e^{-0.166\pi i}, \quad k'_{2} = 0.210 e^{0.0156\pi i}, \quad k'_{3} = 0.236 e^{-0.0502\pi i},$$
(21)

in w_{10} of Eq. (3), and the parameters

$$\alpha_0 = 6.42 \times 10^{-4} e^{-0.788\pi i}, \quad \alpha_2 = 0.0242 e^{-0.174\pi i}, \quad \beta_1 = 1.03 e^{-0.505\pi i},$$

$$\beta_2 = 2.12 e^{0.184\pi i}, \quad \gamma = 0.995 e^{-0.0524\pi i}, \quad k_1 = 0.342 e^{-0.0864\pi i},$$

$$k_2 = 0.292 e^{0.940\pi i}, \quad k_3 = 0.416 e^{-0.935\pi i}, \quad k_4 = 0.165 e^{0.517\pi i},$$
(22)

in $w_{10.\bar{5}}$ of Eq. (11).

This sample parameter set leads to the following result of the CKM mixing parameters:

$$|V_{CKM}| = \begin{pmatrix} 0.9746 & 0.2243 & 0.0025\\ 0.2238 & 0.9745 & 0.0180\\ 0.0040 & 0.0177 & 0.9998 \end{pmatrix}, \qquad \delta_{CP}^{CKM} = 71.18 [\degree], \tag{23}$$

as well as the proper hierarchy of quark and charged lepton masses. We use the above parameters for the prediction of the neutrino sector in the next section.

3 Numerical result

We have obtained parameter regions that reproduce the observed fermion mass ratios and CKM mixing parameters. Our results are consistent with the experimental result of quark mass ratios and charged lepton mass ratios at the GUT scale within the 1σ range [48,49] ¹. In the following

The quark masses are obtained at the GUT scale 2×10^{16} GeV by putting $v_u/v_d = 10$ in the minimal supersymmetric standard model, where the SUSY breaking scale is taken to be 1–10TeV. In the region of $\tan \beta = 3$ –10, our numerical values are changed only by a few percent. The proton decay may favor the larger SUSY breaking scale such as 10TeV as discussed in subsection 3.3.

subsections, we present predictions in the neutrino sector and discuss the correlation between CKM and PMNS mixing parameters.

Since we have separated the parameters of the down-type quarks such as ε , c', c_{13} , c_{31} and c_{33} into two terms as defined in Eq.(15), we can scan the parameters in the charged lepton mass matrix of Eq.(18) by using the successful parameter sets of the down-type quark sector. A typical sample is presented in Eq.(20). The parameters of the neutrino mass matrix of Eq.(8) have been scanned in the region of $0 < |a_0| < 2$, $0 < |a_2| < 50$ and 0 < |b| < 15 in c = 1 unit while phases have been scanned in $[-\pi, \pi]$. We present a sample point satisfying the recent neutrino oscillation experimental data [50] as well as the fermion mass ratio and CKM mixing parameters at the GUT².

3.1 Neutrino phenomenology

In our numerical study, we have set $\langle H_{24} \rangle / \Lambda = 0.3$ with $\langle H_{24} \rangle \simeq 2 \times 10^{16}$ GeV. Then, we have $\langle H_{24} \rangle^2 / \Lambda \simeq 6 \times 10^{15}$ GeV which is related to the right-handed neutrino mass in Eq.(10). Therefore, we take $m_{Ni} \simeq 10^{15}$ GeV by choosing relevant values for \tilde{m}_i and f_i ³. Then, neutrino Yukawa couplings are found to be at most 1.3 by inputting the experimental data. Thus, our setup is reasonably accepted in the neutrino phenomenology if $m_{Ni} \simeq 10^{15}$ GeV is taken. We also discuss the proton decay in this setup later.

Our lepton mass matrices of Eqs.(8) and (18) reproduce the experimental result of neutrino mass squared differences and the three mixing angles within 3σ range [50]. The following results are constrained by the cosmological bound of the sum of three light neutrino masses m_i , which is $\Sigma m_i < 0.12$ eV [53,54]. At first, we show two sample parameter sets leading to the successful results, which are completely consistent with the observed CKM and PMNS matrices. We obtain a prediction for the normal hierarchy (NH) of neutrino masses from the parameter set of Eq.(20) and the following parameters: ⁴

$$\frac{a_0}{c} = 1.61 \text{ e}^{0.525\pi i}, \qquad \frac{a_2}{c} = 178 \text{ e}^{0.502\pi i}, \qquad \frac{b}{c} = 18.0 \text{ e}^{-0.997\pi i},$$
 (24)

in which cv_u^2/m_{N3} is a typical neutrino mass scale. If we take the right-handed neutrino mass m_{N3} to be smaller than 10^{14} GeV, c is less than 0.1. We obtain the three lepton mixing angles θ_{12} , θ_{23} and θ_{13} , the Dirac CP violating phase δ_{CP} , neutrino masses, the effective mass of the neutrinoless double beta decay $\langle m_{ee} \rangle$ and the Majorana phases α_{21} and α_{31} (see notations in

² We have neglected the renormalization corrections for the neutrino masses and mixing parameters although the numerical analysis should be presented at GUT scale. A numerical estimation of the quantum corrections in [51] showed that the corrections are negligible as far as the neutrino mass scale is smaller than 200 meV and $\tan \beta \le 10$. See also [32, 52].

³We may consider $f_i \simeq 1/6$ or the cancellation due to phases of \tilde{m}_i and f_i .

⁴ Note that a_2/c and b/c are larger than $\mathcal{O}(1)$, but they are parameters and couplings $a_2Y_2^{(4)}$ and $bY^{(2)}$ themselves are smaller than 1.

Appendix B) as follows:

$$\sin^2 \theta_{12} = 0.287, \quad \sin^2 \theta_{23} = 0.604, \quad \sin^2 \theta_{13} = 0.0208, \quad \delta_{CP} = -89.6[^{\circ}],$$

$$\Delta m_{21}^2 = 7.14 \times 10^{-5} [\text{eV}^2], \quad \Delta m_{31}^2 = 2.60 \times 10^{-3} [\text{eV}^2], \quad m_1 = 11.7 [\text{meV}],$$

$$\sum_i m_i = 117 [\text{meV}], \quad \langle m_{ee} \rangle = 13.1 [\text{meV}], \quad \alpha_{21} = -23.3[^{\circ}], \quad \alpha_{31} = 168[^{\circ}].$$
(25)

For the inverted hierarchy (IH) of neutrino masses, we use the same parameter values as the NH except

$$\frac{a_0}{c} = 2.57 e^{0.536\pi i}, \qquad \frac{a_2}{c} = 13.6 e^{0.620\pi i}, \qquad \frac{b}{c} = 6.79 e^{0.313\pi i}.$$
(26)

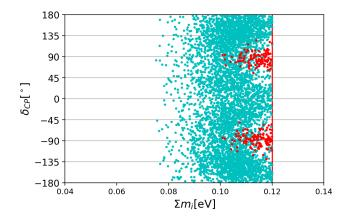
Then, we obtain:

$$\sin^{2}\theta_{12} = 0.314, \quad \sin^{2}\theta_{23} = 0.521, \quad \sin^{2}\theta_{13} = 0.0244, \quad \delta_{CP} = -90.4[^{\circ}],$$

$$\Delta m_{21}^{2} = 7.64 \times 10^{-5} [\text{eV}^{2}], \quad \Delta m_{31}^{2} = -2.52 \times 10^{-3} [\text{eV}^{2}], \quad m_{3} = 11.4 [\text{meV}],$$

$$\sum_{i} m_{i} = 115 [\text{meV}], \quad \langle m_{ee} \rangle = 47.2 [\text{meV}], \quad \alpha_{21} = 43.3[^{\circ}], \quad \alpha_{31} = 46.4[^{\circ}].$$

$$(27)$$



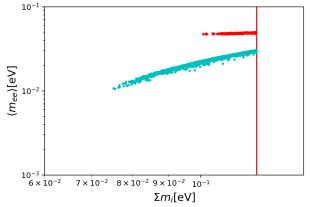


Figure 1: The prediction of the neutrino mass sum and δ_{CP} , where cyan and red points denote NH and IH cases, respectively. The red line represents the cosmological bound.

Figure 2: The prediction of the effective mass for $0\nu\beta\beta$ decay, where cyan and red points denote NH and IH cases, respectively. The red line represents the cosmological bound.

Let us discuss our prediction of the leptonic CP phase, the effective mass of the neutrinoless double beta decay with the sum of neutrino masses. We show the allowed region in the plane of the sum of neutrino masses Σm_i and δ_{CP} in Fig. 1, where cyan points and red points denote the predictions for NH and IH cases, respectively. For NH, the predicted Dirac CP violating phase is allowed in all range of $[-180^{\circ}, 180^{\circ}]$ while Σm_i is larger than 75 [meV]. In the case of IH, δ_{CP} is predicted in the region of $\pm [50^{\circ}, 130^{\circ}]$. Especially, it is around $\pm 90^{\circ}$ near the lower bound of our

prediction of the sum of neutrino masses, 100 [meV]. It is noted that the lightest neutrino mass is larger than $m_3 = 1.61$ [meV] for IH. The future development of neutrino oscillation experiments or cosmological analysis for the neutrino mass therefore is expected to test our model.

We also show a prediction of $\langle m_{ee} \rangle$ in the neutrinoless double beta decay in Fig. 2. The predicted region of the effective mass is about $10 < \langle m_{ee} \rangle < 30$ [meV] for NH and $47 < \langle m_{ee} \rangle < 50$ [meV] for IH. If the neutrinos are Majorana particle, the experiments for the neutrinoless double beta decay may test this model in the future.

3.2 Common modulus τ in quarks and leptons

The modulus τ is a key parameter to unify quark and lepton flavors. We show allowed region of the modulus τ in Fig. 3 which leads to successful quark masses and CKM mixing parameters at the GUT scale within the 1σ range. Both real and imaginary parts of τ are rather broad as $\text{Re}[\tau] = 0.2-0.9$ and $\text{Im}[\tau] = 1.1-1.5$.

The quark and lepton mass matrices should have the common modulus τ . Inputting τ which is obtained in the quark sector as well as other parameters of the quarks, we have obtained the allowed region of τ which satisfies the observed 1σ range of the charged lepton mass ratios at the GUT scale and 3σ range of the PMNS parameters. It is noted that there is no clear correlations

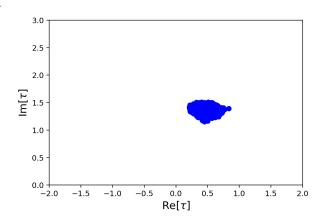


Figure 3: Allowed region of τ constrained only from the quark sector.

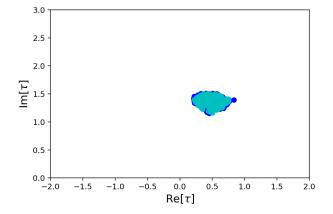


Figure 4: Allowed region of τ in both quarks and leptons (cyan points) for NH. The region in quarks only is denoted by blue points.

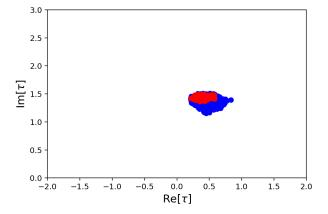


Figure 5: Allowed region of τ in both quarks and leptons (red points) for IH. The region in quarks only is denoted by blue points.

between CKM and PMNS mixing parameters because of the large number of free parameters embedded in our model.

For the NH case, we plot the allowed region of τ in Fig. 4, where τ of quark sector is also shown. Both regions are almost overlapped. However, for the IH case, the allowed region of τ is different from the one in the case of quarks only as seen in Fig. 5. It is remarked that the allowed region clearly reduced compared with the one in quarks only.

Thus, we obtain the restricted common τ in spite of many free parameters of our model.

3.3 Proton decay

We give a brief comment on the proton decay. An SU(5) GUT model includes the color-triplet Higgs multiplets, which can lead to the proton decay [56–60]. The color-triplet Higgs multiplets induce the following effective superpotential,

$$w_5 = \frac{1}{M_{H_s}} f_{u_i} e^{i\phi_i} f_{d_\ell} V_{k\ell}^* \varepsilon_{\alpha\beta\gamma} u_{i\alpha}^c e_i^c u_{k\beta}^c d_{\ell\gamma}^c$$
(28)

as well as $QQQL/M_{H_c}$ including quark doublet superfields Q, where M_{H_c} is the mass of the color-triplet Higgs multiplets, f_{u_i} and f_{d_ℓ} are Yukawa couplings of up-sector and down-sector quarks, and ϕ_i are their phases.⁵ The above operator leads to the proton decay $p \to K^+\nu$ through the higgsino exchange. The factors $f_{u_3}f_{d_\ell}V_{1\ell}^*$ with $\ell=1,2$ are crucial to estimate the proton life-time, because the couplings among u_R , $d_R(s_R)$, right-handed stop and right-handed stau are important in this process. Then, the proton life-time is given as [60]:

$$\tau_P \simeq 4 \times 10^{35} \times \sin^4 2\beta \left(\frac{0.1}{\hat{A}_R}\right)^2 \left(\frac{M_S}{100 \text{TeV}}\right)^2 \left(\frac{M_{H_c}}{10^{16} \text{GeV}}\right)^2 \text{ yrs},$$
(29)

where \hat{A}_R is the renormalization factor and M_S is the sfermion mass scale. The proton lifetime is longer than the observed lower bound 10^{33} yrs [55] for the case of $M_{H_c} \simeq 2 \times 10^{16} \text{GeV}$ if $M_S \geq 10 \text{TeV}$ and $\tan \beta \leq 3$. Since our numerical results of quark/lepton mass matrices are changed only within a few percent in the range of $\tan \beta = 3$ –10 as stated in footnote 1, $M_S = 10 \text{TeV}$ is the minimal one, which is consistent with our numerical results of the quark/lepton flavor mixing, to protect the proton decay ⁶.

We may have additional contributions to the effective potential in Eq.(28), because our cutoff scale Λ is slightly higher than the GUT scale, $\langle H_{24} \rangle / \Lambda = 0.3$. For example, the following term is allowed by the symmetries,

$$w_5' = \frac{f}{\Lambda} T_3 T_3 T_3 F_3, \tag{30}$$

V where f is a modulus-independent coupling constant. The field T_3 includes u_R by the factor $c_{31}^u Y_2 \sim 5 \times 10^{-3}$, while the field F_3 includes d_R and s_R by the factors $c_{31}^d Y_2 \sim 1 \times 10^{-2}$ and

⁵We follow the notation in [56, 60].

⁶If $\tan \beta = 10$ is taken, M_S should be larger than 100TeV.

 $c_{31}^d Y_1 \sim 1 \times 10^{-1}$. Thus, the above operator leads to the couplings among u_R , $d_R(s_R)$, right-handed stop and right-handed stau with a similar suppression or strong suppression compared with $f_{u_3} f_{d_\ell} V_{1\ell}^* = \mathcal{O}(10^{-4})$ for $\ell = 1, 2$, when $f = \mathcal{O}(1)$. In our model we set $\langle H_{24} \rangle / \Lambda = 0.3$ and $\langle H_{24} \rangle \simeq 2 \times 10^{16}$ GeV. For $M_{H_c} < \Lambda$ and $f \lesssim 1$, the processes including the color-triplet Higgs multiplets of Eq.(28) would be dominant in the proton decay. Similarly, we can discuss the operators including $T_{1,2}$ and $F_{1,2}$ although they should have modulus-dependent couplings.

4 Summary and discussions

We have presented a flavor model with the S_3 modular invariance in the framework of SU(5) GUT and discussed the CKM and PMNS mixing parameters of both quark and lepton sectors, respectively. We have considered six-dimensional compact space X^6 in addition to our four-dimensional space-time and supposed that the six-dimensional compact space has some constituent parts and they include a two-dimensional compact space X^2 . Then, the quarks and leptons have the same modular symmetry S_3 and the same value of τ in our setup. We note that our model does not require any gauge singlet scalars such as flavons. The difference between mass eigenvalues of down-type quarks and charged leptons is realized by the 24-dimensional adjoint Higgs multiplet H_{24} .

The setup of our model is reasonably accepted in the neutrino phenomenology if the right-handed neutrino masses are taken to be around 10¹⁵GeV. Their favored range are fairly limited; masses larger than 10¹⁵ GeV are basically disfavored by perturbativity of the neutrino Yukawa couplings, whereas lower masses require a more significant suppression in the dimension-five operators, or more severe cancellation between the operators and the bare mass terms.

We have analyzed our model numerically and found parameter regions which are consistent with both the observed CKM and PMNS mixing parameters for both NH and IH cases. The predicted Dirac CP violating phase is allowed in all range of $[-180^{\circ}, 180^{\circ}]$ for NH. The sum of neutrino masses is larger than 75 [meV]. For IH, it is predicted in the region of $\pm [50^{\circ}, 130^{\circ}]$. Especially, it is around $\pm 90^{\circ}$ near the lower bound of our prediction of the sum of neutrino masses, 100 [meV]. It is expected to test our model by the astronomical observation for the neutrino mass constraint as well as the precise observation for the Dirac CP violating phase.

We have also predicted the effective mass in the neutrinoless double beta decay $\langle m_{ee} \rangle$, which is $10 < \langle m_{ee} \rangle < 30$ [meV] for NH and $47 < \langle m_{ee} \rangle < 50$ [meV] for IH. The development of the experiments for the neutrinoless double beta decay is also expected to test our model. It is also noted that the proton life-time is enough long compared with the observed lower bound 10^{33} yrs.

Since our model has a large number of free parameters, distinct correlations between CKM and PMNS mixing parameters are not found. However, the common value of modulus τ is clearly obtained by imposing the experimental data of CKM and PMNS mixing parameters as well as quark and lepton masses. If we can build a flavor model with a small number of free parameters in a specific GUT framework, it is expected to find correlations between the CKM and PMNS matrices.

Acknowledgement

This work is supported by MEXT KAKENHI Grant Number JP19H04605 (TK), and JSPS Grants-in-Aid for Scientific Research 18J11233 (THT). The work of YS is supported by JSPS KAKENHI Grant Number JP17K05418 and Fujyukai Foundation.

Appendix

A Modular forms of S_3 modular group

The Dedekind eta-function $\eta(\tau)$ is defined by

$$\eta(\tau) = q^{1/24} \prod_{n=1}^{\infty} (1 - q^n) , \qquad (31)$$

where $q = e^{2\pi i \tau}$. By use of $\eta(\tau)$, the modular forms of weight 2 corresponding to the S_3 doublet are written by [29],

$$Y_{1}(\tau) = \frac{i}{4\pi} \left(\frac{\eta'(\tau/2)}{\eta(\tau/2)} + \frac{\eta'((\tau+1)/2)}{\eta((\tau+1)/2)} - \frac{8\eta'(2\tau)}{\eta(2\tau)} \right),$$

$$Y_{2}(\tau) = \frac{\sqrt{3}i}{4\pi} \left(\frac{\eta'(\tau/2)}{\eta(\tau/2)} - \frac{\eta'((\tau+1)/2)}{\eta((\tau+1)/2)} \right),$$

where we use the following basis of S_3 generators S and T in the doublet representation:

$$S = \frac{1}{2} \begin{pmatrix} -1 & -\sqrt{3} \\ -\sqrt{3} & 1 \end{pmatrix}, \qquad T = \begin{pmatrix} 1 & 0 \\ 0 & -1 \end{pmatrix}. \tag{32}$$

The doublet modular forms have the following q-expansions:

$$Y_{\mathbf{2}}^{(2)} = \begin{pmatrix} Y_1(\tau) \\ Y_2(\tau) \end{pmatrix}_{\mathbf{2}} = \begin{pmatrix} \frac{1}{8} + 3q + 3q^2 + 12q^3 + 3q^4 + \dots \\ \sqrt{3}q^{1/2}(1 + 4q + 6q^2 + 8q^3 + \dots) \end{pmatrix}_{\mathbf{2}}.$$
 (33)

Since we work in the basis of Eq. (32), the tensor product of two doublets is expanded by

$$\begin{pmatrix} x_1 \\ x_2 \end{pmatrix}_{\mathbf{2}} \otimes \begin{pmatrix} y_1 \\ y_2 \end{pmatrix}_{\mathbf{2}} = (x_1y_1 + x_2y_2)_{\mathbf{1}} \oplus (x_1y_2 - x_2y_1)_{\mathbf{1}'} \oplus \begin{pmatrix} x_1y_1 - x_2y_2 \\ -x_1y_2 - x_2y_1 \end{pmatrix}_{\mathbf{2}}. \quad (34)$$

By using the tensor product of the two doublets $(Y_1(\tau), Y_2(\tau))^T$, we can construct modular forms of weight 4, $Y^{(4)}$:

$$\mathbf{1} : Y_{\mathbf{1}}^{(4)} = (Y_1(\tau)^2 + Y_2(\tau)^2)_{\mathbf{1}}, \qquad (35)$$

$$\mathbf{2} : Y_{\mathbf{2}}^{(4)} = \begin{pmatrix} Y_1(\tau)^2 - Y_2(\tau)^2 \\ -2Y_1(\tau)Y_2(\tau) \end{pmatrix}_{\mathbf{2}}.$$
 (36)

The S_3 singlet 1' modular form of the weight 4 vanishes.

B Lepton mixing matrix

Supposing neutrinos to be Majorana particles, the PMNS matrix is parametrized in terms of the three mixing angles θ_{ij} (i, j = 1, 2, 3; i < j), one CP violating Dirac phase δ_{CP} and two Majorana phases α_{21} , α_{31} as follows [55]:

$$U_{\text{PMNS}} = \begin{pmatrix} c_{12}c_{13} & s_{12}c_{13} & s_{13}e^{-i\delta_{\text{CP}}} \\ -s_{12}c_{23} - c_{12}s_{23}s_{13}e^{i\delta_{\text{CP}}} & c_{12}c_{23} - s_{12}s_{23}s_{13}e^{i\delta_{\text{CP}}} & s_{23}c_{13} \\ s_{12}s_{23} - c_{12}c_{23}s_{13}e^{i\delta_{\text{CP}}} & -c_{12}s_{23} - s_{12}c_{23}s_{13}e^{i\delta_{\text{CP}}} & c_{23}c_{13} \end{pmatrix} \begin{pmatrix} 1 & 0 & 0 \\ 0 & e^{i\frac{\alpha_{21}}{2}} & 0 \\ 0 & 0 & e^{i\frac{\alpha_{31}}{2}} \end{pmatrix},$$

$$(37)$$

where c_{ij} and s_{ij} denote $\cos \theta_{ij}$ and $\sin \theta_{ij}$, respectively.

In terms of these parametrization and three neutrino masses, the effective mass in the neutrinoless double beta decay is given as follows:

$$\langle m_{ee} \rangle = \left| m_1 c_{12}^2 c_{13}^2 + m_2 s_{12}^2 c_{13}^2 e^{i\alpha_{21}} + m_3 s_{13}^2 e^{i(\alpha_{31} - 2\delta_{CP})} \right| . \tag{38}$$

References

- [1] S. Pakvasa and H. Sugawara, Phys. Lett. **73B** (1978) 61.
- [2] F. Wilczek and A. Zee, Phys. Lett. **70B** (1977) 418 Erratum: [Phys. Lett. **72B** (1978) 504].
- [3] M. Fukugita, M. Tanimoto and T. Yanagida, Phys. Rev. D **57** (1998) 4429 [hep-ph/9709388].
- [4] Y. Fukuda et al. [Super-Kamiokande Collaboration], Phys. Rev. Lett. 81 (1998) 1562 [hep-ex/9807003].
- $[5] \ G. \ Altarelli \ and \ F. \ Feruglio, \ Rev. \ Mod. \ Phys. \ \textbf{82} \ (2010) \ 2701 \ [arXiv:1002.0211 \ [hep-ph]].$
- [6] H. Ishimori, T. Kobayashi, H. Ohki, Y. Shimizu, H. Okada and M. Tanimoto, Prog. Theor. Phys. Suppl. 183 (2010) 1 [arXiv:1003.3552 [hep-th]].
- [7] H. Ishimori, T. Kobayashi, H. Ohki, H. Okada, Y. Shimizu and M. Tanimoto, Lect. Notes Phys. 858 (2012) 1, Springer.
- [8] D. Hernandez and A. Y. Smirnov, Phys. Rev. D 86 (2012) 053014 [arXiv:1204.0445 [hep-ph]].
- [9] S. F. King and C. Luhn, Rept. Prog. Phys. **76** (2013) 056201 [arXiv:1301.1340 [hep-ph]].
- [10] S. F. King, A. Merle, S. Morisi, Y. Shimizu and M. Tanimoto, New J. Phys. 16, 045018
 (2014) doi:10.1088/1367-2630/16/4/045018 [arXiv:1402.4271 [hep-ph]].
- [11] M. Tanimoto, AIP Conf. Proc. **1666** (2015) 120002.

- [12] S. F. King, Prog. Part. Nucl. Phys. 94 (2017) 217 doi:10.1016/j.ppnp.2017.01.003 [arXiv:1701.04413 [hep-ph]].
- [13] S. T. Petcov, Eur. Phys. J. C 78 (2018) no.9, 709 [arXiv:1711.10806 [hep-ph]].
- [14] T. Kobayashi, H. P. Nilles, F. Ploger, S. Raby and M. Ratz, Nucl. Phys. B 768, 135 (2007) [hep-ph/0611020].
- [15] T. Kobayashi, S. Raby and R. J. Zhang, Nucl. Phys. B **704**, 3 (2005) [hep-ph/0409098].
- [16] P. Ko, T. Kobayashi, J. h. Park and S. Raby, Phys. Rev. D 76, 035005 (2007) Erratum:
 [Phys. Rev. D 76, 059901 (2007)] [arXiv:0704.2807 [hep-ph]].
- [17] F. Beye, T. Kobayashi and S. Kuwakino, Phys. Lett. B 736, 433 (2014) [arXiv:1406.4660 [hep-th]].
- [18] Y. Olguin-Trejo, R. Perez-Martinez and S. Ramos-Sanchez, arXiv:1808.06622 [hep-th].
- [19] H. P. Nilles, M. Ratz, A. Trautner and P. K. S. Vaudrevange, Phys. Lett. B 786, 283 (2018) [arXiv:1808.07060 [hep-th]].
- [20] H. Abe, K. S. Choi, T. Kobayashi and H. Ohki, Nucl. Phys. B **820**, 317 (2009) [arXiv:0904.2631 [hep-ph]].
- [21] J. Lauer, J. Mas and H. P. Nilles, Phys. Lett. B 226, 251 (1989); Nucl. Phys. B 351, 353 (1991).
- [22] W. Lerche, D. Lust and N. P. Warner, Phys. Lett. B 231, 417 (1989).
- [23] S. Ferrara, .D. Lust and S. Theisen, Phys. Lett. B 233, 147 (1989).
- $[24]\ \ D.\ Cremades,\ L.\ E.\ Ibanez\ and\ F.\ Marchesano,\ JHEP\ {\bf 0405},\ 079\ (2004)\ [hep-th/0404229].$
- [25] T. Kobayashi and S. Nagamoto, Phys. Rev. D 96, no. 9, 096011 (2017) [arXiv:1709.09784 [hep-th]].
- [26] T. Kobayashi, S. Nagamoto, S. Takada, S. Tamba and T. H. Tatsuishi, Phys. Rev. D 97, no. 11, 116002 (2018) [arXiv:1804.06644 [hep-th]].
- [27] R. de Adelhart Toorop, F. Feruglio and C. Hagedorn, Nucl. Phys. B **858**, 437 (2012) [arXiv:1112.1340 [hep-ph]].
- [28] F. Feruglio, arXiv:1706.08749 [hep-ph].
- [29] T. Kobayashi, K. Tanaka and T. H. Tatsuishi, Phys. Rev. D 98 (2018) no.1, 016004 [arXiv:1803.10391 [hep-ph]].
- [30] J. T. Penedo and S. T. Petcov, Nucl. Phys. B 939 (2019) 292 [arXiv:1806.11040 [hep-ph]].

- [31] P. P. Novichkov, J. T. Penedo, S. T. Petcov and A. V. Titov, JHEP 1904 (2019) 174 [arXiv:1812.02158 [hep-ph]].
- [32] J. C. Criado and F. Feruglio, SciPost Phys. 5 (2018) no.5, 042 [arXiv:1807.01125 [hep-ph]].
- [33] T. Kobayashi, N. Omoto, Y. Shimizu, K. Takagi, M. Tanimoto and T. H. Tatsuishi, JHEP 1811 (2018) 196 [arXiv:1808.03012 [hep-ph]].
- [34] P. P. Novichkov, J. T. Penedo, S. T. Petcov and A. V. Titov, JHEP 1904 (2019) 005 [arXiv:1811.04933 [hep-ph]].
- [35] G. J. Ding, S. F. King and X. G. Liu, Phys. Rev. D **100** (2019) no.11, 115005 [arXiv:1903.12588 [hep-ph]].
- [36] F. J. de Anda, S. F. King and E. Perdomo, Phys. Rev. D **101** (2020) no.1, 015028 [arXiv:1812.05620 [hep-ph]].
- [37] P. P. Novichkov, S. T. Petcov and M. Tanimoto, Phys. Lett. B **793** (2019) 247 [arXiv:1812.11289 [hep-ph]].
- [38] T. Kobayashi and S. Tamba, Phys. Rev. D **99** (2019) no.4, 046001 [arXiv:1811.11384 [hep-th]].
- [39] A. Baur, H. P. Nilles, A. Trautner and P. K. S. Vaudrevange, Phys. Lett. B **795** (2019) 7 [arXiv:1901.03251 [hep-th]].
- [40] I. De Medeiros Varzielas, S. F. King and Y. L. Zhou, Phys. Rev. D 101 (2020) 055033 [arXiv:1906.02208 [hep-ph]].
- [41] P. P. Novichkov, J. T. Penedo, S. T. Petcov and A. V. Titov, JHEP 1907 (2019) 165 [arXiv:1905.11970 [hep-ph]].
- [42] T. Kobayashi, Y. Shimizu, K. Takagi, M. Tanimoto, T. H. Tatsuishi and H. Uchida, Phys. Lett. B 794, 114 (2019) [arXiv:1812.11072 [hep-ph]].
- [43] H. Okada and M. Tanimoto, Phys. Lett. B **791** (2019) 54 [arXiv:1812.09677 [hep-ph]].
- [44] T. Nomura and H. Okada, Phys. Lett. B **797** (2019) 134799 [arXiv:1904.03937 [hep-ph]].
- [45] T. Nomura and H. Okada, arXiv:1906.03927 [hep-ph].
- [46] Y. Kariyazono, T. Kobayashi, S. Takada, S. Tamba and H. Uchida, Phys. Rev. D 100 (2019) no.4, 045014 [arXiv:1904.07546 [hep-th]].
- [47] H. Okada and M. Tanimoto, arXiv:1905.13421 [hep-ph].
- [48] S. Antusch and V. Maurer, JHEP 1311 (2013) 115 [arXiv:1306.6879 [hep-ph]].

- [49] F. Björkeroth, F. J. de Anda, I. de Medeiros Varzielas and S. F. King, JHEP **1506** (2015) 141 [arXiv:1503.03306 [hep-ph]].
- [50] NuFIT 4.0 (2018), www.nu-fit.org/;
 I. Esteban, M. C. Gonzalez-Garcia, M. Maltoni, I. Martinez-Soler and T. Schwetz, JHEP 1701, 087 (2017) [arXiv:1611.01514 [hep-ph]].
- [51] N. Haba and N. Okamura, Eur. Phys. J. C 14 (2000) 347 [hep-ph/9906481].
- [52] S. Antusch, J. Kersten, M. Lindner, M. Ratz and M. A. Schmidt, JHEP 0503 (2005) 024 [hep-ph/0501272].
- [53] S. Vagnozzi, E. Giusarma, O. Mena, K. Freese, M. Gerbino, S. Ho and M. Lattanzi, Phys. Rev. D 96 (2017) no.12, 123503 [arXiv:1701.08172 [astro-ph.CO]].
- [54] N. Aghanim et al. [Planck Collaboration], arXiv:1807.06209 [astro-ph.CO].
- [55] M. Tanabashi et al. [Particle Data Group], Phys. Rev. D 98 (2018) no.3, 030001.
- [56] J. Hisano, H. Murayama and T. Yanagida, Nucl. Phys. B **402**, 46 (1993) [hep-ph/9207279].
- [57] V. Lucas and S. Raby, Phys. Rev. D 55, 6986 (1997) [hep-ph/9610293].
- [58] T. Goto and T. Nihei, Phys. Rev. D 59, 115009 (1999) [hep-ph/9808255].
- [59] H. Murayama and A. Pierce, Phys. Rev. D ${\bf 65}$, 055009 (2002) [hep-ph/0108104].
- [60] J. Hisano, D. Kobayashi, T. Kuwahara and N. Nagata, JHEP 1307, 038 (2013) [arXiv:1304.3651 [hep-ph]].