Electric Polarization in Inhomogeneous Crystals

Yiqiang Zhao, 1,2 Yang Gao, 2 and Di Xiao 2

¹International Center for Quantum Materials, School of Physics, Peking University, Beijing 100871, China ²Department of Physics, Carnegie Mellon University, Pittsburgh, Pennsylvania 15213, USA (Dated: October 15, 2021)

We derive the charge density up to second order in spatial gradient in inhomogeneous crystals using the semiclassical coarse graining procedure based on the wave packet method. It can be recast as divergence of polarization, whose first-order contribution consists of three parts, a perturbative correction to the original Berry connection expression, a topological part that can be written as an integral of the Chern-Simons 3-form, and a previously-unknown, quadrupole-like contribution. The topological part can be related to the quantized fractional charge carried by a vortex in two-dimensional systems. We then generalize our results to the multi-band case and show that the quadrupole-like contribution plays an important role, as it makes the total polarization gauge-independent. Finally, we verify our theory in several model systems.

I. INTRODUCTION

The electric polarization \boldsymbol{P} is an essential quantity in the macroscopic theory of electromagnetism. Its spatial and temporal dependence give rise to the implicit charge density ρ and current density \boldsymbol{j} carried by the medium via the following relations,

$$\rho = -\nabla \cdot \boldsymbol{P} \,, \tag{1a}$$

$$\mathbf{j} = (\partial/\partial t)\mathbf{P}$$
. (1b)

These relations can be rigorously established through a spatial averaging procedure known as coarse graining, which is designed to produce spatially slowly varying macroscopic quantities from their rapidly varying microscopic counterparts (see, for example, Sec. 6.6 of Ref. [1]). However, despite its apparent simplicity in appearance, calculating P for a given microscopic charge density of an extended system has proven to be problematic. In fact, it has been shown that one cannot calculate the polarization from the microscopic charge density alone. Instead, Eq. (1) should be imposed as the fundamental definition of P and consequently the starting point of any microscopic theory. In the modern theory of electric polarization [2-4], Eq. (1b) is used to relate P to the integral of the adiabatic current [5]. The resulting expression of P is given in terms of the Berry connection of the Bloch functions [2–4]. This theory has been very successful in understanding dielectric phenomena, and also forms an essential part in our understanding of topological materials.

The modern theory of electric polarization is developed for perfect crystals, i.e., crystals with translational symmetry. The purpose of this paper is to develop a general theory of electric polarization in inhomogeneous crystals. Here, by inhomogeneous crystals we mean crystals under the influence of external perturbations that break translational symmetry and vary slowly in space. Our motivation is two-fold. First, as inhomogeneity frequently occurs in condensed matter systems, this problem appears in a wide range of physical applications. There have already been quite a few studies of polarization induced

by particular types of inhomogeneities, such as strain [6–14], strain gradient [14–18], electromagnetic fields [19–26], and spin textures in multiferroics [27–39]. However, despite an early attempt [40], a complete and unified theory appropriate for any type of spatial inhomogeneity is still absent. Second, the interpretation of the polarization in terms of the adiabatic current [Eq. (1b)] has been the dominant approach in formal theory development. Here we introduce an alternative approach to calculate P using Eq. (1a) as the starting point. We note that the polarization from Eq. (1a) is equivalent to that from Eq. (1b), due to the continuity equaiton:

$$(\partial/\partial t)\rho + \nabla \cdot \boldsymbol{j} = 0. \tag{2}$$

The key to our approach is a semiclassical coarse graining procedure based on the framework of wave packet dynamics of Bloch electrons [41, 42], which allows us to directly calculate the charge density $\rho(\mathbf{r})$ in an order-by-order fashion. We can then extract the polarization from $\rho(\mathbf{r})$ according to Eq. (1a). In this alternative approach, the polarization charge density becomes the central quantity, which avoids many conceptual difficulties.

With the semiclassical coarse graining procedure, we derive the charge density up to second order in spatial gradient, which requires us to first generalize the semiclassical theory of electron dynamics to second order. Note that there are both ionic and electronic contributions to the charge density and we are only concerned with the latter. We show that the charge density can be reformulated using the electric polarization up to first order. At zeroth order, the polarization from Eq. (1a) indeed coincides with that from Eq. (1b), confirming the relationship between polarization and charge density in extended systems. At first order, the polarization consists of three parts, a perturbative correction to the original Berry connection expression, a topological part that can be written as an integral of the Chern-Simons 3-form, and a previously-unknown, quadrupole-like contribution. We show that in two-dimensional systems, the topological part can be related to the fractional charge carried by a vortex. We also generalize our results to the multi-band

case, in which we find that the quadrupole-like contribution is indispensable as it makes the total polarization gauge-independent.

To further establish the validity and utility of our theory, we apply it to several examples. We first consider an exactly solvable problem, i.e., the change of charge density due to a constant strain, and show that our theory is consistent with the exact result up to second order. We then numerically test our theory in a one-dimensional modified Su-Schrieffer-Heegar (SSH) model and a two-dimensional π -flux model on a square lattice. In the 1D model, we verify the non-topological contribution of first-order polarization and discuss how the coarse graining procedure should be carried out in the numerical simulation. In the 2D model, we verify the topological contribution in our theory, and relate it to the appearance of quantized fractional charge carried by a vortex.

Our paper is organized as follows. We present our formalism in Sec. II, which contains a detailed application of the coarse graining method, its applications in Sec. III, and conclude with a summary in Sec. IV.

II. GENERAL FORMULATION

The theory of electric polarization was previously developed using the concept of adiabatic current [2, 4]. Here we take a different route and derive it from the charge density using Eq. (1a). Specifically, we will calculate the charge density up to second order in spatial gradient, which then allows us to extract the electric polarization up to first order. For this purpose, we extend the semiclassical theory of wave packet dynamics to second order in Sec. II A. We then use it to derive the charge density via the coarse graining procedure in Sec. II B. In Sec. II C, we show that this charge density can be readily recast using the electric polarization, whose first-order term consists of three contributions: a perturbative, a topological, and a quadrupole-like contribution. Finally, we extend our results to the multi-band case in Sec. II D.

A. Semiclassical theory up to second order

To set up the notation, we first briefly review the semiclassical theory of wave packet dynamics. For details we refer the readers to Ref. [41, 42]. Let us consider an insulating crystal with slowly varying inhomogeneities described by the Hamiltonian $\hat{H}(\hat{r}, \hat{p}; \beta_i(\hat{r}))$, where $\beta_i(\hat{r})$ are a set of slowly varying parameters characterizing the inhomogeneities. They may represent strain fields, electromagnetic fields, spin textures, and so on. The exact Hamiltonian is difficult to diagonalize because the translational symmetry is broken by $\beta_i(\hat{r})$. Instead, we can simplify this problem by taking a wave packet localized around r_c as an approximate solution. We assume that the spread of the wave packet is small compared to the length scale of the spatial inhomogeneity such that its dynamics is governed by a local Hamiltonian $\hat{H}_c(\mathbf{r}_c) = \hat{H}(\hat{\mathbf{r}}, \hat{\mathbf{p}}; \beta_i(\mathbf{r}_c))$ at the leading order. The local Hamiltonian \hat{H}_c is obtained by replacing $\beta_i(\hat{\mathbf{r}})$ with their value at \mathbf{r}_c in exact Hamiltonian \hat{H} . In this way, the translational symmetry is restored. Throughout this paper, order in spatial gradient means order in $\partial_{r_{ci}}\beta_j(\mathbf{r}_c)$, which is a small quantity by our assumption. Higher order contributions can be obtained by including higher order terms in the expansion of the Hamiltonian $\hat{H}(\hat{\mathbf{r}},\hat{\mathbf{p}};\beta_i(\hat{\mathbf{r}}))$ around \mathbf{r}_c in $\beta_i(\hat{\mathbf{r}})$.

In the following we shall focus on a single, non-degenerate band with band index 0. The wave packet $|W(\mathbf{r}_c, \mathbf{k}_c)\rangle$ is constructed from the local Bloch function $|\psi_{0\mathbf{k}}(\mathbf{r}_c)\rangle = e^{i\mathbf{k}\cdot\mathbf{r}} |u_{0\mathbf{k}}(\mathbf{r}_c)\rangle$,

$$|W(\boldsymbol{r}_c, \boldsymbol{k}_c)\rangle = \int d\boldsymbol{k} C_0(\boldsymbol{k}) e^{i\boldsymbol{k}\cdot\boldsymbol{r}} |u_{0\boldsymbol{k}}(\boldsymbol{r}_c)\rangle,$$
 (3)

where the expansion coefficient $C_0(\mathbf{k})$ is sharply centered around \mathbf{k}_c , with its phase fixed through the self-consistency condition: $\langle W | \hat{\mathbf{r}} | W \rangle = \mathbf{r}_c$. In actual calculations, we can approximate $|C_0(\mathbf{k})|^2 \approx \delta(\mathbf{k} - \mathbf{k}_c)$.

Using the time-dependent variational principle, one can work out the equations of motion for r_c and k_c [41],

$$\dot{r}_{ci} = \frac{\partial \tilde{\varepsilon}_0}{\partial k_{ci}} - \Omega_{k_{ci}r_{cj}}\dot{r}_{cj} - \Omega_{k_{ci}k_{cj}}\dot{k}_{cj},\tag{4a}$$

$$\dot{k}_{ci} = -\frac{\partial \tilde{\varepsilon}_0}{\partial r_{ci}} + \Omega_{r_{ci}r_{cj}}\dot{r}_{cj} + \Omega_{r_{ci}k_{cj}}\dot{k}_{cj}, \qquad (4b)$$

where $\tilde{\varepsilon}_0$ is energy of the wave packet, which is the expectation value of exact Hamiltonian \hat{H} on the wave packet, and we have set $\hbar = 1$. The Berry curvature $\Omega_{\xi_i \xi_j}$ is defined by

$$\Omega_{\xi_i \xi_j} = i \left\langle \partial_{\xi_i} u_0 \middle| \partial_{\xi_j} u_0 \right\rangle - i \left\langle \partial_{\xi_j} u_0 \middle| \partial_{\xi_i} u_0 \right\rangle, \tag{5}$$

where $|u_0\rangle$ is a shorthand for $|u_{0\mathbf{k}_c}(\mathbf{r}_c)\rangle$, and $\boldsymbol{\xi}_i = (\mathbf{k}_c, \mathbf{r}_c)$. Throughout this paper, summation over spatial indices (i, j, l, t) is implied by repeated indices, while summation over band indices (n, n', m, m') is explicitly written.

The appearance of the Berry curvature in the equation of motion Eq. (4) also has a profound effect on the density of states in the phase space. Specifically, \mathbf{r}_c and \mathbf{k}_c are no longer canonically conjugate. Therefore, one has to introduce a \mathbf{r}_c - and \mathbf{k}_c -dependent phase space measure $D(\mathbf{r}_c, \mathbf{k}_c)$ when taking thermodynamic average in the phase space [43]

$$\iint \frac{d\mathbf{r}_c d\mathbf{k}_c}{(2\pi)^d} \to \iint \frac{d\mathbf{r}_c d\mathbf{k}_c}{(2\pi)^d} D(\mathbf{r}_c, \mathbf{k}_c) , \qquad (6)$$

where d is the dimension of the system. The phase space measure, also called the modified density of states, is given by

$$D(\mathbf{r}_c, \mathbf{k}_c) = \sqrt{\det(\Omega - J)},\tag{7}$$

$$\Omega - J = \begin{pmatrix} \Omega_{\boldsymbol{r}_c \boldsymbol{r}_c} & \Omega_{\boldsymbol{r}_c \boldsymbol{k}_c} - I \\ \Omega_{\boldsymbol{k}_c \boldsymbol{r}_c} + I & \Omega_{\boldsymbol{k}_c \boldsymbol{k}_c} \end{pmatrix}, \tag{8}$$

where each block is a $d \times d$ matrix, I is the rank-d identity matrix, and the Berry curvature matrix $\Omega_{\boldsymbol{r}_c \boldsymbol{r}_c}$, $\Omega_{\boldsymbol{r}_c \boldsymbol{k}_c}$, $\Omega_{\boldsymbol{k}_c \boldsymbol{k}_c}$, are defined above in Eq. (5).

The above semiclassical theory was originally derived up to first order in spatial gradient. For our purpose, we need to generalize it to second order. This has been done in Ref. [21] for the special case of constant electromagnetic fields. Following the same procedure outlined in Ref. [21], we find that for a general perturbation, the form of the equation of motion Eq. (4) remains unchanged. This implies that the form of the modified density of states in Eq. (7) is also unchanged. The modification enters in two places: (i) the energy of the wave packet needs to be modified to include second-order terms. This modification is irrelevant to our calculation due to the fact that energy correction leads to Fermi surface effect which is zero in insulators and will not be discussed further. (ii) the Berry curvature should be calculated using the periodic part of the perturbed Bloch function $|\tilde{u}_0\rangle$ up to first order in spatial gradient. Since terms involving the Berry curvature in Eq. (4) already have at least one explicit spatial derivatives, Bloch functions corrected up to first order are sufficient for a second-order theory.

The exact form of $|\tilde{u}_0\rangle$ can be determined as follows. Let $|\tilde{u}_0\rangle = |u_0\rangle + |\delta u_0\rangle$, where $|\delta u_0\rangle$ is the correction to the wave function caused by the first-order correction \hat{H}' to the local Hamiltonian, where \hat{H}' is obtained by the gradient expansion of \hat{H}_c ,

$$\hat{H}' = \frac{1}{2} \left[(\hat{\boldsymbol{r}} - \boldsymbol{r}_c) \cdot \frac{\partial \hat{H}_c}{\partial \boldsymbol{r}_c} + \frac{\partial \hat{H}_c}{\partial \boldsymbol{r}_c} \cdot (\hat{\boldsymbol{r}} - \boldsymbol{r}_c) \right]. \tag{9}$$

Equation (9) follows from the standard Taylor's expansion, i.e., $\hat{H}[\hat{r}, \hat{p}; \beta_i(\hat{r})] = \hat{H}[\hat{r}, \hat{p}; \beta_i(r_c)] + \hat{H}'$, since $\beta(r)$ varies slowly in space.

In order to calculate $|\delta u_0\rangle$, the method proposed in Ref. [21] is adopted. We construct a wave packet up to first order as

$$|\tilde{W}\rangle = \int d\mathbf{k} e^{i\mathbf{k}\cdot\mathbf{r}} [C_0(\mathbf{k})|u_{0\mathbf{k}}(\mathbf{r}_c)\rangle + \sum_{n\neq 0} C_n(\mathbf{k})|u_{n\mathbf{k}}(\mathbf{r}_c)\rangle],$$
(10)

where C_n can be determined by requiring the wave packet to satisfy the time-dependent Schrödinger equation $\hat{H}|\tilde{W}\rangle = i\partial_t|\tilde{W}\rangle$ with $\hat{H} = \hat{H}_c + \hat{H}'$. After some lengthy but straightforward calculations (see Appendix A for details), we find

$$C_n = \frac{(F_i)_{n0}[i\partial_{k_i} + (A_{k_i})_{00} - r_{ci}]}{\varepsilon_0 - \varepsilon_n} C_0 + \lambda_n C_0, \quad (11)$$

and

$$\lambda_{n} = -\frac{i\partial_{k_{i}}\varepsilon_{0}(F_{i})_{n0}}{\varepsilon_{0} - \varepsilon_{n}} + \frac{i\langle u_{n}|\partial_{k_{i}}\hat{F}_{i}|u_{0}\rangle}{2(\varepsilon_{0} - \varepsilon_{n})} + \sum_{m \neq 0} \frac{(F_{i})_{nm}(A_{k_{i}})_{m0}}{\varepsilon_{0} - \varepsilon_{n}},$$

$$(12)$$

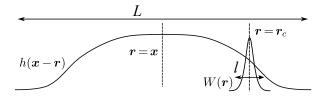


FIG. 1. Sampling function $h(\boldsymbol{x}-\boldsymbol{r})$ and wave packet $W(\boldsymbol{r}_c,\boldsymbol{k}_c)$. The width of sampling function L is large compared to wave packet spread l and is small compared to length scale of macroscopic inhomogeneity. Therefore, the sampling function can be approximated by δ function at the macroscopic level and we can safely perform a Taylor expansion of it within the range of wave packet.

where $\hat{\mathbf{F}} = \partial_{r_c} \hat{H}_c$ is the force, $(F_i)_{mn} = \langle u_{m\mathbf{k}} | \hat{F}_i | u_{n\mathbf{k}} \rangle$ is its matrix element, ε_n is the energy of n-th band of local Hamiltonian H_c , and $(A_{k_i})_{mn} = \langle u_{m\mathbf{k}} | \partial_{k_i} u_{n\mathbf{k}} \rangle$ is the Berry connection. In Eq. (11), the first term represents the mixing between adjacent \mathbf{k} points within the same band, which is not important in insulators because it only contributes a total derivative of k_i as shown in Eq. (A10), whose integration over the entire Brillouin zone vanishes. The second term in Eq. (11) represents mixing between different bands at the same \mathbf{k} point [44]. Therefore, in an insulator,

$$|\delta u_0\rangle = \sum_{n \neq 0} \lambda_n |u_n\rangle.$$
 (13)

B. Coarse-grained macroscopic charge density up to second order

In a perfect crystal, the charge density varies drastically on the microscopic scale between neighbouring lattice sites but is uniform on the macroscopic scale much larger than the lattice constant. Here we are concerned with the macroscopic charge density. With the introduction of spatially varying perturbations on the macroscopic scale, we expect the macroscopic charge density to become inhomogeneous. In this section we will calculate the macroscopic charge density up to second order in spatial gradient in inhomogeneous crystals.

First we need to relate the macroscopic charge density to the microscopic details of the system which are directly calculable from microscopic wave functions. To this end, we introduce the semiclassical coarse graining procedure based on the wave packet method. This procedure has been successfully applied to calculate spin density and current density up to first order [42, 45, 46]. Here we show how to calculate the charge density up to second order.

For simplicity, we consider an insulator at T=0 with a single band (n=0) occupied. We will also set |e|=1 throughout this paper. The charge density can be ex-

pressed as follows

$$\rho(\boldsymbol{x}) = -\iint \frac{d\boldsymbol{r}_c d\boldsymbol{k}_c}{(2\pi)^d} D(\boldsymbol{r}_c, \boldsymbol{k}_c) \langle W | h(\boldsymbol{x} - \hat{\boldsymbol{r}}) | W \rangle, \quad (14)$$

where D is the modified density of states in Eq. (7) and $h(\mathbf{x} - \mathbf{r})$ is a sampling function normalized to unity, i.e., $\int d\mathbf{r} \, h(\mathbf{x} - \mathbf{r}) = 1$. In the above notation, \mathbf{r} is the microscopic coordinate, and \mathbf{x} is the coarse-grained coordinate. As shown in Fig. 1, $h(\mathbf{x} - \mathbf{r})$ is centered at $\mathbf{r} = \mathbf{x}$ with a width somewhere between the microscopic scale of the wave packet and the macroscopic scale of the spatial inhomogeneity. The wave packet $|W(\mathbf{r}_c, \mathbf{k}_c)\rangle$ hence plays the role of "molecules" in the classical coarse graining procedure [1].

From Eq. (14), it is clear that to obtain the charge density, we need two essential elements, i.e., the modified density of states D and the wave packet average of the sampling function. We first calculate D. It is noted from Eq. (8) that $\Omega - J$ is antisymmetric, so D is its Pfaffian. Up to second order we have,

$$D = 1 + \tilde{\Omega}_{k_{ci}r_{ci}} - \frac{1}{2} \left(\Omega_{k_{ci}k_{cj}} \Omega_{r_{ci}r_{cj}} + \Omega_{k_{ci}r_{ci}} \Omega_{r_{ci}k_{ci}} \right) .$$

$$+ \Omega_{k_{ci}r_{ci}} \Omega_{k_{ci}r_{ci}} + \Omega_{k_{ci}r_{ci}} \Omega_{r_{ci}k_{ci}} \right) .$$

$$(15)$$

We emphasize that for the second term, the corrected wave function $|\tilde{u}_0\rangle$ must be used to generate an accurate second-order result, while for the last term, the unperturbed wave function is sufficient because it is already explicitly second order in the spatial gradient. The second and the last term are the first and second Chern form, respectively.

The third term (the second Chern form) in Eq. (15) is ignored in some previous second-order semi-classical theory [21, 44, 47–49] because it vanishes in the special case of uniform electromagnetic fields. To see this, we note that in the case of electric fields, the local Hamiltonian is differed from the unperturbed one by a constant scalar potential and hence the zeroth-order wave function does not depend on the scalar potential and \mathbf{r}_c , leading to vanishing $\Omega_{r_{ci}r_{cj}}$ and $\Omega_{k_{ci}r_{cj}}$. In the case of a constant magnetic field \mathbf{B} , its effect can be taken into account via the Peierls substitution. Under the symmetric gauge $\mathbf{A} = \frac{1}{2}\mathbf{B} \times \mathbf{r}_c$, the zeroth-order wave function reads $|u_0(\mathbf{k}_c + \frac{1}{2}\mathbf{B} \times \mathbf{r}_c)\rangle$. Therefore, we have

$$\partial_{r_{ci}} = \frac{1}{2} \varepsilon_{ijl} B_l \partial_{k_{cj}}. \tag{16}$$

Since the second Chern form is anti-symmetric with respect to all four indices, it has to vanish due to the fact that the Brillouin zone is three-dimensional at most. However, this term can be important in other scenarios. For example, in the case of strain field, it is shown that this term is responsible for the existence of a chiral conducting channel along the line of disclination in metallic systems [50].

After calculating D, next we evaluate the average of the sampling function. We first perform the following

expansion

$$h(\boldsymbol{x} - \hat{\boldsymbol{r}}) = h[(\boldsymbol{x} - \boldsymbol{r}_c) - (\hat{\boldsymbol{r}} - \boldsymbol{r}_c)]$$

$$= h(\boldsymbol{x} - \boldsymbol{r}_c) - \frac{\partial h(\boldsymbol{\xi})}{\partial \xi_i} \bigg|_{\boldsymbol{\xi} = \boldsymbol{x} - \boldsymbol{r}_c} (\hat{r}_i - r_{ci})$$

$$+ \frac{1}{2} \frac{\partial^2 h(\boldsymbol{\xi})}{\partial \xi_i \partial \xi_j} \bigg|_{\boldsymbol{\xi} = \boldsymbol{x} - \boldsymbol{r}_c} (\hat{r}_i - r_{ci})(\hat{r}_j - r_{cj}) + \cdots$$
(17)

This expansion is valid since the sampling function varies slowly within the range of a wave packet. We then approximate the sampling function by the delta function, $h(x - r_c) \approx \delta(x - r_c)$ since its width is much smaller compared to the length scale of the spatial inhomogeneity.

With the help of Eq. (17), we can evaluate the average of the sampling function in Eq. (14) order by order. The zeroth-order term reads

$$\langle W | h(\boldsymbol{x} - \boldsymbol{r}_c) | W \rangle = \delta(\boldsymbol{x} - \boldsymbol{r}_c).$$
 (18)

The first-order term vanishes,

$$\left\langle W \left| \frac{\partial h(\boldsymbol{\xi})}{\partial \xi_{i}} \right|_{\boldsymbol{\xi} = \boldsymbol{x} - \boldsymbol{r}_{c}} (\hat{r}_{i} - r_{ci}) | W \right\rangle
= \frac{\partial h(\boldsymbol{\xi})}{\partial \xi_{i}} \Big|_{\boldsymbol{\xi} = \boldsymbol{x} - \boldsymbol{r}_{c}} \left\langle W | \hat{r}_{i} - r_{ci} | W \right\rangle
= 0.$$
(19)

The last equality holds according to the self-consistency condition $\langle W | \hat{r} | W \rangle = r_c$. Finally, the second-order term reads (details are left in Appendix B)

$$\frac{1}{2} \left\langle W \left| \frac{\partial^2 h(\boldsymbol{\xi})}{\partial \xi_i \partial \xi_j} \right|_{\boldsymbol{\xi} = \boldsymbol{x} - \boldsymbol{r}_c} (\hat{r}_i - r_{ci}) (\hat{r}_j - r_{cj}) |W \right\rangle
= \frac{1}{2} \frac{\partial^2 \delta(\boldsymbol{\xi})}{\partial \xi_i \partial \xi_j} \Big|_{\boldsymbol{\xi} = \boldsymbol{x} - \boldsymbol{r}_c} g_{ij}.$$
(20)

Here g_{ij} is the quantum metric tensor of band 0, which can be expressed in terms of the interband Berry connection as follows

$$g_{ij} = \text{Re} \sum_{n \neq 0} (A_{k_{ci}})_{0n} (A_{k_{cj}})_{n0}.$$
 (21)

Clearly, g_{ij} has the meaning of the electric quadrupole moment of the wave packet [48, 51], representing the charge density contribution from its internal structure. Since Eq. (20) is already explicitly second order in spatial derivatives, it is sufficient to use the unperturbed wave function $|u_0\rangle$ and $|u_n\rangle$ in g_{ij} .

Plugging Eqs. (15), (18)–(20) into Eq. (14), we obtain the full expression of the charge density up to second order in spatial gradient,

$$\rho(\mathbf{x}) = \rho^{(0)}(\mathbf{x}) + \rho^{(1)}(\mathbf{x}) + \rho^{(2)}(\mathbf{x}). \tag{22}$$

The zeroth-order contribution reads

$$\rho^{(0)}(\mathbf{x}) = -\frac{1}{V_{\text{cell}}}, \qquad (23)$$

where V_{cell} is the volume of the unit cell, and the minus sign is due to the negative charge carried by electrons. The first-order contribution is

$$\rho^{(1)}(\boldsymbol{x}) = -\int_{\mathrm{BZ}} \frac{d\boldsymbol{k}}{(2\pi)^d} \Omega_{k_i x_i}, \tag{24}$$

where the unperturbed wave function $|u_0\rangle$ is used in $\Omega_{k_i x_i}$. We note that the integration of \boldsymbol{r}_c in Eq. (14) simply replaces \boldsymbol{r}_c of the integrand with \boldsymbol{x} . Therefore we will use \boldsymbol{x} instead of \boldsymbol{r}_c from now on. We will also drop the subscript c for \boldsymbol{k}_c .

Our focus is on the second-order contribution, given by

$$\rho^{(2)}(\boldsymbol{x}) = \partial_{x_i} \partial_{x_j} q_{ij} - \int_{BZ} \frac{d\boldsymbol{k}}{(2\pi)^d} [\delta \Omega_{k_i x_i} - \frac{1}{2} (\Omega_{k_i k_j} \Omega_{x_i x_j} + \Omega_{k_i x_j} \Omega_{k_j x_i} + \Omega_{k_i x_i} \Omega_{x_j k_j})],$$
(25)

where

$$q_{ij} = -\int_{\text{RZ}} \frac{d\mathbf{k}}{(2\pi)^d} \frac{g_{ij}}{2},\tag{26}$$

and $\delta\Omega_{k_ix_i} = i \langle \partial_{k_i}\delta u_0 | \partial_{x_i}u_0 \rangle + i \langle \partial_{k_i}u_0 | \partial_{x_i}\delta u_0 \rangle + c.c.$ is the perturbative correction to the Berry curvature $\Omega_{k_ix_i}$. We note that only the first term (the quadrupole term) in Eq. (25) is from the spatial average of the sampling function, while the rest comes from the modified density of states in Eq. (15).

Equation (25) is the main result of our paper. The charge density at second order is derived in the most general scenario and hence can be used in diverse cases. In the following, we will illustrate its meaning and establish its validity.

C. Electric polarization up to first order

The charge density at first and second order in Eqs. (24) and (25) can be recast in terms of the electric polarization \boldsymbol{P} using Eq. (1a). We can divide the electric polarization into different orders in spatial gradient,

$$P = P^{(0)} + P^{(1)},$$
 (27)

corresponding to the first-order and second-order charge density, respectively.

 $P^{(0)}$ recovers the familiar result of the electric polarization in a homogeneous system. To see this, we choose the periodic gauge $|\psi_{n\mathbf{k}}\rangle = |\psi_{n\mathbf{k}+\mathbf{G}}\rangle$, where \mathbf{G} is the reciprocal lattice vector. Then from Eq. (24), we find the following zeroth-order polarization $\mathbf{P}^{(0)}$

$$P_i^{(0)} = -\int_{BZ} \frac{d\mathbf{k}}{(2\pi)^d} (A_{k_i})_{00} . \tag{28}$$

This is the exact result originally obtained by King-Smith and Vanderbilt by integrating the adiabatic current [2].

We comment that in the modern theory of the electric polarization from the charge current, it is very important that only the change in the polarization matters, not the polarization itself. To explicitly show this change, artificial time-dependence for the electric polarization is induced, which gives the charge current based on Eq. (1b). Following the similar logic, here we introduce a spatial dependence of the electric polarization, so that the change of the electric polarization can be reflected. This spatial dependence then translates into the charge density.

Our focus is on the first-order polarization $P^{(1)}$. It can be divided into three parts: a perturbative part, a topological part, and a quadrupole-like part,

$$P_i^{(1)} = P_i^P + P_i^T + P_i^Q. (29)$$

The perturbative part reads

$$P_i^P = -\int_{BZ} \frac{d\mathbf{k}}{(2\pi)^d} \delta A_{k_i}, \tag{30}$$

where $\delta A_{k_i} = i \langle u_0 | \partial_{k_i} \delta u_0 \rangle + c.c.$ is the perturbative correction to the intraband Berry connection $(A_{k_i})_{00}$. This contribution has also been identified in Ref. [40], but the explicit expression is not given there. From Eqs. (12) and (13), we obtain the expression of δA_{k_i}

$$\delta A_{k_i} = \sum_{n \neq 0} \frac{(A_{k_i})_{0n}}{\varepsilon_0 - \varepsilon_n} \left[\sum_{m \neq 0} (F_j)_{nm} (A_{k_j})_{m0} + \frac{i}{2} \langle u_n | \partial_{k_j} \hat{F}_j | u_0 \rangle - \partial_{k_j} \varepsilon_0 \frac{i(F_j)_{n0}}{\varepsilon_0 - \varepsilon_n} \right] + c.c..$$
(31)

The topological part P_i^T is obtained by evaluating the second Chern form under the periodic gauge, i.e.

$$P_i^T = -\int_{BZ} \frac{d\mathbf{k}}{(2\pi)^d} \frac{1}{2} (A_{x_j} \Omega_{k_i k_j} + A_{k_i} \Omega_{k_j x_j} + A_{k_j} \Omega_{x_j k_i}).$$
(32)

We recognize that the integrand in the above equation is of Chern-Simons 3-form. The same expression has also been obtained in Ref. [40].

The quadrupole-like part P_i^Q comes from the quadrupole moment of the wave packet g_{ij} ,

$$P_i^Q = -\partial_{x_i} q_{ij}. (33)$$

This is a new term which has not been identified in Ref. [40]. We will show that this term is significant for the gauge invariance of the first-order electric polarization.

Finally, we mention that when the inhomogeneity is introduced by uniform electromagnetic fields, our result is consistent with previous results [20, 21]. In particular, the quadrupole-like contribution vanishes in these cases. In the electric field case, the zeroth-order local wave function $|u_0\rangle$ is unchanged, rendering q_{ij} independent of real

space coordinate and hence leading to a vanishing P_i^Q . In the case of a constant magnetic field \boldsymbol{B} , using Eq. (16) we find that P_i^Q reduces to a total derivative with respect to \boldsymbol{k} , whose integration over the entire Brillouin zone has to vanish.

D. Multi-band formulae of the electric polarization

We now generalize our result to the multi-band case. For the total polarization, this can be done by summing over all occupied bands. However, in the above we have separated $P^{(1)}$ into three contributions. For this separation to hold physical meanings, each contribution should be invariant under an U(N) gauge transformation in the Hilbert space of occupied bands. Since the Chern-Simons 3-form and the quantum metric have well known multiband expressions, we can write down the corresponding polarization in the multi-band case,

$$P_i^T = -\frac{1}{2} \int_{BZ} \frac{d\mathbf{k}}{(2\pi)^d} \operatorname{Tr} \left\{ \mathbf{A}_{x_j} \mathbf{\Omega}_{k_i k_j} + \mathbf{A}_{k_i} \mathbf{\Omega}_{k_j x_j} + \mathbf{A}_{k_j} \mathbf{\Omega}_{x_j k_i} + i(\mathbf{A}_{x_j} \mathbf{A}_{k_i} \mathbf{A}_{k_j} - \mathbf{A}_{x_j} \mathbf{A}_{k_j} \mathbf{A}_{k_i}) \right\},$$
(34)

$$P_i^Q = \frac{1}{2} \partial_{x_j} \int_{BZ} \frac{d\mathbf{k}}{(2\pi)^d} \operatorname{Re} \sum_{n \in \operatorname{occ}}^{m \in \operatorname{unocc}} (A_{k_i})_{nm} (A_{k_j})_{mn}, \quad (35)$$

where \mathbf{A}_{ξ_i} is the matrix form of $(A_{\xi_i})_{nn'}$, $\mathbf{\Omega}_{\xi_i\xi_j} = \partial_{\xi_i}\mathbf{A}_{\xi_j} - \partial_{\xi_j}\mathbf{A}_{\xi_i} - i[\mathbf{A}_{\xi_i},\mathbf{A}_{\xi_j}]$ is the non-Abelian Berry curvature. For the perturbative contribution, the resulting multi-band formula is too complicated (see Appendix C for details). We find that it is more convenient to combine P^Q and P^P together into a non-topological contribution $P^N = P^Q + P^P$, which can be written as

$$\begin{split} P_i^N &= \int_{\mathrm{BZ}} \frac{d\boldsymbol{k}}{(2\pi)^d} \operatorname{Re} \\ &\sum_{n \in \mathrm{occ}} \frac{(V_i)_{nm}(V_j)_{mm'}(F_j)_{m'n} - (V_i)_{nm}(F_j)_{mm'}(V_j)_{m'n}}{(\varepsilon_n - \varepsilon_m)^2 (\varepsilon_n - \varepsilon_{m'})} \\ &+ \sum_{n,n' \in \mathrm{occ}} \frac{(V_i)_{nm}(F_j)_{mn'}(V_j)_{n'n} - (V_i)_{nm}(V_j)_{mn'}(F_j)_{n'n}}{(\varepsilon_n - \varepsilon_m)^2 (\varepsilon_{n'} - \varepsilon_m)}, \end{split}$$

where $\hat{V}_i = \partial_{k_i} \hat{H}_c$ is the velocity operator, $(V_i)_{mn} = \langle u_m | \hat{V}_i | u_n \rangle$ is its matrix element. One can readily show that Eq. (36) is explicitly gauge invariant.

We mention that although the total polarization in the multi-band case is the summation of the single-band polarization over all the occupied bands, each contribution is not. Take the quadrupole-like contribution as an exam-

ple. By summing over all the occupied bands, it becomes

$$\frac{1}{2}\partial_{x_{j}}\int_{\mathrm{BZ}}\frac{d\mathbf{k}}{(2\pi)^{d}}\mathrm{Re}\left[\sum_{n\in\mathrm{occ}}^{m\in\mathrm{unocc}}(A_{k_{i}})_{nm}(A_{k_{j}})_{mn} + \sum_{n,n'\in\mathrm{occ}}^{n\neq n'}(A_{k_{i}})_{nn'}(A_{k_{j}})_{n'n}\right].$$
(37)

The resulting formula has an additional term which is not gauge invariant compared to Eq. (35). Other contributions have similar issues, but the additional terms of all three contributions cancel with each other. Therefore, we can see that the quadrupole-like term from the coarse-graining process plays an important role here, without which one cannot make the total polarization gauge-invariant.

III. APPLICATIONS

To validate our theory as well as to demonstrate its utility, in this section we apply it to several specific model systems.

A. Strain induced charge density

We first consider an exactly solvable problem: the charge density in the presence of a constant strain. The effect of a constant strain is merely a change of the lattice constant from a to a(1+t), and the charge density of the deformed crystal is given by

$$\rho_e = -\frac{1}{a^d (1+t)^d}$$

$$= -\frac{1}{V_{\text{cell}}} \left[1 - dt + \frac{d(d+1)}{2} t^2 + O(t^3) \right],$$
(38)

where d is the dimension of the system and $V_{\text{cell}} = a^d$ is the unit cell volume. We emphasize that only the electron charge density is considered here; the total charge density is always zero due to the charge neutrality condition.

We now derive the charge density using our secondorder theory. A deformed crystal with atomic displacement $\{u_\ell\}$ may be described by the Hamiltonian [41]

$$\hat{H} = \frac{\hat{\boldsymbol{p}}^2}{2m} + V[\hat{\boldsymbol{r}} - \boldsymbol{u}(\hat{\boldsymbol{r}})] + s_{ij}(\hat{\boldsymbol{r}})\mathcal{V}_{ij}[\hat{\boldsymbol{r}} - \boldsymbol{u}(\hat{\boldsymbol{r}})], \quad (39)$$

where $V(\mathbf{r})$ is the periodic potential, $\mathbf{u}(\mathbf{r})$ is the continuous displacement field satisfying $\mathbf{u}(\mathbf{R}_{\ell} + \mathbf{u}_{\ell}) = \mathbf{u}_{\ell}$ with \mathbf{R}_{ℓ} being the equilibrium position of the ℓ th atom, and s_{ij} is the unsymmetrized strain tensor $s_{ij} = \partial u_i / \partial r_j$. Detailed derivation of the approximate potential and the definition of \mathcal{V}_{ij} can be found in Appendix D.

To apply our theory, the first step is to identify the local Hamiltonian and its first-order correction. In this case, the local Hamiltonian is obtained by replacing $u(\hat{r})$

with its value at r_c in the full Hamiltonian Eq. (39) and keeping only the zeroth-order term,

$$\hat{H}_c = \frac{\hat{\boldsymbol{p}}^2}{2m} + V[\hat{\boldsymbol{r}} - \boldsymbol{u}(\boldsymbol{r}_c)]. \tag{40}$$

We see that the effect of a constant displacement field $\boldsymbol{u}(\boldsymbol{r}_c)$ is simply a shift of the position coordinate. Therefore, the periodic part of the local Bloch function is given by $u_{n\boldsymbol{k}}[\boldsymbol{r}-\boldsymbol{u}(\boldsymbol{r}_c)]$. We caution readers that the continuous displacement field $(\boldsymbol{u} \text{ or } u_i)$ should not be confused with the periodic part of the Bloch state, $|u_n\rangle$.

As for the first-order correction, we note that the full Hamiltonian (39) already contains a term that is explicitly first order in the spatial gradient. Therefore the first order correction to the local Hamiltonian contains two terms,

$$\hat{H}^{(1)} = \hat{H}' + \delta \hat{H},\tag{41}$$

where \hat{H}' , defined in Eq. (9), is the gradient expansion of \hat{H}_c , and

$$\delta \hat{H} = s_{ij}(\mathbf{r}_c) \mathcal{V}_{ij} [\hat{\mathbf{r}} - \mathbf{u}(\mathbf{r}_c)]. \tag{42}$$

Next we calculate the Berry connections and Berry curvatures using the unperturbed local Bloch functions. For simplicity, we assume that only one band is occupied. The Berry connections in the deformed crystal are given by

$$A_{r_{ci}} = i \langle u_0 | \partial_{r_{ci}} u_0 \rangle = f_j(\mathbf{k}) s_{ji}(\mathbf{r}_c), \tag{43}$$

$$A_{k_{+}} = i \langle u_{0} | \partial_{k_{+}} u_{0} \rangle , \qquad (44)$$

where $f_i = m\partial_{k_i}\varepsilon_0 - k_i$, and we have used the identity $\hat{p}_i = -i\partial_{r_i} = m\partial_{k_i}\hat{H}_c - k_i$. The corresponding Berry curvatures are

$$\Omega_{r_{ci}r_{ci}} = 0, \qquad \Omega_{k_ir_{ci}} = s_{li}\partial_{k_i}f_l. \tag{45}$$

With the above preparations, the first-order charge density $\rho^{(1)}$ can be obtained by plugging Eq. (45) into Eq. (24),

$$\rho^{(1)} = \int_{BZ} \frac{d\mathbf{k}}{(2\pi)^d} s_{ji} \partial_{k_i} f_j = \frac{s_{ii}}{V_{\text{cell}}}.$$
 (46)

The second-order charge density $\rho^{(2)}$ consists of three parts, $\rho^{(2)} = \rho^Q + \rho^P + \rho^T$. For the topological part, it is sufficient to use the unperturbed local Bloch functions. Plugging Eq. (45) into Eq. (25), we have

$$\rho^{T} = \frac{1}{2} \int_{BZ} \frac{d\mathbf{k}}{(2\pi)^{d}} (s_{lj} \partial_{k_{i}} f_{l} s_{ti} \partial_{k_{j}} f_{t} - s_{lj} \partial_{k_{j}} f_{l} s_{ti} \partial_{k_{i}} f_{t})$$

$$= \frac{s_{ij} s_{ji} - s_{ii} s_{jj}}{2V_{\text{cell}}}.$$
(47)

For the quadrupole-like part, it is straightforward to show that g_{ij} is independent of the spatial coordinate, therefore

$$\rho^Q = 0. \tag{48}$$

The perturbative part has two contributions, arising from corrections to the wave function due to H' and δH in Eq. (41). Since δH respects the translational symmetry, its correction to the wave function can be readily obtained by perturbation theory. For H', its contribution to the charge density can be evaluated using Eq. (30) and (31). The operator \hat{F} in Eq. (31) takes the following form in a deformed crystal,

$$\hat{F}_i = -im[\hat{V}_j, \hat{H}_c]s_{ji}. \tag{49}$$

Putting everything together, we arrive at

$$\rho^{P} = \int_{BZ} \frac{d\mathbf{k}}{(2\pi)^{d}} \sum_{n \neq 0} \frac{(A_{k_{i}})_{0n}}{\varepsilon_{0} - \varepsilon_{n}} \left[(\mathcal{V}_{lj})_{n0} - m\partial_{k_{j}} \varepsilon_{0} (V_{l})_{n0} \right]$$

$$+ \sum_{n' \neq 0} im(\varepsilon_{n} - \varepsilon_{n'}) (V_{l})_{nn'} (A_{k_{j}})_{n'0} \left[\frac{\partial s_{lj}}{\partial x_{i}} + c.c. \right]$$
(76)

where term containing $(\mathcal{V}_{lj})_{n0} = \langle u_n | \mathcal{V}_{lj} | u_0 \rangle$ is due to $\delta \hat{H}$.

If a small constant strain is imposed, then $u_{\ell} = tR_{\ell}$. The resulting displacement field and the strain tensor read

$$u(\mathbf{x}) = \frac{t}{t+1}\mathbf{x}, \quad s_{ij} = \frac{t}{t+1}\delta_{ij}$$
 (51)

The first-order charge density in Eq. (46) becomes

$$\rho^{(1)} = \frac{1}{V_{\text{cell}}} \frac{t}{1+t} d. \tag{52}$$

For the second-order charge density, the perturbative contribution ρ^P vanishes since $\partial_{x_i} s_{lj} = 0$, and the topological contribution is given by

$$\rho^{T} = -\frac{1}{V_{\text{cell}}} \frac{d(d-1)}{2} \left(\frac{t}{t+1}\right)^{2}.$$
 (53)

We note that $\rho^T=0$ for d=1, because topological part needs at least two dimensions to be nonzero [40]. Adding $\rho^{(0)}$, $\rho^{(1)}$ and $\rho^{(2)}$ together, the charge density up to second order reads

$$\rho = -\frac{1}{V_{\text{cell}}} \left[1 - d\frac{t}{t+1} + \frac{d(d-1)}{2} (\frac{t}{t+1})^2 \right]
= -\frac{1}{V_{\text{cell}}} \left[1 - dt + \frac{d(d+1)}{2} t^2 + O(t^3) \right].$$
(54)

This is consistent with the exact result of the charge density in Eq. (38), confirming the validity of our theory.

B. Modified SSH model

In this section, we consider a one-dimensional modified Su-Schrieffer-Heegar (SSH) model. The focus is on the non-topological contribution of first-order polarization, since the topological contribution vanishes in one-dimensional systems [40]. We will also discuss how the

coarse graining procedure should be carried out in the numerical simulation.

Our model has two sublattices as depicted in Fig. 2(a) with different hopping strengths t_1 and t_2 . In addition, we add a second nearest neighbor hopping with strength t_0 , which makes it different from the original SSH model. The Hamiltonian reads

$$H_{1} = (t_{1}\hat{a}_{R,1}^{\dagger}\hat{a}_{R,2} + t_{2}\hat{a}_{R,1}^{\dagger}\hat{a}_{R-1,2} + h.c.) + t_{0}(\hat{a}_{R,1}^{\dagger}\hat{a}_{R+1,1} + \hat{a}_{R,2}^{\dagger}\hat{a}_{R+1,2} + h.c.),$$
(55)

where $\hat{a}_{R,i}^{\dagger}(\hat{a}_{R,i})$ is the electron creation (annihilation) operator on the lattice as shown in Fig. 2(a). The lattice constant is set to be 1.

We introduce the Fourier transformation,

$$\hat{a}_{k,i} = \frac{1}{\sqrt{N}} \sum_{R} \hat{a}_{R,i} e^{-ik(R+\tau_i)},$$

$$\hat{a}_{R,i} = \frac{1}{\sqrt{N}} \sum_{k} \hat{a}_{k,i} e^{ik(R+\tau_i)},$$
(56)

where τ_i (i = 1, 2) is the atomic position within the unit cell. Let $\tau_1 = 0$ and $\tau_2 = d$. Then the Bloch Hamiltonian is

$$H_1 = 2t_0 \cos k \,\sigma_0 + [t_1 \cos kd + t_2 \cos k(1-d)]\sigma_x - [t_1 \sin kd - t_2 \sin k(1-d)]\sigma_y,$$
(57)

where σ_x and σ_y are Pauli matrices in the sublattice space, and σ_0 is the identity matrix. It is clear that the second nearest neighbor hopping t_0 breaks the particle-hole symmetry.

We now introduce a spatial dependence into t_1 , with a profile

$$t_1(x) = 2 + t \tanh(x/L).$$
 (58)

This inhomogeneity in t_1 can induce a polarization. We stress here that the spatial variation of parameters rather than their magnitude must be small for our theory to hold, which means t can be large as long as we keep t/L small.

At zeroth order, the electric polarization depends on the relative strength between t_1 and t_2 [3]. With our choice of t_1 in Eq. (58), we always have $t_1 > t_2$ across the entire sample, so $P^{(0)}$ vanishes. Therefore, the leading order contribution to the polarization comes from the first-order contribution.

We now use Eqs. (34) and (36) to calculate the first-order polarization and the corresponding charge density. In one dimension, the topological part of the first-order polarization vanishes [40], so the only nonzero contribution is from the non-topological part P_i^N in Eq. (36). For P_i^N to be nonzero, the second nearest neighbor hopping is essential because it breaks the particle-hole symmetry. A detailed discussion can be found in Appendix E. The

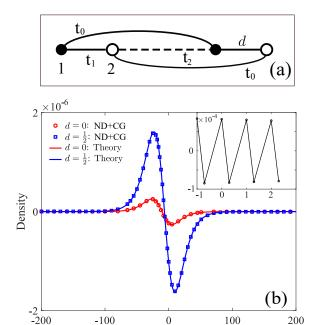


FIG. 2. (color online) (a) Model configuration of H_1 . t_1 and t_2 are intracell and intercell nearest neighbor hopping, and t_0 is second nearest neighbor hopping which breaks particle-hole symmetry. d is the distance between the two sites within the unit cell. (b) Charge density calculated by coarse graining (CG) after numerical diagonalization (ND) and our theory for d=0,1/2. The parameters used in the simulation are: $t_0=0.2, t_1(x)=2+0.3 \tanh(x/L), t_2=1, L=25, \epsilon=2$. The inset of (b) is the charge q_n^i at lattice point calculated by numerical diagonalization of the tight-binding Hamiltonian.

Х

induced polarization reads

$$P^{N} = \int_{0}^{2\pi} \frac{dk}{2\pi} \left[\frac{t_{0}t_{2}^{2} \sin^{2}k(t_{2} + t_{1}\cos k)}{2(t_{1}^{2} + t_{2}^{2} + 2t_{1}t_{2}\cos k)^{5/2}} - d \frac{t_{0}t_{2}\sin^{2}k}{2(t_{1}^{2} + t_{2}^{2} + 2t_{1}t_{2}\cos k)^{3/2}} \right] \partial_{x}t_{1}.$$
(59)

The charge density can be obtained by taking the divergence of P^N . We see that the charge density depends on d, the distance between the two sites within the unit cell.

To verify our result, we numerically diagonalize the tight-binding Hamiltonian in Eq. (55) on a finite sample, obtaining the charge at sublattice i of the nth unit cell q_n^i . Two problems are present here: (i) charge q_n^i oscillates between sublattices as shown in the inset of Fig. 2(b), which is unlikely to produce a smooth charge density; (ii) as there is no dependence on intracell site distance d in Eq. (55), it is clear that q_n^i is independent of d, which seems contradictory to our theory as shown in Eq. (59). To reconcile these problems, it is important to keep in mind that our theory gives the macroscopic charge density. Therefore, we have to obtain the numerical macroscopic charge density from the microscopic quantity q_n^i . For this purpose, we carry out the coarse

graining procedure on the numerical data as follows

$$\rho(x) = \sum_{n} [q_n^1 \delta(x - n) + q_n^2 \delta(x - n - d)],$$

$$\rho_c(x) = \int dx' h(x - x') \rho(x').$$
(60)

Here $\rho(x)$ is the microscopic charge density, which consists of a series of spikes, and $\rho_c(x)$ is the macroscopic charge density after coarse graining with h(x) being the sampling function as discussed in Sec. IIB. In our calculation, we have chosen $h(x) = \frac{1}{\sqrt{\pi}\epsilon} \exp\left(-x^2/\epsilon^2\right)$. The coarse-grained charge density $\rho_c(x)$ shows little dependence of ϵ as long as ϵ is larger than the lattice constant, but smaller than the length scale of the spatial variation of $t_1(x)$. We can see that in this way the numerical charge density becomes smooth and the d-dependence is introduced by $\delta(x-n-d)$. The resulting charge density is plotted in Fig. 2(b) for d=0 and $d=\frac{1}{2}$. It is clear that our theory gives excellent agreement in both scenarios.

C. Two dimensional square lattice model

We now consider a two-dimensional tight-binding model, which has been studied previously in the context of charge fractionalization [52, 53] and higher-order topological insulators [54, 55]. We will focus on the topological contribution of first-order polarization and relate it to the emergence of quantized fractional charge.

As depicted in Fig. 3(a), the model has four atoms in each unit cell forming a square with edge length of 1/2, while the lattice constants are set to be 1. The onsite potential of atoms 1,2 (atoms 3,4) is Δ ($-\Delta$). The intracell (intercell) hoppings are $1+m_x$ ($1-m_x$) and $1+m_y$ ($1-m_y$) along the x and y direction, respectively. The dashed line represents a negative sign of the hopping resulting from the π flux threading each plaquette.

The corresponding Bloch Hamiltonian reads

$$H_2 = -2\cos\frac{k_x}{2}\sigma_x\tau_z + 2m_x\sin\frac{k_x}{2}\sigma_y\tau_0$$

$$+2\cos\frac{k_y}{2}\sigma_x\tau_x + 2m_y\sin\frac{k_y}{2}\sigma_x\tau_y$$

$$+\Delta\sigma_z\tau_0,$$
(61)

where σ, τ are Pauli matrices for the degrees of freedom within a unit cell, and τ_0 is the identity matrix. It has two doubly degenerate bands, with band energies $\pm \varepsilon$,

$$\varepsilon = \sqrt{4\sum_{i=x,y} (\cos^2 \frac{k_i}{2} + m_i^2 \sin^2 \frac{k_i}{2}) + \Delta^2}.$$
 (62)

The Hamiltonian is gapped across the whole Brillouin zone unless $m_x = m_y = 0$ and $\Delta = 0$. We consider the system at half filling, which means the lower doubly degenerate bands are occupied. Suppose there is a vortex in the spatial dependence of (m_x, m_y) , i.e.,

$$m_x + im_y = m(r)e^{i(\theta + \pi/4)},$$
 (63)

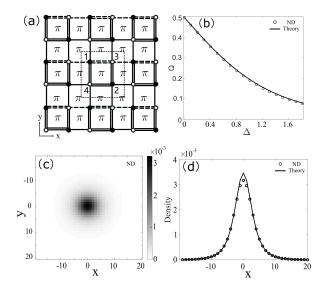


FIG. 3. (a) Model configuration of H_2 . The onsite potential of atoms 1, 2 (atoms 3, 4) is Δ ($-\Delta$), while dashed lines represent negative signs of hopping resulting from π flux threaded through each plaquette. (b) Comparison of total charge calculated by numerical diagonalization (circle) and our theory (solid line). (c) Charge density when $\Delta=0.8$ calculated by numerical diagonalization. (d) Charge density along y=0 in (c) calculated by numerical diagonalization (circle) and our theory (solid line). Parameters used in the simulation are $m(r)=0.9 \tanh(r/L), L=10$. The size of the lattice is 40×40 .

where r, θ are polar coordinates of real space position. We will study the polarization charge carried by the vortex.

At zeroth order, polarization of this model vanishes as long as it is gapped, so the leading order of polarization comes in at the first order. The non-topological first-order polarization P_i^N vanishes due to the particle-hole symmetry and degeneracy as shown in Appendix E. For the topological contribution, it is easier to directly calculate the corresponding charge density in Eq. (25),

$$\rho^T = \int_{BZ} \frac{d\mathbf{k}}{(2\pi)^2} \frac{6\Delta}{\varepsilon^5} \sin^2 \frac{k_x}{2} \sin^2 \frac{k_y}{2} \frac{m(r)m'(r)}{r}, \qquad (64)$$

which shows that when $|\Delta|$ is small, the charge is concentrated around the the vortex core where $m(r=0) = 0, \varepsilon_{min} = |\Delta|$. On the other hand, the parameters (m_x, m_y) vary rapidly near the vortex core, e.g.,

$$\partial_x m_x = \cos\theta \partial_r m_x(r,\theta) - \frac{\sin\theta}{r} \partial_\theta m_x(r,\theta),$$
 (65)

where the second term is divergent at r = 0. For this reason, our theory can only give the correct charge density away from the vortex core as shown in Fig. 3(d). Fortunately, the total charge can be determined by the polarization at the boundary far from the vortex core, where our theory is valid. The total charge calculated by integration of Eq. (64) over real space (solid line) and diagonalization of tight-binding Hamiltonian (circle) are

plotted in Fig. 3(b), from which we can see that they agree with each other quite well. We note that when $\Delta = 0$, the charge carried by the vortex is quantized to 1/2. Although this quantized fractional charge is already studied in Ref. [52, 53] using a continuum theory, our theory can provide an alternative perspective.

The total charge resulting from the topological part of first-order polarization in two-dimensional systems can be also formulated as

$$Q = -\int d\mathbf{x} \nabla \cdot \mathbf{P}^{T}$$

$$= -\int_{0}^{2\pi} d\theta (r P_{r}^{T})|_{r=+\infty}.$$
(66)

 P_r^T is the radial component of the topological part of first-order polarization,

$$P_r^T = P_x^T \cos \theta + P_y^T \sin \theta, \tag{67}$$

where $P_i^T(i=x,y)$ is the Cartesian component of \mathbf{P}^T in Eq. (32). With the transformation relation between polar and Cartesian coordinate,

$$\partial_x = \cos \theta \partial_r - \frac{1}{r} \sin \theta \partial_\theta,$$

$$\partial_y = \sin \theta \partial_r + \frac{1}{r} \cos \theta \partial_\theta,$$
(68)

we can obtain the radial component P_r^T ,

$$P_r^T = -\frac{1}{2r} \int_{BZ} \frac{d\mathbf{k}}{(2\pi)^2} (A_{k_x} \Omega_{k_y \theta} + A_{k_y} \Omega_{\theta k_x} + A_{\theta} \Omega_{k_x k_y}).$$

$$(69)$$

Therefore, the total charge is given by

$$Q = \frac{1}{8\pi^2} \int_0^{2\pi} d\theta \int_{BZ} d\mathbf{k} (A_{k_x} \Omega_{k_y \theta} + A_{k_y} \Omega_{\theta k_x} + A_{\theta} \Omega_{k_x k_y}),$$
(70)

where the integrand is Chern-Simons 3-form in the parameter space (k_x, k_y, θ) . If we treat θ as the lattice momentum of the third dimension, Eq. (70) also gives the quantized magnetoelectric polarizability [19] of the effective three-dimensional Hamiltonian $H(k_x, k_y, k_z = \theta)$ without factor e^2/h , which is quantized under symmetry reversing the space-time orientation. Therefore, Q is quantized if the corresponding effective Hamiltonian $H(k_x, k_y, k_z = \theta)$ respects symmetry reversing the spacetime orientation. Similar connections are also proposed in Ref. [56, 57].

To understand the quantized fractional charge in our model, we only need to identify the required symmetry. We first define a C_4 rotation operator \hat{r}_4 ,

$$\hat{r}_4 = \begin{pmatrix} 0 & \tau_x \\ -\tau_z & 0 \end{pmatrix}, \tag{71}$$

where \hat{r}_4 obeys $\hat{r}_4^4 = -1$ (the minus sign is due to the π flux per unit cell). Then it can be verified that when $\Delta = 0$.

$$\hat{r}_4 H_2(\mathbf{k}, \theta) \hat{r}_4^{-1} = H_2(R_4 \mathbf{k}, -\theta),$$
 (72)

where R_4 is the rotation of crystal momentum by $\pi/2$, i.e., $R_4(k_x,k_y)=(k_y,-k_x)$. Alternatively, the corresponding effective three-dimensional Hamiltonian $H_2(k_x,k_y,k_z=\theta)$ has the artificial $C_{4z}M_z$ symmetry [57], i.e., $\hat{r}_4H_2(k_x,k_y,k_z)\hat{r}_4^{-1}=H_2(k_y,-k_x,-k_z)$, where M_z is the mirror symmetry with respect to the xy-plane. Since $C_{4z}M_z$ symmetry reverses the space-time orientation, the total charge is quantized as shown above.

IV. SUMMARY

In this paper, we derive the macroscopic charge density up to second order in spatial gradient in inhomogeneous crystals using semiclassical coarse graining procedure based on the wave packet method. It can be further reformulated by electric polarization, whose first-order contribution consists of a perturbative, a topological and a quadrupole-like part. The topological part can be related to the quantized fractional charge carried by a vortex in two-dimensional systems. Then we generalize our results to gauge-invariant multi-band formulae. Finally, we verify our theory in several model systems.

ACKNOWLEDGMENTS

This work is mainly supported by the Department of Energy, Basic Energy Sciences, Grant No. DE-SC0012509. Y.Z. is also supported by the National Key R&D Program of China (Grants No. 2017YFA0303302, No. 2018YFA0305602), National Natural Science Foundation of China (Grant No. 11921005). D.X. acknowledges the support of a Simons Foundation Fellowship in Theoretical Physics. Y.Z. also acknowledges financial support from China Scholarship Council (No. 201806010045) during his stay at Carnegie Mellon University.

Appendix A: Derivation of wave function correction up to first order

In this section, we will derive the wave function correction up to first order in spatial gradient following the method used in Ref. [21].

For our purpose, we need to construct a wave packet $|\tilde{W}\rangle$ corrected up to first order as shown in Eq. (10). As an approximate solution, it should satisfy the time-dependent Schrödinger equation $\hat{H}|\tilde{W}\rangle = i\partial_t|\tilde{W}\rangle$ with $\hat{H} = \hat{H}_c + \hat{H}'$, where \hat{H}' is the gradient expansion of H_c defined in Eq. (9). We can then use this Schrödinger equation to relate expansion coefficient C_n to C_0 .

We first consider both sides of the Schrödinger equation respectively. Since $|u_0\rangle$ and $|u_n\rangle$ all depend on t implicitly through wave packet center \mathbf{r}_c , the dynamic

part of the Schrödinger equation reads

$$i\partial_{t}|\tilde{W}\rangle$$

$$= \int d\mathbf{k}e^{i\mathbf{k}\cdot\mathbf{r}}(\tilde{\varepsilon}_{0}C_{0}|u_{0}\rangle + \sum_{n\neq0}\tilde{\varepsilon}_{0}C_{n}|u_{n}\rangle)$$

$$+ i\int d\mathbf{k}e^{i\mathbf{k}\cdot\mathbf{r}}C_{0}\dot{\mathbf{r}}_{c}\cdot\partial_{\mathbf{r}_{c}}|u_{0}\rangle$$

$$+ i\sum_{n\neq0}\int d\mathbf{k}e^{i\mathbf{k}\cdot\mathbf{r}}C_{n}\dot{\mathbf{r}}_{c}\cdot\partial_{\mathbf{r}_{c}}|u_{n}\rangle,$$
(A1)

where $\tilde{\varepsilon}_0$ is the energy of the wave packet. We have used the identities $i\dot{C}_0 = \tilde{\varepsilon}_0$, $i\dot{C}_n = \tilde{\varepsilon}_0$ in the above derivation. The first two terms in Eq. (A1) are the effect of dynamic phase, while the remaining terms result from the change of Bloch states in the parameter space spanned by r_c . The energetic part of the Schrödinger equation is

$$\hat{H}|\tilde{W}\rangle
= \int d\mathbf{k}e^{i\mathbf{k}\cdot\mathbf{r}}(\varepsilon_0 C_0|u_0\rangle + \sum_{n\neq 0} \varepsilon_n C_n|u_n\rangle)
+ \int d\mathbf{k}e^{i\mathbf{k}\cdot\mathbf{r}}(C_0\hat{H}'|u_0\rangle + \sum_{n\neq 0} C_n\hat{H}'|u_n\rangle),$$
(A2)

where ε_0 and ε_n are the eigenenergies of local Hamiltonian \hat{H}_c .

Next we change the integration variables in Eqs. (A1)(A2) from \mathbf{k} to \mathbf{k}' and take the inner product $\langle u_n|e^{-i\mathbf{k}\cdot\mathbf{r}}$ to both sides of the Schrödinger equation. In the following derivation, we keep terms up to first order because we only focus on the leading contribution of C_n . The dynamic part is

$$\langle u_n | e^{-i\boldsymbol{k}\cdot\boldsymbol{r}} i\partial_t | W \rangle$$

$$= \tilde{\varepsilon}_0 C_n + C_0 \dot{\boldsymbol{r}}_c \cdot \langle u_n | i\partial_{\boldsymbol{r}_c} | u_0 \rangle$$

$$+ \sum_{m \neq 0} C_m \dot{\boldsymbol{r}}_c \cdot \langle u_n | i\partial_{\boldsymbol{r}_c} | u_m \rangle$$

$$\approx \varepsilon_0 C_n + C_0 \boldsymbol{v}_0 \cdot \langle u_n | i\partial_{\boldsymbol{r}_c} | u_0 \rangle,$$
(A3)

where $v_0 = \partial_k \varepsilon_0$. In the last step, the term containing C_m is discarded since C_n is of first order in spatial gradient, making this term of second order in total. Wave packet velocity $\dot{\boldsymbol{r}}_c$ is approximated by band group velocity \boldsymbol{v}_0 which is its leading order contribution according to Eq. (4a). We also replace the wave packet energy $\tilde{\varepsilon}_0$ with its lowest order contribution ε_0 .

For the energetic part,

$$\langle u_n | e^{-i\mathbf{k}\cdot\mathbf{r}} \hat{H} | W \rangle$$

$$\approx \varepsilon_n C_n$$

$$+ \int d\mathbf{k}' C_0(\mathbf{k}') \langle u_{n\mathbf{k}}(\mathbf{r}_c) | e^{i(\mathbf{k}'-\mathbf{k})\cdot\mathbf{r}} \hat{H}' | u_{0\mathbf{k}'}(\mathbf{r}_c) \rangle.$$
(A4)

The term with both C_n and \hat{H}' is discarded because \hat{H}' is also of first order. We denote the second term of Eq.

(A4) as Λ . Using the identity [41]

$$\langle \psi_{m\mathbf{k}} | \hat{r}_i | \psi_{n\mathbf{k}'} \rangle = \left[(A_{k_i})_{mn} + i\delta_{mn} \frac{\partial}{\partial k_i} \right] \delta(\mathbf{k} - \mathbf{k}'), \quad (A5)$$

where $(A_{k_i})_{mn} = \langle u_m | i \partial_{k_i} u_n \rangle$ is the Berry connection, and substituting Eq. (9) into Eq. (A4), we get

$$\Lambda = \frac{1}{2} \sum_{m} \left[(F_i)_{nm} (A_{k_i})_{m0} + (A_{k_i})_{nm} (F_i)_{m0} \right] C_0$$

$$+ \frac{i}{2} \left[\partial_{k_i} (F_i)_{n0} \right] C_0 + (F_i)_{n0} (i\partial_{k_i} - r_{ci}) C_0,$$
(A6)

where operator $\hat{F}_i = \partial_{r_{ci}} \hat{H}_c$, $(F_i)_{nm} = \langle u_n | \hat{F}_i | u_m \rangle$. In the above derivation, we first insert identity $I = \sum_m \int d\mathbf{k} |\psi_{m\mathbf{k}}\rangle \langle \psi_{m\mathbf{k}}|$ between operator \hat{F} and \hat{r} , then use integration by parts. Expanding $\partial_{k_i} F_{n0}$, the above equation becomes

$$\Lambda = \left[\sum_{m} (F_i)_{nm} (A_{k_i})_{m0} + \frac{i}{2} \langle u_n | \partial_{k_i} \hat{F}_i | u_0 \rangle \right] C_0$$

$$+ (F_i)_{n0} (i\partial_{k_i} - r_{ci}) C_0.$$
(A7)

With all the preparations, we now compare Eq. (A3) and Eq. (A4), which gives

$$C_n = \frac{(F_i)_{n0}[i\partial_{k_i} + (A_{k_i})_{00} - r_{ci}]}{\varepsilon_0 - \varepsilon_n} C_0 + \lambda_n C_0, \quad (A8)$$

where

$$\lambda_{n} = -\frac{v_{0i}\langle u_{n}|i\partial_{r_{ci}}u_{0}\rangle}{\varepsilon_{0} - \varepsilon_{n}} + \frac{i\langle u_{n}|\partial_{k_{i}}F_{i}|u_{0}\rangle}{2(\varepsilon_{0} - \varepsilon_{n})} + \frac{1}{\varepsilon_{0} - \varepsilon_{n}}\sum_{m\neq 0} (F_{i})_{nm}(A_{k_{i}})_{m0}.$$
(A9)

Then we can calculate the center of the wave packet r_c up to first order in spatial gradient,

$$\mathbf{r}_{c} = \langle \Psi | \hat{r}_{i} | \Psi \rangle$$

$$= \partial_{k_{i}} \gamma + (A_{k_{i}})_{00} + \sum_{n \neq 0} [\lambda_{n} (A_{k_{i}})_{0n} + c.c.]$$

$$- \sum_{n \neq 0} \frac{i}{2} \partial_{k_{j}} \left[\frac{(F_{j})_{n0} (A_{k_{i}})_{0n}}{\varepsilon_{0} - \varepsilon_{n}} + c.c. \right],$$
(A10)

where γ is the phase of C_0 . The last term which is total derivative of k_j in the above formula is unimportant in the case of insulator, since its integration over the whole Brillouin zone vanishes. Finally, we come to the conclusion that the first-order correction to the Berry connection of band 0 is

$$\delta A_{k_i} = \sum_{n \neq 0} \lambda_n (A_{k_i})_{0n} + c.c., \tag{A11}$$

and the correction to the wave function is

$$|\delta u_0\rangle = \sum_{n\neq 0} \lambda_n |u_n\rangle.$$
 (A12)

Appendix B: Quadrupole moment of wave packet

In this section we will calculate the quadrupole moment of the wave packet

$$g_{ij} = \langle W | (\hat{r}_i - r_{ci})(\hat{r}_j - r_{cj}) | W \rangle.$$
 (B1)

We first consider the expectation value of operator $\hat{r}_i\hat{r}_j$ on the wave packet $|W\rangle$

$$\langle W | \hat{r}_{i} \hat{r}_{j} | W \rangle$$

$$= \iint d\mathbf{k}' d\mathbf{k} C_{0}^{*}(\mathbf{k}') C_{0}(\mathbf{k}) \langle u_{0\mathbf{k}'} | \partial_{k'_{i}} e^{-i\mathbf{k}'\mathbf{r}} \partial_{k_{j}} e^{i\mathbf{k}\mathbf{r}} | u_{0\mathbf{k}} \rangle.$$
(B2)

With integration by parts, it becomes

$$\langle W | \hat{r}_{i} \hat{r}_{j} | W \rangle$$

$$= \int d\mathbf{k} \partial_{k_{i}} C_{0}^{*}(\mathbf{k}') \partial_{k_{j}} C_{0}(\mathbf{k})$$

$$+ \int d\mathbf{k} \partial_{k_{i}} C_{0}^{*}(\mathbf{k}) C_{0}(\mathbf{k}) \langle u_{0\mathbf{k}} | \partial_{k_{j}} u_{0\mathbf{k}} \rangle$$

$$+ \int d\mathbf{k} C_{0}^{*}(\mathbf{k}) \partial_{k_{j}} C_{0}(\mathbf{k}) \langle \partial_{k_{i}} u_{0\mathbf{k}} | u_{0\mathbf{k}} \rangle$$

$$+ \int d\mathbf{k} C_{0}^{*}(\mathbf{k}) C_{0}(\mathbf{k}) \langle \partial_{k_{i}} u_{0\mathbf{k}} | \partial_{k_{j}} u_{0\mathbf{k}} \rangle.$$
(B3)

We know that $C_0 = |C_0|e^{-i\gamma(\mathbf{k})}$ and $|C_0|^2 = \delta(\mathbf{k} - \mathbf{k}_c)$, so it further reduces to

$$\langle W | \hat{r}_i \hat{r}_j | W \rangle = \text{Re} \sum_{n \neq 0} (A_{k_i})_{0n} (A_{k_j})_{n0} + r_{ci} r_{cj},$$
 (B4)

where wave packet center $r_{ci} = (A_{k_i})_{00} + \partial_{k_i} \gamma$ at the leading order as shown in Eq. (A10). Therefore the quadrupole moment of the wave packet is

$$g_{ij} = \text{Re} \sum_{n \neq 0} (A_{k_i})_{0n} (A_{k_j})_{n0}.$$
 (B5)

Appendix C: Multi-band formulae of electric polarization

In this section, we will derive the multi-band formulae of the electric polarization by summing up contributions from all the occupied bands. For simplicity, we will omit the integral over lattice momentum $\int_{\rm BZ} \frac{dk}{(2\pi)^d}$.

We first consider two contributions of the total first-order polarization: quadrupole-like part P_i^Q and perturbative part P_i^P . The quadrupole-like polarization P_i^Q

can be reformulated as

$$\begin{split} P_{i}^{Q} &= \frac{1}{4} \sum_{n \neq 0} \left\{ \partial_{x_{j}} \left[(A_{k_{i}})_{0n} (A_{k_{j}})_{n0} \right] - \partial_{k_{i}} \left[(A_{k_{j}})_{0n} (A_{x_{j}})_{n0} \right] \right. \\ &\quad \left. + \partial_{k_{j}} \left[(A_{x_{j}})_{0n} (A_{k_{i}})_{n0} \right] \right\} + c.c. \\ &= - \sum_{n \neq 0} \frac{(V_{i})_{0n} (F_{j})_{n0}}{2(\varepsilon_{0} - \varepsilon_{n})^{3}} \left[(V_{j})_{00} - (V_{j})_{nn} \right] \\ &\quad - \sum_{n \neq 0} \frac{(V_{i})_{0n} (V_{j})_{n0} \left[(F_{j})_{00} - (F_{j})_{nn} \right]}{2(\varepsilon_{0} - \varepsilon_{n})^{3}} \\ &\quad + \sum_{n \neq 0} \frac{(V_{i})_{0n} (F_{j})_{nm} (V_{j})_{m0} + (V_{i})_{0n} (V_{j})_{nm} (F_{j})_{m0}}{2(\varepsilon_{0} - \varepsilon_{n})^{2} (\varepsilon_{0} - \varepsilon_{m})} \\ &\quad + \sum_{n \neq 0} \frac{(V_{i})_{0n} \langle u_{n} | \partial_{k_{j}} F_{j} | u_{0} \rangle}{2(\varepsilon_{0} - \varepsilon_{n})^{2}} + c.c., \end{split}$$

where the integration of the second and third term in the second line over the whole Brillouin zone vanish since they are total derivatives of k_i . In addition, the perturbative part P_i^P [Eq. (30)] can be transformed into a similar form,

$$P_{i}^{P} = \sum_{n \neq 0} \frac{(V_{i})_{0n}[(F_{j})_{n0}(V_{j})_{00} - (V_{j})_{n0}(F_{j})_{nn}]}{(\varepsilon_{0} - \varepsilon_{n})^{3}}$$

$$- \sum_{n \neq 0}^{m \neq 0, n} \frac{(V_{i})_{0n}(F_{j})_{nm}(V_{j})_{m0}}{(\varepsilon_{0} - \varepsilon_{n})^{2}(\varepsilon_{0} - \varepsilon_{m})}$$

$$- \sum_{n \neq 0} \frac{(V_{i})_{0n}\langle u_{n}|\partial_{k_{j}}F_{j}|u_{0}\rangle}{2(\varepsilon_{0} - \varepsilon_{n})^{2}} + c.c..$$
(C2)

By combining Eqs. (C1) and (C2) and generalizing it to multi-band case by summing over all the occupied bands, we have

$$P_i^Q + P_i^P$$

$$= \sum_{n \in \text{occ}; l \neq n}^{l' \neq n, l} \frac{(V_i)_{nl}(V_j)_{ll'}(F_j)_{l'n} - (V_i)_{nl}(F_j)_{ll'}(V_j)_{l'n}}{2(\varepsilon_n - \varepsilon_l)^2(\varepsilon_n - \varepsilon_{l'})}$$

$$+ \sum_{n \in \text{occ}}^{l \neq n} \frac{(V_i)_{nl}(F_j)_{ln}[(V_j)_{nn} + (V_j)_{ll}]}{2(\varepsilon_n - \varepsilon_l)^3}$$

$$- \sum_{n \in \text{occ}}^{l \neq n} \frac{(V_i)_{nl}(V_j)_{ln}[(F_j)_{nn} + (F_j)_{ll}]}{2(\varepsilon_n - \varepsilon_l)^3} + c.c.$$
(C3)

Next, we break the sum over l, l' into contributions from occupied and unoccupied bands. After some manipula-

tions, it can be divided into two parts,

$$\begin{split} &\sum_{n \in \text{occ}}^{m,m' \in \text{uno}} \frac{(V_i)_{nm}(V_j)_{mm'}(F_j)_{m'n} - (V_i)_{nm}(F_j)_{mm'}(V_j)_{m'n}}{2(\varepsilon_n - \varepsilon_m)^2(\varepsilon_n - \varepsilon_{m'})} \\ &+ \sum_{n,n' \in \text{occ}}^{m \in \text{uno}} \frac{(V_i)_{nm}(F_j)_{mn'}(V_j)_{n'n} - (V_i)_{nm}(V_j)_{mn'}(F_j)_{n'n}}{2(\varepsilon_n - \varepsilon_m)^2(\varepsilon_{n'} - \varepsilon_m)} \\ &+ c.c., \end{split}$$

and

$$-\frac{1}{2}\operatorname{Tr}\left\{\boldsymbol{A}_{x_{j}}\boldsymbol{\Omega}_{k_{i}k_{j}}+\boldsymbol{A}_{k_{i}}\boldsymbol{\Omega}_{k_{j}x_{j}}+\boldsymbol{A}_{k_{j}}\boldsymbol{\Omega}_{x_{j}k_{i}}\right.$$
$$\left.+i(\boldsymbol{A}_{x_{j}}\boldsymbol{A}_{k_{i}}\boldsymbol{A}_{k_{j}}-\boldsymbol{A}_{x_{j}}\boldsymbol{A}_{k_{j}}\boldsymbol{A}_{k_{i}})\right\}$$
$$+\frac{1}{2}\sum_{n\in\operatorname{occ}}[(\boldsymbol{A}_{x_{j}})_{nn}(\boldsymbol{\Omega}_{k_{i}k_{j}})_{nn}+(\boldsymbol{A}_{k_{i}})_{nn}(\boldsymbol{\Omega}_{k_{j}x_{j}})_{nn}$$
$$+(\boldsymbol{A}_{k_{j}})_{nn}(\boldsymbol{\Omega}_{x_{j}k_{i}})_{nn}],$$

where \mathbf{A}_{ξ_i} ($\xi_i \in \{x_i, k_i\}$) is matrix form of $(A_{\xi_i})_{nn'}$, $\mathbf{\Omega}_{\xi_i \xi_j} = \partial_{\xi_i} \mathbf{A}_{\xi_j} - \partial_{\xi_j} \mathbf{A}_{\xi_i} - i[\mathbf{A}_{\xi_i}, \mathbf{A}_{\xi_j}]$ is the non-Abelian Berry curvature matrix. Note that $(\Omega_{\xi_i \xi_j})_{nn'} = \partial_{\xi_i} (A_{\xi_j})_{nn'} - \partial_{\xi_i} (A_{\xi_j})_{nn'}$ is not the matrix element of $\mathbf{\Omega}_{\xi_i \xi_j}$ in the above formula.

Then we can see that the first part of the Eq. (C5) is the standard non-Abelian Chern-Simons 3-form and serves as the natural counterpart of the topological part in multi-band case, while the second part cancels with the multi-band summation of topological part Eq. (32). It can be shown that the remaining part Eq. (C4), denoted P_i^N , is also explicitly gauge invariant.

Appendix D: The approximate potential of strained crystals

In this section, we provide a simple derivation of the approximate potential of the strained crystals. A similar but more general derivation can found in Ref. [41].

For simplicity, we assume that the potential of unperturbed crystals is

$$V(\mathbf{r}) = \sum_{\mathbf{R}_{\ell}} V_0(\mathbf{r} - \mathbf{R}_{\ell}), \tag{D1}$$

where \mathbf{R}_{ℓ} is the lattice vector, $V_0(\mathbf{r} - \mathbf{R}_{\ell})$ is the local potential around atom at position \mathbf{R}_{ℓ} , which is assumed to decrease sufficiently fast with increasing $|\mathbf{r} - \mathbf{R}_{\ell}|$. Then the exact potential of strained crystals with atomic displacement \mathbf{u}_{ℓ} is,

$$\tilde{V}(r) = \sum_{\boldsymbol{R}_{\ell}} V_0(r - \boldsymbol{R}_{\ell} - \boldsymbol{u}_{\ell}). \tag{D2}$$

To proceed, we can approximate u_ℓ with continuous

displacement field u(r),

$$V_{0}[r - \mathbf{R}_{\ell} - \mathbf{u}(r) + \mathbf{u}(r) - \mathbf{u}_{\ell}]$$

$$\approx V_{0}[r - \mathbf{R}_{\ell} - \mathbf{u}(r)]$$

$$+ [\mathbf{u}(r) - \mathbf{u}_{\ell}] \cdot \frac{\partial V_{0}(\mathbf{x})}{\partial \mathbf{x}}|_{\mathbf{x} = r - \mathbf{R}_{\ell} - \mathbf{u}(r)}.$$
(D3)

We require $r = R_{\ell} + u_{\ell}$ to be the zero point of $r - R_{\ell} - u(r) = 0$ in order to justify the above approximation, so equivalently the atomic displacement u_{ℓ} and continuous displacement field u(r) are related by

$$\boldsymbol{u}(\boldsymbol{R}_{\ell} + \boldsymbol{u}_{\ell}) = \boldsymbol{u}_{\ell}. \tag{D4}$$

Furthermore, u_{ℓ} can be approximated by

$$(\boldsymbol{u}_{\ell})_{i} = u_{i}(\boldsymbol{r} + \boldsymbol{R}_{\ell} + \boldsymbol{u}_{\ell} - \boldsymbol{r})$$

$$\approx u_{i}(\boldsymbol{r}) + \left[(\boldsymbol{R}_{\ell})_{j} + (\boldsymbol{u}_{\ell})_{j} - r_{j} \right] s_{ij}(\boldsymbol{r}) \qquad (D5)$$

$$\approx u_{i}(\boldsymbol{r}) + \left[(\boldsymbol{R}_{\ell})_{j} + u_{j}(\boldsymbol{r}) - r_{j} \right] s_{ij}(\boldsymbol{r}),$$

where unsymmetrized strain $s_{ij} = \partial u_i/\partial x_j$. To sum up, the approximate strained potential is

$$\tilde{V}(\mathbf{r}) \approx V[\mathbf{r} - \mathbf{u}(\mathbf{r})] + s_{ij}(\mathbf{r}) \mathcal{V}_{ij}[\mathbf{r} - \mathbf{u}(\mathbf{r})],$$
 (D6)

where

(C4)

(C5)

$$V_{ij} = \sum_{\mathbf{R}_{\ell}} \left[r_j - (\mathbf{R}_{\ell})_j - u_j(\mathbf{r}) \right] \frac{\partial V_0(\mathbf{x})}{\partial x_i} |_{\mathbf{x} = \mathbf{r} - \mathbf{R}_{\ell} - \mathbf{u}(\mathbf{r})}.$$
(D7)

Appendix E: A special scenario when non-topological part polarization P_i^N vanishes

The special scenario when non-topological part of firstorder polarization in Eq. (36) vanishes is easily revealed if we formulate it in an alternative form,

$$P_{i}^{N} = \sum_{n \in \text{occ}}^{m,m' \in \text{uno}} \frac{i(\varepsilon_{m} - \varepsilon_{m'})}{2(\varepsilon_{n} - \varepsilon_{m})^{2}(\varepsilon_{n} - \varepsilon_{m'})} \left[(F_{j})_{m'n} (V_{i})_{nm} (A_{k_{j}})_{mm'} - (A_{x_{j}})_{mm'} (V_{j})_{m'n} (V_{i})_{nm} \right]$$

$$+ \sum_{n,n' \in \text{occ}} \frac{i(\varepsilon_{n'} - \varepsilon_{n})}{2(\varepsilon_{n} - \varepsilon_{m})^{2}(\varepsilon_{n'} - \varepsilon_{m})} \left[(F_{j})_{mn'} (A_{k_{j}})_{n'n} (V_{i})_{nm} - (A_{x_{j}})_{n'n} (V_{i})_{nm} (V_{j})_{mn'} \right]$$

$$- \sum_{n \in \text{occ}} \sum_{m \in \text{uno}} \frac{(V_{j})_{mn} (V_{i})_{nm}}{2(\varepsilon_{n} - \varepsilon_{m})^{3}} \partial_{x_{j}} (\varepsilon_{n} + \varepsilon_{m})$$

$$+ \sum_{n \in \text{occ}} \sum_{m \in \text{uno}} \frac{(F_{j})_{mn} (V_{i})_{nm}}{2(\varepsilon_{n} - \varepsilon_{m})^{3}} \partial_{k_{j}} (\varepsilon_{n} + \varepsilon_{m}) + c.c..$$
(E1)

We note that if all the unoccupied (occupied) bands are degenerate, the first (second) term vanishes, and if sum

of occupied band energy and unoccupied band energy is constant, the third and fourth term vanish.

To sum up, P^N vanishes identically if the following conditions are satisfied: (i) all the occupied bands are degenerate with energy E_k^v at any given momentum k;

- (ii) all the unoccupied bands are degenerate with energy $E_{\mathbf{k}}^{c}$ at any given momentum \mathbf{k} ; (iii) $E_{\mathbf{k}}^{v} + E_{\mathbf{k}}^{c} = \text{constant}$. A similar discussion is mentioned in Ref. [20] in the case of magnetic field.
- J. D. Jackson, Classical Electrodynamics, 3rd ed. (Wiley, New York, 1999) pp. 248–258.
- [2] R. D. King-Smith and D. Vanderbilt, "Theory of polarization of crystalline solids," Phys. Rev. B 47, 1651–1654 (1993).
- [3] D. Vanderbilt and R. D. King-Smith, "Electric polarization as a bulk quantity and its relation to surface charge," Phys. Rev. B 48, 4442–4455 (1993).
- [4] R. Resta, "Macroscopic polarization in crystalline dielectrics: The geometric phase approach," Rev. Mod. Phys. 66, 899–915 (1994).
- [5] D. J. Thouless, "Quantization of particle transport," Phys. Rev. B 27, 6083-6087 (1983).
- [6] R. M. Martin, "Piezoelectricity," Phys. Rev. B 5, 1607– 1613 (1972).
- [7] D. F. Nelson and M. Lax, "Linear elasticity and piezoelectricity in pyroelectrics," Phys. Rev. B 13, 1785–1796 (1976).
- [8] A. Dal Corso, M. Posternak, R. Resta, and A. Baldereschi, "Ab initio study of piezoelectricity and spontaneous polarization in ZnO," Phys. Rev. B 50, 10715–10721 (1994).
- [9] F. Bernardini, V. Fiorentini, and D. Vanderbilt, "Spontaneous polarization and piezoelectric constants of III-V nitrides," Phys. Rev. B 56, R10024-R10027 (1997).
- [10] G. Sághi-Szabó, R. E. Cohen, and H. Krakauer, "First-Principles Study of Piezoelectricity in PbTiO₃," Phys. Rev. Lett. 80, 4321–4324 (1998).
- [11] D. Vanderbilt, "Berry-phase theory of proper piezoelectric response," J. Phys. Chem. Solids 61, 147–151 (2000).
- [12] L. Bellaiche and D. Vanderbilt, "Virtual crystal approximation revisited: Application to dielectric and piezoelectric properties of perovskites," Phys. Rev. B 61, 7877–7882 (2000).
- [13] S. Liu and R. E. Cohen, "Origin of Negative Longitudinal Piezoelectric Effect," Phys. Rev. Lett. 119, 207601 (2017).
- [14] J. Hong and D. Vanderbilt, "First-principles theory and calculation of flexoelectricity," Phys. Rev. B 88, 174107 (2013).
- [15] R. Resta, "Towards a bulk theory of flexoelectricity," Phys. Rev. Lett. 105, 127601 (2010).
- [16] J. Hong and D. Vanderbilt, "First-principles theory of frozen-ion flexoelectricity," Phys. Rev. B 84, 180101 (2011).
- [17] M. Stengel, "Flexoelectricity from density-functional perturbation theory," Phys. Rev. B 88, 174106 (2013).
- [18] A. Schiaffino, C. E. Dreyer, D. Vanderbilt, and M. Stengel, "Metric wave approach to flexoelectricity within density functional perturbation theory," Phys. Rev. B 99, 085107 (2019).
- [19] A. M. Essin, J. E. Moore, and D. Vanderbilt, "Magnetoelectric Polarizability and Axion Electrodynamics in Crystalline Insulators," Phys. Rev. Lett. 102, 146805

- (2009).
- [20] A. M. Essin, A. M. Turner, J. E. Moore, and D. Vanderbilt, "Orbital magnetoelectric coupling in band insulators," Phys. Rev. B 81, 205104 (2010).
- [21] Y. Gao, S. A. Yang, and Q. Niu, "Field induced positional shift of bloch electrons and its dynamical implications," Phys. Rev. Lett. 112, 166601 (2014).
- [22] S. Coh, D. Vanderbilt, A. Malashevich, and I. Souza, "Chern-Simons orbital magnetoelectric coupling in generic insulators," Phys. Rev. B 83, 085108 (2011).
- [23] E. Bousquet, N. A. Spaldin, and K. T. Delaney, "Unexpectedly Large Electronic Contribution to Linear Magnetoelectricity," Phys. Rev. Lett. 106, 107202 (2011).
- [24] A. Malashevich, S. Coh, I. Souza, and D. Vanderbilt, "Full magnetoelectric response of Cr₂O₃ from first principles," Phys. Rev. B 86, 094430 (2012).
- [25] M. Mostovoy, A. Scaramucci, N. A. Spaldin, and K. T. Delaney, "Temperature-Dependent Magnetoelectric Effect from First Principles," Phys. Rev. Lett. 105, 087202 (2010).
- [26] A. Malashevich, I. Souza, S. Coh, and D. Vanderbilt, "Theory of orbital magnetoelectric response," New J. Phys. 12, 053032 (2010).
- [27] G. Lawes, A. B. Harris, T. Kimura, N. Rogado, R. J. Cava, A. Aharony, O. Entin-Wohlman, T. Yildirim, M. Kenzelmann, C. Broholm, and A. P. Ramirez, "Magnetically driven ferroelectric order in Ni₃V₂O₈," Phys. Rev. Lett. 95, 087205 (2005).
- [28] M. Kenzelmann, A. B. Harris, S. Jonas, C. Broholm, J. Schefer, S. B. Kim, C. L. Zhang, S.-W. Cheong, O. P. Vajk, and J. W. Lynn, "Magnetic inversion symmetry breaking and ferroelectricity in TbMnO₃," Phys. Rev. Lett. 95, 087206 (2005).
- [29] J. B. Neaton, C. Ederer, U. V. Waghmare, N. A. Spaldin, and K. M. Rabe, "First-principles study of spontaneous polarization in multiferroic BiFeO₃," Phys. Rev. B 71, 014113 (2005).
- [30] H. Katsura, N. Nagaosa, and A. V. Balatsky, "Spin Current and Magnetoelectric Effect in Noncollinear Magnets," Phys. Rev. Lett. 95, 057205 (2005).
- [31] C. Jia, S. Onoda, N. Nagaosa, and J. H. Han, "Bond electronic polarization induced by spin," Phys. Rev. B 74, 224444 (2006).
- [32] M. Mostovoy, "Ferroelectricity in Spiral Magnets," Phys. Rev. Lett. 96, 067601 (2006).
- [33] C. Jia, S. Onoda, N. Nagaosa, and J. H. Han, "Microscopic theory of spin-polarization coupling in multiferroic transition metal oxides," Phys. Rev. B 76, 144424 (2007).
- [34] A. B. Harris, "Landau analysis of the symmetry of the magnetic structure and magnetoelectric interaction in multiferroics," Phys. Rev. B 76, 054447 (2007).
- [35] M. Kenzelmann, G. Lawes, A. B. Harris, G. Gasparovic, C. Broholm, A. P. Ramirez, G. A. Jorge, M. Jaime, S. Park, Q. Huang, A. Y. Shapiro, and L. A. Demi-

- anets, "Direct Transition from a Disordered to a Multiferroic Phase on a Triangular Lattice," Phys. Rev. Lett. 98, 267205 (2007).
- [36] A. Malashevich and D. Vanderbilt, "First principles study of improper ferroelectricity in TbMnO₃," Phys. Rev. Lett. 101, 037210 (2008).
- [37] A. Malashevich and D. Vanderbilt, "Dependence of electronic polarization on octahedral rotations in TbMnO3 from first principles," Phys. Rev. B 80, 224407 (2009).
- [38] H. J. Xiang, E. J. Kan, Y. Zhang, M.-H. Whangbo, and X. G. Gong, "General Theory for the Ferroelectric Polarization Induced by Spin-Spiral Order," Phys. Rev. Lett. 107, 157202 (2011).
- [39] H. J. Xiang, P. S. Wang, M.-H. Whangbo, and X. G. Gong, "Unified model of ferroelectricity induced by spin order," Phys. Rev. B 88, 054404 (2013).
- [40] D. Xiao, J. Shi, D. P. Clougherty, and Q. Niu, "Polarization and adiabatic pumping in inhomogeneous crystals," Phys. Rev. Lett. 102, 087602 (2009).
- [41] G. Sundaram and Q. Niu, "Wave-packet dynamics in slowly perturbed crystals: gradient corrections and berry-phase effects," Phys. Rev. B **59**, 14915–14925 (1999).
- [42] D. Xiao, M.-C. Chang, and Q. Niu, "Berry phase effects on electronic properties," Rev. Mod. Phys. 82, 1959–2007 (2010).
- [43] D. Xiao, J. Shi, and Q. Niu, "Berry phase correction to electron density of states in solids," Phys. Rev. Lett. 95, 137204 (2005).
- [44] Y. Gao, S. A. Yang, and Q. Niu, "Geometrical effects in orbital magnetic susceptibility," Phys. Rev. B 91, 214405 (2015).
- [45] D. Xiao, Y. Yao, Z. Fang, and Q. Niu, "Berry-phase effect in anomalous thermoelectric transport," Phys. Rev. Lett. 97, 026603 (2006).
- [46] D. Culcer, J. Sinova, N. A. Sinitsyn, T. Jungwirth, A. H. MacDonald, and Q. Niu, "Semiclassical spin transport in

- spin-orbit-coupled bands," Phys. Rev. Lett. 93, 046602 (2004).
- [47] Y. Gao and D. Xiao, "Orbital magnetic quadrupole moment and nonlinear anomalous thermoelectric transport," Phys. Rev. B 98, 060402 (2018).
- [48] Y. Gao and D. Xiao, "Nonreciprocal directional dichroism induced by the quantum metric dipole," Phys. Rev. Lett. 122, 227402 (2019).
- [49] Y. Gao, S. A. Yang, and Q. Niu, "Intrinsic relative magnetoconductivity of nonmagnetic metals," Phys. Rev. B 95, 165135 (2017).
- [50] Z. Jian-Hui, J. Hua, N. Qian, and S. Jun-Ren, "Topological invariants of metals and the related physical effects," Chinese Physics Letters 30, 027101 (2013).
- [51] M. F. Lapa and T. L. Hughes, "Semiclassical wave packet dynamics in nonuniform electric fields," Phys. Rev. B 99, 121111 (2019).
- [52] C. Chamon, C.-Y. Hou, R. Jackiw, C. Mudry, S.-Y. Pi, and A. P. Schnyder, "Irrational versus rational charge and statistics in two-dimensional quantum systems," Phys. Rev. Lett. 100, 110405 (2008).
- [53] B. Seradjeh, C. Weeks, and M. Franz, "Fractionalization in a square-lattice model with time-reversal symmetry," Phys. Rev. B 77, 033104 (2008).
- [54] W. A. Benalcazar, B. A. Bernevig, and T. L. Hughes, "Quantized electric multipole insulators," Science 357, 61–66 (2017).
- [55] W. A. Benalcazar, B. A. Bernevig, and T. L. Hughes, "Electric multipole moments, topological multipole moment pumping, and chiral hinge states in crystalline insulators," Phys. Rev. B 96, 245115 (2017).
- [56] J. C. Y. Teo and C. L. Kane, "Topological defects and gapless modes in insulators and superconductors," Phys. Rev. B 82, 115120 (2010).
- [57] E. Lee, A. Furusaki, and B.-J. Yang, "Fractional charge bound to a vortex in two-dimensional topological crystalline insulators," Phys. Rev. B 101, 241109 (2020).