Heavy Higgs Bosons in 2HDM at a Muon Collider

Tao Han,[†] Shuailong Li,[⋄] Shufang Su,[⋄] Wei Su,[⋄] Yongcheng Wu^{#,‡}

```
<sup>‡</sup>Department of Physics, Oklahoma State University, Stillwater, OK, 74078, USA E-mail: than@pitt.edu, shuailongli@email.arizona.edu, shufang@email.arizona.edu, wei.su@adelaide.edu.au, ycwu@physics.carleton.ca
```

ABSTRACT: We study the discovery potential of the non-Standard Model (SM) heavy Higgs bosons in the Two-Higgs-Doublet Models (2HDMs) at a multi-TeV muon collider and explore the discrimination power among different types of 2HDMs. We find that the pair production of the non-SM Higgs bosons via the universal gauge interactions is the dominant mechanism once above the kinematic threshold. Single Higgs boson production associated with a pair of heavy fermions could be important in the parameter region with enhanced Yukawa couplings. For both signal final states, $\mu^+\mu^-$ annihilation channels dominate over the vector boson fusion (VBF) processes, except at high center of mass energies where the VBF processes receive large logarithmic enhancement with the increase of energies. Single Higgs boson s-channel production in $\mu^+\mu^-$ -annihilation via the radiative return can also be important for the Type-L 2HDM in the very large tan β region, extending the kinematic reach of the heavy Higgs boson mass to the collider energy. Considering both the production and decay of non-SM Higgs bosons, signals can be identified over the Standard Model backgrounds. Different types of 2HDMs can be distinguishable for moderate and large values of tan β .

KEYWORDS: muon collider, 2HDM.

[†]Department of Physics and Astronomy, University of Pittsburgh, Pittsburgh, PA 15260, USA

^{*}Department of Physics, University of Arizona, Tucson, Arizona 85721, USA

[°]ARC Centre of Excellence for Dark Matter Particle Physics, Department of Physics, University of Adelaide, South Australia 5005, Australia

[#] Ottawa-Carleton Institute for Physics, Carleton University, 1125 Colonel By Drive, Ottawa, Ontario K1S 5B6, Canada

Contents 1 Introduction $\mathbf{2}$ Two Higgs doublet models 3 2.1 Higgs boson couplings 3 Higgs boson decays 6 3 Higgs pair production in $\mu^+\mu^-$ annihilation and vector boson fusion 7 3.1 Production cross sections 8 3.2 Signals and backgrounds 12 3.3 Distinguishing 2HDMs 14 4 Higgs boson associated production with a pair of heavy fermions **15** 4.1 Production cross sections 15 4.2 Signals and backgrounds 20 $tbH^{\pm} \rightarrow t\bar{b} \ \bar{t}b$ 4.2.120 $t\bar{t}H \to t\bar{t}b\bar{b}$ 4.2.223 $4.2.3 \quad t\bar{t}H \rightarrow t\bar{t}t\bar{t}$ 23 4.3 Distinguishing 2HDMs 24 Radiative return **25** Summary **27**

1 Introduction

The discovery of the Standard Model Higgs boson completes the particle spectrum of the Standard Model (SM) of elementary particle physics. Yet, there are still unsolved mysteries, including theoretical considerations such as the mechanism to stabilize the electroweak scale and the neutrino mass generation, and observations such as the nature of the particle dark matter and the matter-antimatter asymmetry. Thus, there are strong motivations to consider theories beyond the SM (BSM) near the TeV scale. Many theories beyond the SM naturally contain an extended Higgs sector. The most common incarnation is the two-Higgs-double model (2HDM). Including one more electroweak (EW) Higgs doublet, the theory lead to rich phenomenology of the new Higgs bosons and flavor physics. The searches for new Higgs bosons have been actively carrying out at colliders, most notably at the LHC (see Ref. [1] for a summary and references therein). The absence of the signal observation leads to the current bounds on the mass and couplings of those non-SM Higgs bosons. Future high-energy e^+e^- colliders such as the 1-TeV International Linear Collider (ILC) and the 3-TeV Compact Linear Collider (CLIC) will be able to extend the mass coverage close to half of the center-ofmass (c.m.) energy for pair production of new particles. Significant improvements have been anticipated at the future high-energy hadron collider such as the 100 TeV pp Future Circular Collider (FCC) and the Super Proton Proton Collider (SPPC), reaching a mass coverage of 2-4 TeV for the heavy Higgs bosons via the exotic decay modes [2, 3] and 5-20 TeV via conventional decay modes of tt, bb, tb, and $\tau\tau$ [4, 5]. Indirect limits on the heavy Higgs masses can also be obtained via the precision measurements of the SM-like Higgs couplings at future Higgs factories, when loop corrections are included [6–9].

Recently, there have been renewed interests for muon colliders operating at high energies in the range of multi-TeV [10–12]. This would offer great physics opportunity to open unprecedented new energy threshold for new physics, and provide precision measurements in a clean environment in leptonic collisions [13–21]. Recent studies indeed demonstrated the impressive physics potentials exploring the EW sector, including precision Higgs boson coupling measurements [19], the electroweak dark matter detection [20], and discovery of other BSM heavy particles [21].

In this article, we explore the discovery potential for the non-SM heavy Higgs bosons at a high-energy muon collider in the framework of 2HDMs [22]. We adopt the commonly studied four categories according to the assignments of a discrete \mathbb{Z}_2 symmetry, which dictates the pattern of the Yukawa couplings. We identify the relevant parameters of the Higgs masses and couplings and predict the decay branching fractions. We take a conservative approach in the alignment limit for the mixing parameter so that there are no large corrections to the SM Higgs physics.

We consider the benchmark energies for the muon colliders [10] in the range of $\sqrt{s} = 3-30$ TeV, with the integrated luminosity scaled as

$$\mathcal{L} = (\frac{\sqrt{s}}{10 \text{ TeV}})^2 \times 10^4 \text{ fb}^{-1}.$$
 (1.1)

We study both the heavy Higgs boson pair production as well as single production associated with two heavy fermions. Both $\mu^+\mu^-$ annihilation channels and Vector Boson Fusion (VBF) processes are considered, which are characteristically different. We also analyze the radiative return s-channel production of a heavy Higgs boson in $\mu^+\mu^-$ annihilation, given the possible enhancement of the muon Yukawa couplings in certain models. We further consider the Higgs bosons to decay to heavy fermions and study their signatures and the SM backgrounds. We design appropriate cuts to select the signals according to the different final states and kinematics, while effectively suppress the backgrounds. Combining together the production channels and the decay patterns, we also show how the four different types of 2HDMs can be distinguished.

The rest of the paper is organized as follows. In Sec. 2, we briefly introduce the 2HDMs, identify the relevant parameters of the Higgs masses and couplings and predict the decay branching fractions. In Sec. 3, we present the results for the heavy Higgs boson pair production and discuss the signal observability above the SM backgrounds. We also discuss how different types of 2HDMs can be distinguished by studying the production and decays of heavy Higgs bosons. In Sec. 4, we present the results for single heavy Higgs boson production in association with a pair of fermions. In Sec. 5, we present the radiative return production of a non-SM Higgs boson and compare that to the other production mechanisms. In Sec. 6, we summarize and draw our conclusion.

2 Two Higgs doublet models

2.1 Higgs boson couplings

The Higgs sector of the 2HDMs [22] consists of two $SU(2)_L$ scalar doublets Φ_i (i = 1, 2) with hyper-charge Y = 1/2

$$\Phi_i = \begin{pmatrix} \phi_i^+ \\ (v_i + \phi_i^0 + iG_i^0)/\sqrt{2} \end{pmatrix}, \tag{2.1}$$

where v_i (i = 1, 2) are the vacuum expectation values (vev) of the doublets after the electroweak symmetry breaking (EWSB), satisfying $\sqrt{v_1^2 + v_2^2} = v = 246$ GeV.

After the electroweak symmetry breaking, the scalar sector of the 2HDMs [22] consists of 5 physical scalars: h, H, A, H^{\pm} with masses m_h, m_H, m_A and $m_{H^{\pm}}$. In this work, h will be identified as the observed SM-like Higgs with $m_h = 125 \,\text{GeV}$, while all other scalars are heavy. The tree-level couplings of Higgs bosons are determined by two parameters: the mixing angle between the neutral CP-even Higgs bosons α and $\tan \beta = v_2/v_1$.

There are three types of couplings between Higgs bosons and gauge bosons: the Gauge boson-Gauge boson-Scalar couplings, the Gauge boson-Scalar-Scalar couplings and the Gauge boson-Gauge boson-Scalar-Scalar couplings, all originated from the kinetic term of the Higgs

fields. The corresponding terms in the Lagrangian are expressed as

$$\mathcal{L} \supset \frac{1}{s_{\phi V_1 V_2}} g_{\phi V_1 V_2} g^{\mu \nu} \phi V_{1\mu} V_{2\nu} + \frac{1}{s_{\phi_1 \phi_2 V}} g_{\phi_1 \phi_2 V} (\partial^{\mu} \phi_1 \phi_2 - \phi_1 \partial^{\mu} \phi_2) V_{\mu}$$

$$+ \frac{1}{s_{\phi_1 \phi_2 V_1 V_2}} g_{\phi_1 \phi_2 V_1 V_2} g^{\mu \nu} \phi_1 \phi_2 V_{1\mu} V_{2\nu} ,$$
(2.2)

where $s_{\phi V_1 V_2}$, $s_{\phi_1 \phi_2 V}$ and $s_{\phi_1 \phi_2 V_1 V_2}$ are the symmetry factors. The coupling strengths $g_{\phi V_1 V_2}$, $g_{\phi_1 \phi_2 V}$ and $g_{\phi_1 \phi_2 V_1 V_2}$ are summarized in Table 1 [23], where we keep the dependence on the mixing parameter $\sin(\beta - \alpha) \equiv s_{\beta - \alpha}$ and $\cos(\beta - \alpha) \equiv c_{\beta - \alpha}$.

In this table, the interactions are classified into suppressed ($\propto c_{\beta-\alpha}$) and un-suppressed ($\propto s_{\beta-\alpha}$) categories. This is motivated by the scaling properties of the coupling strengths in the limit of $\cos(\beta-\alpha)=0$, the so-called alignment limit. Under this limit, the couplings of the SM-like Higgs boson h with two gauge bosons restore the couplings in the SM, while the couplings of pair of SM gauge bosons to the non-SM Higgs bosons vanish. Given the Higgs coupling measurements at the LHC [6, 24], the 2HDM parameter spaces have already been constrained to be near the alignment limit [7, 8, 25, 26]. In our analyses below, we will assume the alignment limit of $\cos(\beta-\alpha)=0$ when h will have the same tree-level couplings to gauge bosons and fermions as in the SM, and the other heavy Higgs bosons exhibit the universal gauge interactions.

Note that for $\phi_1\phi_2V$ and $\phi_1\phi_2V_1V_2$ couplings, interactions involving two non-SM Higgs bosons are un-suppressed under the alignment limit, while interactions involving one SM-like Higgs h and one non-SM Higgs are always suppressed. This leads to the pair production of non-SM Higgs bosons via the full gauge interaction strength at a muon collider, while the single non-SM Higgs production in association with a SM gauge boson is suppressed by the small mixing.

The Lagrangian of Yukawa couplings is

$$-\mathcal{L}_{\text{Yuk}} = Y_d \overline{Q}_L \Phi_d d_R + Y_e \overline{L}_L \Phi_e e_R + Y_u \overline{Q}_L \tilde{\Phi}_u u_R + \text{h.c.}, \qquad (2.3)$$

where $\tilde{\Phi} = i\sigma_2\Phi^*$ and $\Phi_{u,d,e}$ are either Φ_1 or Φ_2 , depending on the \mathbb{Z}_2 charge assignments. Expanding Eq. (2.3) in terms of the physical Higgs fields, the interactions of Higgs bosons with fermions can be expressed as

$$\mathcal{L}_{Yuk} = -\sum_{f=u,d,\ell} \frac{m_f}{v} \left(\xi_{Hff} \bar{f} f H - i \xi_{Aff} \bar{f} \gamma_5 f A \right)
- \left\{ \frac{\sqrt{2} V_{ij}}{v} \bar{u}_i (m_{u_i} \xi_{Auu} P_L + m_{d_j} \xi_{Add} P_R) d_j H^+ + \frac{\sqrt{2} m_{\ell} \xi_{A\ell}}{v} \bar{\nu}_L \ell_R H^+ + h.c. \right\},$$
(2.4)

where u = (u, c, t), d = (d, s, b), V_{ij} is the CKM matrix, and $P_{L/R} \equiv (1 \mp \gamma^5)/2$ are the projection operators for the left-/right-handed fermions. In this expression, factors ξ are the coupling strengths normalized to the corresponding SM value, which are shown below at Eq. (2.5) under the alignment limit of $\cos(\beta - \alpha) = 0$.

	ϕV_{μ}	$V_ u$	$\phi_1 \phi$	b_2V_{μ}	$\phi_1\phi_2V_1$	$1\mu V_{2 u}$
Factor	ig_{μ}		$(p_1 -$	$(-p_2)_\mu$	ig_{μ}	ν
	hW^+W^-	$\frac{g^2v}{2}s_{\beta-\alpha}$	$HH^{\pm}W^{\mp}$	$\pm i \frac{g}{2} s_{\beta-\alpha}$	hhW^+W^-	$\frac{g^2}{2}$
			$AH^{\pm}W^{\mp}$	$-\frac{g}{2}$	HHW^+W^-	$\frac{g^2}{2}$
					AAW^+W^-	$\frac{g^2}{2}$
					$H^+H^-W^+W^-$	$\frac{g^2}{2}$
	hZZ	$\frac{g^2v}{2c_W^2}s_{\beta-\alpha}$	H^+H^-Z HAZ	$i\frac{g}{2c_W}c_{2W}$	hhZZ	$\begin{array}{c} \frac{y^2}{\frac{g^2}{2}} \\ \frac{g^2}{\frac{g^2}{2}} \\ \frac{g^2}{\frac{g^2}{2}} \\ \frac{g^2}{\frac{g^2}{2c_W^2}} \\ \frac{g^2}{\frac{g^2}{2c_W^2}} \\ \frac{g^2}{\frac{g^2}{2c_W^2}} \\ \frac{g^2}{\frac{g^2}{2c_W}} \\ c_{2W}^2 \\ \frac{g^2}{2c_W} \\ s_{\beta}^2 - \alpha \\ \pm i \frac{g^2}{2c_W} \\ s_W^2 \end{array}$
			HAZ	$\frac{g}{2c_W}s_{\beta-\alpha}$	HHZZ	$\frac{g^2}{2c_W^2}$
leading					AAZZ	$\frac{g^2}{2c_W^2}$
					H^+H^-ZZ	$\frac{g^2}{2c_W^2}c_{2W}^2$
					$H^{\pm}HW^{\mp}Z$	$\frac{g^2}{2c_W}s_W^2s_{\beta-lpha}$
					$H^{\pm}AW^{\mp}Z$	$\pm i \frac{g^2}{2c_W} s_W^2$
			$H^+H^-\gamma$	ie	$H^+H^-\gamma\gamma$	$2e^2$
					$H^{\pm}AW^{\mp}\gamma$	$\mp i\frac{eg}{2}$
					$H^+H^-Z\gamma$	$\frac{eg}{c_W}c_{2W}$
					$H^{\pm}HW^{\mp}\gamma$	$-\frac{eg}{2}s_{\beta-\alpha}$
suppressed	HW^+W^-	$\frac{g^2v}{2}c_{\beta-\alpha}$ $\frac{g^2v}{2c_{2\nu}^2}c_{\beta-\alpha}$	$hH^{\pm}W^{\mp}$	$\mp i \frac{g}{2} c_{\beta-\alpha}$	$H^{\pm}hW^{\mp}\gamma$	$\frac{\frac{eg}{2}c_{\beta-\alpha}}{-\frac{g^2}{2c_W}s_W^2c_{\beta-\alpha}}$
	HZZ	$\frac{g^2v}{2c_W^2}c_{\beta-\alpha}$	hAZ	$-\frac{g}{2c_W}c_{\beta-\alpha}$	$H^{\pm}hW^{\mp}Z$	$-\frac{g^2}{2c_W}s_W^2c_{\beta-\alpha}$

Table 1. Coupling strengths of $g_{\phi V_1 V_2}$, $g_{\phi_1 \phi_2 V}$ and $g_{\phi_1 \phi_2 V_1 V_2}$ in the 2HDMs for $V = W, Z, \gamma, \phi = h, H, H^{\pm}, A$, where s_W (c_W) is the sine (cosine) of the weak mixing angle θ_W , and $c_{2W} \equiv \cos(2\theta_W)$, $s_{\beta-\alpha} \equiv \sin(\beta-\alpha)$ and $\cos(\beta-\alpha) \equiv c_{\beta-\alpha}$.

Types	Φ_1	Φ_2	u_R	d_R	ℓ_R	Q_L, L_L	Φ_1	Φ_2
Type-I	+	_	_	_	_	+		u,d,ℓ
Type-II	+	_	_	+	+	+	d, ℓ	u
Type-L	+	_	_	_	+	+	ℓ	u, d,
Type-F	+	_	_	+	_	+	d	u, ℓ

Table 2. Four types of assignments for the \mathbb{Z}_2 charges and the Yukawa interactions for the scalar doublets $\Phi_{1,2}$ and the SM fermions.

There are four different types of Yukawa coupling structure depending on how the two Higgs doublets are coupled to the leptons and quarks. The \mathbb{Z}_2 charge assignments and the corresponding Yukawa interactions are listed in Table 2. The tree-level expressions of various ξ s can be found in Ref. [22]. Under the alignment limit of $\cos(\beta - \alpha) = 0$, the Higgs couplings

of H and A to the SM fermions normalized to the SM values are

```
Type-I: \xi_{Huu} = \xi_{Auu} = \cot \beta, \xi_{Hdd} = -\xi_{Add} = \cot \beta, \xi_{H\ell\ell} = -\xi_{A\ell\ell} = \cot \beta;

Type-II: \xi_{Huu} = \xi_{Auu} = \cot \beta, -\xi_{Hdd} = \xi_{Add} = \tan \beta, -\xi_{H\ell\ell} = \xi_{A\ell\ell} = \tan \beta;

Type-L: \xi_{Huu} = \xi_{Auu} = \cot \beta, \xi_{Hdd} = -\xi_{Add} = \cot \beta, -\xi_{H\ell\ell} = \xi_{A\ell\ell} = \tan \beta;

Type-F: \xi_{Huu} = \xi_{Auu} = \cot \beta, -\xi_{Hdd} = \xi_{Add} = \tan \beta, \xi_{H\ell\ell} = -\xi_{A\ell\ell} = \cot \beta. (2.5)
```

While the top-quark Yukawa coupling is always enhanced at small $\tan \beta$ and suppressed at large $\tan \beta$, the Yukawa couplings to the bottom quark and tau lepton can be either suppressed or enhanced in difference regions of $\tan \beta$, depending on the types of 2HDMs.

Theoretical considerations, such as the requirements of vacuum stability, perturbativity and unitarity impose additional constraints on the 2HDM model parameters, which can be translated to the masses and their splittings of the non-SM Higgs bosons. Detailed analyses can be found in Refs. [27–31]. The constraints are the weakest for $\lambda v^2 = m_H^2 - m_{12}^2/(s_\beta c_\beta) = 0$ under the degenerate mass assumptions, when all values of $\tan \beta$ are allowed. The allowed range of $\tan \beta$ shrinks when the value of λv^2 deviates from zero. Furthermore, ranges of the scalar mass splittings also depend on the values of λv^2 . For our numerical analyses of non-SM Higgs production below, we set $\lambda v^2 = 0$. Non-zero values of λv^2 will not change the cross sections significantly.

There have been extensive searches for non-SM Higgs bosons at the LHC [1, 24]. For the neutral Higgs bosons, $A/H \to \tau^+\tau^-$ sets the strongest direct search limits. For Type-II 2HDM with enhanced bb and $\tau\tau$ Yukawa couplings at large $\tan\beta$, the lower limit on $m_{A/H}$ is 1 TeV (1.5 TeV) for $\tan\beta=10$ (50) [1, 24]. At the small $\tan\beta$ region, both Type-I and Type-II get strong constraints from $A/H \to \gamma\gamma$, $A/H \to t\bar{t}$ and four tops non-resonance search channels. For $\cos(\beta-\alpha)\sim 0$, $m_{H/A}<4m_t$ with $\tan\beta<1$ is currently excluded, and the exclusion reaches 1 TeV for $\tan\beta<0.2$.

Electroweak precision measurements also provide indirect constraints on the mass splitting between H/A and H^{\pm} . Given the current 95% C.L. range of the oblique parameters [7, 8], the charged Higgs boson mass is constrained to be close to one of the neutral Higgs masses: $m_{H^{\pm}} \sim m_H$ or $m_{H^{\pm}} \sim m_A$. Precision measurements at the Z-pole and the Higgs factory could further limit the range of the mass splittings, as studied in Refs. [7, 8].

Flavor constraints, such as those from $B_d^0 - \bar{B}_d^0$ mixing, $b \to s\gamma$, B and D meson/baryon decays also bound the 2HDM parameter space, in particular, on m_{H^\pm} and regions with Yukawa coupling enhancement. Most notably, the measured value for BR $(b \to s\gamma)$ imposes a lower limit on the charged Higgs mass to be larger than ~ 600 GeV in the Type-II 2HDM [32, 33].

2.2 Higgs boson decays

Under the alignment limit with degenerate heavy Higgs boson masses, only the decays of the heavy Higgs bosons to a pair of SM fermions are relevant. Since the couplings to the fermions

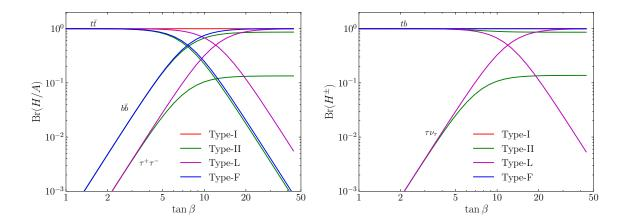


Figure 1. Leading decay branching fractions of H(A) (left panel) and H^{\pm} (right panel) as a function of $\tan \beta$ in four Types of 2HDMs for $m_{\Phi} = 2$ TeV and $\cos(\beta - \alpha) = 0$. In the right panel, red curve (Type-I) overlaps with the blue curve (Type-F).

are proportional to their masses, the leading decay channels are to the heavy fermions

$$H/A \to t\bar{t}, \ b\bar{b}, \text{ and } \tau^+\tau^-, \quad H^{\pm} \to tb, \text{ and } \tau\nu_{\tau}.$$
 (2.6)

For illustration, we take $m_{\Phi} \equiv m_H = m_A = m_{H^{\pm}} = 2$ TeV, under the alignment limit $\cos(\beta - \alpha) = 0$. We calculate the decay branching fractions in all the four types of 2HDMs, using 2HDMC [34], and the results are presented in Fig. 1. The decay channels $t\bar{t}$, $b\bar{b}$, $\tau^+\tau^-$ for H/A (left panel), and tb, $\tau\nu_{\tau}$ for H^{\pm} (right panel) are shown separately. In the limit of $m_f \ll m_{\Phi}$, H and A have identical branching fractions.

The branching fractions of the three leading decay channels exhibit an apparent hierarchical behavior due to the non-universal Yukawa couplings: the $t\bar{t}$ decay for H/A (tb for H^{\pm}) always dominates except when there are strong enhancements of other decay channels at large $\tan \beta$. For example, $H/A \to b\bar{b}$ dominates in the large $\tan \beta$ region for Type-II and F, and $H/A \to \tau^+\tau^-$ dominates in the large $\tan \beta$ region for Type-L. For the charged Higgs H^{\pm} decay, the suppression of tb decay caused by the enhancement of other decay channels is less obvious given that $H^{\pm} \to tb$ also enhances at large $\tan \beta$ in both Type-II and Type-F. $H^{\pm} \to \tau \nu_{\tau}$, however, could be dominant in the large $\tan \beta$ region for Type-L.

One noteworthy point is, while the decay branching fraction of the dominant decay mode for the different types of 2HDMs degenerates at small $\tan \beta$, it is quite distinct at large $\tan \beta$, which would allow the discrimination between different types of 2HDMs by examining the decays of heavy Higgs bosons.

3 Higgs pair production in $\mu^+\mu^-$ annihilation and vector boson fusion

A high energy muon collider would have the capability to open a new energy threshold at the energy frontier. While the $\mu^+\mu^-$ annihilation will be most efficient in exploiting the available

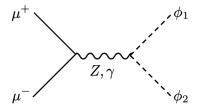


Figure 2. Representative Feynman diagram for the EW scalar pair production in $\mu^+\mu^-$ annihilation $\mu^+\mu^- \to \phi_1\phi_2$.

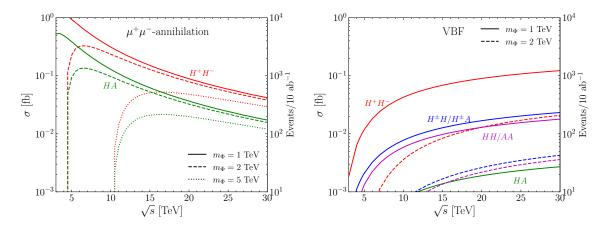


Figure 3. Cross sections versus the c.m. energy \sqrt{s} . For the left panel: $\mu^+\mu^- \to H^+H^-$ (red), and HA (green) through $\mu^+\mu^-$ annihilation; and for the right panel: in addition, $H^{\pm}H/H^{\pm}A$ (blue), HH/AA (purple), through VBF in the alignment limit $\cos(\beta - \alpha) = 0$. Solid, dashed and dotted lines for degenerate Higgs masses $m_{\Phi} = 1$ TeV, 2 TeV and 5 TeV, respectively. The vertical axis on the right shows the corresponding event yields for a 10 ab⁻¹ integrated luminosity.

c.m. energy for heavy particle production, it has been argued that the VBF processes will become increasingly more important at higher energies and offer a variety of production channels due to the initial state spectrum.

3.1 Production cross sections

Once crossing the pair production threshold, the heavy Higgs bosons can be produced in pair via the $\mu^+\mu^-$ annihilation

$$\mu^{+}\mu^{-} \to \gamma^{*}, Z^{*} \to H^{+}H^{-}, \quad \mu^{+}\mu^{-} \to Z^{*} \to HA.$$
 (3.1)

The Feynman diagrams of the leading contributions are shown in Fig. 2. In the alignment limit of $\cos(\beta - \alpha) = 0$, the production is fully governed by the EW gauge interactions, which are universal for all types of the 2HDMs. The left panel of Fig. 3 shows the total cross sections of Eq. (3.1) versus the collider c.m. energy \sqrt{s} for degenerate heavy Higgs masses $m_{\Phi}(=m_H=m_A=m_{H^{\pm}})=1$ TeV (solid curves), 2 TeV (dashed curves) and 5 TeV (dotted curves). Red and green curves are for H^+H^- and HA productions. We see the threshold

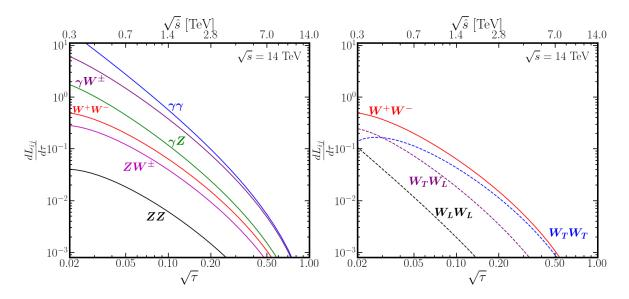


Figure 4. Vector boson parton luminosities $d\mathcal{L}_{ij}/d\tau$ versus $\tau = \hat{s}/s$ at $Q = \sqrt{\hat{s}}/2$ and $\sqrt{s} = 14$ TeV.

behavior for a scalar pair production in a P-wave as $\sigma \sim \beta^3$, with $\beta = \sqrt{1 - 4m_H^2/s}$. Well above the threshold, the cross sections asymptotically approach $\sigma \sim \alpha^2/s$, which is insensitive to the heavy Higgs mass. The excess of the H^+H^- production cross section over that of HA is attributed to the γ^* -mediated process. The vertical axis on the right shows the corresponding events for a 10 ab⁻¹ integrated luminosity, yielding a sizeable event sample. The cross sections are calculated using MadGraph5 V2.6.7 [35] with Initial State Radiation (ISR) accounted [36].

At high c.m. energies, the VBF processes become increasingly important. For a fusion process of the initial state vector boson partons V_i and V_j , we write the production cross section of an exclusive final state F and the unspecified remnants X in terms of the parton luminosity $d\mathcal{L}_{ij}/d\tau$ and the corresponding partonic sub-process cross section $\hat{\sigma}$

$$\sigma(\ell^+\ell^- \to F + X) = \int_{\tau_0}^1 d\tau \sum_{ij} \frac{d\mathcal{L}_{ij}}{d\tau} \, \hat{\sigma}(V_i V_j \to F),$$

$$\frac{d\mathcal{L}_{ij}}{d\tau} = \frac{1}{1+\delta_{ij}} \int_{\tau}^1 \frac{d\xi}{\xi} \left[f_i(\xi, Q^2) f_j\left(\frac{\tau}{\xi}, Q^2\right) + (i \leftrightarrow j) \right], \tag{3.2}$$

where $\tau = \hat{s}/s$ with $\sqrt{\hat{s}}$ being the parton-level c.m. energy. The production threshold is $\tau_0 = m_F^2/s$. In this expression, $f_i(\xi, Q^2)$ stands for the electroweak parton distribution function (EW PDF) of particle V_i radiated off the initial muon beam carrying an energy fraction x at a factorization scale Q. In our study we adopt the leading-order EW PDFs [37, 38]. Recently the EW PDFs have been calculated with the DGLAP evolution at the double-log accuracy [11]. The numerical difference from the leading-order result is typical less than 10%. In Fig. 4, we present the vector-boson luminosity $d\mathcal{L}_{ij}/d\tau$ for $\mu^+\mu^-$ collisions at 14 TeV. The QED $\gamma\gamma$ luminosity in the left panel is the largest at the low \hat{s} from the enhancement of $\log(Q^2/m_\mu^2)$ versus $\log(Q^2/m_V^2)$ for massive vector bosons, while the difference becomes much smaller at higher energies. Such logarithmic enhancements are absent for the longitudinal massive gauge

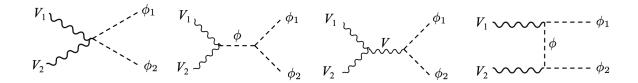


Figure 5. Representative Feynman diagrams for the VBF process $V_1V_2 \rightarrow \phi_1\phi_2$.

bosons, which leads to the suppressed partonic luminosity, as seen for W_LW_L luminosity by the dashed black curve in the right panel. The smallness of the ZZ luminosity is related to the accidentally small vector-like coupling of the neutral current, proportional to $(1/2-2\sin^2\theta_W)$ for the un-polarized muon beam.

Heavy Higgs boson pair production via VBF is via

$$\mu^{+}\mu^{-} \to V_{1}V_{2} \ \mu^{+}(\bar{\nu})\mu^{-}(\nu), \ V_{1}V_{2} \to H^{+}H^{-}, \ HA, \ H^{\pm}H/H^{\pm}A, \ HH/AA,$$
 (3.3)

where $V_1V_2 = \gamma\gamma, W^+W^-, ZZ, Z\gamma, W^\pm Z, W^\pm\gamma$. The Feynman diagrams for the dominant contributions are shown in Fig. 5. The cross sections over c.m. energy \sqrt{s} are shown in the right panel of Fig. 3 for H^+H^- (red), HA(green), $H^\pm H/H^\pm A$ (blue), and HH/AA (purple). We see the expected logarithmic enhancement over the energy $\log^2(s/m_\mu^2)$ (or $\log^2(s/m_V^2)$) for initial state photons (weak bosons). Unlike the production by the $\mu^+\mu^-$ annihilation, the cross section for the VBF processes are very sensitive to the heavy Higgs masses. The decrease of the cross sections with large m_Φ is primarily from the suppression of EW PDF threshold $\sim 1/M_F^2$. Again, the dominance of H^+H^- production cross section over the neutral ones is due to the exclusive contribution from the $\gamma\gamma$ fusion. HA production cross section is much smaller comparing to other processes since the first diagram of 4-point interaction in Fig. 5 without a heavy propagator suppression gives the leading contribution, which is absent for the HA production.

In general, the $\mu^+\mu^-$ annihilation process yields more Higgs pairs than the VBF process, except for the H^+H^- production, when VBF takes over from $\sqrt{s} > 20$ TeV for $m_{H^\pm} = 1$ TeV. The typical cross section at $\sqrt{s} = 6$ TeV, 14 TeV, 30 TeV and $m_{\Phi} = 1$ TeV, 2 TeV and 5 TeV are summarized in Table 3. With the benchmark luminosity given in Eq. (1.1), a high energy muon collider can generate $O(10^3)$ HA events once crossed the threshold and $O(10^4)$ H^+H^- events at $m_{H^\pm} = 1$ TeV.

One of the advantages for adopting the EW PDF approach for the calculations is the effective separation of the individual contributions from the fusion sub-processes. We illustrate this by presenting the contributing channels in Fig. 6 for H^+H^- (left panel) and HH (right panel) production. We see that the $\gamma\gamma$ (red) fusion sub-process contributes dominantly to the H^+H^- production through electromagnetic interaction, which is explained by the abundant availability of $\gamma\gamma$ in Fig. 4. Among the WW fusions of different polarizations, W_TW_T (purple) is much more copious than W_LW_L (blue) because the scaling behavior of $\log(Q^2/m_W^2)$ for the transversely polarized gauge bosons is absent for the longitudinally polarized gauge bosons.

	(fl-)	H^+	H^-	Н	Ā	HH^{\pm}
σ	(fb)	$\mu^+\mu^-$	VBF	$\mu^+\mu^-$	VBF	VBF
			$\sqrt{s} = 6$	TeV		
	1 TeV	0.73	1.8×10^{-2}	0.30	2.4×10^{-4}	6.4×10^{-3}
m_{Φ}	2 TeV	0.32	5.5×10^{-4}	0.13	1.7×10^{-6}	2.2×10^{-4}
	5 TeV	0	0	0	0	0
			$\sqrt{s} = 14$	4 TeV		
	1 TeV	0.17	6.4×10^{-2}	7.0×10^{-2}	1.3×10^{-3}	2.4×10^{-2}
m_{Φ}	2 TeV	0.14	7.4×10^{-3}	5.9×10^{-2}	1.4×10^{-4}	3.0×10^{-3}
	5 TeV	4.7×10^{-2}	7.1×10^{-5}	2.0×10^{-2}	2.0×10^{-7}	3.2×10^{-5}
			$\sqrt{s} = 30$) TeV		
	1 TeV	4.2×10^{-2}	0.12	1.7×10^{-2}	2.7×10^{-3}	4.7×10^{-2}
m_{Φ}	2 TeV	3.8×10^{-2}	2.1×10^{-2}	1.6×10^{-2}	5.2×10^{-4}	8.5×10^{-3}
	5 TeV	2.9×10^{-2}	1.1×10^{-3}	1.2×10^{-2}	2.3×10^{-5}	4.9×10^{-4}

Table 3. Summary of Higgs pair production cross sections via $\mu^+\mu^-$ annihilation and VBF for $m_{\Phi}=1$, 2 and 5 TeV and $\sqrt{s}=6$, 14 and 30 TeV.

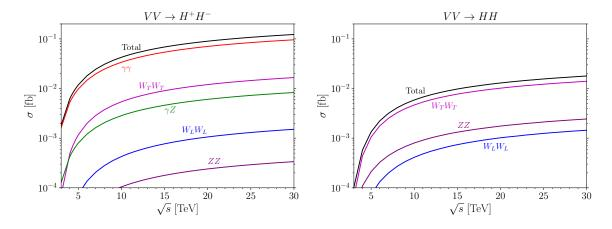


Figure 6. Cross sections versus the c.m. energy \sqrt{s} for individual contributions from different VBF sub-processes to the production of H^+H^- (left panel) and HH (right panel), with a degenerate Higgs mass of $m_{\Phi} = 1$ TeV.

The small contribution from the ZZ fusion sub-process is related to its smallness in the partonic luminosity. For the HH production, all sub-process initiated with γ fusion are absent, thus the production is mainly initiated by the W_TW_T fusion and the total cross section is much smaller. Compared to H^+H^- , the ZZ fusion in HH process is more prominent, which can be explained by the fact that the ZH^+H^- coupling involved in H^+H^- process is smaller than the ZHA coupling involved in the HH process by a factor of c_{2W} (see Table 1).

We note that, although a VBF channel has two accompanying leptons associated with

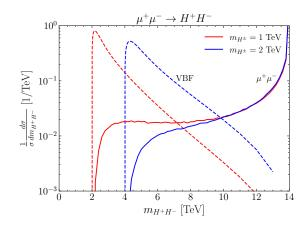


Figure 7. Normalized invariant mass $m_{H^+H^-}$ distribution for $\mu^+\mu^- \to H^+H^-$ at $\sqrt{s} = 14$ TeV for charged Higgs boson mass $m_{H^\pm} = 1$ TeV (red) and 2 TeV (blue). Solid (dashed) lines are for annihilation (VBF) contribution.

the initial state gauge bosons, they are mostly unobservable due to their forward-backward collinear nature. As such, the $\mu^+\mu^-$ annihilation and VBF both lead to the same observable Higgs pair final states. However, the invariant mass distributions of the Higgs pair system present a qualitatively different feature for these two processes, which may serve as an effective discriminator to separate these two processes. The invariant mass of the Higgs pair is approximately equal to the collider c.m. energy $m_{\phi_1\phi_2} \approx \sqrt{s}$ for the direct annihilation process, while peaked near the threshold $m_{\phi_1\phi_2} \approx m_{\phi_1} + m_{\phi_2}$ for the VBF process, as shown Fig. 7 for H^+H^- production process. The long tail in the low invariant mass region for the annihilation process is due to the ISR effects taken into account in our calculations. For the rest of the analyses, we assume that the $\mu^+\mu^-$ annihilation process and those from VBF are readily separable by kinematics.

3.2 Signals and backgrounds

Given the pair-production of the heavy Higgs bosons and focusing on leading decay channels as shown in the last section, the signal will be four heavy third-generation fermions. Thus, the leading irreducible backgrounds are $t\bar{t}t\bar{t}$, $t\bar{t}b\bar{b}$ and $b\bar{b}b\bar{b}$ for third generation quark final states, dominated by the EW-QCD mixed processes of quark pair production, followed by a gluon radiation and splitting to another pair of quarks, typically $\mu^+\mu^- \to t\bar{t}g^*$, $b\bar{b}g^*$ followed by $g^* \to b\bar{b}$. For the sake of illustration, we consider the signal for a heavy Higgs mass $m_{\Phi}=2$ TeV and the corresponding backgrounds. We note that the signal kinematics for the heavy Higgs pair production is quite different from the background processes, which would help for our signal reconstruction and background suppression. First, the decay products of the heavy Higgs bosons possess a Jacobian peak in the transverse momentum $p_T \approx m_{\Phi}/2$ and they are more central in the angular distribution, while the fermions in the background tend to be

σ	\sqrt{s}	$t ar{t} b ar{b}$		$t\bar{t}$	$\overline{t} \overline{t}$	$bar{b}bar{b}$		
(fb)	(TeV)	$\mu^+\mu^-$	VBF	$\mu^+\mu^-$	VBF	$\mu^+\mu^-$	VBF	
	6	6.7×10^{-4}	$\lesssim 10^{-13}$	_	_	_	_	
H^+H^-	14	2.3×10^{-3}	1.1×10^{-4}	_	_	_	_	
	30	1.4×10^{-3}	5.2×10^{-4}	_	_	_	_	
	6	1.4×10^{-3}	4.0×10^{-8}	6.1×10^{-5}	$\lesssim 10^{-14}$	1.7×10^{-6}	$\lesssim 10^{-14}$	
HA	14	1.7×10^{-3}	1.7×10^{-4}	9.0×10^{-4}	2.5×10^{-5}	2.7×10^{-5}	3.9×10^{-6}	
	30	7.9×10^{-4}	6.8×10^{-4}	6.5×10^{-4}	1.7×10^{-4}	1.4×10^{-5}	2.7×10^{-5}	

Table 4. Dominant background cross sections via $\mu^+\mu^-$ annihilation and VBF processes for the signal channels H^+H^- and HA with $m_{\Phi}=2$ TeV and $\sqrt{s}=6$, 14 and 30 TeV.

softer and much more forward-backward. We thus impose the basic acceptance cuts

$$p_T^t > 100 \text{ GeV}, \quad p_T^b > m_{\Phi}/5, \quad 10^{\circ} < \theta_f < 170^{\circ},$$
 (3.4)

where the choice for the angular cut is to simulate the detector coverage [39].

Depending on the specific production channels and decays, the signals will be characterized by the mass reconstruction. We therefore further require

for
$$H^+H^-$$
 channel: $m_{tb} > 0.9 M_{H^{\pm}}$, $\theta_{tb} < 150^{\circ}$, (3.5)

for
$$HA$$
 channel: m_{tt} , $m_{bb} > 0.9 M_{H/A}$, θ_{tt} , $\theta_{bb} < 150^{\circ}$. (3.6)

to reconstruct the resonance masses, where θ is the opening angle between the two fermions in the $\mu^+\mu^-$ lab frame. The angular cut above is to suppress the background processes with the fermion pair back-to-back production, while the Higgs decay products are more collinear due to the potentially boosted Higgs bosons. With those selection cuts above, the four heavy fermion backgrounds are highly suppressed as shown in Table 4, resulting in the background rates about 10^{-3} fb or below, while the signal efficiencies shown in Table 5 are kept at 60%-80%, depending on the collider energy. Here we only calculated the signal efficiency for the $\mu^+\mu^-$ -annihilation process since the production through VBF is much smaller at $\sqrt{s}=14$ TeV (see Fig. 3). For the *bbbb* final states, the slightly lower signal efficiencies as seen in Table 5 are due to the stringent cut $p_T^b>400$ GeV, compared to the *tttt* and *ttbb* final states.

There are other kinematic features that could help further purify the signal samples from the backgrounds. For instance, at high energies, the Higgs bosons are produced back-to-back $\theta_{\phi_1\phi_2}\approx\pi$, so that two fermion pairs may form a large angle. In contrast, the background is primarily from a back-to-back fermion pair production, followed by a collinear gluon splitting to the second fermion pair. Consequently, three quarks tend to cluster close by, going against another single energetic quark.

It is important to note that there are two classes of kinematic topologies for the signal of Higgs pair production, namely, the $\mu^+\mu^-$ annihilation at high invariant mass and the VBF

Signal Rate	$\sqrt{s} \text{ (TeV)}$	σ (fb)	$t \bar{t} b \bar{b}$	$t\bar{t}t\bar{t}$	$bar{b}bar{b}$
	6	0.32	70%	_	_
H^+H^-	14	0.14	79%	_	_
	30	0.04	87%	_	_
	6	0.13	69%	81%	57%
HA	14	0.06	79%	88%	70%
	30	0.02	87%	92%	82%

Table 5. Signal pair production cross sections and cut efficiencies for the production channels $\mu^+\mu^- \to H^+H^-$, HA for $m_{\Phi}=2$ TeV after acceptance cuts in Eq. (3.4)—Eq. (3.6). For $\sqrt{s}=14$ and 30 TeV, we reconstruct the heavy Higgs bosons from fermion pairs based on the smallest opening angle between two fermions, whereas for $\sqrt{s}=6$ TeV we do the reconstruction based on the invariant mass closest to m_{Φ} .

near the Higgs pair threshold, as seen in Fig. 7. When needed, the invariant mass variable of the Higgs pair system can serve as a discriminator for the production mechanisms. The kinematics of the decay products, however, would look largely the same since it is governed by the heavy Higgs mass.

3.3 Distinguishing 2HDMs

The pair production rates for all four types of 2HDMs are the same, since those only involve gauge coupling structures. The decay branching fractions into fermion pairs, however, are different, which are determined by their Yukawa couplings characterized by tree-level parameter $\tan \beta$, as shown in Fig. 1. We will focus on the leading decay channels for the non-SM Higgs bosons as in Eq. (2.6). In Table 6, we list the leading signal channels for various 2HDMs in different regions of small, intermediate and large $\tan \beta$. Several observations can be made:

- For low values of $\tan \beta < 5$, the four models cannot be distinguished since the dominating decay channels are the same: $H/A \to t\bar{t}$, $H^{\pm} \to tb$.
- For large values of $\tan \beta > 10$, the decay modes of $H/A \to \tau^+\tau^-$, $H^{\pm} \to \tau\nu$ become substantial in Type-L, which can be used to separate Type-L from the other three types of 2HDMs.
- For $\tan \beta > 5$, the enhancement of the bottom Yukawa coupling with $\tan \beta$ in Type-II/F leads to the growing and even the leading of $H/A \to b\bar{b}$ decay branching fraction, which can be used to separate Type-II/F from the Type-I 2HDM.
- Type-II and Type-F cannot be distinguished for all ranges of $\tan \beta$ based on the leading channel, since the leptonic decay mode is always sub-dominate comparing to decays into top or bottom quarks in all ranges of $\tan \beta$. The full discrimination is only possible at $\tan \beta > 10$ if the sub-leading $H^{\pm} \to \tau \nu$ and $H/A \to \tau^+ \tau^-$ decays in Type-II can be detected, which has a branching fraction about 10%.

	production	Type-I	Type-II	Type-F	Type-L
	H^+H^-		$tar{\ell}$		
small $\tan \beta < 5$	HA/HH/AA		$t\bar{t}$	$ar{t}, tar{t}$	
	$H^{\pm}H/A$		tl	$p, t ar{t}$	
	H^+H^-		$tar{b},ar{t}b$	$tb, au u_{ au}$	
intermediate tan B	HA/HH/AA	$tar{t}, tar{t}$ $tar{t}, bar{b}$			$t\bar{t}, \tau^+\tau^-$
intermediate $\tan \beta$	$H^{\pm}H/A$	$tb, tar{t}$	$tb, tar{t}$ $tb, tar{t}; tb, bar{b}$		$tb, t\bar{t}; tb, \tau^+\tau^-;$
					$\mid \tau \nu_{\tau}, t\bar{t}; \ \tau \nu_{\tau}, \tau^{+}\tau^{-} \mid$
	H^+H^-	$tar{b},ar{t}b$	$tb, tb(au u_{ au})$	$tar{b},ar{t}b$	$ au^+ u_ au, au^- u_ au$
large $\tan \beta > 10$	HA/HH/AA	$tar{t},tar{t}$	$b\bar{b}, b\bar{b}(\tau^+\tau^-)$	$bar{b}, bar{b}$	$\tau^+\tau^-, \tau^+\tau^-$
	$H^{\pm}H/A$	$tb, tar{t}$	$tb(\tau\nu_{\tau}), b\bar{b}(\tau^{+}\tau^{-})$	$tb, bar{b}$	$ au^{\pm} u_{ au}, au^{+} au^{-}$

Table 6. Leading signal channels of Higgs pair production for various 2HDMs in different regions of small, intermediate and large $\tan \beta$. Channels in the parenthesis are the sub-leading channels.

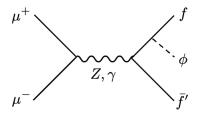


Figure 8. Representative Feynman diagram for the annihilation process: $\mu^+\mu^- \to f\bar{f}'\phi$.

4 Higgs boson associated production with a pair of heavy fermions

4.1 Production cross sections

Heavy Higgs bosons can also be abundantly produced in association with a pair of heavy fermions at a muon collider. The production modes in Eq. (4.1) through $\mu^+\mu^-$ annihilation are accomplished through the intermediate γ^*/Z^* splitting into a pair of fermions, followed by the radiation of a heavy Higgs boson:

$$\mu^{+}\mu^{-} \to b\bar{b}H/A, \ t\bar{t}H/A, \ tbH^{\pm},$$

$$\to \tau^{+}\tau^{-}H/A, \ \tau^{\pm}\nu_{\tau}H^{\mp}.$$
 (4.1)

A representative Feynman diagram of the dominant contributions is shown in Fig. 8. The calculation is performed with tree-level diagrams. However, we include the large higher-order effects for the running of the Yukawa couplings $(Y_{u,d,e} \text{ in Eq. }(2.3))$ to the corresponding scale $\mu = m_{\Phi}$ by solving the renormalization Group Equations (RGEs) [40]. All the input parameters listed in Sec. 2 as well as the quark/lepton masses for the RGEs are given at $\mu = m_Z$ [41]. For tan $\beta = 1$ at m_Z , the running Yukawa couplings at m_Z , 1 TeV and 2 TeV are listed in Table 7. Effectively, compared with results using parameters at a fixed scale m_Z ,

$\tan \beta(m_Z) = 1$		$Y_t(\mu)$	$Y_t(\mu)$		$Y_b(\mu) (10^{-2})$			$Y_{\tau}(\mu) (10^{-2})$		
$an \beta(mz) = 1$	m_Z	1 TeV	2 TeV	m_Z	1 TeV	2 TeV	m_Z	1 TeV	2 TeV	
Type-I					2.13	2.10		1.52	1.54	
Type-II	1.40	1.33	1.32 2.29	2 20	1.96	1.88	1.42	1.39	1.39	
Type-L	1.40			2.29	2.13	2.10	1.42	1.39	1.39	
Type-F					1.96	1.88		1.52	1.54	

Table 7. Running Yukawa couplings at corresponding scales for $\tan \beta(m_Z) = 1$.

we will have a suppression about 10% and 14% - 30% for top and bottom quark processes, respectively.

To simulate the detector acceptance in our partonic-level calculations, we first apply the simple cuts on the final state fermions

$$p_T^f > 50 \text{ GeV and } 10^\circ < \theta_f < 170^\circ.$$
 (4.2)

A veto cut of $0.8m_{\Phi} < m_{ff'} < 1.2m_{\Phi}$ is applied to the associated fermions to remove contributions from resonant Higgs decays. The signal cross sections are shown in the left panel of Fig. 9. We choose $\tan \beta = 1$ so that the results are the same for four different types of 2HDMs and the Yukawa couplings of the non-SM Higgs bosons to fermions are the same as those of the SM Higgs. Therefore, heavy quark associated productions are orders of magnitude larger than the light quark and lepton associated productions. The dominant tbH^{\pm} production can reach a cross section of 0.2 fb - 0.02 fb for \sqrt{s} between 3 - 30 TeV for $m_{H^{\pm}}$ =1 TeV. $t\bar{t}H$ production cross section is about factor of 3 smaller. $b\bar{b}H$ and $\tau^+\tau^-H$ cross sections are further reduced by a factor of $(m_{b,\tau}/m_t)^2$. However, this hierarchical structure could be altered by the choice of $\tan \beta$ in different types, which will be discussed later in Sec. 4.3. We see the advantage of the accessible events below the pair production threshold of $\sqrt{s} < 2m_{\Phi}$. The production rates well above the threshold are smaller than that of the pair production via the $\mu^+\mu^-$ annihilation in Sec. 3 by a factor of few due to the 3-body kinematics. The mass dependence of the single production cross sections is also stronger comparing to that of the pair production processes via annihilation, as shown in the solid curves for $m_{\Phi} = 1$ TeV and dashed curves for $m_{\Phi} = 2$ TeV in Fig. 9, comparing to that in the left panel of Fig. 3.

The fermion associated single heavy Higgs can also be produced via the VBF processes. In addition to the charge-neutral states in Eq. (4.1), the fusions of $W^{\pm}\gamma/Z$ give rise to rich charged final states. The complete set of the dominant ones are

$$\mu^{+}\mu^{-} \to VV' \to b\bar{b}H/A, \ t\bar{t}H/A, \ tbH^{\pm}, \ t\bar{t}H^{\pm}, b\bar{b}H^{\pm}, tbH/A,$$
$$\to \tau^{+}\tau^{-}H/A, \ \tau^{\pm}\nu_{\tau}H^{\mp}, \tau^{+}\tau^{-}H^{\pm}, \tau^{\pm}\nu_{\tau}H/A. \tag{4.3}$$

Some representative Feynman diagrams of the dominant contributions are shown in Fig. 10. There also exist the pure ν_{τ} associated final states such as $\nu_{\tau}\bar{\nu}_{\tau}H/A$ and $\nu_{\tau}\bar{\nu}_{\tau}H^{\pm}$ via VBF processes. However, given the absence of neutrino Yukawa couplings, their cross sections are

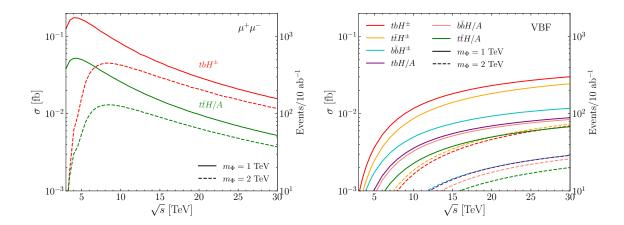


Figure 9. Cross sections versus the c.m. energy \sqrt{s} for a single heavy Higgs production associated with a pair of fermions, left panel for $\mu^+\mu^-$ annihilation, and right panel for VBF. Acceptance cuts of $p_T^f > 50$ GeV and $10^\circ < \theta_f < 170^\circ$ are imposed on all outgoing fermions. A veto cut of $0.8m_\Phi < m_{ff'} < 1.2m_\Phi$ is applied to the associated fermions to remove contributions from resonant Higgs decays. The vertical axis on the right shows the corresponding event yields for a $10~{\rm ab}^{-1}$ integrated luminosity.

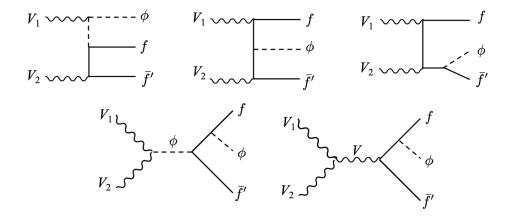


Figure 10. Representative Feynman diagrams for the VBF process $V_1V_2 \to f\bar{f}'\phi$.

about two orders of magnitude smaller than the corresponding production with τ . The simple acceptance cuts as in Eq. (4.2) are again applied, which help to regularize the singularities of the outgoing fermions in the forward regions. The cross sections for the quark associated production as a function of the c.m. energy \sqrt{s} for $\tan \beta = 1$ are shown in the right panel of Fig. 9.

While the similar hierarchical structure of production cross section is apparent, the production cross sections also manifest the rising trend with the increasing of the c.m. energy typical to the VBF processes. Compared to the charge-neutral final states, the charged final states have comparable cross sections. This is due to the fact that the partonic luminosities

	(C)	tbI	H^{\pm}	$t\bar{t}H$	$t\bar{t}H^{\pm}$
σ (fb)		$\mu^+\mu^-$	VBF	$\mu^+\mu^-$	VBF
			$\overline{s} = 6 \text{ (TeV)}$		
222 -	1 TeV	0.15	5.3×10^{-3}	4.5×10^{-2}	3.7×10^{-3}
m_{Φ}	2 TeV	3.3×10^{-2}	4.7×10^{-4}	9.7×10^{-3}	5.7×10^{-4}
		$\sqrt{\cdot}$	$\overline{s} = 14 \text{ (TeV)}$		
222 -	1 TeV	5.1×10^{-2}	1.7×10^{-2}	1.6×10^{-2}	1.3×10^{-2}
m_{Φ}	2 TeV	3.2×10^{-2}	2.9×10^{-3}	9.7×10^{-3}	3.2×10^{-3}
		\sqrt{c}	$\overline{s} = 30 \text{ (TeV)}$		
222	1 TeV	1.6×10^{-2}	3.0×10^{-2}	5.2×10^{-3}	2.4×10^{-2}
m_{Φ}	2 TeV	1.2×10^{-2}	6.9×10^{-3}	3.7×10^{-3}	7.3×10^{-3}

Table 8. Summary of the leading fermion associated Higgs production cross sections via $\mu^+\mu^-$ annihilation and VBF for $m_{\Phi} = 1$, 2 TeV and $\sqrt{s} = 6$, 14 and 30 TeV. Acceptance and veto cuts are the same as described in the caption of Fig. 9.

of $W\gamma$ and $\gamma\gamma$ are about the same at higher energies, which dominate the production of charged and charge-neutral final states, respectively. The VBF production cross sections also exhibit sensitive mass dependence rough as $1/m_{\Phi}^2$, as shown by the solid ($m_{\Phi} = 1$ TeV) and dashed ($m_{\Phi} = 2$ TeV) lines. The cross sections of the leading production channels are summarized in Table 8. tbH^{\pm} has the largest production cross section for both the annihilation and VBF processes. For the neutral Higgs production, $t\bar{t}H/A$ via annihilation is important for lower c.m. energies, while tbH/A, $b\bar{b}H/A$ and $t\bar{t}H/A$ via VBF could be important for higher c.m. energies and low scalar masses.

One of the advantages for adopting the EW PDF approach is to appreciate the underlying contributions from the individual sub-processes. In Fig. 11, we plot the contributions from individual VBF processes to the charge-neutral final state process tbH^{\pm} , $t\bar{t}H$ and $b\bar{b}H$, and charged final state process $t\bar{t}H^{\pm}$ with the benchmark heavy Higgs mass $m_{\Phi}=2$ TeV and $\tan\beta=1$. By comparing the top two plots, we find that the production of $t\bar{t}H^{\pm}$ through $W\gamma$ fusion is slightly larger than tbH^{\pm} through $\gamma\gamma$ fusion. That is because the contributions from diagram (a) in Fig. 12 is twice as large for $W\gamma$ fusion in $t\bar{t}H^{\pm}$ production with H/A in the internal line, comparing to $\gamma\gamma$ fusion in tbH^{\pm} production with H^{\pm} in the internal line. $\gamma\gamma$ fusion contribution in $t\bar{t}H$ is much smaller since contribution from diagram (a) is absent. Furthermore, $\gamma\gamma$ contribution to the $b\bar{b}H$ production (bottom right panel) is even smaller since H couples to the internal line through the small bottom Yukawa coupling. The WW fusion similar to diagram (b) in Fig. 12, however, is dominant since H couples to the internal line through large top Yukawa coupling. Given that the longitudinal component of W couples to heavy quarks through Yukawa coupling, and the largeness of W_T parton luminosity, the contribution through W_LW_T fusion dominates over the other fusion processes.

Fig. 13 shows the normalized differential cross sections of $m_{t\bar{t}}$ (left panel) and $m_{t\bar{t}H}$ (right

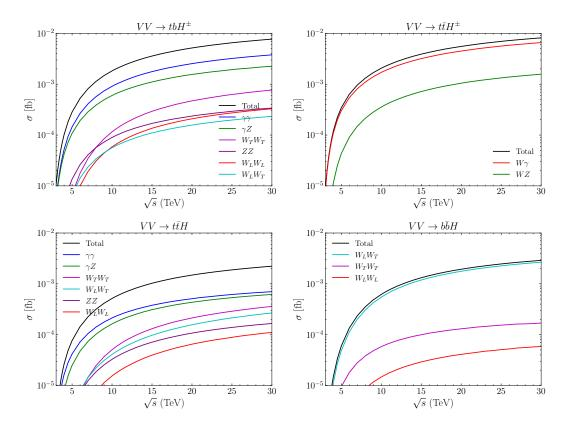


Figure 11. Cross sections versus the c.m. energy \sqrt{s} for individual contributions from different VBF sub-processes, for $\tan \beta = 1$ and $m_{\Phi} = 2$ TeV. Acceptance and veto cuts are the same as described in the caption of Fig. 9.

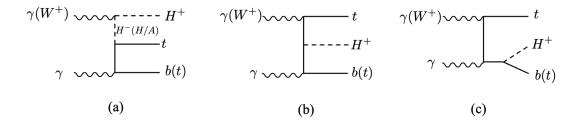


Figure 12. Representative Feynman diagrams of the fermion associated production tbH^{\pm} and $t\bar{t}H^{\pm}$ through VBF.

panel) for $\mu^+\mu^- \to t\bar{t}H$ process at $\sqrt{s}=14$ TeV. Red and blue curves are for $m_H=1$ and 2 TeV, respectively. The two shaded bands at $[0.8m_H, 1.2m_H]$ of consistent colors indicate the regions where the two associated tops originating from resonant heavy Higgs decay, which are excluded from the production cross section by the $m_{t\bar{t}}$ cut. We use dashed and solid lines to indication the production of VBF and $\mu^+\mu^-$ -annihilation channels. The $m_{t\bar{t}}$ distributions of VBF channels mostly peak at small invariant mass regimes while those of $\mu^+\mu^-$ -annihilation

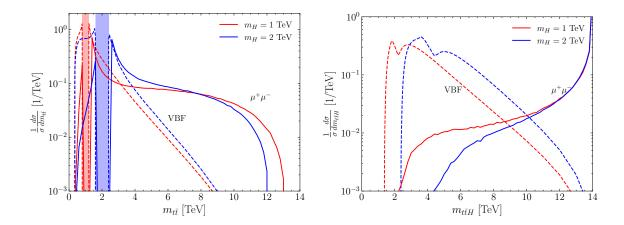


Figure 13. Normalized invariant mass distributions for $\mu^+\mu^- \to t\bar{t}H$ at $\sqrt{s}=14$ TeV, left panel for $m_{t\bar{t}}$ and right panel for $m_{t\bar{t}H}$, for $\mu^+\mu^-$ -annihilation channels (solid) and VBF channels (dashed), respectively. Red and blue curves are for $m_H=1$ and 2 TeV, respectively.

channels have flat distribution till threshold of $\sqrt{s} - m_H$. The $m_{t\bar{t}H}$ distributions (right panel) exhibit similar feature as the pair production process: the distributions are peaked at \sqrt{s} for annihilation process, while peaked at the production threshold $m_H + 2m_t$ for the VBF process.

4.2 Signals and backgrounds

Following the discussions of the signal construction and background suppression as in Sec. 3.2, we present the scheme to identify the Higgs boson signal from the associated production with a pair of heavy fermions, again illustrated for $m_{\Phi} = 2$ TeV and $\sqrt{s} = 14$ TeV. We first note that the four-fermion background processes are of the same origin as in Sec. 3.2. As for the signal, there is only one heavy Higgs boson in the events. As an illustration, we focus on the two leading production channels tbH^{\pm} and $t\bar{t}H$. We first impose the basic acceptance cuts of p_T and θ cuts in Eq. (4.2) on all the final state fermions, and then propose the appropriate cuts to suppress the irreducible backgrounds for the dominate decay modes.

4.2.1 $tbH^{\pm} \rightarrow t\bar{b} \ \bar{t}b$

We first consider the signal production via the $\mu^+\mu^-$ annihilation. For the signal reconstruction, we find the pair of tb which gives the closest invariant mass to the hypothetical $m_{H^{\pm}}$. The other pair of tb unlikely to be from the Higgs decay is denoted by t'b'. In the upper left panel of Fig. 14, we present the distribution for the scatter events of $\mu^+\mu^- \to t'b'H^{\pm}(\to tb)$ in the plane of $\Delta R(tb)$ - $\Delta R(t'b')$ for the signal (left panel) and the background (right panel). For the signal process, while tb tends to form a small angle due to the energy boost $\theta_{tb} \sim m_H/E_H$, the angle between t'b' varies over a wide range. The most populous region conveys the picture of a heavy Higgs flying in one direction and the associated fermions go oppositely to balance the momenta. The upper right panel of Fig. 14 shows the scatter plot distribution for the $t\bar{t}b\bar{b}$

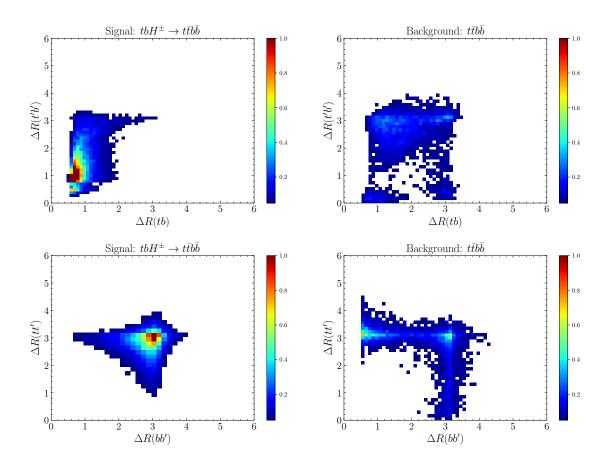


Figure 14. Event distributions of the annihilation process for the $\mu^+\mu^- \to tbH^{\pm}(\to tb)$ signal (two left panels) and the $\mu^+\mu^- \to t\bar{t}b\bar{b}$ background (two right panels) in the planes of $\Delta R(tb)$ - $\Delta R(t'b')$ (top panels) and $\Delta R(tt)$ - $\Delta R(bb)$ (bottom panels), with $m_{\Phi}=2$ TeV and $\sqrt{s}=14$ TeV. The invariant mass cut $m_{tb}>0.9m_{H^{\pm}}$ is imposed to the background.

σ (fb)	$\sqrt{s} \text{ (TeV)}$	$t\bar{t}$	$b ar{b}$	$t ar{t} t ar{t}$		
0 (10)	\sqrt{s} (lev)	$\mu^+\mu^-$	VBF	$\mu^+\mu^-$	VBF	
	6	1.8×10^{-3}	1.2×10^{-4}	_	_	
tbH^{\pm}	14	1.7×10^{-3}	8.8×10^{-4}	_	_	
	30	7.7×10^{-4}	2.0×10^{-3}	_	_	
	6	1.1×10^{-3}	1.4×10^{-4}	9.5×10^{-4}	1.1×10^{-3}	
$t ar{t} H$	14	7.7×10^{-4}	9.2×10^{-4}	8.6×10^{-4}	4.6×10^{-3}	
	30	3.0×10^{-4}	2.0×10^{-3}	3.5×10^{-4}	8.7×10^{-3}	

Table 9. Dominant background cross sections via $\mu^+\mu^-$ annihilation and VBF processes for the signal channels tbH^{\pm} and $t\bar{t}H$ with $m_{\Phi}=2$ TeV and $\sqrt{s}=6$, 14 and 30 TeV.

background after a cut $m_{tb} > 0.9 m_H$. Comparing it with the left panel, we find that they exhibit very distinct kinematic features.

Signal Rate	/a (ToV)	σ ($t\bar{t}l$	$b\bar{b}$	$t \bar{t} t \bar{t}$		
Signal Rate	\sqrt{s} (lev)	$\mu^+\mu^-$	VBF	$\mu^+\mu^-$	VBF	$\mu^+\mu^-$	VBF
	6	3.7×10^{-2}	5.3×10^{-4}	28%	35%	_	_
tbH^{\pm}	14	3.6×10^{-2}	4.1×10^{-3}	72%	48%	_	_
	30	1.3×10^{-2}	1.1×10^{-2}	77%	53%	_	_
	6	1.1×10^{-2}	1.4×10^{-4}	48%	75%	27%	75%
$t ar{t} H$	14	1.1×10^{-2}	9.3×10^{-4}	72%	72%	62%	72%
	30	4.1×10^{-3}	2.2×10^{-3}	71%	67%	60%	67%

Table 10. Signal cross sections for single Higgs production in associated with fermions and cut efficiencies for the tbH^{\pm} and $t\bar{t}H$ channels via $\mu^{+}\mu^{-}$ annihilation and VBF for $m_{\Phi}=2$ TeV and $\sqrt{s}=6$, 14 and 30 TeV.

To further separate the signal and background, in the bottom two panels of Fig. 14, we depict their distributions in the plane of $\Delta R(tt')$ - $\Delta R(bb')$. Again, we see the back-to-back feature of the two tb pairs for the signal, namely, most signal events concentrate at $\theta_{tt'} = \pi$ and $\theta_{bb'} = \pi$, because t and b originating from the H^{\pm} decay tends to fly in the same direction due to the high energy boost. However background events own two concentrations in the lower right panel, the one with bb' from the gluon splitting, and the one with tb from tb decay. Based on these distributions, we thus propose the following additional cuts to suppress the $t\bar{t}b\bar{b}$ background for the tbH^{\pm} channel for the benchmark Higgs mass of 2 TeV:

$$p_T^{t_1} > 100 \text{ GeV}, \quad p_T^{b_1} > m_{\Phi}/5, \quad m_{tb} > 0.9 m_{H^{\pm}},$$

 $\Delta R(tb) < 2.0, \quad \Delta R(t'b') < 2.8, \quad \Delta R(tt') > 1.5, \quad \Delta R(bb') > 1.0.$

$$(4.4)$$

where t_1 and b_1 are the top and bottom quarks with leading p_T . We note that the leading p_T fermions may not be from the heavy Higgs decay in this production mechanism. With the above cuts, we can suppressed the $t\bar{t}b\bar{b}$ background down to the level of 10^{-3} fb, while retaining the signal at the level of 10^{-2} fb. The cuts are more efficient at high c.m. energy since they're proposed based on the specific features of the event distribution manifested at high enough energy. At $\sqrt{s} = 14$ TeV, we can achieve a signal rate up to 72%. However, at low c.m. energies, the distributions shown in Fig. 14 would be less distinguishable. The optimal cut selection should be properly tuned according to the hypothetical Higgs mass and the c.m. energy. The background cross sections after the cuts are given in Table 9 and the corresponding signal rates are shown in Table 10.

For the VBF processes, the system is close to the production threshold and thus the final state quarks are less boosted. The angular cuts should be adjusted accordingly. For the top and bottom quarks that are paired from the heavy Higgs decay, we require

$$p_T^t > 100 \,\text{GeV}, \, p_T^b > m_{\Phi}/5, \, \Delta R(tb) < 3.0, \, m_{tb} > 0.9 m_{H^{\pm}}$$
 (4.5)

For the other pair of top and bottom quarks, we require

$$p_T^{t'} > 50 \,\text{GeV}, \, p_T^{b'} > 50 \,\text{GeV}, \, \Delta R(t'b') > 0.5$$
 (4.6)

Then for the two tops and two bottoms, we require:

$$\Delta R(tt') > 1.0, \, \Delta R(bb') > 1.0.$$
 (4.7)

We again achieve efficient signal-background separation, as presented in Table 10 and Table 9 for the signal and background, respectively.

4.2.2 $t\bar{t}H \rightarrow t\bar{t}b\bar{b}$

We again first consider the annihilation production. One advantage of this decay mode is that the heavy Higgs reconstruction is free of the combinatorial problem. Based on a similar analysis as in the previous section, in additional to the basic acceptance in Eq. (4.2), we implement the following cuts to suppress the background

$$p_T^{t_1} > 100 \text{ GeV}, \quad p_T^{b_1} > m_{\Phi}/5, \quad m_{bb} > 0.9 m_H,$$

 $\Delta R(bb) < 2.5, \quad \Delta R(tt) < 3.0, \quad \Delta R(t_2 b_2) > 1.0,$

$$(4.8)$$

where t_2 and b_2 are top and bottom quarks sub-leading in p_T .

For the VBF process, the cuts are accordingly adjusted as

$$p_T^{b_{1,2}} > 400 \,\text{GeV}, \, \Delta R(t_1 t_2) > 1.5, \, m_{bb} > 0.9 m_H.$$
 (4.9)

The achieved signal and background separation, as presented in Table 10 and Table 9 for the signal and background, respectively.

4.2.3 $t\bar{t}H \rightarrow t\bar{t}t\bar{t}$

Tops sorted by p_T from high to low are labeled by t_1, t_2, t_3, t_4 . The top pair chosen to reconstruct heavy Higgs are denoted by tt while the other two tops are denoted by t't'. We reconstruct heavy Higgs based on invariant mass close to the hypothetical m_{Φ} in the analyses. For the $\mu^+\mu^-$ annihilation production, the cuts we propose to suppress the $t\bar{t}t\bar{t}$ background are

$$p_T^{t_{1,2}} > 100 \text{ GeV}, \ m_{tt} > 0.9 m_H,$$

 $\Delta R(tt) < 2.0, \ \Delta R(t't') < 2.8, \ \Delta R(t_3 t_4) > 1.0.$ (4.10)

With those cuts, we find that the overall event efficiencies are slightly lower than the $t\bar{t}b\bar{b}$ final states due to the combinatorics, ranging from 62% compared to 72% at $\sqrt{s}=14$ TeV and 60% compared to 71% at $\sqrt{s}=30$ TeV.

For the VBF production, the cuts are slightly different,

$$p_T^t > 100 \,\text{GeV}, \, m_{tt} > 0.9 m_H, \, \Delta R(t't') > 2.0.$$
 (4.11)

The achieved signal and background separation, as presented in Table 10 and Table 9 for the signal and background, respectively.

In summary, we have demonstrated that it is quite conceivable to archive very desirable signal identification over the SM backgrounds for the associated heavy Higgs production for both direct $\mu^+\mu^-$ annihilation and the VBF channels.

4.3 Distinguishing 2HDMs

The production of heavy Higgs bosons in association with fermions is achieved through Yukawa couplings, thus the cross sections are sensitive to $\tan \beta$, which behave differently for different types of 2HDMs. In Fig. 15, we demonstrate the $\tan \beta$ dependence of quark-associated production channels in the top two panels and τ associated production channels in the bottom two panels. The left panels are for the production through $\mu^+\mu^-$ annihilation and the right panels are the production through VBF. As a benchmark point, we choose degenerate heavy Higgs mass $m_{\Phi} = 2$ TeV ($\Phi = H, A, H^{\pm}$) and the collider c.m. energy $\sqrt{s} = 14$ TeV.

The $\tan \beta$ dependence for the production through $\mu^+\mu^-$ annihilation is directly related to the Yukawa couplings in Eq. (2.5). For the quark associated production, they're uniformly proportional to $1/\tan^2\beta$ in Type-I/L. In Type-II/F, the tt and bb-associated production is proportional to $(Y_t/\tan \beta)^2$ and $(Y_d \tan \beta)^2$, respectively. The charged Higgs production tbH^{\pm} scales with $(Y_b \tan \beta)^2 + (Y_t/\tan \beta)^2$.

For the production through VBF, diverse production diagrams in Fig. 10 make the tan β dependence more complicated, but the overall behaviours can be explained by the large contributions from diagram (a) in Fig. 12, unless it is severely suppressed by the small Yukawa coupling, or the absence of the $V\phi_1\phi_2$ coupling.

For the τ associated production, the cross sections scale as $1/\tan^2 \beta$ in Type-I/F, and $\tan^2 \beta$ in Type-II/L. They are only large enough for observation in Type-II/L at large $\tan \beta$ region.

In Table 11 we summarized the leading signal channels of the Higgs associated production with fermions in four types of 2HDMs in different regimes of $\tan \beta$. Several observations can be made:

- In the small $\tan \beta < 5$ region, all six production channels have sizable production cross sections. However, it is hard to distinguish different types of 2HDMs since they all lead to the same final states.
- In the large $\tan \beta > 10$ region, all the production channels for the Type-I are suppressed, while Type-II/F have sizable production in tbH^{\pm} , bbH^{\pm} , bbH/A and tbH/A channels. Type-II and Type-F can be further separated by studying the sub-dominant decay channels of $H^{\pm} \to \tau \nu_{\tau}$ and $H/A \to \tau^{+}\tau^{-}$ in the Type-II. Same final states of Type-II can also be obtained via $\tau \nu_{\tau}H^{\pm}$, $\tau^{+}\tau^{-}H^{\pm}$, $\tau^{+}\tau^{-}H/A$ and $\tau \nu_{\tau}H/A$ production.
- The intermediate range of $\tan \beta$ is the most difficult region for all types of 2HDMs, since top Yukawa couplings are reduced, while bottom Yukawa coupling is not big enough to compensate, resulting in a rather low signal production rate. A rich set of final states, however, are available given the various competing decay modes of H^{\pm} and H/A.
- At very large value of $\tan \beta > 50$, the tau-associated production $\tau \nu_{\tau} H^{\pm}$, $\tau^{+} \tau^{-} H^{\pm}$, $\tau^{+} \tau^{-} H/A$ and $\tau \nu_{\tau} H/A$ would be sizable for Type-L.

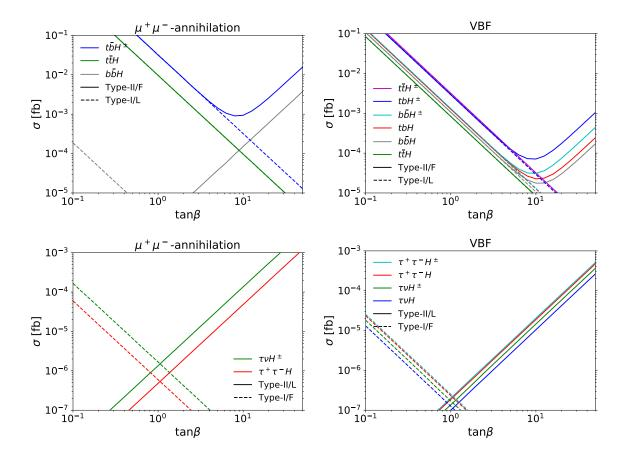


Figure 15. The $\tan \beta$ dependence of the leading Higgs production cross sections in association with a pair of heavy fermions at $\sqrt{s} = 14$ TeV, $m_{\Phi} = 2$ TeV and $\cos(\beta - \alpha) = 0$. The left panels show the annihilation production and the right panels show the VBF production.

5 Radiative return

While the cross sections for heavy Higgs pair production are un-suppressed under the alignment limit, the cross section has a threshold cutoff at $m_{\Phi} \sim \sqrt{s}/2$. The resonant production for a single heavy Higgs boson may further extend the coverage to about $m_{\Phi} \sim \sqrt{s}$, as long as the coupling strength to $\mu^{+}\mu^{-}$ is big enough. The drawback for the resonant production is that the collider energy would have to be tuned close to the mass of the heavy Higgs, which is less feasible at future muon colliders. A promising mechanism is to take advantage of the initial state radiation (ISR), so that the colliding energy is reduced to a lower value for a resonant production, thus dubbed the "radiative return" [42], as shown in Fig. 16.

This mechanism can be characterized by the process

$$\mu^+\mu^- \to \gamma H,\tag{5.1}$$

where γ can be a mono-photon observed in the detector, or unobserved along the beam as the collinear radiation. We first calculate the cross section of the mono-photon process

	production	Type-I	Type-II	Type-F	Type-L			
	tbH^{\pm}		t	$\overline{b,tb}$				
	$t ar{t} H^\pm$		t	$tar{t},tb$				
amall tan B < 5	$bar{b}H^\pm$	$bar{b},tb$						
small $\tan \beta < 5$	$t ar{t} H/A$		7	$tar{t}, tar{t}$				
	$b ar{b} H/A$		l	$bar{b}, tar{t}$				
	tbH/A		t	$tb, tar{t}$				
	tbH^{\pm}		tb, tb		$tb, tb; tb, \tau \nu_{\tau}$			
intermediate $\tan \beta$	$t ar{t} H^\pm$		$t \bar{t}, t b$		$t\bar{t}, tb; t\bar{t}, au u_{ au}$			
	$bar{b}H^\pm$	$bar{b},tb$			$b\bar{b}, tb; b\bar{b}, au u_{ au}$			
intermediate $\tan \rho$	t ar t H/A	t ar t, t ar t	$tar{t},tar{t};tar{t},bar{b}$		$t\bar{t}, t\bar{t}; t\bar{t}, \tau^+\tau^-$			
	$bar{b}H/A$	$bar{b}, tar{t}$	$bar{b}, tar{t}; \ bar{b}, bar{b}$		$b\bar{b}, t\bar{t}; b\bar{b}, \tau^+\tau^-$			
	tbH/A	$tb, tar{t}$	$tb, tar{t}; tb$	$b,bar{b}$	$tb, t\bar{t}; tb, \tau^+\tau^-$			
	tbH^{\pm}		$tb, tb(\tau \nu_{\tau})$	tb, tb	_			
large $\tan \beta > 10$	bbH^{\pm}	_	$bb, tb(\tau\nu_{\tau})$	bb, tb	_			
large $tan p > 10$	$b ar{b} H/A$	_	$b\bar{b}, b\bar{b}(\tau^+\tau^-)$	$bar{b}, bar{b}$	_			
	$t ar{b} H/A$	1	$t\bar{b}, b\bar{b}(\tau^+\tau^-)$	$tar{b}, bar{b}$	_			
very large $\tan \beta > 50$	$ au u_{ au}H^{\pm}$		_		$ au u_{ au}, au u_{ au}$			
	$ au^+ au^-H^\pm$	_			$ au^+ au^-, au u_ au$			
	$\tau^+\tau^-H/A$	_			$\tau^+\tau^-, \tau^+\tau^-$			
	$\tau \nu_{\tau} H/A$		_		$\tau \nu_{\tau}, \tau^{+} \tau^{-}$			

Table 11. Leading signal channels of single Higgs associated production with a pair of fermions for various 2HDMs in different regions of small, intermediate and large $\tan \beta$. Channels in the parenthesis are the sub-leading channels.

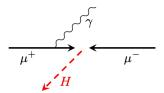


Figure 16. Illustrative diagram for the radiative return to resonant production of a heavy Higgs boson with ISR.

for $m_H = 1$, 5, 15 TeV at $\tan \beta = 1$. $10^{\circ} < \theta_{\gamma} < 170^{\circ}$ is imposed for the photon detection acceptance. For a single photon production, its energy is mono-chromatic $E_{\gamma} = (s - m_H^2)/2\sqrt{s}$. The results are given in the left panel of Fig. 17 by the dashed curves.

As a comparison, we calculate the $\mu^+\mu^- \to H$ process with ISR spectrum

$$f_{\mu/\mu}(x) = \frac{\alpha}{2\pi} \frac{1+x^2}{1-x} \log \frac{s}{m_{\mu}^2},$$
 (5.2)

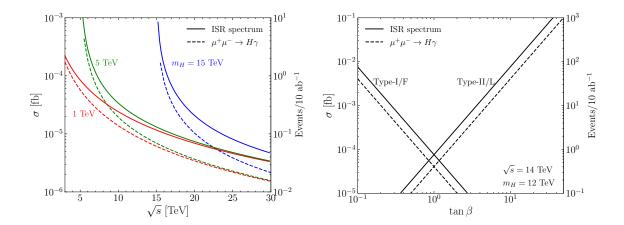


Figure 17. Cross sections of single heavy Higgs H production through the radiative return. Left panel is for $m_H = 1$, 2 and 15 TeV and $\tan \beta = 1$ versus the c.m. energy \sqrt{s} , with the solid curves for the convoluted ISR spectrum and the dashed curves for single photon radiation $\mu^+\mu^- \to H\gamma$ with $10^\circ < \theta_\gamma < 170^\circ$. Right panel is for the $\tan \beta$ dependence of the cross section for $\sqrt{s} = 14$ TeV and $m_H = 12$ TeV. The vertical axis on the right shows the corresponding event yields for a 10 ab⁻¹ integrated luminosity.

where x is the energy fraction carried by the muon after the ISR. The partonic cross section is

$$\hat{\sigma}(\mu^{+}\mu^{-} \to H) = \frac{\pi Y_{\mu}^{2}}{4} \delta(\hat{s} - m_{H}^{2}) = \frac{\pi Y_{\mu}^{2}}{4s} \delta(\tau - \frac{m_{H}^{2}}{s}). \tag{5.3}$$

To compare with process in Eq. (5.1), we calculate the cross section to the first order of α by convoluting the ISR spectrum to one muon beam,

$$\sigma = 2 \int dx_1 f_{\mu/\mu}(x_1) \hat{\sigma}(\tau = x_1) = \frac{\alpha Y_{\mu}^2}{4s} \frac{s + m_H^4/s}{s - m_H^2} \log \frac{s}{m_{\mu}^2}.$$
 (5.4)

The results are given in the left panel of Fig. 17 by the solid curves. The cross section increases as the heavy Higgs mass approaches the collider c.m. energy, closer to the s-channel resonant production.

The right panel of Fig. 17 shows the $\tan \beta$ dependence of the cross section for $\sqrt{s} = 14$ TeV and $m_H = 12$ TeV. While the cross section at $\tan \beta = 1$ is much smaller than the other production channels we considered earlier, the cross section scales like $\tan^2 \beta$ in Type-II/L, which could be sizable at large $\tan \beta$. It could even be the dominant production for heavy Higgs in the large $\tan \beta$ region of Type-L, when pair production is kinematically forbidden and quark associated productions are suppressed.

6 Summary

High energy muon colliders offer new opportunities for the direct production of heavy particles. In this paper, we studied the discovery potential of the heavy Higgs bosons in Two-Higgs-Doublet Models (2HDMs) at a high-energy muon collider. We take the alignment

limit so that the interactions between the Higgs bosons and the SM gauge bosons are of the universal gauge interactions. We explored the pair production of non-SM Higgs bosons, and single non-SM Higgs production in association with a pair of heavy fermions from both $\mu^+\mu^-$ -annihilation and the VBF mechanism, as well as radiative return production of a single non-SM Higgs boson directly coupled to $\mu^+\mu^-$. We considered the heavy Higgs boson decays to heavy fermions such as the t-quark, b-quark, and a τ lepton. With appropriate cuts on the invariant mass, transverse momenta, and angular separation between heavy fermions, the dominant SM backgrounds can be effectively suppressed to a negligible level.

We found that the pair production of the heavy Higgs bosons is the dominant mechanism for $\sqrt{s} > 2m_{\Phi}$, while the single non-SM Higgs production associated with a pair of heavy fermions could be important for heavier masses, and in regions of $\tan \beta$ with Yukawa coupling enhancement. We also compared the annihilation production versus the VBF production, and found that VBF processes could be dominating at large center of mass energy and low scalar masses. Radiative return for the single Higgs boson production, in particular, could be important in the large $\tan \beta$ region of Type-L, extending the mass coverage to the kinematic limit $\sqrt{s} \sim m_{\Phi}$.

We also assessed the discrimination power of a muon collider on different types of 2HDMs. With the combination of both the production mechanisms and decay patterns, we found that while it is challenging to distinguish different types of 2HDMs at the low $\tan \beta$ region, the intermediate and large $\tan \beta$ values offer great discrimination power to separate Type-I and Type-L from Type-II/F. To further identify either Type-II or Type-F, we need to study the subdominant channels with τ final states, which could be sizable in the signal rate in Type-II.

Our analyses were performed on the four general types of 2HDMs, in which a \mathbb{Z}_2 symmetry is imposed such that one fermion species only couples to one Higgs doublet to avoid tree-level FCNC. There exist scenarios in the literature [43–47] in which flavor alignment or other mechanisms are adopted to suppress the dangerous FCNC effects. As a result, some of the Yukawa couplings no longer need to be proportional to the corresponding quark masses and the Higgs decay patterns to heavy quarks can be significantly altered. The general approach outlined in our analyses, however, still applies. Different SM backgrounds and judicious cuts need to be reconsidered for the final states involving the first two generation quarks and leptons.

Acknowledgments

We would like to thank Zhen Liu, Yang Ma, Patrick Meade and Keping Xie for discussions. TH is supported in part by the U.S. Department of Energy under grant No. DE-FG02-95ER40896 and by the PITT PACC. SL and SS is supported by the Department of Energy under Grant No. DE-FG02-13ER41976/DE-SC0009913. WS were supported by the Australian Research Council (ARC) Centre of Excellence for Dark Matter Particle Physics (CE200100008). YW is supported by the Natural Sciences and Engineering Research Council of Canada (NSERC). Some of the computing for this project was performed at the High

Performance Computing Center at Oklahoma State University supported in part through the National Science Foundation grant OAC-1531128.

References

- [1] F. Kling, S. Su, and W. Su, 2HDM Neutral Scalars under the LHC, JHEP 06 (2020) 163, [arXiv:2004.04172].
- [2] F. Kling, H. Li, A. Pyarelal, H. Song, and S. Su, Exotic Higgs Decays in Type-II 2HDMs at the LHC and Future 100 TeV Hadron Colliders, arXiv:1812.01633.
- [3] S. Li, H. Song, and S. Su, Probing Exotic Charged Higgs Decays in the Type-II 2HDM through Top Rich Signal at a Future 100 TeV pp Collider, JHEP 11 (2020) 105, [arXiv:2005.00576].
- [4] J. Hajer, Y.-Y. Li, T. Liu, and J. F. H. Shiu, Heavy Higgs Bosons at 14 TeV and 100 TeV, JHEP 11 (2015) 124, [arXiv:1504.07617].
- [5] N. Craig, J. Hajer, Y.-Y. Li, T. Liu, and H. Zhang, Heavy Higgs bosons at low $\tan \beta$: from the LHC to 100 TeV, JHEP **01** (2017) 018, [arXiv:1605.08744].
- [6] J. Gu, H. Li, Z. Liu, S. Su, and W. Su, Learning from Higgs Physics at Future Higgs Factories, JHEP 12 (2017) 153, [arXiv:1709.06103].
- [7] N. Chen, T. Han, S. Su, W. Su, and Y. Wu, Type-II 2HDM under the Precision Measurements at the Z-pole and a Higgs Factory, JHEP 03 (2019) 023, [arXiv:1808.02037].
- [8] N. Chen, T. Han, S. Li, S. Su, W. Su, and Y. Wu, Type-I 2HDM under the Higgs and Electroweak Precision Measurements, arXiv:1912.01431.
- [9] T. Han, S. Li, S. Su, W. Su, and Y. Wu, Comparative Studies of 2HDMs under the Higgs Boson Precision Measurements, arXiv:2008.05492.
- [10] J. P. Delahaye, M. Diemoz, K. Long, B. Mansoulié, N. Pastrone, L. Rivkin, D. Schulte, A. Skrinsky, and A. Wulzer, Muon Colliders, arXiv:1901.06150.
- [11] T. Han, Y. Ma, and K. Xie, *High Energy Leptonic Collisions and Electroweak Parton Distribution Functions*, arXiv:2007.14300.
- [12] K. Long, D. Lucchesi, M. Palmer, N. Pastrone, D. Schulte, and V. Shiltsev, *Muon Colliders: Opening New Horizons for Particle Physics*, arXiv:2007.15684.
- [13] R. Capdevilla, D. Curtin, Y. Kahn, and G. Krnjaic, A No-Lose Theorem for Discovering the New Physics of $(g-2)_{\mu}$ at Muon Colliders, arXiv:2101.10334.
- [14] W. Liu and K.-P. Xie, Probing electroweak phase transition with multi-TeV muon colliders and gravitational waves, arXiv:2101.10469.
- [15] G.-y. Huang, F. S. Queiroz, and W. Rodejohann, Gauged $L_{\mu}-L_{\tau}$ at a muon collider, arXiv:2101.04956.
- [16] W. Yin and M. Yamaguchi, Muon g-2 at multi-TeV muon collider, arXiv:2012.03928.
- [17] D. Buttazzo and P. Paradisi, *Probing the muon g-2 anomaly at a Muon Collider*, arXiv:2012.02769.
- [18] R. Capdevilla, D. Curtin, Y. Kahn, and G. Krnjaic, A Guaranteed Discovery at Future Muon Colliders, arXiv:2006.16277.

- [19] T. Han, D. Liu, I. Low, and X. Wang, Electroweak Couplings of the Higgs Boson at a Multi-TeV Muon Collider, arXiv:2008.12204.
- [20] T. Han, Z. Liu, L.-T. Wang, and X. Wang, WIMPs at High Energy Muon Colliders, arXiv:2009.11287.
- [21] A. Costantini, F. De Lillo, F. Maltoni, L. Mantani, O. Mattelaer, R. Ruiz, and X. Zhao, Vector boson fusion at multi-TeV muon colliders, 5, 2020. arXiv:2005.10289.
- [22] G. C. Branco, P. M. Ferreira, L. Lavoura, M. N. Rebelo, M. Sher, and J. P. Silva, *Theory and phenomenology of two-Higgs-doublet models*, *Phys. Rept.* **516** (2012) 1–102, [arXiv:1106.0034].
- [23] S. Kanemura, M. Kikuchi, and K. Yagyu, Fingerprinting the extended Higgs sector using one-loop corrected Higgs boson couplings and future precision measurements, Nucl. Phys. B896 (2015) 80–137, [arXiv:1502.07716].
- [24] W. Su, Probing loop effects in wrong-sign Yukawa region of 2HDM, arXiv:1910.06269.
- [25] N. Chen, J. Gu, T. Han, H. Li, Z. Liu, H. Song, S. Su, W. Su, Y. Wu, and J. M. Yang, New physics implication of Higgs precision measurements, Int. J. Mod. Phys. A 34 (2019), no. 13n14 1940012, [arXiv:1808.10177].
- [26] N. Chen, T. Han, S. Su, W. Su, and Y. Wu, Implication of Higgs Precision Measurement on New Physics, in International Workshop on Future Linear Colliders, 1, 2019. arXiv:1901.09067.
- [27] I. F. Ginzburg and I. P. Ivanov, Tree-level unitarity constraints in the most general 2HDM, Phys. Rev. D72 (2005) 115010, [hep-ph/0508020].
- [28] S. Kanemura and K. Yagyu, Unitarity bound in the most general two Higgs doublet model, Phys. Lett. B 751 (2015) 289–296, [arXiv:1509.06060].
- [29] M. D. Goodsell and F. Staub, *Improved unitarity constraints in Two-Higgs-Doublet-Models*, *Phys. Lett. B* **788** (2019) 206–212, [arXiv:1805.07310].
- [30] A. Barroso, P. M. Ferreira, I. P. Ivanov, and R. Santos, Metastability bounds on the two Higgs doublet model, JHEP 06 (2013) 045, [arXiv:1303.5098].
- [31] X.-J. Xu, Tree-level vacuum stability of two-Higgs-doublet models and new constraints on the scalar potential, Phys. Rev. D 95 (2017), no. 11 115019, [arXiv:1705.08965].
- [32] J. Haller, A. Hoecker, R. Kogler, K. Mönig, T. Peiffer, and J. Stelzer, *Update of the global electroweak fit and constraints on two-Higgs-doublet models*, Eur. Phys. J. C 78 (2018), no. 8 675, [arXiv:1803.01853].
- [33] **HFLAV** Collaboration, Y. Amhis et al., Averages of b-hadron, c-hadron, and τ-lepton properties as of summer 2016, Eur. Phys. J. C 77 (2017), no. 12 895, [arXiv:1612.07233].
- [34] D. Eriksson, J. Rathsman, and O. Stal, 2HDMC: Two-Higgs-Doublet Model Calculator Physics and Manual, Comput. Phys. Commun. 181 (2010) 189–205, [arXiv:0902.0851].
- [35] J. Alwall, R. Frederix, S. Frixione, V. Hirschi, F. Maltoni, O. Mattelaer, H. S. Shao, T. Stelzer, P. Torrielli, and M. Zaro, The automated computation of tree-level and next-to-leading order differential cross sections, and their matching to parton shower simulations, JHEP 07 (2014) 079, [arXiv:1405.0301].
- [36] Q. Li and Q.-S. Yan, Initial State Radiation Simulation with MadGraph, arXiv:1804.00125.

- [37] S. Dawson, The effective w approximation, Nuclear Physics B 249 (1985), no. 1 42 60.
- [38] G. L. Kane, W. Repko, and W. Rolnick, The Effective W+-, Z0 Approximation for High-Energy Collisions, Phys. Lett. B 148 (1984) 367–372.
- [39] M. Selvaggi, "Talk at mdi studies meeting of the muon collider collaboration." https://indico.cern.ch/event/957299/contributions/4023467/attachments/2106044/3541874/delphes_card_mucol_mdi%20.pdf. 2020-09-21.
- [40] C. Das and M. Parida, New formulas and predictions for running fermion masses at higher scales in SM, 2 HDM, and MSSM, Eur. Phys. J. C 20 (2001) 121–137, [hep-ph/0010004].
- [41] K. Bora, Updated values of running quark and lepton masses at GUT scale in SM, 2HDM and MSSM, Horizon 2 (2013) 112, [arXiv:1206.5909].
- [42] N. Chakrabarty, T. Han, Z. Liu, and B. Mukhopadhyaya, Radiative Return for Heavy Higgs Boson at a Muon Collider, Phys. Rev. D 91 (2015), no. 1 015008, [arXiv:1408.5912].
- [43] D. Egana-Ugrinovic, S. Homiller, and P. Meade, Aligned and Spontaneous Flavor Violation, Phys. Rev. Lett. 123 (2019), no. 3 031802, [arXiv:1811.00017].
- [44] D. Egana-Ugrinovic, S. Homiller, and P. R. Meade, *Higgs bosons with large couplings to light quarks*, *Phys. Rev. D* **100** (2019), no. 11 115041, [arXiv:1908.11376].
- [45] A. Peñuelas and A. Pich, Flavour alignment in multi-Higgs-doublet models, JHEP 12 (2017) 084, [arXiv:1710.02040].
- [46] F. J. Botella, F. Cornet-Gomez, and M. Nebot, Flavor conservation in two-Higgs-doublet models, Phys. Rev. D 98 (2018), no. 3 035046, [arXiv:1803.08521].
- [47] W. Rodejohann and U. Saldaña Salazar, Multi-Higgs-Doublet Models and Singular Alignment, JHEP 07 (2019) 036, [arXiv:1903.00983].