Characterization of the magnetic field through the three-body loss near a narrow Feshbach resonance

Yang Chen, 1,* Shuai Peng, 1,* Hongwei Gong, 1 Xiao Zhang, 1 Jiaming Li, 1,2,3,† and Le Luo, 2,3,‡

1 School of Physics and Astronomy, Sun Yat-sen University, Zhuhai, Guangdong, 519082, China

2 Center of Quantum Information Technology, Shenzhen Research Institute
of Sun Yat-sen University, Nanshan Shenzhen, Guangdong, China 518087

3 Guangdong Provincial Key Laboratory of Quantum Metrology and Sensing, Zhuhai 519082, China
(Dated: February 24, 2021)

The narrow s-wave Feshbach resonance of a ⁶Li Fermi gas shows strong three-body loss, which is proposed to be used to measure the minute change of a magnetic field around the resonance. However, the eddy current will cause ultracold atom experiencing a magnetic field delayed to the desired magnetic field from the current of the magnetic coils. The elimination of the eddy current effect will play a key role in any experiments that motivated to measure the magnetic field to the precision of a part per million stability. Here, we apply a method to correct the eddy current effect for precision measurement of the magnetic field. We first record the three-body loss influenced by the effect of induced eddy current, then use a certain model to obtain the time constant of the actual magnetic field by fitting the atom loss. This precisely determines the actual magnetic field according to the time response of the three-body loss. After that, we implement the desired magnetic field to the atoms so that we can analyze the three-body loss across the whole narrow Feshbach resonance. The results show that the three-body recombination is the dominated loss mechanism near the resonance. We expect this practical method of correcting the eddy current error of the magnetic field can be further applied to the future studies of quantum few- and many-body physics near a narrow Feshbach resonance.

A narrow Feshbach resonance is a closed channel dominated resonance rather than a open channel dominated resonance as in the broad case, whose near-threshold scattering and bound states only exist over a small fraction of width near resonance [1, 2]. It usually has a nontrivial energy dependent collisional phase shift as well as a narrow resonance width, which makes the theoretical modeling and experimental observation become complex and difficulty [3–14]. But this also introduces many interesting and difference physics in compare to the widely studied broad Feshbach resonance. For example, the atomic-dimer relaxation ratio of the broad Feshbach resonance in an ultracold ⁶Li Fermi gas is suppressed as $a^{3.33}$ for two-body s-wave scattering length a > 0 [15], which results in an stable atom and molecular mixture, while this inelastic process is predicted to be enhanced if the effective range of the s-wave scattering phase shift $r_{\rm eff}$ is larger

The two lowest-energy hyperfine ground states mixture of $^6\mathrm{Li}\ (|\uparrow\rangle)$ and $|\downarrow\rangle)$ has a narrow s-wave Feshbach resonance at 543.3 G, whose resonance width is estimated to be only 0.1 G and $r_{\mathrm{eff}}=-71000a_0$ of the interaction potential is larger than the interparticle separation[9]. Thus, the three-body recombination is supposed to be strong. As our previous study shows that three-body recombination of $^6\mathrm{Li}$ through the narrow Feshbach resonance follows a van der Waals universal and has an asymmetric strength profile across the resonance [16]. In the Bardeen-Cooper-Schrieffer (BCS) side, the loss width is about E_F/μ_B , where E_F is the Fermi energy and μ_B is the Bohr magneton. Therefore, in an extreme low temperature, the three-body loss will be located in a very small magnetic field regime with strong strength. In a sense, a milligauss stability and millisecond speed of magnetic field are suggested.

In this letter, we propose to use the ultra narrow width fea-

ture of the three-body loss near the ⁶Li narrow Feshbach resonance to sense the magnetic field. This method is a straight forward way to characterize the experienced magnetic field of the ultracold atoms. By applying the sensitive magnetic field discriminator from the three-body loss in narrow Feshbach resonance, the magnetic field changing time constant is highly determined in our system. Then we use the fitted result to study the time evolution result of the atom loss in the Bose-Einstein condensate (BEC) side and find that the main collision mechanism is also the three-body recombination in the BEC side when the magnetic field is close to resonance. This is also the first experimental measurement.

We product the ultracold Fermi gases in an optical dipole trap [16, 17]. After the gases is cooled to 0.15 μ K, about N(t=0) = 32500 atoms per spin is left. The experimental timing sequence of magnetic field is shown in Fig. 1. We sweep the magnetic field to a initial value $B_i = 570$ G, where is tested to be stable for two component Fermi gases [9, 16]. Then the magnetic field is jumped to the target value B_f , stay for a variable time t. After that it is jumped back to B_i and do the atom number N(t) detection. As a consequence of the induced eddy current in the metal of our cold atom apparatus, the time response of magnetic field at the atom place is slower than the response of the driving current in the coils, which introduce error for many magnetic field dependent measurements if we use the driving current to scale the actual magnetic field. Especially, in our narrow Feshbach resonance experiments, the stabilization of the magnetic field often required to be a part per million (ppm) level, which put forward higher requirements for the dynamic properties of the magnetic field. Fig. 1 presents the measured driven current of the coils and estimated magnetic field during a fast sweep. The result shows the driving current can reach 20 ppm in 5.4 ms, but a better

current resolution is absent due to the measurement limited of the digital multimeter. Considering the induced eddy current, the slowed down magnetic field response can be expressed by a first-order step response model [18], which is expressed as

$$B(t) = (B_i - B_f)e^{-\frac{t}{\tau}} + B_f \tag{1}$$

Where τ is the time constant. The expected value of τ is zero in an ideal scenario, but in our system, its value is on the order of milliseconds.

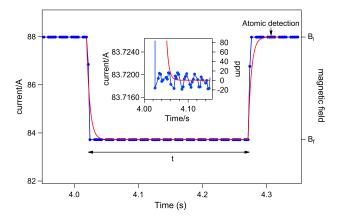


FIG. 1. Timing sequence of driving current in the coils (blue dots) and estimated bias magnetic field at the atom place (red curve). The driving current is measured by a 7.5 bit digital multimeter (Keithley DMM7510) with 0.1 number of power line cycles and auto-zero setup. The inner figure zooms in the current dynamic at the turning point. The real magnetic field is calculate from Eq. (1) with the measured $\tau=5$ ms, $B_i=570.9913$ G, and $B_f=543.2735$ G. In a typical three-body loss measurement sequence, the magnetic field starts from B_i , then jumps to B_f and stay their for a variable time t, after that jumps back to B_i to do atomic detection.

Three-body recombination at the BCS regime is measured. Its magnetic dependent properties can be described by [16]

$$L_3(B) = \frac{3h^3 K_{ad}}{(\pi m k_B T)^{3/2}} \exp\left[-\frac{2\mu_B (B - B_0)}{k_B T}\right]$$
(2)

where K_{ad} is the atom-dimer relaxation rate, B_0 is the resonant magnetic field, h is the Planck constant and k_B is the Boltzmann constant. Accounting the slow magnetic response, the three-body atom loss N(t) is modified to

$$\frac{1}{N^2(t)} = \frac{1}{V^2} \int_0^t L_3(B(t))dt + \frac{1}{N^2(t=0)}$$
 (3)

Where V is the average volume of atom gas. It is very important that we find L_3 is not sensitive to the very beginning unstable magnetic field response. So we submit the time of each measurements with a large enough time span, like 80 ms in our experiment, then do the fitting and get L_3 . Fig. 2 presents these processes. We need point out that although we derive L_3 , we still loss some information at the very beginning, which prevent our to explore some rapid phenomena,

such as molecular formations[21], atomic-molecular collision and molecular-molecular collision [5], etc. By fitting the time

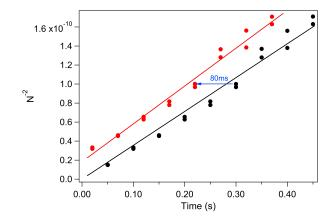


FIG. 2. Typical time evolution of $1/N^2$ with a three-body loss in our experiment. Red dots are the 80 ms time shifted data of black dots. If we use a linear function to fit the black dots, the fitted $1/N^2(t=0)$ will become almost zero, which is because of the very beginning data are taken under an unstable magnetic field due to the induced eddy current. Instead, fitting the red dots will give the right L_3 and $1/N^2(t=0)$.

shifted $1/N^2(t)$ data, we can get the L_3 . Fig. 3(a) shows the measured $L_3(B)$ at the BCS regime, which follows the tendency described in Eq. 2 with a fitted $K_{ad}=4.00\times 10^{-8}$ cm³/s. Note that the 1/e width of $L_3(B)$ is only 0.0023 G, which is a much smaller than the resonance width 0.1 G. We choose three different B_f values, and measured their N(t) respectively, as shown in Fig. 3(c). We manually fit N(t) with Eq. (3), get the time constant of actual magnetic field response $\tau=5$ ms. In this way, the actual magnetic field need about 54 ms to reach 1 ppm range, which also indicates this delay effect should be considered in many rapid experiments. We further use this magnetic field response prediction the N(t) at the BEC side, as shown in Fig. 3(b, d). The results turn out they are also in good agreement with the theoretical calculation.

It is notice that the step changing of $1/N^2$ around 35 ms in Fig. 3(d) is the integration of three-body loss from the BCS side to part of the BEC side, rather than the evidence of the molecular formation. And the different final values of $1/N^2$ in the deep BEC regime are because of the different overlapping strength between the $L_3(B)$ and the exponential decay of magnetic field under different B_f . In a sense, the precision determination of the actual magnetic field is very important. Furthermore, our studies show the three-body loss is the domination lossy mechanics in the BEC side for a narrow Feshbach resonance, which is also consistent with the theory prediction [3]. It is should be pointed out that although our results shows the main feature across the narrow s-wave Feshbach resonance is three-body recombination, the profile of $L_3(B)$ in the BEC regime is unknown and without experimental measurement before. Here, we use a Gaussian profile

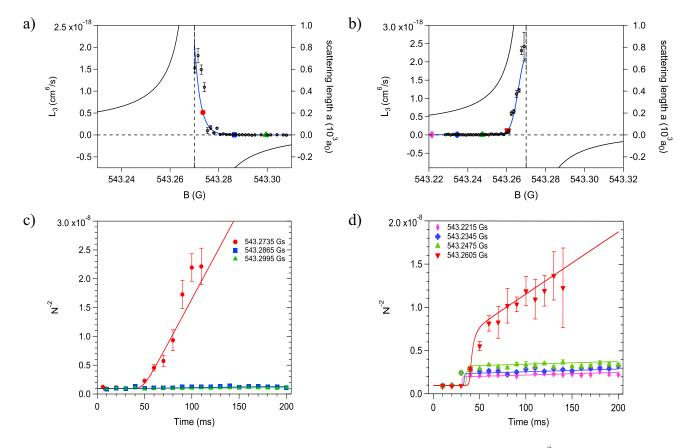


FIG. 3. (a) measured $L_3(B)$ at the BCS side. Blue curve is the fitted result with Eq. (2). (c) time-dependent $1/N^2$ at three different B_f values, which are marked at (a). (b) measured $L_3(B)$ at the BEC side. Blue curve is the fitted result with Gaussian profile. (d) time-dependent $1/N^2$ at four different B_f values, which are marked at (b). Both the width of $L_3(B)$ are much smaller than the resonance width (Black curve is the calculated scattering length). Solid lines in (b, d) are the fitting curves with Eq. 3 and the fitted time constant of the magnetic field curve.

to fit the $L_3(B)$ as shown in Fig. 3(b). The reason is experiment data of $L_3(B)$ has a very narrow unitary regimes at the resonance point, which may have some connections with the narrow p-wave Feshbach resonance [19]. The fitted Gaussian width is about 3 mG, which is comparable with the width at the BCS side.

In summary, we use the narrow Feshbach resonance of ⁶Li Fermi gases to realize a precision measurement of the magnetic field near the resonance. Our method directly measures the magnetic field at the location of the atom cloud, eliminating the effects of induced eddy current and residual magnetic. According to the result, the magnetic field response shows a large delay in comparing with the driven current. This is a key factor to be considered in many experiments related to the narrow Feshbach resonance. We find that three-body recombination dominates the atom loss in both BEC and BCS regime of the resonance. In the degenerate temperature, the energy broadening of the resonance is small. The technique of eliminating the eddy current provides a way to precisely determine the magnetic field of the narrow Feshbach resonance, and will give other chances for the future studies.

ACKNOWLEDGEMENTS

This work is supported by Key-Area Research and Development Program of GuangDong Province under Grant No. 2019B030330001. J. Li received supports from National Natural Science Foundation of China (NSFC) under Grant No. 11804406, Fundamental Research Funds for Sun Yat-sen University 18lgpy78, Science and Technology Program of Guangzhou 2019-030105-3001-0035. L. Luo received supports from NSFC under Grant No. 11774436, Guangdong Province Youth Talent Program under Grant No. 2017GC010656, Sun Yat-sen University Core Technology Development Fund.

- * These authors contributed equally to this work.
- † lijiam29@mail.sysu.edu.cn
- [‡] luole5@mail.sysu.edu.cn
- [1] C. Chin, R. Grimm, P. Julienne, and E. Tiesinga, Feshbach resonances in ultracold gases, *Rev. Mod. Phys.* **82**, 1225-1286

- (2010).
- [2] C. L. Blackley, P. S. Julienne, and J. M. Hutson, Effective-range approximations for resonant scattering of cold atoms, *Phys. Rev. A* 89, 042701 (2014).
- [3] Y. Wang, J. P. D'Incao, and B. D. Esry, Ultracold three-body collisions near narrow Feshbach resonance, *Phys. Rev. A* 83, 042710 (2011).
- [4] D. S. Petrov, Three-Boson Problem near a Narrow Feshbach Resonance, *Phys. Rev. Lett.* 93, 143201 (2004).
- [5] T. T. Wang, M.-S. Heo, T. M. Rvachov, D. A. Cotta, and W. Ketterle, Deviation from Universality in Collisions of Ultracold ⁶Li₂ Molecules, *Phys. Rev. Lett.* 110, 173203 (2013).
- [6] T.-L. Ho, X. Cui, and W. Li, Alternative Route to Strong Interaction: Narrow Feshbach Resonance, *Phys. Rev. Lett.* 108, 250401 (2012).
- [7] B. Gao, Universal model for exoergic bimolecular reactions and inelastic processes, *Phys. Rev. Lett.* 105, 263203 (2010).
- [8] H. Suno, B. D. Esry, and C. H. Greene, recombination of three ultracold fermionic atoms, *Phys. Rev. Lett.* 90, 053202 (2003).
- [9] E. L. Hazlett, Y. Zhang, R. W. Stites, and K. M. O' Hara, Realization of a Resonant Fermi Gas with a Large Effective Range, Phys. Rev. Lett. 108, 045304 (2012).
- [10] J. Yoshida, T. Saito, M. Waseem, K. Hattori, and T. Mukaiyama, Scaling Law for Three-Body Collisions of Indentical Fermions with p-wave Interactions, *Phys. Rev. Lett.* 120, 133401 (2018).
- [11] J. P. Gaebler, J. T. Stewart, J. L. Bohn, and D. S. Jin, p-Wave Feshbach Molecules, *Phys. Rev. Lett.* **98**, 200403 (2007).
- [12] N. Arunkumar, A. Jagannathan, and J. E. Thomas, Probing Energy-Dependent Feshbach Resonances by Optical Control, *Phys. Rev. Lett.* 121, 163404 (2018).

- [13] C. Kohstall, M. Zaccanti, M. Jag, A. Trenkwalder. P. Massignan, G. M. Bruun, F. Schreck, and R. Grimm, Metastability and coherence of repulsive polarons in a strongly interacting Fermi mixture, *Nature*. 485, 615-618 (2012).
- [14] A. Green, H. Li, J. H. S. Toh, X. Tang, K. C. McCormic, M. Li, E. Tiesinga, S. Kotochigova, and S. Gupta, Feshbach Resonances in p-Wave Three-Body Recombination within Fermi-Fermi Mixtures of Open-Shell ⁶Li and Closed-Shell ¹⁷³Yb Atoms, *Phys. Rev. X.* 10, 031037 (2020).
- [15] D. S. Petrov, C. Salomon, and G. V. Shlyapnikov, Weakly Bound Dimers of Fermionic Atoms, *Phys. Rev. Lett.* 93, 090404 (2004).
- [16] J. Li, J. Liu, L. Luo, and B. Gao, Three-Body Recombination near a Narrow Feshbach Resonance in ⁶Li, *Phys. Rev. Lett.* 120, 193402 (2018).
- [17] J. Li, J. Liu, W. Xu, L. de Melo, and L. Luo, Parametric cooling of a degenerate Fermi gas in an optical trap, *Phys. Rev. A* 93, 041401 (2016).
- [18] M. L. Olsen, Ph.D, Experiments with Feshbach molecules in a Bose-Fermi mixture, (2008).
- [19] M. Waseem, J. Yoshida, T. Saito, and T. Mukaiyama, Unitarity-limited behavior of three-body collisions in a p-wave interacting Fermi gas, *Phys. Rev. A* 98, 020702 (2018).
- [20] L. Mathey, E. Tiesinga, P. S. Julienne, and C. W. Clark, Collisional cooling of ultracold-atom ensembles using Feshbach resonances, *Phys. Rev. A.* 80, 030702 (2009).
- [21] K. E. Strecker, G. B. Partridge, and R. G. Hulet, Conversion of an Atomic Fermi Gas to a Long-Lived Molecular Bose Gas, *Phys. Rev. Lett.* 91, 080406 (2003).