# Secure solutions for Smart City Command Control Centre using AIOT

S. Balachandar Research Scholar, VTU-RC, Department of MCA CMR Institute of Technology Bengaluru – 560 037, INDIA aaathibala@gmail.com

Dr. R. Chinnaiyan Associate Professor, Department of Information Science & Engineering CMR Institute of Technology Bengaluru- 560 037 - INDIA vijayachinns@gmail.com, chinnaiyan.r@cmrit.ac.in

**Abstract:** To build a robust secure solution for smart city's IOT network from any Cyber-attacks using Artificial Intelligence (AI). In Smart City's IOT network, data collected from different log collectors or direct sources from cloud or edge should harness the potential of AI. The smart city command and control center team will leverage these models and deploy it in different city's IOT network to help on intrusion prediction, network packet surge, potential botnet attacks from external network. Some of the vital use cases considered based on the users of command-and-control center.

Keywords- Artificial Intelligence, Internet of Things, Smart City, IOT Security, Smart City command and control center

#### I. INTRODUCTION

The Internet of Things market will grow from 170 Billion devices (as on 2017) to 561 Billion devices by 2020 as reply.com<sup>[1]</sup>. It communicates a loud and clear message to both consumer IOT and Industrial IOT players in the market. It will bring more niche devices like Smart Home appliances, Smart Home Security, Digital Assistants and Home Robots from different providers. It also raises the concern on its security as per recent survey. The Artificial Intelligence (AI) growth is phenomenal since last five years, the industry research report clearly states that AI market is expected grow significantly between 2020 to 2030. as per Grandview paper [2]. It indicates that AI is integral part of other technologies like Big Data, IOT, Cyber Security, Cyber-physical systems. In this paper we will be discussing how IOT will harness the potential of AI in the IOT Command center use cases for a Smart City platform [3]. The data collected from either IOT Edge devices, IOT Aggregators or Gateways or cloud platform will be used by the AI (Deep Learning/Machine Learning models, Chatbots, Voice to Text message conversion, Smart Assistants for Support Staffs) which helps to monitor, control, and predict the IOT devices or sensors, or equipment used across the city network. The unification of AI with IOT will reap the benefits for the control room staffs or engineers to take informed decision and other activities such as "Failure Prediction", "Remote Troubleshooting", Optimized "Planned & Preventive Maintenance", "Predictive Maintenance" for the connected things from the command center.

In Section II we will elaborate the current and historical information including practical findings as well as hypothetical and methodological contributions regarding IOT Data Collection, Smart City Command Center functions and roles, Role of AI models being used in IOT Traffic and log data and what are the different models which are best suited for Predictive Maintenance and Preventive Maintenance of "Things" which are connected in the Smart City command center. In section III, we elaborate the functional needs and data flow of this approach. In section IV we provided details regarding components and how IOT and AI are integrated well within the Smart City Network and Command Center. In section V we will mention about problem relevancy with different use cases and its approaches being evaluated. We will share the experiment and results in section VI. The deployment considerations and issues are highlighted in section VII. We will present our significance of this research and share our recommendations and conclusion in Section VIII.

#### II. LITERATURE REVIEW

In the "Artificial Intelligence for Securing IoT Services in Edge Computing: A Survey <sup>[4]</sup>" research journal published by "Zhanyang Xu", "Wentao Liu", "Jingwang Huang", "Chenyi Yang", "Jiawei Lu" and "Haozhe Tan" on 14 Sep 2020, they explained and detailed out the following on their survey.

- 1. Smart Cities is one of their application of IOT in the "Edge Computing" and the usage of IOT Edge to use to examine and troubleshoot key incidents or actions.
- 2. Data Privacy protection for IOT Edge devices and services with Artificial Intelligence: The need of data security (e.g., data puzzlement, encoding) methods to safeguard the data privacy while transferring the data between devices or cloud or edge network.
- 3. Lightweight privacy preservation using "Artificial Intelligence": They have explained two important deep learning model CNN (convolutional neural network) and deep neural network (DNN) models which are further being analyzed. CNN uses "LAYRNT" and Modified CNN Inference Module algorithms for "Privacy Preservation", both are proven with high accuracy of 91% and 92.6% however it expects high computing power to process this algorithm.
- 4. Device authentication, authorization management, IOT Data sharing can also be solved through "Blockchain for IOT Edge enabled devices."
- 5. The key messages out of this journal mentioned about "Deep Learning" will require extensive compute for such IOT security analytics use case and it may fail to uncover intruders or cyber-attacks accurately due to too many parameters (features) or not enough (complex) data points, where as the "Reinforced-Learning" usually learns from grass root stage and sometimes it also lacks the competence to prevent cyber threats or attacks at the early stage.

Based on their research it does not mention about how smart city command center leverages these deep learning algorithms to prevent the IOT attack and the information related to predictive maintenance of these devices is not yet addressed and how well we need to secure the edge devices firmware and it does not talk about threat modeling needs for command center to prevent DDOS attacks. We analyzed further papers below to understand.

As mentioned by Jyoti Deogirikar, Amarsinh Vidhate in "Security attacks in IoT: A survey paper" of IEEE<sup>[5],</sup> various types of security attacks in IOT (Network attack, Firmware attack, Botnet attack, Physical Device attack, embedded software attack, Injection attack) and their survey details about comparison of different IOT attacks (Inserting Malicious nodes, Routing, Malicious code, and side channel information). They stressed the importance of detection chances and its damage level while analyzing different attacks.

In the "Deep Learning and Big Data Technologies for IoT Security" <sup>[6]</sup> paper shared by "Mohamed Ahzam Amanullaha, Riyaz Ahamed Ariyaluran Habeebb, Fariza Hanum Nasaruddinc, Abdullah Ganid, Ejaz Ahmede, Abdul Salam Mohamed Nainarf, Nazihah Md Akimb, Muhammad Imrang" are deliberate more about the unification "Big Data", "Deep Learning" and "IOT Security". Following the key observations which helps us to continue the research more on how AI plays important role for "IOT" and "Edge Network" for Smart City command center.

1. They have picked key uses case for IoT security and its usage of deep learning and big data technology, we correlated the use cases with Smart City command centers.

IOT Security Facet	Applicable to our Research on	
	Smart City Command Centre	
	area	
Intrusion Detection	Using Anomaly detection with	
	help of Neural network model	
	(e.g., RBM (Restricted	
	Boltzmann Machine) are used for	
	Smart Grid data network to	
	identify the Intrusion detection	
	(using RNN (Recurrent Neural	
	Network model) at Command	
	Center.	
DDOS (Distributed Denial of Service)	This use case is vital for Smart	
	Buildings which are managed by	
	government or private groups that	
	are monitored centrally from	
	command center. If we see UDP	
	data flooding or broadcast attack	
	or barrage attack from IOT	
	Network (Gateway or direct	
	devices or edge network) from	
	these buildings, then it can be	
	easily detected and prevented at	
	command center using deep	
	learning model which is built	
	using DRNN (Dense Random	
	Neural Network)	
	Intrusion Detection	

Attack on Dyn (a	DDOS (Distributed Denial of Service)	This is another area where plenty
leading DNS provider)		of DNS servers are maintained for
		Smart Parking, Smart Lights,
		Smart Building, and e-
		Governance related application,
		usually these DNS servers will
		interact with lot of Mobile
		applications and Wearable devices
		which might fall into "DDOS"
		attack. Command center team can
		collect these DNS Logs data as
		mentioned in their paper and it can
		be prevented by looking
		anomalous data behavior within
		the respective DNS server. We
		planned to leverage
		Discriminative Restricted
		Boltzmann Machines <sup>[7]</sup> (DBRM)
		model to predict the DDOS
		attacks through DNS Log data.

Table 1: Use cases matching with Smart City Command Center

2. We are focusing more on the Network layer which is critical for smart city command center team to monitor IOT Edge, Gateway and IOT Edge to cloud network communications however the IOT Application security area is not limited to analyze the data available across networks to prevent host intrusion, Botnet attack detection and network intrusion using different deep learning models recommended in above Table 1.

In this "Integrated Command and Control Center Maturity Assessment Framework and Toolkit<sup>[8]</sup> document shared by Ministry of Housing & Urban Affairs India" has got how integrated command center collects different IOT sensor data and the role of "Command and Control Centre" focuses mainly on the following functions.

- 1. User interface and Visualization to generate the reports and dashboard with integrated smart city data.
- 2. Device Control & Monitoring Remote monitoring and controlling of devices and event processing of large IOT data, device diagnostics.
- Data Management where it takes of complete data operations (data transformation, metering, and control) and service management emphasis more on service management, API Management and Policy management
- 4. User management stress the importance of User life cycle management, Access, and Authorization management

In their paper they mentioned about security of Integrated Command and Control Centre and what should be done to avoid cyber threats and they have elaborated their Cybersecurity framework and security by design and Security during operations. It uses various security policy framework recommended by Government of India and IT Act however their recommendation did not emphasize the role of "Artificial Intelligence" or "Deep Learning" specific model to prevent or predict such cyber threats or attacks. In this paper we will try overcoming that limitation by analyzing different AI model could be used at command-and-control center.

#### III. FUNCTIONAL NEEDS

Based on the above findings & limitations from different research paper that we need to focus more deeper on the IOT Security analytics for Smart City command Centre.

**Problem Statement:** We are going to discuss key IOT Security use cases of AI in smart city command centers. The following use cases are highlighted in Table 2. We will be explaining the detailed approaches in Section V.

Use Case#	Use Case Name	
1	Identification of anomalous traffic surges between IOT Edge and IOT Devices	
2	Real-time intrusion Detection at IOT Gateway using Event Log data	
Table 2: Franciscus I Use sages (Identified)		

#### Table2: Functional Use cases (Identified)

#### IV. SMART CITY COMMAND CENTER AND IOT NETWORK

The IOT network in Smart city are classified into three categories. The following are.

- a) Device to City Cloud communication
- b)Device to Gateway communication
- c) Device to Edge/Fog communication
- a) Device to City Cloud communication: In Device to City cloud (Private) communication, the IOT Sensors (Temperature, Humidity, Pressure, Air Quality Index, Fire, Water Leaks, Power shutdown, Building HVAC systems), Physical devices (Drones to monitor citizen security, Drones for watching public accidents or traffic congestions), Wearables (Smart Watches, Wearables for Citizens who wants to leverage city services directly from City applications (e.g. City Hospital Network, Recommended Monuments and places, Recommended Parks and Parking availability for their two or four wheelers) ) are directly connected to City's own cloud or Public cloud where city allowed to communicate these devices or sensors to share the data to them. The smart city command and control team collects these directly from their cloud network or IOT Microcontroller. The data coming from actual devices are constantly monitored from both the directions (directly from microcontroller logs as well City Cloud data coming from different IOT devices) as mentioned in below diagram (Figure1)

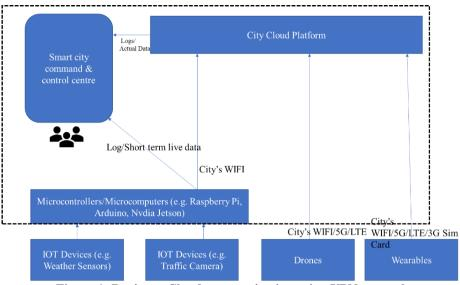


Figure 1: Device to Cloud communication using VPN network.

Here Control Centre team will closely monitor the data coming from micro controller through IP network which are directly connected with in the Virtual Private Network of City.

b) Device to Gateway Communication: IoT gateway in Smart City network helps with array of communication protocols between different sensors or devices that are part of City network (e.g., Smart Building, Smart Parking Space, Smart Light poles, Public WIFI Routers, Weather station sensor, Drones, etc..). It also keeps track the IOT sensors, devices and it helps to do protocol translation, data processing, data filtering and securing the devices. Below diagram (Figure 2) will show the data flow different IOT Sensors, Devices to IOT Gateway.

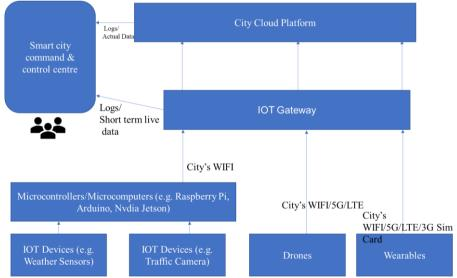


Figure 2: Device to Gateway communication

In this model, command and control Centre will collect data IOT Gateway devices and IOT Cloud. The monitoring and troubleshooting are feasible directly connecting to IOT Gateway IP Address.

c) Device to Edge communication: In this model, Edge network plays an important role for monitoring and controlling the device and it adds intelligence to the device to predict any anomalies or traffic surge from the sensors or devices that are intricately connected. The aggregated data from edge network will be transmitted to IOT Gateway for better translation, filtering and further aggregation required at gateway level. The gateway will communicate directly with the city's cloud. Similarly, the IOT Edge can also communicate with cloud if required. The command & control Centre team closely monitor the IOT security attacks across gateway, IOT Edge network and directly from Cloud.

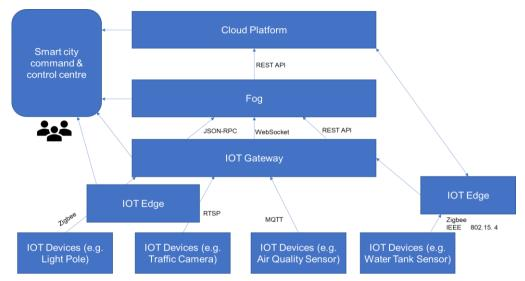


Figure 3: Device to Edge communication

The command & control Centre team will take care of following types of data across different smart city application, this table 3 explains the level of data security analysis required for each application.

Functional Area of Type of Data		Potential AI Model for IOT Network/Data/Applications
Smart City		
Smart Street Light	Light Sensing Photocells, Geo Location, Solar Panel Details, Edge Node and Cloud server details.	Predictive Maintenance and traffic surge
Smart Parking & Public	Parking Location details, Geo	Intrusion Detection
Space management	Location, Payment Gateway, Vehicle Details (Car, Van, Truck, etc), Vehicle Owner details, Building and parking lot details	DDOS attacks Forecasting of Network Traffic Surge
Smart Water	Water Meter Sensors, Water	Intrusion Detection
Management	level sensor at different tanks, sumps and dams and lakes, water allocation data.	DDOS attacks Predictive Maintenance
Public Safety	CCTV camera, street camera,	Predictive Maintenance
	body camera for Security officials, Drone System for Surveillance.	Forecasting of Network Traffic Surge DNS Spoofing or DNS Hijacking
Smart Meters & Grid	Grid Details, Meter Details and Geo Location, Smart Plugs, Smart Switches and Panel Board which give physical locations and Smart Transformer and Distribution Boxes.	Predictive Maintenance Forecasting of Network Traffic Surge GPS Spoofing
Smart e-Governance	Inter Department applications and its data. Citizen's data	DNS Spoofing or DNS Hijacking DDOS attacks
SmartTransport&TrafficSignalSensordata,TrafficManagementTrafficCameras,SmartBus,		DNS Spoofing or DNS Hijacking DDOS attacks
	Government Trucks and Traffic Police Vehicle Geo Location details, Traffic Control Room data.	Predictive Maintenance GPS Spoofing
Smart Healthcare	Wearables provided by	DNS Spoofing or DNS Hijacking
Management	Government hospitals,	DDOS attacks

	Hospital details, ambulance	
	tracking data and ambulance	
	geo location details, hospital	
	services data, doctors network.	
Smart Tourism &	Tourist arrival and departure	DDOS attacks
Crowd Management	data, Wearables recorded by	Intrusion Detection
	Tourists or provided by	
	Government for better	
	tracking, Public Monument	
	and Park details and CCTV	
	Camera to track the crowd	
	density and occupancy level at	
	different places.	

#### Table 3: Smart City Application's AI Model in IOT network

The detailed logs for different layers of smart city network (e.g., Device/Edge, Fog, Cloud and Web Application) are usually collected in Enterprise Log Software like (Splunk, LogDNA, Elastic Stack, Sumo Logic, Fluentd, Loggly). These log database or applications will help on analyzing the logs through its catalogue of Indexes and relates real-time data in a searchable logs of event store from which it can generate meaningful insights (e.g., reports and dashboards).

The below diagram shows how IOT application and network logs can be collected and analyzed by Command & Control Centre team. It will act as one of the important sources for building AI based model to predict the following.

- a. Network Traffic flow analysis
- b. Network Intrusion detection & DDOS attack
- c. TCP/UDP packet analysis for (Behavioral analytics)
- d. Prediction of lateral movement using Domain Controller Logs
- e. Malware analysis and user level calls
- f. DNS Spoofing analysis

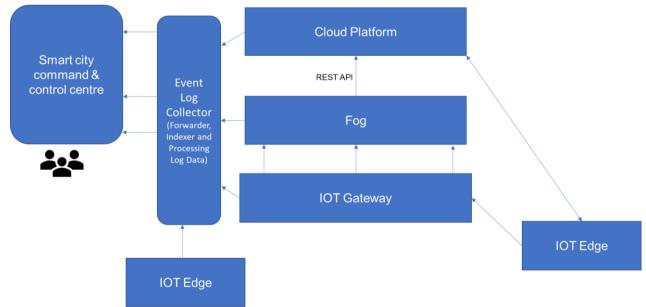


Figure 4: IOT Data Collect through Event Log Collector

Layer	Types of Log Data	Purpose
Sensors and Actuator Layer	Event Log from Devices	It used to detect the heartbeat of the
		sensor or device and will failover easily
		when one of the devices is down or
		inactive.
Network Layer	IOT Edge Server and Gateway Way	It used to analyze the health of IOT
	Server Event Log	Edge, and Gateway server and the
	Network Packet Log	network packet log helps to detect the
		pattern or unexpected surge in the
		network traffic using packet log.
Application Layer (Cloud)	Application Event Logs	It helps to detect the malware addresses
	Cloud Server Logs	and helps to support from known
		allowed and unpublished addresses. It
		helps to block traffic and monitoring
		suspected malware addresses.

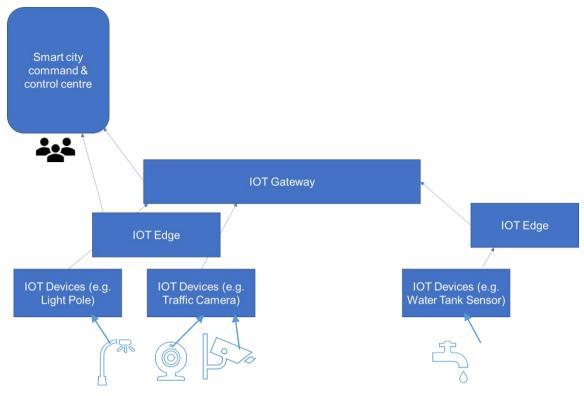
Following are the common Artificial model used in the context of Cyber Security, these AI models are agnostic to use at different network layers of IOT from the smart city context.

- a. Classification: It is used to types of similar attacks such as different pieces of malware be associated to the similar group which has related characteristics and behavior even if their signatures are different.
- b. Clustering: Cluster and Understand the different types of attacks in a TCP or UDP packets, Once the network (e.g., TCP/UDP) packets are classified into Normal and Attack using classification models, it is essential to understand the behavior relationship between each attack type using Clustering algorithms. Examples are Backdoors, DoS (Denial of Services), Exploits, Flood and Worms, etc.
- c. Predictive Models: Using Deep Learning (Neural Networks), its feasible to identify the threat as they occur. The dynamic approach will allow multiple algorithms to optimize the learning (i.e., using Auto Learning or Self Learning) capabilities routinely.
- d. User Behavior Analysis: Identification of attack's attempt at compromising or fraud by malicious users at the movement when they occur.

## V. USE CASES & HIGH-LEVEL APPROACH

#### **Use Case#1: Identification of anomalous traffic surges between IOT Edge and IOT Devices:**

In this use case the data coming from different IOT devices, sensors used across the smart city network. The data communication between IOT Edge and devices are happening through its native protocol<sup>[9]</sup>. In the below example we have shown the data flow from IOT Edge network and IOT Gateway network to Smart city control Centre.



## Figure 5: Use Case1: Data Flow from IOT Network to Command-and-Control Center

Illustration of technologies used for above use case mentioned in the following table 4.

Device/Edge/Sensor Gateway	Technology/Platform	Details	Probable IOT Security
			Attack
Device (e.g., Smart Street Light	Communication Protocol	Photocells identify if	Intruders potentially
<sup>[10]</sup> ) - Light dependent resistor	<sup>[11]</sup> : IEEE 802.15.4 ZigBee	streetlight [12] is needed to be	overflow the IOT Edge
	(Mid-Range RF Protocol to	turn on When the light is too	Switch Buffer limit. The
	handle communication	low, the sensor communicates	Edge Network Switch send
	between Device to IOT	with the computing device in	the alert to command &
	Gateway in the IOT Edge	streetlight to activate the	control center that its
	network.	electricity from solar panel	reached buffer overflow
		which sits on top of the lamp	limit. It stops
		post. When the photocell	communicating with
		identifies light, the sensor	Gateway which does not
		inside the streetlight post or	give the streetlight status to
		device will deactivate the light	command & control center.
		based on the photocell values.	
Smart Cameras used in Traffic	Communication Protocol:	Closed-Circuit Television	DoS (Denial of Service) is
Poles/Public Safety Cameras	IEEE 802.11.x Wi-Fi	(CCTV) Example PTZ (Pan	a type of security attack <sup>[14]</sup>
[13]	(Mid-Range) Protocol with	Tilt Zoom) and Fix box	that seeks in ingesting Wi-
	2.4GHZ/5GHz frequency	cameras to capture vehicle	Fi Bandwidth which are
	to handle communication	crossing each signal across the	required for Cameras. Due
	between CCTV Camera <sup>[15]</sup>	city.	to DOS attack, the camera

	to Edge Router in the Edge	Face Recognition cameras	content is not visible or
	Network. Also, it will be	installed at sensitive areas will	even it will not send
	able to manage video flow	help identify miscreants or	necessary packets to IOT
	from IP cameras as RTSP	offenders.	Edge Gateway. Attackers
	streams <sup>[13]</sup>		use UDP Traffic Surge or
			Flooding attack where
			Various UDP datagrams
			are spawned typically by a
			bot. It defeats the purpose
			of monitoring stops sharing
			the necessary details to
			command-and-control
			Centre team who are
			supposed to monitor for
			any specific public safety
			incidents (e.g., theft,
			vandalism).
Smart Water Tank	Communication Protocol:	It is used spotting that Water	Routing attack is possible
Communication <sup>[16]</sup>	The water detection level	level in the water tank is above	as many water tanks across
	sensor uses IEEE 802.15	or below from specified	city relate to common
	LoRa (Low Power Wide	threshold (e.g., 2 Feet or 5 Feet	LPWAN Network.
	Area Network) for	or 10 Feet) and It constantly	Sybil Attack or Sinkhole
	communication between	examine whether the water	attack are high probable
	sub tanks and main tank, it	level is up or down from the	where they could create
	supports Long range	level that the sensor reports.	numerous fake identities
	wireless data transmission	The central water tank decides	and simulates to be
	(10-15km)	whether to stop the data or	different peer-to-peer
		send the data based on the	networks across the Water
		sensor reading, the central	Taps, Water Tanks
		water tank details will be	connected in the IOT
		constantly monitored at	Network.
		Command & Control Centre to	
		fulfil if any complaint from	
		Citizen on water leak or "No"	
	o Casal: Tachnalagy Praha	water	

Table 4: Use Case1: Technology, Probable IOT Security Attacks

Here we referred the Wi-Fi Sensor Gateway and Wi-Fi Router with below configuration for above devices if it needs to connect through Wi-Fi.

Wireless Sensor Gateway	2.4Ghz, 100m range, physical interface, include
	RS232, Ethernet and Zigbee communications, capable
	of supporting 400+ concurrent sensor nodes
Wi-Fi Router	2.4GHz, Wi-Fi 100m + range outdoor.

From above use case it demands for the Identification of anomalous traffic flows between IOT Device and IOT Edge/Gateway Server. The detailed experiments and model details are covered in section VI.

### Use Case#2: Real-time intrusion Detection at IOT Gateway using Event Log data:

In this use case, the command-and-control center's log server (e.g., Splunk<sup>[17]</sup> or Elastic Search<sup>[18]</sup> or any logging software like BMC Patrol<sup>[19]</sup>, Windows or Unix server logs) which continuously receives the event log of IOT Devices (Sensors) from IOT Gateway (Gateway Devices). The sufficient data protection & intrusion prevention mechanism should be done as pre-requisite (i.e., disabling root access to IOT Gateway server and resetting default root password and ensure the IOT devices are registered in the IOT Device registry and established sophisticated firewall IOT Gateway and Edge and Cloud network). Intrusion prevention system contributes as an additional layer of protection to the system to prevent from m the reactive intrusions or threats whereas Intrusion detection system tries to detect a threat and inform the command & control Centre network administrator to take appropriate action in proactive manner. This AI based real-time analytics<sup>[20] [21]</sup> helps command and control Centre<sup>[22]</sup> team to identify the intrusion proactively and take spot decision based on the prediction results against the network event logs. The detailed experiments and model details are covered in section VI.

#### VI. RESEARCH APPROACH & EXPERIMENTS

In this section we describe the procedures followed for couple of use cases mentioned above including model creation and dataset used for data preprocessing, experimental scenario, results, and explanations.

#### Use Case#1 Identification of anomalous traffic surges between IOT Edge and IOT Devices:

We approached an AI model for estimating the traffic amounts in different directions in the IOT network, we need to identify if there is sudden surge in traffic <sup>[23]</sup> in unusual directions. Identification of security threats on volume for source or destination will help us to know the attacks clearly. the below process being used to deploy the AI Model for network traffic flow prediction. Following dataset are used for experimenting the network traffic surge.

Dataset Name	Features	Smart City Use case	Relevancy to this research
Unified Host and Network Data Set <sup>[24]</sup>	<ul> <li>Network Event Data (11)</li> <li>Host Event Data (21)</li> </ul>	Parking Sensor, Smart Street Lights and Water Meters	Intricately links with IOT network dataset and ideal for spotting various kinds of time series surges in the data and identifying outliers, suggesting to the command & control center team, and then can be further analyzed
MERL (Mitsubishi Electric Research Labs) [25]	• 200 wireless motion sensors	Public Safety, Crowd Management	Identification of security threats on volume for destination (e.g., a street or public place like Zoo or Monuments)
Intel Lab Data <sup>[26]</sup>	• Total of fifty-four IOT Sensors installed in the Intel Berkeley Research lab and it has around eight data features	Smart Buildings	Links different sensors used with in the building to identify any DDOS attacks for specific IOT Gateway or IOT Edge server.

 Table 5: Use Case1: Data Set analyzed

The below diagram explains the step-by-step process of building forecasting model for IOT network traffic surge from IOT Gateway or IOT Edge server.

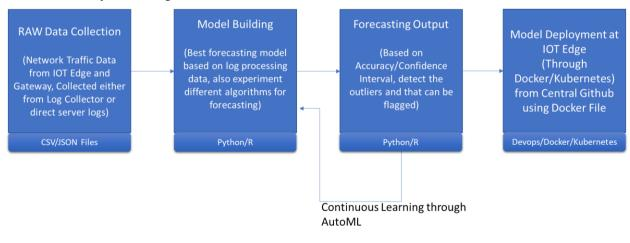


Figure 6: Use Case1: Model Life Cycle

<u>RAW Data Collection</u>: The source data from different IOT Gateway or Sensor networks will be ingested through a code-based technology (e.g., Python or R) or tool-based technologies like Azure Data Factory or AWS glue or Google Data Flow based on the cloud environment which supports the direct connectivity with IOT Gateway through REST API or other connectors like XML/JSON. The RAW data needs to be parsed and features needs to be selected for model building. Usually, we face following issues in the RAW data collection step.

- a. Data Quality Errors (poor data from the identified features which could not help us to interpret any meaningful results)
- b. Data skewness: It primarily refers to a non-uniform distribution in a dataset, particularly for forecasting kind of model data needs to undergo Seasonality and Stationary Testing.

Data Exploration: Post data collection, we used machine learning feature selection methods (e.g., High Correlation filter, Missing Value Ratio and Low Variance filter and) to decide the X (Time Stamp – Months/Weeks/Days/Hours) and Y axis (Forward Pockets).

Model Building: Before building the model, we need to de-duplicate the data that are collected which helps to filter and aggregate the data (e.g., milliseconds to seconds or seconds to minutes transaction roll-up) and do conversion of categorical to numerical data if applicable. We evaluated different time series AI model<sup>[27]</sup> to forecast the network surge.

Time Series	Holt-Winters	MA	ARIMA	Linear	LSTM RNN
Model Aspect	Model			Regression	(Recurrent Neural
					Network)
Number of Series	1	1	1	1 or more	1 or more
Time Series Length	14-200	12-200	12-200	14-200	From 200 and more
Patterns	Seasonality and	Stationary	Stationary	Seasonality	Any Pattern
	or Trend			and or	(Stationary/Seasonality)
				Trend	
MAPE (mean	Moderate	High	High	Moderate	Low
absolute					
percentage error)					

#### **Table 6: Time Series Model Comparison**

We initially evaluated MA (Moving Average) and Holt Winters Model The below diagram shows the seasonality Checks done against the "Unified Host and Network Data Set" for 20 weeks data.

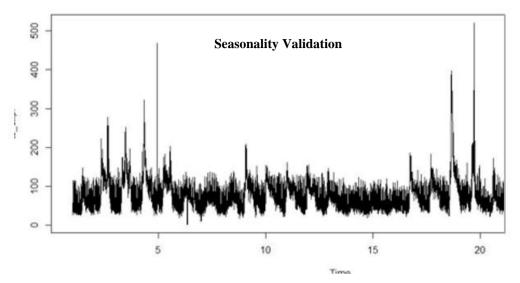


Figure 7: Use Case1: Seasonality Variation using Holt Winter's model

We evaluated confidence interval (CI) using the below formula.

$$\pm Z \frac{s}{\sqrt{n}}$$

Х

 $S-standard\ deviation$ 

n-Number of observations or experiments

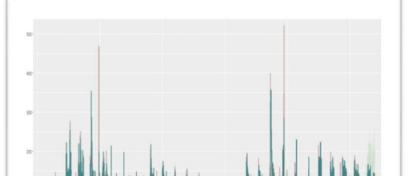
X is the mean number of TCP Packets for 4 weeks sample.

Z - Z Score value from below table 7.

	Ζ
80%	1.282
85%	1.440
90%	1.645
95%	1.960
99%	2.576
99.5%	2.807
99.9%	3.291

Table 7: Z Score

The confidence interval value is highlighted in Oval in below diagram.






Figure 8: Use Case1: Confidence Interval from Holt Winter's Model

We Compared Holt-Winters and MA (Moving Average) model, Holt Winters having a better fit due to seasonal characteristic of the dataset. This is consistent with the use case as traffic data has tendency towards seasonal characteristic. We continue tested another AI Model LTSM RNN model to fine tune the confidence and increase the accuracy level.

LSTM RNN Model: We evaluated all the above models however we did a deep analysis on LSTM RNN Model <sup>[32]</sup>. Long short-term memory (LSTM) is part of recurrent neural network (RNN) architecture used mainly for Deep Learning models. LSTM networks are well-suited to building prediction model for time series data.

RNN Model: as per towardsdatascience.com science paper "Recurrent means the output at the current time step becomes the input to the next time step. At each element of the sequence, the model considers not just the current input, but what it remembers about the preceding elements."

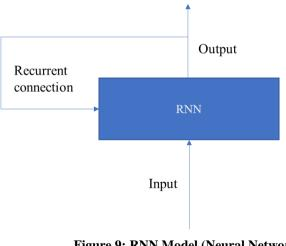


Figure 9: RNN Model (Neural Network)

This memory lets the network to understand long-term dependencies in a sequence that means it take up the whole perspective into account while creating a prediction model, whether that be the next packet in a network traffic data.

Model Analysis Output are shown below, the Colab screenshots are captured here.

] # To display the top 5 rows df2.head(5)							
	Flow ID	Timestamp	Fwd Pkt Len Mean	Fwd Seg Size Avg	Init Fwd Win Byts	Init Bwd Win Byts	Fwd Seg Size Min
0	172.31.69.28-18.216.200.189-80- 52169-6	22/02/2018 12:27:57 AM	233.750000	233.750000	-1	32768	0
1	172.31.69.25-18.219.193.20-80- 44588-6	16/02/2018 11:18:14 PM	0.000000	0.000000	-1	225	0
2	172.31.69.25-18.219.193.20-80- 43832-6	16/02/2018 11:23:20 PM	114.333333	114.333333	-1	219	0
3	172.31.69.25-18.219.193.20-80- 53346-6	16/02/2018 11:22:41 PM	233.750000	233.750000	-1	211	0
4	172.31.69.28-18.218.55.126-80- 57856-6	21/02/2018 11:49:25 PM	233.750000	233.750000	-1	32768	0

Time Series start and end date details are shown below.

```
df2['Fwd Pkt Len Mean'] = pd.to_numeric(df2['Fwd Pkt Len Mean'], errors='coerce')
df2 = df2.dropna(subset=['Fwd Pkt Len Mean'])
```

```
df2 = df2.loc[:, ['Timestamp', 'Fwd Pkt Len Mean']]
df2.sort_values('Fwd Pkt Len Mean', inplace=True, ascending=True)
df2 = df2.reset index(drop=True)
```

```
print('Number of rows and columns after removing missing values:', df2.shape)
print('The time series starts from: ', df2['Timestamp'].min())
print('The time series ends on: ', df2['Timestamp'].max())
```

```
Number of rows and columns after removing missing values: (499563, 2)
The time series starts from: 03/07/2017 05:25:58 PM
The time series ends on: 22/02/2018 12:35:54 AM
```

#### LTSM RNN Model:

define the shape of the input dataset: Since we are only using one feature of Fwd Pkt Len Avg.

```
import tensorflow as tf
from tensorflow import keras
from tensorflow.keras import layers
from tensorflow.keras.utils import Sequence
ts_inputs = tf.keras.Input(shape=(num_timesteps, 1))
# units=10 -> The cell and hidden states will be of dimension 10.
# The number of parameters that need to be trained = 4*units*(units+2)
x = layers.LSTM(units=10)(ts_inputs)
x = layers.Dropout(0.2)(x)
outputs = layers.Dense(1, activation='linear')(x)
model = tf.keras.Model(inputs=ts_inputs, outputs=outputs)
```

```
Current date and time :
2021-05-17 14:52:05
```

```
[57] model.summary()
```

```
Model: "model_2"
```

Layer (type)	Output Shape	Param #
input_4 (InputLayer)	[(None, 1008, 1)]	0
lstm_2 (LSTM)	(None, 10)	480
dropout_2 (Dropout)	(None, 10)	0
dense_2 (Dense)	(None, 1)	11
Total params: 491 Trainable params: 491 Non-trainable params: 0		

```
BATCH_SIZE = 128
NUM_EPOCHS = 1
NUM_CHUNKS = tss.num_chunks()
for epoch in range(NUM_EPOCHS):
    print('epoch #{}'.format(epoch))
    for i in range(NUM_CHUNKS):
        X, y = tss.get_chunk(i)
        model.fit(x=X, y=y, batch_size=BATCH_SIZE)
    # shuffle the chunks so they're not in the same order next time around.
    tss.shuffle_chunks()
epoch #0
100/100 [========] - 25s 233ms/step - loss: 1.0767e-04 - mse: 1.0767e-04
100/100 [=======] - 23s 229ms/step - loss: 3.4526e-05 - mse: 3.4526e-05
CPU times: user 1min 21s, sys: 3.33 s, total: 1min 25s
Wall time: 48.6 s
```

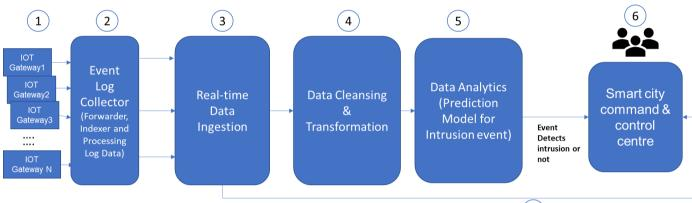
The test dataset using LSTM shows MSE (Mean Squared Error) as "0.0000034526". While the baseline model has MSE of "0.00003428". The current LSTM model performs better than the previous (baseline) model.

How this model can be deployed at Edge server and continuously learn: The aforementioned code is developed using python and it can be compiled and built it in a docker and it can be exported to dockerhub as a "packaged" container which can be reused for further deployments, if we install a docker in the IOT edge server which could able to pull the docker image from docker hub and able to run independently or it could be orchestrated using Kubernetes (orchestration tools) using minkube using kubectl command at the IOT Edge.

How Command and Control team get benefited: if this model proven for set of IOT Gateway or IOT Edge servers, it can be auto deployed using "DevOps<sup>[28]</sup>" tools like Jenkin/GitHub and SonarQube. Also using these forecasted network surge, they could clearly understand which IOT Gateway is potentially going to be weak from the attack and they can ensure by taking actions (e.g., firmware update, password reset, adding additional firewall, protecting the devices using encrypted protocol)

### Use Case#2: Real-time intrusion Detection at IOT Gateway using Event Log data

The below diagram explains the step-by-step process of building real-time log analytics detect the Host based Intrusion using Event Logs data.



Real-time Log Data (3)

Figure 10	Use	Case2:	Model	Lifecycle
-----------	-----	--------	-------	-----------

Step#	Activities	Tools/Technologies	Remarks	
		Referred <sup>[29][30][31][32][33]</sup>		
1	IOT Gateway: Smart City will	Splunk Agent or API	Here we referred Kepware as IOT	
	have different IOT Gateway server	/Kepware/IOT Gateway	Gateway software which	
	in different locations to support the	Devices (Hardware)	translates the protocol and takes	
	data coming different IOT devices		care of translation, aggregation	
	(e.g., smart streetlights, smart		and sending to the Gateway	
	parking sensors, building alarms,		Server.	
	CCTV camera event logs, smart			
	wearables) and public WIFI			
	Router			
2	Event Log Collector: collects all	Splunk/Elastic Search with	This supports streaming of logs	
	the different logs through log	Active MQ or Kafka	from different IOT gateway.	
	syncing mechanism (e.g., syncing	(Message Broker)		
	from client to server like BMC			
	Patrol or Splunk) and it will be			

	kept in the log collector software		
	storage or central data storage like		
	data lake.		
3	Data Ingestion: ingestion of log	AWS Kinesis/Google Clod	
	stream accepts the inbound input	Data Flow/Azure Event	
	and performs minor	Hub/Azure Data	
	transformations and channels data	Factory/Custom code written	
	through the real-time prediction's	in Python or Java.	
	module.		
	persisted the output to	We can build Real-time	
	Unstructured Storage like Data	dashboards either through the	
	Lake (e.g., ADLS, Google Cloud	log collector tool like Splunk	
	Storage or AWS S3 Bucket)	or open-source tool like	
	Real-time Dashboard: Alerts &	Grafana/Kibana/Banana	
	Notification:	based on the Log collection	
	The real-time data will go to smart	software (e.g., Elastic Search,	
	city command Centre team to	Solr, Fluentd)	
	monitor the logs in parallel and		
	they can build alerts and		
	dashboards to see if there are any		
	abnormal events or unusual IP		
addresses.			
4	Data Cleansing &	Pre-Built tools from Log	
	Transformation:	collector tool (e.g., Splunk) or	
	• Unwanted will be	Custom code to cleanse and	
		transform the data through	
	dataset.	Python/R/Matlab.	
	Symbolization		
	(Vectorization/Encoding)		
	will be done on the		
	cleansed dataset.		
	Aggregation of data (roll-		
	up to second if the data		
	comes from		
	milliseconds)		
5	Data Model:	Deep Learning Tools:	Example: The corner
5	Supervised learning technique for		1
		Apache Spark MLlib/Tensor	
	identifying various classification	Flow/Pytorch/Keras	used for notorious intrusion
	methods to classify the threats.		attacks
1	Identifying important feature and		

	classification into various buckets		
	so that a new threat could be		
	identified.		
6	Real-time Prediction Output: It	Same as Step 3	
	will be merged with the real-time		
	dashboard built in step 3 and it will		
	indicate the command & control		
	Centre team to predict the		
	Intrusion of any specific IOT		
	Gateway network (i.e., known		
	packets or unknown packets or		
	Attack packets)		
L	T 11 0 1		

Table 9: Use Case2: Detailed Steps

Though we could not experiment this use case due to non-availability of "Real-time" data however it could be tried with a IOT Event Data simulator once it is available.

## VII. DEPLOYMENT CONSIDERATIONS

Following are the key deployment considerations for deploying the model for smart city's command-and-control center team<sup>[34][35][36][37]</sup> to get the real benefit of AI from the IOT data that are going to be collected from different IOT network or application or devices.

- a) Capability assessment for IOT Edge Servers in Smart City network based on its compute power (e.g., RAM, CPU or GPU) and whether it will be able to hold any AI model to support threat detection or prediction.
- b) Prioritize the IOT network which collects sensitive data or privacy data where it flows from a particular Smart City application (e.g., CCTV Camera, Wearable or Payment Channel which hold Citizen's sensitive and confidential information). Based on that list of IOT Gateway or IOT Edge or Devices, we need to deploy the AI model (either real-time or near real-time).
- c) While we choose the Deep Learning model, we need to consider the following parameter from deployment perspective even though they give high accuracy with test data, sometimes it may run out of resources during continuous learning at IOT Edge.
  - 1. Model Size (Number of Layers)
  - 2. Parameter Size (100,000,000+)
  - 3. Time and Cost (Upto Weeks and sometime up to months)
  - 4. Hardware (Graphical Processor Unit)
  - 5. Framework Distributed.
- d) As the volume of IOT network and number of devices are significantly high for Smart City kind of applications which needs more robust method of deploying the model automatically.
- e) The network complexity, latency, and threshold data of IOT network should be collected before we target the model for a specific set of IOT Edge or Gateway servers.

- f) City command & control center should already have Intrusion Detection System apart from this model and it should help to monitor based on the intrusion specific rules (e.g., port range, firewall rules, IP network ranges, Device Registry, Router and Switch metadata, Firmware providers and details)
- g) We should eliminate hard coded passwords of Wi-Fi Routers, Gateway Server or know IOT Devices based on the provider details. Root Accounts for all logins should be disabled for vendors who keep update their software remotely, we should supply different user account for them.
- h) Keep Antivirus software and virus definitions and firewall rules up to date.
- Enablement of Device or IOT Edge or IOT Gateway logs centrally to monitor the data transmission for better troubleshooting and do root cause analysis. This could be achieved by installing "Log" agents which synchronize the data at the "Central" Log server (e.g., Splunk or BMC Patrol or Nagios)

## VIII. SIGNIFICANCE OF THIS RESEARCH & RECOMMENDATIONS

The population of IoT devices are significantly growing for Smart City platforms, IOT devices are exposed to Security outbreaks such as Intrusion, Flooding, Denial of Services, etc. Also, IOT devices are going to produce large dataset (structured and unstructured (e.g., Images)) which needs "AI" to go along with IOT network to help predict, detect, forecast the network attacks seamlessly from Smart City command & control center. Its time to harmonize the power of "AI" (Artificial Intelligence) at the IOT to protect and safeguard from Cyber-attacks. Due to computing power limitations, we trained the model only for selected use cases with limited number of IOT Devices. The above models can be further optimized and deployed on to IOT Edge or Gateway automatically with niche tools in the market.

#### IX. REFERENCES

- 1. IOT Trends: <u>https://www.reply.com/en/topics/internet-of-things/the-evolution-of-the-consumer-internet-of-things</u>
- Artificial Intelligence Market Size, Share & Trends Analysis Report by Solution (Hardware, Software, Services), By Technology (Deep Learning, Machine Learning), By End Use, By Region, And Segment Forecasts, 2020 – 2027, <u>https://www.grandviewresearch.com/industry-analysis/artificial-intelligence-aimarket</u>
- 3. Sarbeswar Praharaj, Development Challenges for Big Data Command and Control Centres for Smart Cities in India, January 2020, DOI: 10.1007/978-3-030-12180-8\_4, In book: Data-driven Multivalence in the Built Environment
- Artificial Intelligence for Securing IoT Services in Edge Computing: A Survey Zhanyang Xu, Wentao Liu, Jingwang Huang, Chenyi Yang, Jiawei Lu, and Haozhe Tan, Published 14 September 2020, Volume 2020, Article ID 8872586, 13 pages <u>https://doi.org/10.1155/2020/8872586</u>
- Security attacks in IoT: A survey, Jyoti Deogirikar, A. Vidhate, Published 2017, Engineering 2017 International Conference on I-SMAC (IoT in Social, Mobile, Analytics and Cloud) (I-SMAC), <u>https://ieeexplore.ieee.org/document/8058363</u>
- 6. Deep Learning and Big Data Technologies for IoT Security, Mohamed Ahzam Amanullaha, Riyaz Ahamed Ariyaluran Habeebb, Fariza Hanum Nasaruddinc, Abdullah Ganid, Ejaz Ahmede, Abdul Salam Mohamed Nainarf, Nazihah Md Akimb, Muhammad Imrang, Article in Computer Communications · February 2020 DOI: 10.1016/j.comcom.2020.01.016, <a href="https://www.researchgate.net/publication/338523843">https://www.researchgate.net/publication/338523843</a>
- 7. Network anomaly detection with the restricted Boltzmann machine, a Centro di Ateneo per i Servizi Informativi, Università di Napoli Federico II, Napoli, Italy, Dipartimento di Ingegneria

dell'Informazione, Seconda Università di Napoli, Aversa, Italy, Dipartimento di Informatica, Università di Salerno, Fisciano, Italy, <u>http://dx.doi.org/10.1016/j.neucom.2012.11.050</u>, <u>https://www.covert.io/research-papers/deep-learning-security/Network%20anomaly%20detection%20with%20the%20restricted%20Boltzmann%20machine.pdf</u>

- Integrated Command and Control Center Maturity Assessment Framework and Toolkit, Maturity Assessment Framework and Toolkit to unlock the potential of Integrated Command and Control Centers (ICCCs), Ministry of Housing & Urban Affairs (MoHUA) December 2018 <u>https://smartnet.niua.org/sites/default/files/resources/iccc\_maturity\_assessment\_framework\_toolkit\_vf2\_11218.pdf</u>
- 9. Husam Rajab, Tibor Cinkelr, "IoT based Smart Cities" in 2018 International Symposium on Networks, Computers and Communications (ISNCC) At: Rome, Italy, http://dx.doi.org/10.1109/ISNCC.2018.8530997
- 10. Mohamed Abdel-Basset, Gunasekaran Manogaran, Mai Mohamed, Ehab Rushdy, Internet of things in smart education environment: Supportive framework in the decision-making process <u>https://www.researchgate.net/publication/324952543\_Internet\_of\_things\_in\_smart\_education\_environ</u> ment\_Supportive\_framework in the decision-making\_process
- 11. Byungseok Kang, Daecheon Kim, Hyunseung Choo, Internet of Everything: A Large-Scale Autonomic IoT Gateway in "July 2017 IEEE Transactions on Multi-Scale Computing Systems 3(3):206-214"
- Noriaki Yoshiura Naoya Ohta, Smart street light system with energy saving function based on the sensor network, DOI: 10.1145/2487166.2487202, https://www.researchgate.net/publication/262352965
- Arif Pribadi1, Fachrul Kurniawan, Mochamad Hariadi, Supeno Mardi, Susiki Nugroho, Urban Distribution CCTV for Smart City Using Decision Tree Methods, 2017 International Seminar on Intelligent Technology and Its Application, <u>https://www.researchgate.net/publication/320148770</u>
- Analysis of Different IoT Protocols for Heterogeneous Devices and Cloud, Deepak Priyadarshi School of Computer Engineering, KIIT deemed to be University, Bhubaneswar, Odisha, India, Ashutosh Behura School of Computer Engineering, KIIT deemed to be University, Bhubaneswar, Odisha, India Platform, IEEE, 3-5 April 2018, <u>https://ieeexplore.ieee.org/document/8524531</u>
- 15. Luis Valent, Sergio A. Serrano, Reinier Oves Garcia, Anibal Andrade, Miguel A. Palacios-Alonso, L. Enrique Sucar, A CLOUD-BASED ARCHITECTURE FOR SMART VIDEO SURVEILLANCE, The International Archives of the Photogrammetry, Remote Sensing and Spatial Information Sciences, Volume XLII-4/W3, 2017 2nd International Conference on Smart Data and Smart Cities, 4–6 October 2017, Puebla, Mexico, <u>https://www.int-arch-photogramm-remote-sens-spatial-inf-sci.net/XLII-4-W3/99/2017/isprs-archives-XLII-4-W3-99-2017.pdf</u>
- 16. Sheetal Wireless Technologies Pvt. Ltd, WIRELESS DATA COMMUNICATION FOR OVERHEAD WATER TANK LEVEL MONITERING, <u>http://www.sheetalwireless.net/media/I-O% 20Transmission-Water% 20Utility.pdf</u>
- 17. Log Collection Software: <u>https://www.logdna.com/blog/5-splunk-alternatives-for-logging-their-benefits-shortcomings-and-which-one-to-choose</u>
- 18. Elastic Search: <u>https://www.elastic.co/what-is/elasticsearch</u>
- 19. BMC Patrol: https://www.ibm.com/docs/en/netcoolomnibus/8?topic=integrations-bmc-patrol-v9
- 20. Shahid Raza, Linus Wallgren, Thiemo Voigt, Real-time intrusion detection in the Internet of Things, Ad Hoc Netw. (2013), <u>http://dx.doi.org/10.1016/j.adhoc.2013.04.014</u>
- 21. SESHA SAI GOUTAM MYLAVARAPU, REAL TIME HYBRID INTRUSION DETECTION SYSTEM USING APACHE STORM, May 2015
- 22. Detailed Project Report (DPR) Integrated Command and Control Centre <u>https://pmidc.punjab.gov.in/wp-content/uploads/2018/11/Revised-DPR-of-ICCC-Project-for-Jalandhar-City-28.11.2018.pdf</u>

- SYED RAMEEM ZAHRA AND MOHAMMAD AHSAN CHISHTI, ASSESSING THE SERVICES, SECURITY THREATS, CHALLENGES AND SOLUTIONS IN THE INTERNET OF THINGS, Volume 20, Number 3, pp. 457–484. DOI 10.12694/scpe.v20i3.1544
- 24. ARCS Data Sets, Comprehensive, Multi-Source Cyber-Security Events, Unified Host and Network Data Set, <u>https://csr.lanl.gov/data/2017/</u>
- 25. Mitsubishi Electric Research Labs MERL Sense Data, https://sites.google.com/a/drwren.com/wmd/home?authuser=0
- 26. Intel Labs Data: Intel Berkeley Research lab between February 28th and April 5th, 2004 https://www.kaggle.com/divyansh22/intel-berkeley-research-lab-sensor-data/version/1
- Mohammed Ali Al-Garadi, Amr Mohamed, Abdulla Al-Ali, Xiaojiang Du, Mohsen Guizani, A Survey of Machine and Deep Learning Methods for Internet of Things (IoT) Security, 20<sup>th</sup> Apr 2020, DOI: 10.1109/COMST.2020.2988293, <u>https://ieeexplore.ieee.org/document/9072101</u>
- 28. John Arundel & Justin Domingus, Cloud Native DevOps with Kubernetes, https://get.oreilly.com/rs/107-FMS-070/images/Next-Architecture.pdf?
- 29. Amazon Kinesis: https://aws.amazon.com/kinesis/
- 30. Splunk: https://www.splunk.com/
- 31. Kepware: <u>https://www.kepware.com/getattachment/c5c35697-8a91-4273-8077-b28fe5d60d8c/iot-gateway-manual.pdf</u>
- 32. Google Cloud Dataflow: https://cloud.google.com/dataflow
- 33. Solr vs Elastic Search: https://solr-vs-elasticsearch.com/
- 34. Dong Jina, Christopher Hannona, Zhiyi Lib, Pablo Cortesa, Srinivasan Ramarajua, Patrick Burgess, Nathan Buch, Mohammad Shahidehpour, Smart street lighting system: A platform for innovative smart city applications and a new frontier for cyber-security, <u>https://doi.org/10.1016/j.tej.2016.11.011</u>
- 35. Sarbeswar Praharaj, Development Challenges for Big Data Command and Control Centres for Smart Cities in India, 02 July 2019, <u>https://link.springer.com/chapter/10.1007/978-3-030-12180-8\_4</u>
- 36. Design and Implementation of a Smart IoT Gateway, Shang Guoqiang; Chen Yanming; Zuo Chao; Zhu Yanxu, 12 December 2013, <u>https://ieeexplore.ieee.org/document/6682144/metrics#metrics</u>
- 37. The Use of MQTT in M2M and IoT Systems: A Survey, Biswajeeban Mishra; Attila Kertesz, https://ieeexplore.ieee.org/document/9247996
- Balachandar S., Chinnaiyan R. (2019) Reliable Digital Twin for Connected Footballer. In: Smys S., Bestak R., Chen JZ., Kotuliak I. (eds) International Conference on Computer Networks and Communication Technologies. Lecture Notes on Data Engineering and Communications Technologies, vol 15. Springer, Singapore
- 39. Balachandar S., Chinnaiyan R. (2019) Centralized Reliability and Security Management of Data in Internet of Things (IoT) with Rule Builder. In: Smys S., Bestak R., Chen JZ., Kotuliak I. (eds) International Conference on Computer Networks and Communication Technologies. Lecture Notes on Data Engineering and Communications Technologies, vol 15. Springer, Singapore
- 40. G. Sabarmathi and R. Chinnaiyan, "Reliable Machine Learning Approach to Predict Patient Satisfaction for Optimal Decision Making and Quality Health Care," 2019 International Conference on Communication and Electronics Systems (ICCES), Coimbatore, India, 2019, pp. 1489-1493
- 41. G. Sabarmathi and R. Chinnaiyan, "Investigations on big data features research challenges and applications," 2017 International Conference on Intelligent Computing and Control Systems (ICICCS), Madurai, 2017, pp. 782-786

- 42. G. Sabarmathi and R. Chinnaiyan, "Big Data Analytics Framework for Opinion Mining of Patient Health Care Experience," 2020 Fourth International Conference on Computing Methodologies and Communication (ICCMC), Erode, India, 2020, pp. 352-357
- 43. Sabarmathi G., Chinnaiyan R. (2020) Envisagation and Analysis of Mosquito Borne Fevers: A Health Monitoring System by Envisagative Computing Using Big Data Analytics. In: Pandian A., Senjyu T., Islam S., Wang H. (eds) Proceeding of the International Conference on Computer Networks, Big Data and IoT (ICCBI - 2018). ICCBI 2018. Lecture Notes on Data Engineering and Communications Technologies, vol 31. Springer, Cham.
- 44. R. Chinnaiyan and S. Alex, "Machine Learning Approaches for Early Diagnosis and Prediction of Fetal Abnormalities," 2021 International Conference on Computer Communication and Informatics (ICCCI), 2021, pp. 1-3, doi: 10.1109/ICCCI50826.2021.9402317
- 45. H. P. A, M. Latha, A. M. S and R. Chinnaiyan, "BlockchainAs a Service (BaaS) Framework for Government Funded Projects e-Tendering Process Administration and Quality Assurance using Smart Contracts," 2021 International Conference on Computer Communication and Informatics (ICCCI), 2021, pp. 1-4, doi: 10.1109/ICCCI50826.2021.9402348.
- 46. H. P. A, M. Senthilmurugan, P. R. K and R. Chinnaiyan, "IoT and Machine Learning based Peer to Peer Platform for Crop Growth and Disease Monitoring System using Blockchain," 2021 International Conference on Computer Communication and Informatics (ICCCI), 2021, pp. 1-5, doi: 10.1109/ICCCI50826.2021.9402435.
- V. B, S. N. Dass, S. R and R. Chinnaiyan, "A Blockchain based Electronic Medical Health Records Framework using Smart Contracts," 2021 International Conference on Computer Communication and Informatics (ICCCI), 2021, pp. 1-4, doi: 10.1109/ICCCI50826.2021.9402689.
- 48. R.Chinnaiyan, S.Somasundaram(2010) "Evaluating the Reliability of Component Based Software Systems", International Journal of Quality and Reliability Management, Vol. 27, No. 1., pp. 78-88