Mining Adverse Drug Reactions from Unstructured Mediums at Scale

Hasham Ul Haq, Veysel Kocaman, David Talby

John Snow Labs Inc. 16192 Coastal Highway Lewes, DE, USA 19958 {hasham, veysel, david} @ johnsnowlabs.com

Abstract

Adverse drug reactions / events (ADR/ADE) have a major impact on patient health and health care costs. Detecting ADR's as early as possible and sharing them with regulators, pharma companies, and healthcare providers can prevent morbidity and save many lives. While most ADR's are not reported via formal channels, they are often documented in a variety of unstructured conversations such as social media posts by patients, customer support call transcripts, or CRM notes of meetings between healthcare providers and pharma sales reps. In this paper, we propose a natural language processing (NLP) solution that detects ADR's in such unstructured free-text conversations, which improves on previous work in three ways. First, a new Named Entity Recognition (NER) model obtains new state-of-theart accuracy for ADR and Drug entity extraction on the ADE, CADEC, and SMM4H benchmark datasets (91.75%, 78.76%, and 83.41% F1 scores respectively). Second, two new Relation Extraction (RE) models are introduced - one based on BioBERT while the other utilizing crafted features over a Fully Connected Neural Network (FCNN) - are shown to perform on par with existing state-of-the-art models, and outperform them when trained with a supplementary clinician-annotated RE dataset. Third, a new text classification model, for deciding if a conversation includes an ADR, obtains new state-of-the-art accuracy on the CADEC dataset (86.69% F1 score). The complete solution is implemented as a unified NLP pipeline in a production-grade library built on top of Apache Spark, making it natively scalable and able to process millions of batch or streaming records on commodity clusters.

Introduction

Adverse drug events are harmful side effects of drugs, comprising of allergic reactions, overdose response, and general unpleasant side effects. Approximately 2 million patients in the United States are affected each year by serious ADR's, resulting in roughly 100,000 fatalities (Leaman et al. 2010), and making ADR's the fourth leading cause of death in the United States (Giacomini et al. 2007). Treatment related to ADR's has been estimated to cost \$136 billion each year in the United States alone (van Der Hooft et al. 2006).

Finding all ADR's of a drug before it is marketed is not practical for several reasons. First, The number of human subjects going through clinical trials is often too small to detect rare ADR's. Second, many clinical trials are shortlasting while some ADR's take time to manifest. Third, some ADR's only show when a drug is taken together with other drugs, and not all drug-drug combinations can be tested during clinical trials. Fourth, drug repurposing or offlabel usage can lead to unforeseen ADR's. As a result, detecting ADR's in drugs which are already being marketed is critical - a discipline known as postmarketing pharmacovigilance (Mammì et al. 2013).

Schemes which allow hospitals, clinicians, and patients to report ADR's have existed for many years, but only a fraction of events get reported through them. A meta-analysis of 37 studies from 12 countries found that the median rate of under-reporting was 94% (Hazell and Shakir 2006). This led to work on mining ADR's from alternative sources, such as social media posts by patients or healthcare providers (Bollegala et al. 2018). Outbreak of the COVID-19 pandemic has precipitated this trend of sharing such information (Cinelli et al. 2020); The size, variety, and instantaneous nature of social media provides opportunities for real-time monitoring of ADRs (Sloane et al. 2015). Compared to traditional data source like research publications, this data is more challenging to process, as it is unstructured and contains noise in the form of jargon, abbreviations, misspellings, and complex sentence structures.

Recent advancements in Natural Language Processing (NLP) in the form of Transformers (Vaswani et al. 2017) based architectures like BERT (Devlin et al. 2018), have significantly pushed the boundaries of NLP capabilities. There is an increasing trend of training large models on domain-specific data like BioBERT (Lee et al. 2019), and these methods have proven to achieve state-of-the-art (SOTA) results for document understanding and named entity recognition (NER). However, since these methods require significant computational resources during both training and inferring, it becomes impractical to apply them over large quantities of records in compute-restricted production environments.

Despite the growing interest and opportunities to process

Copyright © 2022, Association for the Advancement of Artificial Intelligence (www.aaai.org). All rights reserved.

large quantities of data, models and software frameworks that can scale to leverage compute clusters are scarce. This restricts the ability to utilize available data from social media and other mediums - such as transcripts of customer service calls with patients, or CRM notes about sales and support discussions with clinicians - to their true potential. The availability of high volume, variety, and velocity of data presents the opportunity to develop NLP solutions that outperform the existing SOTA accuracy, while also being easily scalable and computationally efficient.

The purpose of this study is to illustrate how an endto-end system, based on the Apache Spark ecosystem and comprising of novel NLP techniques, can be used to process large quantities of unstructured text to mine ADRs. This system has been implemented on a production-ready, widely deployed, and natively scalable library, thus capable of processing millions of records, in either batch or streaming modes. The unified NLP pipeline includes new models for the three required sub-tasks: classifying text to decide if it is an indication of an ADR, recognizing named entities for reactions and drugs, and linking adverse events with drugs. Following are the novel contributions of this paper:

- The first scalable end-to-end system for mining ADR's from unstructured text, including Document Classification, Named Entity Recognition, and Relation Extraction Models within a unified NLP pipeline.
- New NER model for extracting reactions and drugs, whose accuracy outperforms previous SOTA models on public datasets for this task.
- New Relation Extraction models for linking reactions and drugs, which outperform previous SOTA models when trained with additional data that was annotated by clinicians as part of this effort.
- New text classification model for deciding if a piece of text reports an ADR, whose accuracy outperforms previous SOTA models.
- Studying the utility of using non-contextual lightweight embeddings (Mikolov et al. 2013) like GloVe (Pennington, Socher, and Manning 2014) instead of memoryintensive contextual embeddings like BioBERT for these tasks, by comparing training times and accuracy improvements.
- Detailed analysis of all the solution components and datasets, explaining how its modular structure can be customized to different data sources and runtimes.

Related Work

The extraction of ADRs from unstructured text has received growing attention in the past few years due to wide-spread adoption of Electronic Medical Records (EMR), and everincreasing number of users on social media who share their experiences. Existing work comprises of significant contributions in both, novelty in information extraction methodologies, as well as availability of relevant pre-annotated datasets containing annotations for a variety of subtasks.

The problem of ADR extraction gained visibility with the introduction of challenges like Social Media Mining for Healthcare (SMM4H) (Weissenbacher and Gonzalez-Hernandez 2019) and National Clinical NLP Challenges (n2c2) (Henry et al. 2020), which provide pre-annotated datasets for researchers to compete on. Other significant contributions for data collection include (Gurulingappa et al. 2012) which used the Pubmed corpus to develop the ADE corpus benchmark dataset, covering Classification, NER, and RE annotations for extracting and relating ADRs and drugs respectively. Another work (Karimi et al. 2015) produced an NER dataset (CADEC) by collecting and annotating reviews and comments from forums.

Identification of text containing ADRs is formulated as a text classification problem for which different techniques have been applied. (Huynh et al. 2016) used different variations of Convolutional Neural Network (CNN) (e.g., CNN, CRNN, CNNA) to identify tweets containing ADRs on the twitter dataset. More elaborate techniques like fine-tuning of BERT models have been applied for text classification as well (Kayastha, Gupta, and Bhattacharyya 2021).

A standard method of formulating the extraction of drugs and ADR mentions is NER, for which, a number of architectures have been proposed. One of the classical approach is to use a BiLSTM (Graves and Schmidhuber 2005) architecture with Conditional Random Fields (CRF) as used by (Stanovsky, Gruhl, and Mendes 2017). This method is a shallow network that relies on word embeddings and part of speech tags to classify each token to extract ADR mentions. (Ge et al. 2020) also added character level embeddings to the same architecture to incorporate spelling features, and enriched the training dataset by annotating additional data from DBpedia to achieve SOTA results on the CADEC dataset, demonstrating the benefits of using additional data. Similar to our approach, they also built an extensive training framework over multiple nodes.

Relating ADR mentions with the drugs is formulated as a relation extraction (RE) task, which comprises of creation and classification of relations between entities (Haq, Kocaman, and Talby 2021). Classical RE methods like (Fundel, Küffner, and Zimmer 2006) use lexical rules based on dependency parsing tree of the document. The introduction of transformer allowed for more context-aware solutions like feeding entity spans and document to transformers to predict relations (Soares et al. 2019). Recently, more elaborate approaches like joint learning of both NER and RE have proved to be more beneficial. For example, (Crone 2020) used a single base network to generate joint features, while using separate BiRNN layers for both NER and RE, and creating skip connections between the NER and RE BiRNN layers to achieve SOTA performance on RE.

While existing work has focused on pushing the boundaries for accuracy, little work is done to build a framework that can process large quantities of data from social media with accuracy. To achieve this, we develop separate architectures for all three tasks, and place them in a single pipeline, allowing us to maintain a modular structure to develop and test each component separately, while sharing common components (e.g., tokenization and embedding generation) for scalability.

Approach

We divide the problem into three main tasks; Document Classification, Named Entity Recognition and Relation Extraction, and draw distinct solutions for each one of them for scalability. Since NER plays the most important role of identifying entity spans, we place all components in a single pipeline for an end-to-end solution. Figure 1 explains the complete pipeline using Apache Spark framework.

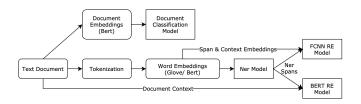


Figure 1: Overview of the complete architecture. All the components are sequentially placed in a single pipeline. Arrows represent output of one stage as input to the next stage.

As illustrated in the system diagram in Figure 1, Relation Extraction is heavily dependent on the NER model, as the latter provides relevant entity chunks which form basic inputs of the RE model. Since NER requires token level embeddings, we test with different types of embeddings; namely GLoVe (Pennington, Socher, and Manning 2014) and BERT (Devlin et al. 2018) based embeddings. This modular approach helps us keep the NER and RE architecture static while experimenting with different embedding types to analyse accuracy and performance differences. Given the nature of the data, we trained 200-dimension GLoVe embeddings on Pubmed and MIMIC datasets. For BERT embeddings we utilize the work by (Lee et al. 2019), namely BioBERT. In general, BERT embeddings provide more useful information due to being context-aware and better handling of out of vocabulary (OOV) tokens.

Classification

To be able to process large volume of data, the text classification model needs to be scalable, and accurate, as it is used to filter out documents, reviews, and tweets that do not contain any indication of adverse event. To achieve this, we use a FCNN model that does not require hand-crafted features, and relies on a single embedding vector for classification. Given the conversational nature of social media text, we can utilise the entire document to get efficient embeddings (with little text clipping in case of BioBERT embeddings) that we directly feed to the classifier model. Since there is only a single feature vector as input to the model, we test multiple embedding techniques to analyse performance.

Named Entity Recognition

To extract ADR and other entities from text, we use our class-leading NER architecture, called BiLSTM-CNN-Char. We build our NER model by taking the work of (Chiu and Nichols 2015) as the base model, and made a few changes in the architecture according to our testing; removing lexical features like POS tags, and introducing new character

level features. We used 1D convolution layer comprising of 25 filters having kernel size 3 to generate token feature maps that encapsulate information like spelling and casing. These additional features proved highly useful while dealing with spelling mistakes, as well as out-of-vocabulary tokens. We also updated the architecture by using BlockFused-LSTM cells in our implementation for increased speed. Figure 2 explains the architecture of our NER model.

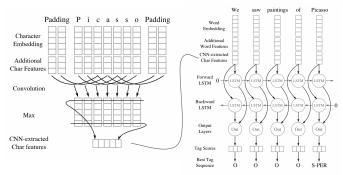


Figure 2: Proposed NER architecture, as explained in (Kocaman and Talby 2020).

Relation Extraction

We treat Relation Extraction (RE) as a binary classification problem where each example is a pair of drug and ADR mentions in a given context, and develop two novel solutions; the first one comprising of a simpler FCNN architecture for speed, and the second one based on the BioBERT architecture for accuracy. We experiment both approaches and compare their results.

For our first RE solution we rely on entity spans and types identified by the NER model to develop distinct features to feed to an FCNN for classification. At first we generate pairs of adverse event and drug entities, and then generate custom features for each pair. These features include semantic similarity of the entities, syntactic distance of the two entities, dependency structure of the entire document, embedding vectors of the entity spans, as well as embedding vectors for 100 tokens within the vicinity of each entity. Figure 3 explains our model architecture in detail. We then concatenate these features and feed them to fully connected layers with leaky relu activation. We also use batch normalisation after each affine transformation before feeding to the final softmax layer with cross-entropy loss function. We use softmax cross-entropy instead of binary cross-entropy loss to keep the architecture flexible for scaling on datasets having multiple relation types.

Our second solution focuses on a higher accuracy, as well as exploration of relations across long documents, and is based on (Soares et al. 2019). In our experiment we take checkpoints from the BioBERT model and train an end-toend model for relation extraction. Similar to our first solution, we rely on entity spans and use the entire document as context string while training the model. The original paper used sequence length of 128 tokens for the context string,

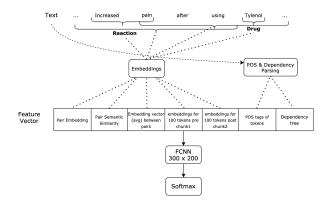


Figure 3: Overview of the first Relation Extraction model. All the features are vertically stacked in a single feature vector. The feature vector is kept dynamic with additional padding for compatibility across different embedding sizes, and complex dependency structures.

which we keep constant, and instead experiment with the context string, additional data, and fine-tuning techniques.

Experimental Setup

Datasets

We test our models on three benchmark datasets; SMM4H NER challenge (Weissenbacher and Gonzalez-Hernandez 2019), ADE Corpus (Gurulingappa et al. 2012) and CADEC (Karimi et al. 2015). The SMM4H NER challenge is a yearly challenge based on annotated twitter data. As this dataset is entirely based on tweets, it forms an ideal testing bed to test our model's performance on real world data. The ADE Corpus dataset is a benchmark dataset for classification, NER and RE tasks, while the CADEC dataset is primarily used for classification and NER benchmarks only. Keeping consistency with existing work, as well as aligning with our primary goal of extracting ADRs and related drugs, we keep two entities in all datasets; ADE and Drug. Details of the NER datasets can be found in Table 1

Dataset	# Sentence	# Token	# Entity tags
ADE Corpus	4272	86865	ADE: 12264 Drug: 5544
CADEC	7597	121656	ADE: 15903 Drug: 2032
SMM4H	2253	42175	ADE: 3575 Drug: 1586

Table 1: Statistics of the benchmark NER datasets.

Since we treat the RE problem as binary classification, we need positive relations as well as negative relations to train the model. Positive relations are defined if the drug and reaction entities are related in the context, while negative relations comprise of drugs that are not responsible for a particular reaction. This relation can be formulated as below:

P(Drug|ADE)

From the ADE dataset, we can sample negative relations by subtracting annotated drug-reaction pairs from all drugreaction pairs in the same document. Table 2 shows data distribution of the standard and enriched RE datasets.

Dataset	# Positive Rel.	# Negative Rel.
ADE Corpus	6821	183
ADE with n2c2	12929	8935

Table 2: Statistics of the RE datasets used to train and validate the models. ADE Corpus is the standard dataset, which is then enriched with n2c2 data for more robust performance.

The standard ADE Corpus does not have sufficient negative relations, raising the issue of class imbalance. To address this, we sampled and annotated 2000 notes from 2018 n2c2 shared task on ADE and medication extraction in EHRs dataset (Henry et al. 2020), to create a supplementary dataset for relations. We keep the same entities (i.e., Drug and ADE) while annotating to align with our benchmark datasets. Also, to keep human bias at a minimum, we don't annotate entity spans; rather we use existing NER annotations to generate a dataset comprising of Drug and ADE pairs, and only classify each relation based on their context.

Following previous work, we evaluate the models using 10-fold cross validation, and report macro and micro averaged precision, recall, and F1 scores. Exact experimental and evaluation settings for each stage are described below.

Experiments

- Keeping the Classification model architecture constant, we test two methods of embedding generation; For the first experiment we generated token level GLoVe and BioBERT embeddings for each token and averaged them to generate document embedding. This method did not produce accurate embeddings, resulting in lower F1 scores. Our second experiment utilised Sentence Bert Embeddings (Reimers and Gurevych 2019) trained on the Pubmed dataset, namely Sentence BioBERT, which we further pretrained on the MedNLI dataset (Shivade 2019) for better performance. We thoroughly test the performance of each embedding generation approach, and report the findings in Table 3.
- For the NER model we align all the datasets in the standard CoNLL format and use IOB (Inside, Outside, Beginning) tagging scheme. We tested other tagging schemes as well, like BIOES, and found IOB to be the simplest and best performing scheme. Since our NER architecture requires word embeddings, we experiment with two types of embeddings. For the GLoVe embeddings, we use our 200-dimension embeddings, and leverage BioBERT embeddings for contextual embeddings.

For thorough analysis of the NER model, we evaluate the results using both strict and relax approach. Under strict

Dataset	GLoVe (Avg.) Embeddings			BERT (Avg.) Embeddings			BERT Ser	SOTA		
Dataset	Precision	Recall	F1	Precision	Recall	F1	Precision	Recall	F1	F1
ADE	75.96 86.84	79.53 81.22	76.86 83.43	76.91 88.13	84.96 84.38	79.37 85.38	87.41 90.97	84.72 91.20	85.96 91.03	87.0
CADEC	85.29 85.99	84.24 86.10	84.71 86.0	86.50 87.38	86.11 87.43	86.30 87.40	87.13 87.78	86.32 87.86	86.69 87.79	81.5

Table 3: Classification Metrics on benchmark datasets. For each dataset, Macro and Micro averaged scores are displayed on first and second row respectively. SOTA metrics for ADE and CADEC datasets are obtained from (Huynh et al. 2016) and (Alimova and Tutubalina 2019) respectively.

		GLoVe Embeddings					BERT Embeddings					SOTA	
Dataset	Prec	ision	Re	call	F	71	Prec	ision	Re	call	F	71	F1
	strict	relax	strict	relax	strict	relax	strict	relax	strict	relax	strict	relax	
ADE	88.32 87.81	93.77 93.59	89.26 88.81	94.80 94.66	88.78 88.30	94.27 94.12	90.0 89.6	94.47 94.37	93.56 93.18	98.22 98.13	91.75 91.36	96.31 96.21	91.3
CADEC	78.14 71.87	89.04 86.36	77.14 71.67	88.01 86.13	77.62 71.75	88.50 86.23	78.53 72.38	88.63 86.14	79.03 73.64	89.32 87.66	78.76 72.99	88.95 86.88	71.9
SMM4H	81.43 83.66	90.33 91.34	72.17 71.31	78.51 77.86	76.01 76.99	83.41 84.06	78.5 79.13	86.76 87.09	75.23 74.33	82.42 81.81	76.73 76.65	84.41 84.36	67.81

Table 4: NER metrics on benchmark datasets. For each dataset, macro and micro averaged scores are displayed on first and second row respectively. SOTA metrics for ADE, CADEC, and SMM4H are obtained from (Yan et al. 2021), (Stanovsky, Gruhl, and Mendes 2017), and (Ge et al. 2020) respectively, and are macro-averaged.

Deteret		BERT		GLoVe				
Dataset	Train	Infer	F1	Train	Infer	F1		
ADE	1980s	329s	91.75	1417s	22s	88.78		
CADEC	2475s	351s	78.76	1929s	26s	77.62		
SMM4H	860s	136s	76.73	635s	11s	76.01		

Table 5: Training and inference time (in seconds) taken by the NER model on each dataset using different token embeddings with respect to overal performance on test set. Epoch count was kept constant for all datasets while training. The experiment was performed on an 8-core machine having 64gb memory.

evaluation a label is considered as correct if the starting and ending tags exactly match with the gold labels, while under relax evaluation only an overlap between annotations is considered. Consequently, the 'O' tag is not included in the calculation. Hyperparameter values, and training code is explained in Appendix A & B.

• For training RE models, we use standard NER spans and binary labels. For our base RE model we use 200dimensional token-level GLoVe embeddings - the same embeddings we use for our base NER model.

For our BERT based RE model, we don't use any explicit embeddings as the BERT model is trained in an end-toend fashion. We do specify details of entity spans like starting, ending indices, entity types, and the context in between. The context is generally the entire document, but since the model architecture has a 128 token limit, we create context text by taking text in between the entities, and found this method to be more accurate.

We also test a hypothesis that fine-tuning BioBERT model on similar Relation Extraction tasks would increase the overall performance on the benchmark datasets. To test this hypothesis, we train an end-to-end RE model on Disease and Drug datasets like the 2010 i2b2 challenge (Uzuner et al. 2011) and saved it. We then use the same weights while discarding the final layers, and retrain the model on the benchmark dataset. Since the base model is trained on a similar taxonomy, the convergence was much faster, while being less prone to overfitting.

For Hyperparameter tuning we utilize the development set and use random search. Exact hyperparameter values, and the search space for all the models can be found in Appendix A.

Results

Despite using a shallow architecture for classification, we achieved metrics that are on-par with SOTA metrics by using more accurate Sentence Bert Embeddings, as shown in Table 3. While the performance difference between BioBERT and GLoVe embeddings is minor on the CADEC dataset, the difference is more prominent on the ADE dataset. This is primarily because of the complex intrinsic nature of biomed-

Detect	Base ((FCNN) I	RE	BI	SOTA		
Dataset	Precision	Recall	F1	Precision	Recall	F1	F1
ADE Corpus	69.11	86.22	74.70	81.31	79.03	80.10	83.74
ADE Enriched with n2c2	89.01	89.44	89.22	89.19	90.93	90.02	

Table 6: Relation Extraction performance on the ADE benchmark dataset. The test set was kept standard for a fair comparison, and all scores are macro-averaged due to high class imbalance. SOTA metrics for RE on ADE corpus as reported by (Crone 2020)

Document	Class	ADE Entity	Drug Entity	relation
I feel a bit drowsy & have a little blurred vision after taking insulin.	ADE	drowsy	insulin	Positive
I feel a bit drowsy & have a fittle bruffed vision after taking filsunit.	ADL	blurred vision	insulin	Positive
Quite fluvestatin sous me gromme but limiter suite mel	ADE	cramps	fluvastatin	Positive
@yho fluvastatin gave me cramps, but lipitor suits me!	ADE	cramps	lipitor	Negative
I just took advil and haven't had any gastric problems so far.	NEG	-	-	-

Table 7: Full pipeline results on sample texts. Documents having indication for ADR are classified as ADE, while positive relations represent causality between two entities (Drug and ADE). The last example is classified as negative - meaning it does not contain any ADE indication, so we don't process it further.

ical text, where averaging token (GLoVe) embeddings does not efficiently capture the context of complex sentence structures.

Our NER architecture acheives new SOTA metrics on SMM4H, ADE, and CADEC NER datasets using contextual BioBERT embeddings as shown in Table 4. Since the NER model was kept constant during the experiment, and we tuned the hyper parameters for each experiment, the performance difference between embedding types can be attributed to the word embeddings alone. Being able to incorporate contextual information with attention mechanism, BioBERT embeddings peformed better than non-contextual GLoVe embeddings. However, it is worth noticing that the performance difference between the two is in a margin of 1-2%, proving that domain specific GLoVe embeddings can provide comparable performance while requiring significantly less memory and computational resources. Table 5 provides side-by-side comparison of time and accuracy differences while using different embedding types. On average, the GLoVe embeddings are 30% faster compared to BioBERT embeddings during training, and more than 5x faster during inference, while being on-par in terms of f1 score.

Our RE solutions perform on-par with existing SOTA systems, while being scalable and requiring less memory to train and test. The introduction of the extra data greatly improved results, enabling us to achieve SOTA on benchmark datasets as shown in Table 6. While the more heavy BioBERT model outperformed our proposed RE model on the limited and imbalanced ADE dataset, the performance difference becomes diminutive when more data is added to the training data.

Sample output and visualization of NER and RE results can be seen in Table 7 and Figure 4.

Conclusion

Despite the growing need and explosion of useful data for pharmacovigilance, there is a severe deficiency of production-ready NLP systems that can process millions of records while being accurate and versatile.

In this study we address the problem by introducing novel solutions for Classification, NER, and RE while leveraging the Spark ecosystem and contemplating on accuracy, scalability, and versatility. For which we explain how we build a modular structure comprising of different embedding types, a classification and NER model, and two approaches for RE. We trained custom GLoVe embeddings model on domain-specific dataset, and compare its performance to SOTA BioBERT embeddings. We show through extensive testing that our text classification model, for deciding if a conversation includes an ADR, obtains new state-of-the-art accuracy on the CADEC dataset (86.69% F1 score). Our proposed NER architecture achieves SOTA results on multiple benchmark datasets. Namely, our proposed NER models obtain new state-of-the-art accuracy for ADR and Drug entity extraction on the ADE, CADEC, and SMM4H benchmark datasets (91.75%, 78.76%, and 83.41% F1 scores respectively). Then we explain two different architectures for RE, one based on BioBERT while the other utilizing crafted features over a FCNN, test them individually, and show that a simpler RE architecture with bespoke features performed on-par with more sophisticated BERT solution. To improve our RE model, we built a new dataset by manual annotations, and achieved higher metrics on the RE test datasets.

Furthermore, we performed speed benchmarks to compare efficiency of two distinct embedding generation models to determine the ideal choice for deploying such solutions to process large quantities of data. In general, most pharmaceutical companies run on-premise servers which are geared towards general computation and do not utilise hardware acceleration like GPUs for running heavy models; In such cases where infrastructure is not mature enough to

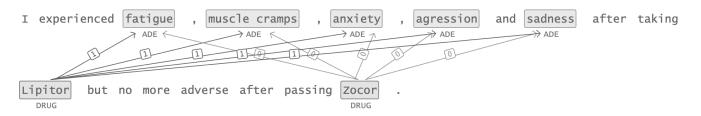


Figure 4: Visualization of Entity Recognition and Relation Extraction results on a sample text. 1 denotes positive relation and 0 denotes negative relation (not related).

handle heavy models, lightweight glove-based models are a compelling alternative to BERT-based models, as they offer comparable performance while being memory and CPU efficient.

Finally, we implement all these algorithms in Apache Spark ecosystem for scalability, and shipped in a production grade NLP library: Spark NLP.

A. Hyperparameter Settings

The following parameters provided best results on the **classification** development set (values within the parenthesis represent the parameter ranges tested):

- Dropout rate: 0.2 (0.2, 0.7)
- Batch size: 8 (4, 256)
- Learning rate: 0.0003 (0.01, 0.0003)
- Epoch: 25-30 (10, 100)
- Optimizer: Adam
- Learning rate decay coefficient (po) (real learning rate = lr / (1 + po * epoch) : 0.005 (0.001, 0.01))

The following parameters provided best results on the **NER** development set (Values within the parenthesis represent the parameter ranges tested):

- LSTM state size: 200 (200, 250)
- Dropout rate: 0.5 (0.3, 0.7)
- Batch size: 8 (4, 256)
- Learning rate: 0.001 (0.01, 0.0003)
- Epoch: 25-35 (10, 100)
- Optimizer: Adam
- Learning rate decay coefficient (po) (real learning rate = lr / (1 + po * epoch) Smith [2018] : 0.005 (0.001, 0.01))

The following parameters provided best results on the **RE** development set (Values within the parenthesis represent the parameter ranges tested):

- Dropout rate: 0.5 (0.3, 0.7)
- Batch size: 8 (4, 256)
- Learning rate: 0.0001 (0.01, 0.0003)
- Epoch: 4-BERT (1-10), 50-FCNN (10-100)

B. Training Code

Code for training an RE model is provided as a google colab notebook (JSL 2021).

References

Alimova, I.; and Tutubalina, E. 2019. Entity-Level Classification of Adverse Drug Reaction: A Comparative Analysis of Neural Network Models. *Programming and Computer Software*, 45: 439–447.

Bollegala, D.; Maskell, S.; Sloane, R.; Hajne, J.; Pirmohamed, M.; et al. 2018. Causality patterns for detecting adverse drug reactions from social media: text mining approach. *JMIR public health and surveillance*, 4(2): e8214.

Chiu, J. P. C.; and Nichols, E. 2015. Named Entity Recognition with Bidirectional LSTM-CNNs. *CoRR*, abs/1511.08308.

Cinelli, M.; Quattrociocchi, W.; Galeazzi, A.; Valensise, C. M.; Brugnoli, E.; Schmidt, A. L.; Zola, P.; Zollo, F.; and Scala, A. 2020. The COVID-19 social media infodemic. *Scientific Reports*, 10(1): 1–10.

Crone, P. 2020. Deeper Task-Specificity Improves Joint Entity and Relation Extraction. *CoRR*, abs/2002.06424.

Devlin, J.; Chang, M.; Lee, K.; and Toutanova, K. 2018. BERT: Pre-training of Deep Bidirectional Transformers for Language Understanding. *CoRR*, abs/1810.04805.

Fundel, K.; Küffner, R.; and Zimmer, R. 2006. RelEx—Relation extraction using dependency parse trees. *Bioinformatics*, 23(3): 365–371.

Ge, S.; Wu, F.; Wu, C.; Qi, T.; Huang, Y.; and Xie, X. 2020. FedNER: Privacy-preserving Medical Named Entity Recognition with Federated Learning. *CoRR*, abs/2003.09288.

Giacomini, K. M.; Krauss, R. M.; Roden, D. M.; Eichelbaum, M.; Hayden, M. R.; and Nakamura, Y. 2007. When good drugs go bad. *Nature*, 446(7139): 975–977.

Graves, A.; and Schmidhuber, J. 2005. Framewise phoneme classification with bidirectional LSTM and other neural network architectures. *Neural Networks*, 18(5): 602–610. IJCNN 2005.

Gurulingappa, H.; Rajput, A. M.; Roberts, A.; Fluck, J.; Hofmann-Apitius, M.; and Toldo, L. 2012. Development of a benchmark corpus to support the automatic extraction of drug-related adverse effects from medical case reports. *Journal of Biomedical Informatics*, 45(5): 885–892. Text Mining and Natural Language Processing in Pharmacogenomics.

Haq, H. U.; Kocaman, V.; and Talby, D. 2021. Deeper Clinical Document Understanding Using Relation Extraction. arXiv:2112.13259. Hazell, L.; and Shakir, S. A. 2006. Under-reporting of adverse drug reactions. *Drug safety*, 29(5): 385–396.

Henry, S.; Buchan, K.; Filannino, M.; Stubbs, A.; and Uzuner, O. 2020. 2018 n2c2 shared task on adverse drug events and medication extraction in electronic health records. *Journal of the American Medical Informatics Association*, 27(1): 3–12.

Huynh, T.; He, Y.; Willis, A.; and Rueger, S. 2016. Adverse Drug Reaction Classification With Deep Neural Networks. In *Proceedings of COLING 2016, the 26th International Conference on Computational Linguistics: Technical Papers*, 877–887. Osaka, Japan: The COLING 2016 Organizing Committee.

JSL. 2021. Training Code for RE. https: //github.com/JohnSnowLabs/spark-nlp-workshop/blob/ master/tutorials/Certification_Trainings/Healthcare/10.3.

Clinical_RE_SparkNLP_Paper_Reproduce.ipynb. Accessed: 2021-12-23.

Karimi, S.; Metke-Jimenez, A.; Kemp, M.; and Wang, C. 2015. CADEC: A corpus of adverse drug event annotations. *Journal of Biomedical Informatics*, 55: 73–81.

Kayastha, T.; Gupta, P.; and Bhattacharyya, P. 2021. BERT based Adverse Drug Effect Tweet Classification. In *Proceedings of the Sixth Social Media Mining for Health (#SMM4H) Workshop and Shared Task*, 88–90. Mexico City, Mexico: Association for Computational Linguistics.

Kocaman, V.; and Talby, D. 2020. Biomedical Named Entity Recognition at Scale. *CoRR*, abs/2011.06315.

Leaman, R.; Wojtulewicz, L.; Sullivan, R.; Skariah, A.; Yang, J.; and Gonzalez, G. 2010. Towards internet-age pharmacovigilance: extracting adverse drug reactions from user posts in health-related social networks. In *Proceedings of the* 2010 workshop on biomedical natural language processing, 117–125.

Lee, J.; Yoon, W.; Kim, S.; Kim, D.; Kim, S.; So, C. H.; and Kang, J. 2019. BioBERT: a pre-trained biomedical language representation model for biomedical text mining. *CoRR*, abs/1901.08746.

Mammì, M.; Citraro, R.; Torcasio, G.; Cusato, G.; Palleria, C.; and di Paola, E. D. 2013. Pharmacovigilance in pharmaceutical companies: An overview. *Journal of pharmacology* & *pharmacotherapeutics*, 4(Suppl1): S33.

Mikolov, T.; Chen, K.; Corrado, G.; and Dean, J. 2013. Efficient Estimation of Word Representations in Vector Space. In Bengio, Y.; and LeCun, Y., eds., *1st International Conference on Learning Representations, ICLR 2013, Scottsdale, Arizona, USA, May 2-4, 2013, Workshop Track Proceedings.* Pennington, J.; Socher, R.; and Manning, C. 2014. GloVe: Global Vectors for Word Representation. In *Proceedings of the 2014 Conference on Empirical Methods in Natural Language Processing (EMNLP)*, 1532–1543. Doha, Qatar: Association for Computational Linguistics.

Reimers, N.; and Gurevych, I. 2019. Sentence-BERT: Sentence Embeddings using Siamese BERT-Networks. *CoRR*, abs/1908.10084.

Shivade, C. 2019. Mednli-a natural language inference dataset for the clinical domain.

Sloane, R.; Osanlou, O.; Lewis, D.; Bollegala, D.; Maskell, S.; and Pirmohamed, M. 2015. Social media and pharmacovigilance: a review of the opportunities and challenges. *British journal of clinical pharmacology*, 80(4): 910–920.

Soares, L. B.; FitzGerald, N.; Ling, J.; and Kwiatkowski, T. 2019. Matching the Blanks: Distributional Similarity for Relation Learning. *CoRR*, abs/1906.03158.

Stanovsky, G.; Gruhl, D.; and Mendes, P. 2017. Recognizing Mentions of Adverse Drug Reaction in Social Media Using Knowledge-Infused Recurrent Models. In *Proceedings of the 15th Conference of the European Chapter of the Association for Computational Linguistics: Volume 1, Long Papers*, 142–151. Valencia, Spain: Association for Computational Linguistics.

Uzuner, Ö.; South, B. R.; Shen, S.; and DuVall, S. L. 2011. 2010 i2b2/VA challenge on concepts, assertions, and relations in clinical text. *Journal of the American Medical Informatics Association*, 18(5): 552–556.

van Der Hooft, C. S.; Sturkenboom, M. C.; van Grootheest, K.; Kingma, H. J.; and Stricker, B. H. C. 2006. Adverse drug reaction-related hospitalisations. *Drug safety*, 29(2): 161–168.

Vaswani, A.; Shazeer, N.; Parmar, N.; Uszkoreit, J.; Jones, L.; Gomez, A. N.; Kaiser, L.; and Polosukhin, I. 2017. Attention Is All You Need. *CoRR*, abs/1706.03762.

Weissenbacher, D.; and Gonzalez-Hernandez, G., eds. 2019. *Proceedings of the Fourth Social Media Mining for Health Applications (#SMM4H) Workshop & Shared Task.* Florence, Italy: Association for Computational Linguistics.

Yan, Z.; Zhang, C.; Fu, J.; Zhang, Q.; and Wei, Z. 2021. A Partition Filter Network for Joint Entity and Relation Extraction. arXiv:2108.12202.