Maxwell's equations for a mechano-driven, shape-deformable, chargedmedia system, slowly moving at an arbitrary velocity field v(r, t)

Zhong Lin Wang*

1. Beijing Institute of Nanoenergy and Nanosystems, Chinese Academy of Sciences, Beijing 101400, P. R. China

2. School of Materials Science and Engineering, Georgia Institute of Technology, Atlanta, Georgia 30332-0245, USA.

* Corresponding author: <u>zhong.wang@mse.gatech.edu</u>

Abstract

The differential form of the Maxwell's equations was first derived based on an assumption that the media are stationary, which is the foundation for describing the electro-magnetic coupling behavior of a system. For a general case in which the medium has a time-dependent volume, shape and boundary and may move at an arbitrary velocity field v(r, t) and along a general trajectory, we derived the *Maxwell's equations for a mechano-driven slow-moving media system* directly starting from their integral forms, which should be accurate enough for describing the coupling among mechano-electromagnetic interactions of a general system in practice. Our key point is from the integral expressions of the four physics laws by describing all of the fields, the space and the time in the frame where the observation is done. The equations should be applicable to not only moving charged solid and soft media, but also charged fluid/liquid media, e.g., fluid electrodynamics. General strategies for solving the Maxwell's equations for mechano-driven slowing moving medium are presented using the perturbation theory both in time and frequency spaces.

Keywords: Maxwell's equations for mechano-driven slow-moving media, Galilean electromagnetism, triboelectric nanogenerators,

1. Introduction

Maxwell's equations are probably the #1 equations for the field of physics, which have huge importance in both fundamental science and practical technologies [1]. Starting from experimentally observed physics laws, such as Lenz's law and Ampere's law, the exact mathematical expressions of them are given in differential form with proper boundary conditions. Although the most commonly used Maxwell's equations are for media with fixed volumes, boundaries and at stationary, such an assumption is rarely mentioned in text book, such as Jackson's book on "*Classical Electrodynamics*" [2], so that generations of students and scientists do not aware the preconditions under which the Maxwell's equations in differential forms were derived. Therefore, we always believe in mind that Maxwell's equations should be applicable to any case in electrodynamics.

Historically, Maxwell first added into the induction equation the term that described the induction due to the motion of the medium in 1865 [3]. Later, Hertz systematically extended Maxwell's theory for moving media in 1890 [4], but his equations were valid only for conductors and needed to be expanded on the cases of dielectrics and empty space. Minkowski derived electrodynamic equations for moving media using the principle of relativity in 1908 [5]. Then, the development of electrodynamics for moving media was rather slow due to the appearance of theory of relativity.

In the last 50 years, the interest on the study of electrodynamics of moving media has been revived from time to time [6, 7]. There are a number of studies about the Maxwell's equations for slow-moving media/bodies ($v \ll c$) with a focus on the scattering, reflection and transmission of electromagnetic waves from moving media [8, 9,10, 11]. The pioneer work of Le Belllac and Levy-Leblond started the work on Galilean Electromagnetism [12]. A comprehensive review on the topic has been given by Rousseaux on the electromagnetism theory developed under Galilean transformation [13], who concluded: "Galilean Electromagnetism is not an alternative to Special Relativity but is precisely its low-velocity limit in Classical Electromagnetism", establishing the validity of the approach toward engineering and physics applications. This work also sets the foundation for our following work.

Most of the existing work assumes that the moving velocity of the media is a constant and along a straight line, especially for special relativity. For a medium that moves along a complex trajectory, there is no simple approach of using Lorentz transformation! Starting from the integral forms of the four physics laws, we have systematically studied the Maxwell's equations for a media that has a fixed boundary and volume and is moving at a slow-speed as a *solid translation* [14], which means that the

moving velocity v(t), including both direction and amplitude, is time-dependent but spaceindependent, e.g., a solid translation along an arbitrary trajectory. General theories, associated analytical solutions as well as potential applications have been developed for the expanded Maxwell's equations. Although our derivation was based on the conditions assumed for Galilean transformation (note: Galilean transformation is for a medium that moves at a constant velocity along a straight line trajectory), the validity of the approach has been examined under various conditions. It is this work that has inspired new interest in the field. An alternative equivalent (traveling wave-like) description of Maxwell's equations is derived in [15], which can reduce to the (extended) Hertz-form equations from non-relativistic (low speed) expansion, which are for the fields in the Lab frame but use the coordination in the co-moving frame r'. Possible superluminal behavior in the media will not cause inconsistency because only the leading terms in the non-relativistic expansion are included in the Hertz (and extended Hertz) equations. The superluminal behavior will not emerge if all terms in the nonrelativistic expansion are taken into account. Li et al. [16] have proven that, from the viewpoint of different reference frames, the results of Ref [14] are valid, especially when there are many moving media with different speeds, redefining the physical quantities of different co-moving frame to Lab one will simplify the solving process greatly. So, Li et al. concluded that our work of Ref [14] is really valuable in practical applications such as triboelectric nanogenerators. Sheng et al. [17] have made a systematic description on the low-speed limit of Lorentz transformed Maxwell's equations starting from the field theory, and they have pointed out that the following condition is also required in order to reach the results derived by Wang [14]: $|\nabla \cdot F| \gg \frac{1}{c^2} | v \cdot \frac{\partial}{\partial t} F|$ for F = B or D, or $|\nabla \times F| \gg \frac{1}{c^2} | v \cdot \frac{\partial}{\partial t} F|$ $\frac{1}{c^2} | \boldsymbol{v} \times \frac{\partial}{\partial t} \boldsymbol{F} |$ for $\boldsymbol{F} = \boldsymbol{E}$ or \boldsymbol{H} . Such condition can be simply stated as that the wave number of the field **F** satisfies $k >> \frac{v}{c\lambda}$, where λ is the wavelength of the field and v is the moving velocity of the media.

The theory under special relativity can be used to derive the electrodynamics of moving media for a general case, but it may have following technical and even mathematical difficulties. First, special relativity works if the moving speed of the media is a constant and the movement is along a straight line, which cannot be easily expanded to cases that the moving velocity is a space and time dependent function, so that the theory may lack of generality. In fact, for varying moving speed cases, there is no simple mathematical expression regarding to Lorentz or Galilean transformation! Secondly, under the assumption of $v \ll c$, Galilean transformation can be an effective and accurate approach for describing the electromagnetic behaviors for applied physics and engineering, as concluded by Rousseaux [1313]. These are the considerations being made when we made the first step of the theory for expanded Maxwell's equations [14], which is now more precisely called *Maxwell's equations for mechano-driven slowing-moving media*. In the previous work, we assumed that the moving velocity of the media is a solid translation, which means v(t), the moving velocity and direction depend only on time but not on space coordination.

In this paper, we derive the Maxwell's equations for a case in which the media have a timedependent shapes, volumes and boundaries, and more importantly, the movement of the media is described by a velocity field that is time and space dependent, v(r, t). The only required condition is that the moving speed is much less than the speed of light ($v \ll c$). Such a generalization of the Maxwell's equations will cover the cases in which the media has a non-constant moving velocity, but also the cases of moving charged liquid, fluid or soft charged media system, making it possible to study the electrodynamics of a fluid/liquid matter. Mathematical approaches are proposed for solving the received equations.

2. General theory

The traditional approach in field theory of electrodynamics is to derive the Maxwell's equations for stationary medium in Lab frame starting from their integral forms, which are the direct expressions of the four physics laws (see Eqs. (1a-d)). Then, the equations for a moving medium are derived based on Lorentz transformation from the co-moving frame to the Lab frame as described by special relativity, which assumes that the speed of light in vacuum is a constant in any reference frame and the covariance of the Maxwell's equations in all frames (Fig. 1a). Here, instead of using mathematical transformation between the Lab frame and the co-moving frame, we directly derive the expanded Maxwell's equations from the integral forms of the four physics laws with considering the movement of the medium at the first place. Such derivation may not preserve the Lorentz covariance of the Maxwell's equations, but could be much easier and friendly for practical applications.

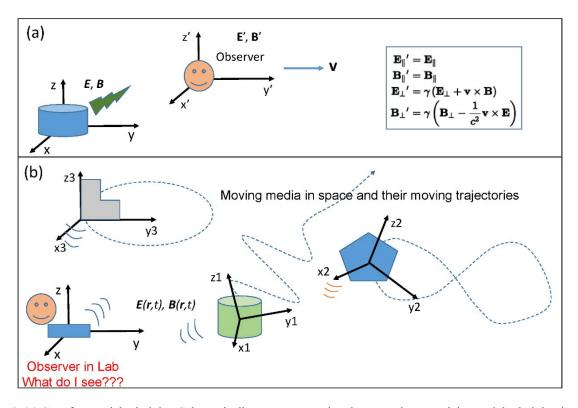


Figure 1. (a) Case for special relativity: Schematic diagram representing the general approach in special relativity, in which the fields observed by an observer who is moving at a constant velocity v about the fields (\mathbf{E}', \mathbf{B}') that was first generated in the Lab frame (\mathbf{E}, \mathbf{B}). The Lorentz transformed relationships between the fields in the two reference frame in parallel to \mathbf{v} and perpendicular to \mathbf{v} are inset. (b) Mechano-driven moving media system: A general case in which the observer is on the ground frame (called Lab frame), with several media moving at complex velocities along various trajectories as represented by the dashed lines. The medium can translate, rotate, expand and even split. The co-moving frames for the media are: (x1, y1, z1), (x2, y2, z2), (x3, y3, z3). In such a case, the Lorentz transformation for special relativity cannot be easily applied, and the only realistic approach is to *express all of the fields in the frame where the observation is done (Lab frame) and all of the fields are expressed in the variables in the same frame.*

The system we are dealing with is much more complex than that in special relativity. In special relativity (Fig. 1a), in which the observer is assumed to move at a constant velocity v. In reality, we are dealing with many objects/media that move at a time-dependent velocity and their trajectories can be complex, as schematically shown in Fig. 1b. Therefore, we must express the observed fields in the observer frame (Lab frame) for such a case, **E** and **B** are function of (x, y, z, t). More importantly, the electromagnetic event in the Lab frame can interact with those in the moving frames so that the entire system needs to be considered systematically and consistently. In such a case, the most convenient

and effective approach for describing the electromagnetic fields of the system is in the observer frame (Lab frame).

Our derivations are based on two assumptions: first, the integral forms of the four physics laws must hold (Gauss's law for electricity, Gauss's law for magnetism, Faraday's Electromagnetic induction law (Lenz law), and Ampere-Maxwell law). We start from the integral forms of the physics laws, rather than using the coordination transformation of equations, such as Lorentz transformation or Galilean transformation, both of which are for a medium that moves at a constant velocity along a straight line trajectory. Secondly, we assumed low speed limiting case with $v \ll$ c, which is an excellent approximation in engineering and technology. Our approach may be different from the official approach from relativity, but for low speed system, we anticipate that the results can be more friendly for practical applications. Importantly, for a medium that moves at a varying velocity, there is no simple mathematical expression for Galilean or Lorentz transformation to be applied to the differential equation regarding to coordination transformation.

We first start from the integral form of the Maxwell's equations that are direct results of the physics laws and are directly related to the experimentally observed physics phenomena [18]:

$$\oint_{S} D' \cdot d\mathbf{s} = \iiint_{V} \rho_{f} d\mathbf{r}$$
Gauss's law for electricity
$$(1a)$$

$$\oint_{S} B \cdot d\mathbf{s} = 0$$
Gauss's law for magnetism
$$(1b)$$

$$\oint_C \mathbf{E} \cdot d\mathbf{L} = -\frac{d}{dt} \iint_C \mathbf{B} \cdot d\mathbf{s}$$

Faraday's electromagnetic induction law (Lenz law) (1c)

$$\oint_{C} \boldsymbol{H} \cdot d\boldsymbol{L} = \iint_{C} \boldsymbol{J}_{f} \cdot d\boldsymbol{s} + \frac{d}{dt} \iint_{C} \boldsymbol{D}' \cdot d\boldsymbol{s}$$
Ampere-Maxwell law
(1d)

where the surface integrals for B and D' are for a surface that is defined by a closed loop c, and they are the magnetic flux and displacement field flux, respectively. The law of the conservation of charges is:

$$\oint_{S} J_{f} \cdot d\mathbf{s} + \frac{d}{dt} \iiint_{V} \rho_{f} d\mathbf{r} = 0$$

(2)

Please note that the sequence of time differentiation and the integral cannt be switched unless for stationary media. For following derivation, we make two important assumptions. First, the integral forms of the four physics laws Eq. (1a-d) hold for media that have varying shapes and may move in space at an arbitrary low-velocity. Secondly, all of the fields are expressed in the frame where the observation is done, and the coordination and time to be used for describing the fields are defined in this frame as well: $E(\mathbf{r}, t), B(\mathbf{r}, t), H(\mathbf{r}, t), D'(\mathbf{r}, t), \rho_f(\mathbf{r}, t), and J_f(\mathbf{r}, t)$. These assumptions are fundamental for our entire theoretical studies.

It is well known that the Lorentz transformation must be used for dealing with Maxwell's equations to warrant their Lorentz covariant, especially when the moving speed of the media is relatively high. However, in practical applications, especially about any mechanical movement on earth, the speed is much less than the speed of light. In such a case, the Galilean transformation could be very accurately used to describe the electromagnetic behavior of these objects although it is not exactly from relativity point of view [19]. Therefore, our discussion here is mainly developing technological applicable theory for moving media in the frame of classical physics.

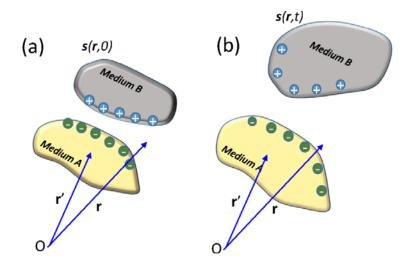


Figure 2. Schematic diagram showing a dielectric media system, in which the volume and surfaces of each is time dependent and may move at an arbitrary velocity field. (a) The media distribution at t = 0. (b) The media distribution at time *t*. The medium A can be stationary, but medium B is moving. The media can translate, rotate, expand/contraction

and even split/combine. The distribution of the electrostatic charges on the surfaces, the boundary and/or volume could also vary owing to the deformation and expansion of the medium surface, such as soft matter and even liquid.

The most important base of our approach is that *the four physics laws as stated by Eq. (la-le) hold for moving media in the same reference frame*. This is the key starting point of our following derivation. To derive the differential form of the Maxwell's equations for a moving media whose shape is time-dependent and its velocity field is time-dependent as well, v(r, t), as schematically shown in Fig. 2. *Our derivation assumes* $v \ll c$, so that the relativistic effect is ignored. For a general field vector C(r,t), and its flux through a time-dependent 3D surface defined by s(t), as illustrated in Fig. 3, is as following:

$$\Phi(t) = \iint_{s(t)} \mathcal{C}(\mathbf{r}, t) \cdot d\mathbf{s}$$
(3)

Please note that the shape, volume of the integral surface is time-dependent. Using the mathematical derivation presented in Appendix A, we have:

$$\frac{d}{dt}\Phi(t) = \frac{d}{dt}\iint_{s(t)} \boldsymbol{\mathcal{C}}(\boldsymbol{r},t) \cdot d\boldsymbol{s} = \iint_{s(t)} \{\frac{\partial}{\partial t}\boldsymbol{\mathcal{C}}(\boldsymbol{r},t) + [\nabla \cdot \boldsymbol{\mathcal{C}}(\boldsymbol{r},t)]\boldsymbol{\mathcal{v}}(\boldsymbol{r},t) - \nabla \times [\boldsymbol{\mathcal{v}}(\boldsymbol{r},t) \times \boldsymbol{\mathcal{C}}(\boldsymbol{r},t)]\} \cdot d\boldsymbol{s}$$
(4)

Equations (4) is a general mathematical equation for any vector C and medium surface, which will be used in following derivation, in which the local moving velocity v(r, t) of the medium depends on both time and space, so that it is a general function without restriction. This means that the object can translate, rotate, expand and even split.

In traditional relativity, the fields in Lab frame and in co-moving frame are derived under the Lorentz transformation by warrant the covariance of the Maxwell's equations. In our derivation, we only use one coordination system in which the observer is assumed at stationary, and the media are moving in space; by directly starting from the integral forms of the Maxwell's equations in integral form, we can express what the observer observed without using any coordination transformation, which means that *all of the fields are expressed in the observer's frame and the variables are defined*

in the same frame as well. Simply speaking, there is no simple Lorentz transform for a media that moves at an arbitrary velocity field unless one uses general relativity.

Using the mathematical identity as given in Eq. (4), applying it to Eq. (1c, 1d) and use Eq. (1a, 1b) and Stokes' s theorem, we have

$$\oint_{S} D' \cdot d\mathbf{s} = \iiint_{V} \rho_{f} d\mathbf{r}$$
(5a)
$$\oint_{S} B \cdot d\mathbf{s} = 0$$
(5b)

$$\oint_{C} (\boldsymbol{E} - \boldsymbol{\nu} \times \boldsymbol{B}) \cdot d\boldsymbol{L} = -\iint_{C} \frac{\partial}{\partial t} \boldsymbol{B} \cdot d\boldsymbol{s}$$
(5c)

$$\oint_{C} (\boldsymbol{H} + \boldsymbol{\nu} \times \boldsymbol{D}') \cdot d\boldsymbol{L} = \iint_{C} (\boldsymbol{J}_{f} + \rho_{f} \boldsymbol{\nu}) \cdot d\boldsymbol{s} + \iint_{C} \frac{\partial}{\partial t} \boldsymbol{D}' \cdot d\boldsymbol{s}$$
(5d)

Using the Stokes's theorem and divergence theorem, we can derive the expanded Maxwell's equations as:

$$\nabla \cdot \boldsymbol{D}'(\boldsymbol{r},t) = \rho_{f}(\boldsymbol{r},t) \tag{6a}$$

$$\nabla \cdot \boldsymbol{B}(\boldsymbol{r},t) = 0 \tag{6b}$$

$$\nabla \times \left[\boldsymbol{E}(\boldsymbol{r},t) - \boldsymbol{v}(\boldsymbol{r},t) \times \boldsymbol{B}(\boldsymbol{r},t) \right] = -\frac{\partial}{\partial t} \boldsymbol{B}(\boldsymbol{r},t)$$
(6c)

$$\nabla \times \left[\boldsymbol{H}(\boldsymbol{r},t) + \boldsymbol{v}(\boldsymbol{r},t) \times \boldsymbol{D}'(\boldsymbol{r},t) \right] = \boldsymbol{J}_{f}(\boldsymbol{r},t) + \rho_{f}(\boldsymbol{r},t)\boldsymbol{v}(\boldsymbol{r},t) + \frac{\partial}{\partial t}\boldsymbol{D}'(\boldsymbol{r},t)$$
(6d)

It is important to note that D' is used here to be consistent with our previous notations in [14], rather than representing in co-moving frame. The result is consistent with those derived by Lax and Nelson [9] and Kaufman [20]. Equations (7a-d) may not satisfy the Lorentz covariance, but it is most convenient to treat a general case for slowing moving media especially when the moving velocity is arbitrary and the number of media is more than two (Fig. 1b). Through the calculus calculation:

$$\frac{d}{dt} \iiint_{V} \rho_{f} d\mathbf{r} = \iiint_{V} \{ [\frac{\partial}{\partial t} \rho_{f} + \mathbf{v} \cdot \nabla \rho_{f}] d\mathbf{r} + \rho_{f} \frac{d}{dt} d\mathbf{r} \} \\
= \iiint_{V} [\frac{\partial}{\partial t} \rho_{f} + \mathbf{v} \cdot \nabla \rho_{f} + \rho_{f} \nabla \cdot \mathbf{v}] d\mathbf{r} = \iiint_{V} [\frac{\partial}{\partial t} \rho_{f} + \nabla \cdot (\mathbf{v} \rho_{f})] d\mathbf{r} \tag{7}$$

the law of charge conservation is:

$$\nabla \cdot [J_f(\boldsymbol{r},t) + \rho_f(\boldsymbol{r},t)\boldsymbol{v}(\boldsymbol{r},t)] + \frac{\partial}{\partial t}\rho_f(\boldsymbol{r},t) = 0.$$
(8)

where $\rho_f \boldsymbol{v}$ is the local current produced by the free charges moving at velocity \boldsymbol{v} .

Accordingly, from the integral Maxwell's equations Eqs. (5a-d), the boundary conditions can be derived as follows:

$$[\boldsymbol{D}_2' - \boldsymbol{D}_1'] \cdot \boldsymbol{n} = \boldsymbol{\sigma}_{\boldsymbol{f}}$$
(9a)

$$[\boldsymbol{B}_2 - \boldsymbol{B}_1] \cdot \boldsymbol{n} = 0 \tag{9b}$$

$$\boldsymbol{n} \times [\boldsymbol{E}_2 - \boldsymbol{E}_1 - \boldsymbol{\nu} \times (\boldsymbol{B}_2 - \boldsymbol{B}_1)] = 0 \tag{9c}$$

$$\boldsymbol{n} \times [\boldsymbol{H}_2 - \boldsymbol{H}_1 + \boldsymbol{\nu} \times (\boldsymbol{D}'_2 - \boldsymbol{D}'_1)] = \mathbf{K}_s + \boldsymbol{\sigma}_s \boldsymbol{\nu}_s$$
(9d)

where \boldsymbol{n} is the surface normal direction, \mathbf{K}_s is the surface current density, σ_f is the surface free charge density, and \boldsymbol{v}_s is the moving velocity of the media in parallel to the boundary.

For moving media, it is possible to have physical contact among the moving media, so that their surfaces must have electrostatic charges due to contact electrification (triboelectric effect) and/or piezoelectric effect. Thus, a variation in medium shape and/or moving medium object results in not only a local time-dependent charge density ρ_s , but also a local "virtual" electric current density due to the media movement. To account both terms, the displacement vector is expanded by adding an additional term P_s , representing the polarization owing to the pre-existing electrostatic charges on the media; a movement as driven by mechanical action results in a polarization term, so called *mechano-induced polarization*, so that the displacement vector is modified as [21]

$$\boldsymbol{D} = \boldsymbol{D}' + \boldsymbol{P}_{s} = \varepsilon_{0}\boldsymbol{E} + \boldsymbol{P} + \boldsymbol{P}_{s} = \varepsilon_{0}(1+\chi)\boldsymbol{E} + \boldsymbol{P}_{s}$$
(10)

Here, the first term $\varepsilon_0 E$ is due to the field created by the free charges, called external electric field; the polarization vector **P** is the medium polarization caused by the existence of the external electric field

E; and the added term P_s is mainly due to the existence of the surface electrostatic charges and the time variation in boundary shapes, which were first introduced in order to understand the mechanism of triboelectric nanogenerators and its output power quantification [22, 23, 24]. Therefore, Eqs. (7a-d) are expanded as:

$$\nabla \cdot \boldsymbol{D}' = \boldsymbol{\rho}_{f} - \nabla \cdot \boldsymbol{P}_{s} \tag{11a}$$

$$\nabla \cdot \boldsymbol{B} = 0 \tag{11b}$$

$$\nabla \times (\boldsymbol{E} - \boldsymbol{\nu} \times \boldsymbol{B}) = -\frac{\partial}{\partial t} \boldsymbol{B}$$
(11c)

$$\nabla \times [\boldsymbol{H} + \boldsymbol{\nu} \times (\boldsymbol{D}' + \boldsymbol{P}_{s})] = \boldsymbol{J}_{f} + \rho_{f} \boldsymbol{\nu} + \frac{\partial}{\partial t} (\boldsymbol{D}' + \boldsymbol{P}_{s})$$
(11d)

All of the quantities in Eqs. (11a-d) are function of (r, t) in the Lab frame where the observer is located as in Fig. 1b. Equations (11a-d) together with Eq. (8b) are referred as the general Maxwell's equations for shape-deformable, mechano-driven, slow-moving media at an arbitrary velocity field. The equations describe the coupling among mechanical, electrical and magnetic properties and behaviors of the system. The equations (11a-d) may not obey the Lorentz covariant, but it may be a realistic approach for applied physics and engineering.

To make the calculation converges faster, we can split the velocity field into two components: translation velocity $\boldsymbol{v}_T(t)$, and a local relative movement/rotation velocity $\boldsymbol{v}_r(r, t)$:

$$\boldsymbol{v}(\boldsymbol{r},t) = \boldsymbol{v}_T(t) + \boldsymbol{v}_r(\boldsymbol{r},t), \tag{12}$$

where the translation velocity is assumed to be position-independent but does vary with time, and it can be viewed as the moving velocity of the "center of mass" or "geometry center" of the media if any. While the relative/rotation velocity is position-dependent, which is about a local relative movement of all the components/parts around the "center of mass" for example. Eqs. (11a-d) become:

$$\nabla \cdot \boldsymbol{D}' = \boldsymbol{\rho}_{f} - \nabla \cdot \boldsymbol{P}_{s} \tag{13a}$$

$$\nabla \cdot \boldsymbol{B} = 0 \tag{13b}$$

$$\nabla \times \boldsymbol{E} = -\left(\frac{\partial}{\partial t} + \boldsymbol{\nu}_T \cdot \nabla\right) \boldsymbol{B} + \nabla \times \left(\boldsymbol{\nu}_T \times \boldsymbol{B}\right)$$
(13c)

$$\nabla \times \boldsymbol{H} = \boldsymbol{J}_{f} + \boldsymbol{\rho}_{f} \boldsymbol{\nu}_{r} + (\frac{\partial}{\partial t} + \boldsymbol{\nu}_{T} \cdot \nabla) (\boldsymbol{D}' + \boldsymbol{P}_{s}) - \nabla \times [\boldsymbol{\nu}_{r} \times (\boldsymbol{D}' + \boldsymbol{P}_{s})]$$
(13d)

Equations (13a-d) are the form of the early equations derived based on an assumption that the movement is a solid translation (e.g., $v_r = 0$). The solutions for such a case was presented in [14].

3. Solution of the expanded Maxwell's equations in time space

We now use the perturbation theory to solve Eqs. (11a-d) by expanding them in the order of λ , as a parameter ($\lambda = 1$):

$$\boldsymbol{E} = \boldsymbol{E}_0 + \lambda \boldsymbol{E}_1 + \lambda^2 \boldsymbol{E}_2 + \cdots$$
(14a)

$$\boldsymbol{D}' = \boldsymbol{D}_0' + \lambda \boldsymbol{D}_1' + \lambda^2 \boldsymbol{D}_2' + \cdots$$
(14a)

$$\boldsymbol{H} = \boldsymbol{H}_0 + \lambda \boldsymbol{H}_1 + \lambda^2 \boldsymbol{H}_2 + \cdots$$
(14a)

$$\boldsymbol{B} = \boldsymbol{B}_0 + \lambda \boldsymbol{B}_1 + \lambda^2 \boldsymbol{B}_2 + \cdots$$
 (14a)

Substituting Eqs. (14a-b) into Eqs. (11a-d), the corresponding equations for the same order of λ are: For the zeroth order:

$$\nabla \cdot \boldsymbol{D}_0' = \rho_0 \tag{15a}$$

$$\nabla \cdot \boldsymbol{B}_0 = 0 \tag{15b}$$

$$\nabla \times \boldsymbol{E}_0 = -\frac{\partial}{\partial t} \boldsymbol{B}_0 \tag{15c}$$

$$\nabla \times \boldsymbol{H}_0 = \boldsymbol{J}_0 + \frac{\partial}{\partial t} \boldsymbol{D}'_0 \tag{15d}$$

where

$$\boldsymbol{\rho}_{\scriptscriptstyle 0} = \boldsymbol{\rho}_{\scriptscriptstyle f} - \nabla \cdot \boldsymbol{P}_{\rm s} \tag{15e}$$

$$\boldsymbol{J}_0 = \boldsymbol{J}_f + \boldsymbol{\rho}_f \boldsymbol{v} - \nabla \times (\boldsymbol{v} \times \boldsymbol{P}_s) + \frac{\partial}{\partial t} \boldsymbol{P}_s$$
(15f)

Equations (15a-d) have the form of classical Maxwell's equations and they can be solved using various methods presented in text books, such as vector potentials, Hertz vectors etc.

For the first order:

$$\nabla \cdot \boldsymbol{D}_1' = 0 \tag{16a}$$

$$\nabla \cdot \boldsymbol{B}_1 = 0 \tag{16b}$$

$$\nabla \times \boldsymbol{E}_1 = \boldsymbol{F}_1 - \frac{\partial}{\partial t} \boldsymbol{B}_1 \tag{16c}$$

$$\nabla \times \boldsymbol{H}_1 = \boldsymbol{J}_1 + \frac{\partial}{\partial t} \boldsymbol{D}'_1$$
 (16d)

where

$$\boldsymbol{F}_1 = \nabla \times (\boldsymbol{\nu} \times \boldsymbol{B}_0) \tag{16e}$$

$$\boldsymbol{J}_1 = -\nabla \times (\boldsymbol{\nu} \times \boldsymbol{D}_0') \tag{16f}$$

By applying operator $\nabla \times$ to Eqs. (15c,d), we have:

$$\nabla^2 \boldsymbol{E}_1 - \mu \varepsilon \frac{\partial^2}{\partial t^2} \boldsymbol{E}_1 = -\nabla \times \boldsymbol{F}_1 + \mu \frac{\partial}{\partial t} \boldsymbol{J}_1$$
(17a)

$$\nabla^2 \boldsymbol{H}_1 - \mu \varepsilon \frac{\partial^2}{\partial t^2} \boldsymbol{H}_1 = -\nabla \times \boldsymbol{J}_1 - \varepsilon \frac{\partial}{\partial t} \boldsymbol{F}_1$$
(17b)

Besides the solutions for the homogeneous component, the special solutions of Eq. (17a, b) are given as follows:

$$E_{1s}(\mathbf{r},t) = \frac{1}{4\pi} \iiint \frac{1}{\mathbf{r} - \mathbf{r}' \mathbf{r}'} [\nabla' \times F_1(\mathbf{r}',t') - \mu \frac{\partial}{\partial t'} J_1(\mathbf{r}',t')] d\mathbf{r}'$$

$$H_{1s}(\mathbf{r},t) = \frac{1}{4\pi} \iiint \frac{1}{\mathbf{r} - \mathbf{r}' \mathbf{r}'} [\nabla' \times J_1(\mathbf{r}',t') + \mu \frac{\partial}{\partial t'} F_1(\mathbf{r}',t')] d\mathbf{r}'$$
(18a)

(18b)

where t' is the retardation time $t' = t - \sqrt{\mu \varepsilon} |\mathbf{r} - \mathbf{r}'|$. The total solution has to match the boundary conditions. Please note that the calculation with including the time retardation can be carried out using the method introduced in Jackson's book in Section 6.5.

The second order is:

$$\nabla \cdot \boldsymbol{D}_2' = 0 \tag{19a}$$

$$\nabla \cdot \boldsymbol{B}_2 = 0 \tag{19b}$$

$$\nabla \times \boldsymbol{E}_2 = \boldsymbol{F}_2 - \frac{\partial}{\partial t} \boldsymbol{B}_2 \tag{19c}$$

$$\nabla \times \boldsymbol{H}_2 = \boldsymbol{J}_2 + \frac{\partial}{\partial t} \boldsymbol{D}_2'$$
 (19d)

where

$$\boldsymbol{F}_2 = \nabla \times (\boldsymbol{\boldsymbol{\nu}} \times \boldsymbol{\boldsymbol{\mathcal{B}}}_1) \tag{19e}$$

$$J_2 = -\nabla \times (\boldsymbol{\nu} \times \boldsymbol{D}_1') \tag{19f}$$

By the same token, we have

$$\nabla^2 \boldsymbol{E}_2 - \mu \varepsilon \frac{\partial^2}{\partial t^2} \boldsymbol{E}_2 = -\nabla \times \boldsymbol{F}_2 + \mu \frac{\partial}{\partial t} \boldsymbol{J}_2$$
(20a)

$$\nabla^2 \boldsymbol{H}_2 - \mu \varepsilon \frac{\partial^2}{\partial t^2} \boldsymbol{H}_2 = -\nabla \times \boldsymbol{J}_2 - \varepsilon \frac{\partial}{\partial t} \boldsymbol{F}_2$$
(20b)

which have the special solution of:

$$\boldsymbol{E}_{2s}\left(\boldsymbol{r},t\right) = \frac{1}{4\pi} \iiint \frac{1}{\boldsymbol{r}-\boldsymbol{r}'\boldsymbol{l}} \left[\nabla' \times \boldsymbol{F}_{2}(\boldsymbol{r}',t') - \mu \frac{\partial}{\partial t} \boldsymbol{J}_{2}(\boldsymbol{r}',t')\right] d\boldsymbol{r}'$$
(21a)

$$H_{2s}(\mathbf{r},t) = \frac{1}{4\pi} \iiint \frac{1}{\mathbf{r} - \mathbf{r}' \mathbf{r}'} [\nabla' \times \mathbf{J}_2(\mathbf{r}',t') + \mu \frac{\partial}{\partial t} \mathbf{F}_2(\mathbf{r}',t')] d\mathbf{r}'$$
(21b)

Further analytical derivation of Eqs. (21a-b) can follow the Section 6.5 in [2]. The higher orders can be calculated as well. The total solution needs to satisfy the boundary conditions.

4. Solution of the expanded Maxwell's equations in frequency space

In general, the dielectric permittivity is frequency dependent, rather than a constant. To include the frequency in the entire theory, we use the Fourier transform and inverse Fourier transform in time and frequency space as defined by:

$$a(\mathbf{r},\omega) = \int_{-\infty}^{\infty} dt \, e^{i\omega t} \, a(\mathbf{r},t) \tag{22a}$$

$$a(\mathbf{r},t) = \frac{1}{2\pi} \int_{-\infty}^{\infty} d\omega \, e^{-i\omega t} \, a(\mathbf{r},w) \tag{22b}$$

The purpose of introducing frequency space is to simplify the relationship between the displacement field D' and electric field E, magnetic field H and magnetic flux density B as follows:

$$D'(\mathbf{r},\,\omega) = \varepsilon(\omega)\mathbf{E}(\mathbf{r},\,\omega) \tag{23a}$$

$$\boldsymbol{B}(\boldsymbol{r},\,\omega) = \mu(\omega)\boldsymbol{H}(\boldsymbol{r},\,\omega) \tag{23b}$$

It is noted that we still use the simplest constitutive relations without considering the corrections made by media movement. Note, we use the same symbols to represent the real space and reciprocal space except the variables. Applying the Fourier transform to Eqs. (15-20) and use the perturbation method, we have

The zeroth order:

$$\nabla \cdot \boldsymbol{D}_0'(\boldsymbol{r},\,\omega) = \rho_0(\boldsymbol{r},\,\omega) \tag{24a}$$

$$\nabla \cdot \boldsymbol{B}_0(\boldsymbol{r},\,\omega) \,=\, 0 \tag{24b}$$

$$\nabla \times \boldsymbol{E}_0(\boldsymbol{r},\,\omega) = i\,\omega \boldsymbol{B}_0(\boldsymbol{r},\,\omega) \tag{24c}$$

 $\nabla \times \boldsymbol{H}_0(\boldsymbol{r},\,\omega) = \boldsymbol{J}_0(\boldsymbol{r},\,\omega) - i\,\omega \boldsymbol{D}_0'(\boldsymbol{r},\,\omega) \tag{24d}$

The first order:

$$\nabla \cdot \boldsymbol{D}_1'(\boldsymbol{r},\,\omega) \,=\, 0 \tag{25a}$$

$$\nabla \cdot \boldsymbol{B}_1(\boldsymbol{r},\,\omega) \,=\, 0 \tag{25b}$$

$$\nabla \times \boldsymbol{E}_1(\boldsymbol{r},\,\omega) = \boldsymbol{F}_1(\boldsymbol{r},\,\omega) + i\,\omega\boldsymbol{B}_1(\boldsymbol{r},\,\omega) \tag{25c}$$

$$\nabla \times \boldsymbol{H}_{1}(\boldsymbol{r},\,\omega) = \boldsymbol{J}_{1}(\boldsymbol{r},\,\omega) - i\,\omega \boldsymbol{D}_{1}'(\boldsymbol{r},\,\omega) \tag{25d}$$

The following equations can be derived:

$$\nabla^2 E_1(\mathbf{r},\,\omega) + \mu \varepsilon \,\omega^2 E_1(\mathbf{r},\,\omega) = -\nabla \times F_1(\mathbf{r},\,\omega) - i\,\omega J_1(\mathbf{r},\,\omega) \tag{26a}$$

$$\nabla^2 \boldsymbol{H}_1(\boldsymbol{r},\,\omega) \,+\,\mu\varepsilon\,\omega^2 \boldsymbol{H}_1(\boldsymbol{r},\,\omega) \,=\, -\,\nabla\times \boldsymbol{J}_1(\boldsymbol{r},\,\omega) \,+\,i\,\omega \boldsymbol{F}_1(\boldsymbol{r},\,\omega) \tag{26a}$$

The full solution of the field has two components: homogeneous solution and the special solution, as given in follows

$$E_{1s}(\mathbf{r},\,\omega) = \frac{1}{4\pi} \iiint \frac{\exp[i\omega\sqrt{\mu\epsilon}/\mathbf{r} - \mathbf{r}'/]}{/\mathbf{r} - \mathbf{r}'/} \left[\nabla' \times F_{1}(\mathbf{r}',\,\omega) + i\omega J_{1}(\mathbf{r}',\,\omega) \right] d\mathbf{r}'$$
(27a)

$$H_{1s}(\mathbf{r},\,\omega) = \frac{1}{4\pi} \iiint \frac{\exp[i\omega\sqrt{\mu\varepsilon}|\mathbf{r}-\mathbf{r}'|]}{|\mathbf{r}-\mathbf{r}'|} \left[\nabla' \times J_1(\mathbf{r}',\,\omega) - i\omega F_1(\mathbf{r}',\,\omega)\right] d\mathbf{r}'$$
(27b)

The second order:

$$\nabla \cdot \boldsymbol{D}_2'(\boldsymbol{r},\,\omega) \,=\, 0 \tag{28a}$$

$$\nabla \cdot \boldsymbol{B}_2(\boldsymbol{r},\,\omega) \,=\, 0 \tag{28b}$$

$$\nabla \times \boldsymbol{E}_2(\boldsymbol{r},\,\omega) = \boldsymbol{F}_2(\boldsymbol{r},\,\omega) + i\,\omega\boldsymbol{B}_2(\boldsymbol{r},\,\omega) \tag{28c}$$

$$\nabla \times \boldsymbol{H}_2(\boldsymbol{r},\,\omega) = \boldsymbol{J}_2(\boldsymbol{r},\,\omega) - i\,\omega \boldsymbol{D}_2'(\boldsymbol{r},\,\omega) \tag{28d}$$

Similarly:

$$\nabla^2 E_2(\mathbf{r},\,\omega) + \mu \varepsilon \,\omega^2 E_2(\mathbf{r},\,\omega) = -\nabla \times F_2(\mathbf{r},\,\omega) - i\,\omega \mathbf{J}_2(\mathbf{r},\,\omega) \tag{29a}$$

$$\nabla^2 H_2(\mathbf{r},\,\omega) \,+\, \mu \varepsilon \,\omega^2 H_2(\mathbf{r},\,\omega) \,=\, -\, \nabla \times J_2(\mathbf{r},\,\omega) \,+\, i\,\omega F_2(\mathbf{r},\,\omega) \tag{29b}$$

The full solution of the field has two components: homogeneous solution and the special solution, as given in follows

$$E_{2s}(\mathbf{r},\,\omega) = \frac{1}{4\pi} \iiint \frac{\exp[i\omega\sqrt{\mu\epsilon}/\mathbf{r} - \mathbf{r'}/]}{/\mathbf{r} - \mathbf{r'}/} \left[\nabla' \times F_2(\mathbf{r'},\,\omega) + i\omega J_2(\mathbf{r'},\,\omega) \right] \,d\mathbf{r'}$$
(30a)

$$H_{2s}(\mathbf{r},\,\omega) = \frac{1}{4\pi} \iiint \frac{\exp[i\omega\sqrt{\mu\varepsilon}|\mathbf{r}-\mathbf{r}'|]}{|\mathbf{r}-\mathbf{r}'|} \left[\nabla' \times J_2(\mathbf{r}',\,\omega) - i\omega \mathbf{F}_2(\mathbf{r}',\,\omega)\right] \,d\mathbf{r}'$$
(30b)

5. Solution in cylindrical coordination system for v = constant case

We now present a solution for a special case in which the media system has a cylindrical symmetry, and the media movement direction is along the symmetry axis, which is defined as the z-axis in our case, $v_T = v_0$. The second important assumption is that the moving velocity of the media is a constant or slowly varying with time, so that the only the translation component is preserved in Eqs. (13a-d) are simplified as follows:

$$\nabla \cdot \boldsymbol{D}' = \boldsymbol{\rho}_{\boldsymbol{\theta}} \tag{31a}$$

$$\nabla \cdot \boldsymbol{B} = 0 \tag{31b}$$

$$\nabla \times \boldsymbol{E} = -\frac{D}{Dt} \mathbf{B}$$
(31c)

$$\nabla \times \boldsymbol{H} = \boldsymbol{J}_0 + \frac{D}{Dt} \boldsymbol{D}'$$
(31d)

where
$$\frac{D}{Dt} = \frac{\partial}{\partial t} + v_0 \frac{\partial}{\partial z}$$
 (31e)

From Eqs. (31a-d), we can derive a general wave equation that represents either E or H in the form of:

$$\nabla^2 \boldsymbol{C}(\boldsymbol{r},t) - \mu \varepsilon \frac{D^2}{Dt^2} \boldsymbol{C}(\boldsymbol{r},t) = \boldsymbol{G}(\boldsymbol{r},t)$$
(32a)

If
$$C = E$$
, $G = \frac{\nabla \rho_o}{\varepsilon} + \mu \frac{D}{Dt} J_0$; (32b)

If
$$C = H$$
, $G = -\nabla \times J_0$. (32c)

We use the Fourier transform and inverse Fourier transform in time and frequency space as defined by:

$$\mathcal{C}(\mathbf{r},\,\omega) = \int_{-\infty}^{\infty} e^{i\,\omega t} \mathcal{C}(\mathbf{r},\,t) \,dt \tag{33a}$$

$$\mathcal{C}(\mathbf{r},t) = \frac{1}{(2\pi)} \int_{-\infty}^{\infty} e^{-i\omega t} \mathcal{C}(\mathbf{r},\omega) \, d\omega$$
(33b)

Eq. (32a) becomes:

$$\nabla^2 C(\mathbf{r},\omega) - \mu \varepsilon \frac{\mathrm{D}^2}{\mathrm{D}\xi^2} C(\mathbf{r},\,\omega) = G(\mathbf{r},\,\omega)$$
(34a)

where
$$\frac{D^2}{D\xi^2} = (-i\omega + v_0 \frac{\partial}{\partial z})(-i\omega + v_0 \frac{\partial}{\partial z}).$$
 (34b)

Now let's look at the special solution of Eq. (34a). We start from its Fourier transform:

$$\boldsymbol{C}_{s}(\boldsymbol{k},\omega) = \iiint e^{(-i\boldsymbol{k}\cdot\boldsymbol{r}+i\omega\boldsymbol{t})} \boldsymbol{C}_{s}(\boldsymbol{r},\omega) d\boldsymbol{r}$$
(35a)

$$\boldsymbol{C}_{s}(\boldsymbol{r},\,\omega) = \frac{1}{(2\pi)^{3}} \iiint e^{(i\boldsymbol{k}\cdot\boldsymbol{r}\,\cdot\,i\omega\boldsymbol{t})} \,\boldsymbol{C}_{s}(\boldsymbol{k},\,\omega) \,d\boldsymbol{k}$$
(35b)

Substituting Eq. (35b) into Eq. (34a), we have

$$-k^{2}\boldsymbol{C}_{s}(\boldsymbol{k},\,\omega) + \mu\varepsilon\,(\boldsymbol{v}_{0}\boldsymbol{k}_{z} - \,\omega)^{2}\boldsymbol{C}_{s}(\boldsymbol{k},\,\omega) = \boldsymbol{G}(\boldsymbol{k},\,\omega)$$
(36a)

$$\boldsymbol{C}_{s}(\boldsymbol{k},\omega) = \frac{\boldsymbol{G}(\boldsymbol{k},\omega)}{\mu\varepsilon(\boldsymbol{v}_{0}\boldsymbol{k}_{z}-\omega)^{2}-\boldsymbol{k}^{2}}$$
(36b)

Substituting Eq. (36b) into (35b) and (33b), we have

$$\boldsymbol{C}_{s}(\boldsymbol{r},t) = \frac{1}{(2\pi)^{4}} \iiint d\boldsymbol{k} \int_{-\infty}^{\infty} dt \ e^{(i\boldsymbol{k}\cdot\boldsymbol{r}-i\omega t)} \ \frac{\boldsymbol{G}(\boldsymbol{k},\omega)}{\mu\varepsilon(v_{0}k_{z}-\omega)^{2}-k^{2}}$$
(37)

We now look at the homogeneous solution of Eq. (34a),

$$\nabla^2 \boldsymbol{C}_h(\boldsymbol{r},\omega) - \mu \varepsilon \left(-i\omega + v_0 \frac{\partial}{\partial z}\right) \left(-i\omega + v_0 \frac{\partial}{\partial z}\right) \boldsymbol{C}_h(\boldsymbol{r},\omega) = 0$$
(38)

In the cylindrical coordinator (ρ , ϕ , z), the *j* component of the C_h satisfies

$$\frac{\partial^2}{\partial \rho^2} C_{hj} + \frac{1}{\rho} \frac{\partial}{\partial \rho} C_{hj} + \frac{1}{\rho^2} \frac{\partial^2}{\partial \phi^2} C_{hj} + \frac{\partial^2}{\partial z^2} C_{hj} - \mu \varepsilon \left(-i\omega + v_0 \frac{\partial}{\partial z}\right) \left(-i\omega + v_0 C_{hj}\right) = 0$$
(39a)

which has a solution in the form of

$$C_{hj}(\mathbf{r},\omega) = R_j(\rho) Q_j(\phi) Z_j(z)$$
(39b)

Each of which is determined by:

$$\frac{\partial^2}{\partial \varphi^2} Q_j + m^2 Q_j = 0 \tag{40a}$$

$$\frac{\partial^2}{\partial z^2} Z_j - \mu \varepsilon \left(-i\omega + v_0 \frac{\partial}{\partial z}\right) \left(-i\omega + v_0 \frac{\partial}{\partial z}\right) Z_j - K^2 Z_j = 0$$
(40b)

$$\frac{\partial^2}{\partial \rho^2} R_j + \frac{1}{\rho} \frac{\partial}{\partial \rho} R_j - \frac{m^2}{\rho^2} R_j + K^2 R_j = 0$$
(40c)

The general solutions are

 $Q_i(\phi) = e^{\pm im\phi} \tag{41a}$

$$Z_j(\mathbf{z}) = e^{\pm A \mathbf{z}} \tag{41b}$$

where Λ are determined by:

$$\Lambda^{2} - \mu \varepsilon (-i\omega \mp v_{0}\Lambda)^{2} - K^{2} = 0.$$
(41c)

The solutions of $R_j(\rho)$ are given by the Bessel functions. The final solutions are the sum of the special solution with a linear superposition of the homogeneous solutions, and the superposition coefficients are determined by matching the total solutions with the boundary conditions as given by Eq. (9a-d).

6. Maxwell's equations including constitutive relations for v =constant case

In general derivation, the constitutive relations are usually assumed to be $D' = \varepsilon E$ and $B = \mu H$ for linear media, which are simple for calculations but they are valid only for stationary media. For moving media, we have to use the following constitutive relations [13]:

$$\boldsymbol{D}' = \boldsymbol{\varepsilon}\boldsymbol{E} - \boldsymbol{\varepsilon}\boldsymbol{v}_0 \times \boldsymbol{B} \tag{42a}$$

$$\boldsymbol{H} = \boldsymbol{B}/\boldsymbol{\mu} + \varepsilon \boldsymbol{v}_0 \times \boldsymbol{E} \tag{42b}$$

Substituting Eq. (42a) into Eq. (31a-d), and only keep the first order term of \boldsymbol{v}_0 , we have

$$\boldsymbol{\varepsilon}\nabla\cdot\boldsymbol{E} = \boldsymbol{\rho}_{\boldsymbol{v}} + \boldsymbol{\varepsilon}\nabla\cdot(\boldsymbol{v}_{0}\times\boldsymbol{B}) \tag{43a}$$

$$\nabla \cdot \boldsymbol{B} = 0 \tag{43b}$$

$$\nabla \times (\boldsymbol{E} - \boldsymbol{\nu}_0 \times \boldsymbol{B}) = -\frac{\partial}{\partial t} \boldsymbol{B}$$
(43c)

$$\nabla \times (\boldsymbol{B}/\mu + \varepsilon \boldsymbol{v}_0 \times \boldsymbol{E}) = \boldsymbol{J}_0 + (\frac{\partial}{\partial t} + \boldsymbol{v}_0 \cdot \nabla)(\varepsilon \boldsymbol{E} - \varepsilon \boldsymbol{v}_0 \times \boldsymbol{B})$$

$$\cong \boldsymbol{J}_{0} + \varepsilon (\frac{\partial}{\partial t} + \boldsymbol{v}_{0} \cdot \nabla) \boldsymbol{E} - \varepsilon \, \boldsymbol{v}_{0} \times \frac{\partial}{\partial t} \boldsymbol{B}$$

$$\cong \boldsymbol{J}_{0} + \varepsilon \frac{\partial}{\partial t} \boldsymbol{E} + \varepsilon [(\boldsymbol{v}_{0} \cdot \nabla) \boldsymbol{E} + \boldsymbol{v}_{0} \times \nabla \times \boldsymbol{E}]$$

$$= \boldsymbol{J}_{0} + \varepsilon \frac{\partial}{\partial t} \boldsymbol{E} + \varepsilon \nabla (\boldsymbol{v}_{0} \cdot \boldsymbol{E})$$

$$\nabla \times (\boldsymbol{B}/\mu + \varepsilon \boldsymbol{v}_{0} \times \boldsymbol{E}) \cong \boldsymbol{J}_{0} + \varepsilon \nabla (\boldsymbol{v}_{0} \cdot \boldsymbol{E}) + \varepsilon \frac{\partial}{\partial t} \boldsymbol{E}$$

$$(43d)$$

which are the new set of expanded Maxwell's equations derived for a medium that is slowly moving at a constant velocity. By applying $\nabla \cdot$ on Eq. (43c), we can derive the law of conservation of charges: $\nabla \cdot (J_0 + \nu_0 \rho_0) + \frac{\partial}{\partial t} \rho_0 = 0$ (43e)

By the same token, Eq. (11a-d) could be modified as following for a constant moving speed case:

$$\boldsymbol{\varepsilon}\nabla \cdot \boldsymbol{E} = \boldsymbol{\rho}_{r} - \nabla \cdot \boldsymbol{P}_{s} + \boldsymbol{\varepsilon}\nabla \cdot (\boldsymbol{v}_{0} \times \boldsymbol{B})$$
(44a)

$$\nabla \cdot \boldsymbol{B} = 0 \tag{44b}$$

$$\nabla \times (\boldsymbol{E} - \boldsymbol{v}_0 \times \boldsymbol{B}) = -\frac{\partial}{\partial t} \boldsymbol{B}$$
(44c)

$$\nabla \times (\mathbf{B}/\mu + \varepsilon \boldsymbol{v}_{0} \times \mathbf{E}) = \mathbf{J}_{f} + (\frac{\partial}{\partial t} + \boldsymbol{v}_{0} \cdot \nabla)(\varepsilon \mathbf{E} - \varepsilon \, \boldsymbol{v}_{0} \times \mathbf{B} + \mathbf{P}_{s})$$

$$\cong \mathbf{J}_{f} + \varepsilon (\frac{\partial}{\partial t} + \boldsymbol{v}_{0} \cdot \nabla)\mathbf{E} - \varepsilon \, \boldsymbol{v}_{0} \times \frac{\partial}{\partial t}\mathbf{B} + (\frac{\partial}{\partial t} + \boldsymbol{v}_{0} \cdot \nabla)\mathbf{P}_{s}$$

$$\cong \mathbf{J}_{f} + \varepsilon \frac{\partial}{\partial t}\mathbf{E} + \varepsilon [(\boldsymbol{v}_{0} \cdot \nabla)\mathbf{E} + \boldsymbol{v}_{0} \times \nabla \times \mathbf{E}] + (\frac{\partial}{\partial t} + \boldsymbol{v}_{0} \cdot \nabla)\mathbf{P}_{s}$$

$$= \mathbf{J}_{f} + \varepsilon \frac{\partial}{\partial t}\mathbf{E} + \varepsilon \nabla(\boldsymbol{v}_{0} \cdot \mathbf{E}) + (\frac{\partial}{\partial t} + \boldsymbol{v}_{0} \cdot \nabla)\mathbf{P}_{s}$$

$$\nabla \times [\mathbf{B}/\mu + \boldsymbol{v}_{0} \times (\varepsilon \mathbf{E} + \mathbf{P}_{s})] = \mathbf{J}_{f} + \varepsilon \nabla(\boldsymbol{v}_{0} \cdot \mathbf{E}) + \frac{\partial}{\partial t}(\varepsilon \mathbf{E} + \mathbf{P}_{s})$$
(44d)

Equations (44a-d) are the *Maxwell's equations for mechno-driven slowing moving media system*. The term $v_0 \cdot E$ in Eq. (44d) may be related to the power required to move the medium, and its gradient is likely to be the current produced by the mechano-driving. This term also appear in the equations give in Ref. [17]. Eqs. (43a-d) can be solved using the mathematical methods systematically introduced in Ref. [14] in both time and frequency spaces.

7. Relativistic corrections for v = constant case

The equations we have derived are equivalent to the Hertz equations except that the media movement velocity is a general function, which are the non-relativistic (low velocity) limit of Lorentz transformation of Maxwell's equations. Previously, if one considers the correction to be made by relativistic effect, and if \boldsymbol{v} is a constant \boldsymbol{v}_0 , an α factor should be added in front of $\boldsymbol{v}_0 \times \boldsymbol{B}$ and $\boldsymbol{v}_0 \times \boldsymbol{D}'$ terms in Eq. (7c-d) [8], thus:

$$\nabla \cdot \boldsymbol{D}' = \boldsymbol{\rho}_{f} \tag{45a}$$

$$\nabla \cdot \boldsymbol{B} = 0 \tag{45b}$$

$$\nabla \times (\boldsymbol{E} - \alpha \boldsymbol{v}_0 \times \boldsymbol{B}) = -\frac{\partial}{\partial t} \boldsymbol{B}$$
(45c)

$$\nabla \times (\boldsymbol{H} + \alpha \boldsymbol{\nu}_0 \times \boldsymbol{D}') = \boldsymbol{J}_f + \alpha \rho_f \boldsymbol{\nu}_0 + \frac{\partial}{\partial t} \boldsymbol{D}'$$
(45d)

The α factor represents the corrections made by relativistic effect for the case that \boldsymbol{v} is a constant [15]:

$$\alpha = 1 - \mu_0 \varepsilon_0 / \mu \varepsilon \tag{45e}$$

However, as for our case that \boldsymbol{v} is a field that is a function of position and time, we may adopt the α factor correction for special relativity case, but its mathematical proof remains to be validated. If it is valid, Eq. (11a-d) could be modified as:

$$\nabla \cdot \boldsymbol{D}' = \boldsymbol{\rho}_{f} - \nabla \cdot \boldsymbol{P}_{s} \tag{46a}$$

$$\nabla \cdot \boldsymbol{B} = 0 \tag{46b}$$

$$\nabla \times (\boldsymbol{E} - \alpha \boldsymbol{\nu} \times \boldsymbol{B}) = -\frac{\partial}{\partial t} \boldsymbol{B}$$
(46c)

$$\nabla \times [\boldsymbol{H} + \alpha \boldsymbol{\nu} \times (\boldsymbol{D}' + \boldsymbol{P}_{s})] = \boldsymbol{J}_{f} + \alpha \rho_{f} \boldsymbol{\nu} + \frac{\partial}{\partial t} (\boldsymbol{D}' + \boldsymbol{P}_{s})$$
(46d)

The law of conservation of charges is:

$$\nabla \cdot [\mathbf{J}_f + \alpha \rho_f \boldsymbol{v}] + \frac{\partial}{\partial t} \rho_f = 0.$$
(46e)

Accordingly, the Maxwell's equation for a mechano-driven system Eqs. (44a-d) are modified as:

$$\boldsymbol{\varepsilon} \, \nabla \boldsymbol{\cdot} \boldsymbol{E} = \boldsymbol{\rho}_{f} - \nabla \boldsymbol{\cdot} \boldsymbol{P}_{s} + \boldsymbol{\varepsilon} \boldsymbol{\alpha} \, \nabla \boldsymbol{\cdot} (\boldsymbol{v}_{0} \times \boldsymbol{B}) \tag{47a}$$

$$\nabla \cdot \boldsymbol{B} = 0 \tag{47b}$$

$$\nabla \times (\boldsymbol{E} - \alpha \boldsymbol{v}_0 \times \boldsymbol{B}) = -\frac{\partial}{\partial t} \boldsymbol{B}$$
(47c)

$$\nabla \times [\boldsymbol{B}/\boldsymbol{\mu} + \alpha \boldsymbol{\nu}_{0} \times (\boldsymbol{\varepsilon}\boldsymbol{E} + \boldsymbol{P}_{s})] = \boldsymbol{J}_{f} + \boldsymbol{\varepsilon} \alpha \nabla (\boldsymbol{\nu}_{0} \cdot \boldsymbol{E}) + \frac{\partial}{\partial t} (\boldsymbol{\varepsilon}\boldsymbol{E} + \boldsymbol{P}_{s})$$
(47d)

Here we do have a question. In the conventional Lorentz transformation, the speed of light in the term ν/c_0 is always taken as the speed of light in vacuum ($c_0 = (\mu_0 \varepsilon_0)^{-1/2}$), based on which the α factor was derived [15]. In the case for a dielectric medium, should $c = (\mu \varepsilon)^{-1/2}$ be taken as the speed of light in the media that is to be used in the Lorentz transformation? We are not sure about the answer. If this is the case, we have to reconsider the expression of the α factor added in here [8, 15]. We leave it as an open question.

8. Discussions and Conclusions

It is generally believed that the description of electromagnetic wave for a moving media should start with the special relativity, which assumes that the moving velocity v is a constant and the movement trajectory is a straight line. In a case that the speed is time and position dependent, the theory would be too complicated to be stated analytically in any simple way. Although special relativity is the formal theory under Lorentz covariance that is beautiful and perfect only if the moving speed is a constant and the moving trajectory is a straight line. As for practical applications, approximations have to be made to make the mathematical derivation reasonably easy but does not loss the accuracy in any measurable way. Therefore, although the expanded Maxwell's equations presented here were derived under the low-moving speed limiting case, it is clear, concise, reliable, self-consistent, sufficient accurate and ready to be applied in many fields. In our daily life, 9 times of speed of sound is ~3 km/s, which is 100,000th of the speed of light. We believe that the results derived under Galilean transformation should be accurate enough for describing the physics experiments made on earth using macroscopic objects, unless one considers the movement of elementary particles, such as electrons and neutrons.

In conclusion, starting from the integral form of the Maxwell's equations, we have derived the Maxwell's equations in differential form for a mechano-driven media system that has a timedependent shape and volume and may move at an arbitrary velocity field by assuming $v \ll c$. The equations should be applicable to not only moving charged solid and soft media, but also applicable to charged fluid/liquid media, so that it is possible to describe the electrodynamics for fluid/liquid media if the fluid mechanics is included for predicting the media shape and movement velocity field. General strategies for solving the expanded Maxwell's equations are presented using the perturbation theory.

The current theory can be expanded to other systems. Magnetohydrodynamics is a field that is about the magnetic behavior of electrically conductive fluids, such as plasmas, liquid metals, salt water and electrolytes [25]. Besides the electrodynamics, the theory for fluid also include the mass and charge transport equations and Cauchy momentum equation for flowing fluid [26]. Furthermore, recent studies show that electron transfer and ion transfer do occur at liquid-solid interface [27, 28] and even liquid-liquid interface [29]. This means that there are charges distributing at and in liquid media owing to contact-electrification effect. How to accurately describe the electrodynamic behavior of fluid/liquid and liquid-like matter requires innovative theoretical approach that involves not only fluid dynamics, but also *fluid electrodynamics*. Therefore, a set of equations can be set up that not only include the mass-transport and energy transport equations in fluid dynamics, but also include the Maxwell's equations for mechano-driven moving media presented here. The current theory should provide an approach for such a system at least from the electrodynamics point of view.

Studying the electrodynamics of moving media has broad applications. Besides the fundamental theory for triboelectric nanogenerator [21] that may operate up to MHz-GHz frequencies, studying the mechano-driven electromagnetic radiation could be very interesting for wireless signal transmission. Wireless communication for moving objects, such as train, cars and aircrafts, can be revisited for improving the stability of signals. Lastly, high resolution images are usually formed using phase information of the scattered wave, such as electron microscopy, and optical holography. We wonder if the phase information of electromagnetic wave could be used for high resolution radar imaging. This should very possible because electromagnetic wave is light. We believe that the theory presented here should set the theoretical foundation for these applications.

At the end, there are several interesting questions that remain to be discussed and investigated:

1. For a stationary medium, the differential form of the Maxwell's equations preserves the Lorentz covariance, but we are not sure if the integral form of the Maxwell's equations (Eq. (1)) would preserve the Lorentz covariance. If not, what happened when the integral form was converted into the differential form? How does the covariance be changed if we introduce the moving medium boundaries in Eq. (1)? One may argue that electromagnetic wave (photon) has no mass, so that it has to be described using Lorentz transformation. But the moving media have mass and they are realistic objects, it can be described using Galilean electromagnetism, so we see nothing wrong.

- 2. The standard differential form of the Maxwell equations is Lorentz covariance, which is the beauty of the theory and it could coincidently happen over 160 years ago when Maxwell composed the Maxwell's equations [1]. As of today, shall we understand that the Maxwell's equations were coined absolutely to be Lorentz covariance, otherwise one cannot simply call it Maxwell's equations? is this the case? We may not fully agree. Therefore, can the equations we have derived in the current work (such as Eq. (11) in this paper and Eq. (15) in Ref. [14]) still be called expanded Maxwell's equations? We believe that the equations that can precisely describe the electromagnetic behavior of a system should be logically called expanded Maxwell's equations, regardless it is Lorentz covariance or not. But theoretical physicists may not agree to it.
- **3.** For a medium that moves along a straight line at a constant velocity, the electromagnetic fields in the Lab frame and the co-moving frame can be correlated by the Lorentz transformation (see Fig. 1a). If the moving velocity of the medium, both in magnitude and/or direction, varies with time, do we have to treat the electromagnetic behavior of such a system using the general relativity even for a slow moving medium? If yes, this will be too complex to be done in practice for engineering purposes. In such a case, we believe that our approach is probably more feasible. Our approach resonances with the conclusion of Rousseaux [13, 30]: "The Galilean limits provide an efficient way to analyse a large amount of phenomena studied by both engineers and physicists."
- 4. The Maxwell's equations are covariance in all inertial reference frames, how about non-inertial frames, such as the case we discussed here, how about the system that has a mechano-driven process? The equations may not be Lorentz covariant in such a case. Therefore, can we develop a realistic approach that may not obey the Lorentz covariance exactly but do solve the problems we care about in applied physics and engineering! This is the objective of the current work, which may be different from the point of view of theoretical physicists who are more keen on the preservation of the Lorentz covariance of the Maxwell's equations, so that the beauty and symmetry of physics are preserved, possibly resulting in the future unification of four forces in universe. However, in applied physics and engineering, we believe that usefulness is more important than beautifulness! This is the guiding idea for us to develop the theory presented in this work and in Ref. [14].

Appendix A

We consider a general mathematical calculation of a general vector C(r) through a surface defined by s(t) in 3D space as illustrated in Fig. 3 [31].

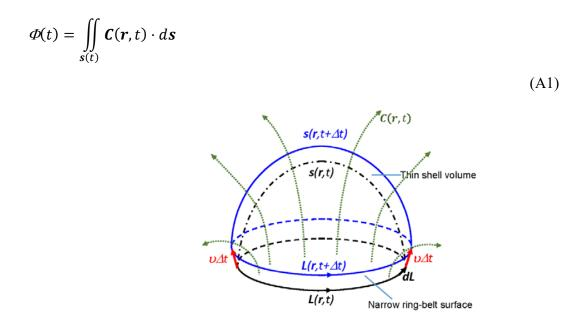


Fig. 3 Schematic diagram showing the movement of a volume and its surface from time t to time $t+\Delta t$, where the thin shell volume unit and the belt-like surface area unit will be used for the mathematical derivation.

To calculate the time differentiation of the flux $\Phi(t)$, we first consider a small increment Δt on time t, and separate the differentiation over the field and the surface over which the integral is to be carried out:

$$\Phi(t + \Delta t) - \Phi(t) = \iint_{s(t+\Delta t)} C(r, t + \Delta t) \cdot ds - \iint_{s(t)} C(r, t) \cdot ds$$

$$= \iint_{s(t+\Delta t)} [C(r, t + \Delta t) - C(r, t)] \cdot ds + \delta$$
(A2a)

where

$$\delta = \iint_{s(t+\Delta t)} [\mathcal{C}(\mathbf{r},t)] \cdot d\mathbf{s} - \iint_{s(t)} \mathcal{C}(\mathbf{r},t) \cdot d\mathbf{s}$$
(A2b)

Using the model shown in Fig. 3, the surface integral for a full volume $V(t) + \Delta V$ minuses the integral of that for the initial volume V(t), where ΔV is the volume of a thin shell above V due to the media movement as indicated, we have

$$\{\iint_{\boldsymbol{s}(t+\Delta t)} [\boldsymbol{\mathcal{C}}(\boldsymbol{r},t)] \cdot d\boldsymbol{s} + \iint_{\boldsymbol{L}(t)} \boldsymbol{\mathcal{C}}(\boldsymbol{r},t) \cdot [d\boldsymbol{L} \times \boldsymbol{\boldsymbol{\nu}}(\boldsymbol{r},t) \Delta t]\} - \iint_{\boldsymbol{s}(t)} \boldsymbol{\mathcal{C}}(\boldsymbol{r},t) \cdot d\boldsymbol{s}$$
(A3)

where the second term is an integral over the ring-belt surface at the bottom surface as a result of the media movement. The loop for defining the ring-belt is L, and the side length is $v(r, t)\Delta t$, so that the surface integral unit is $(dr = dL \times v(r, t)\Delta t)$. Using the definition in Eq. (A2b) and the Stokes's theorem, considering that the common sharing of the bottom disk surface in Fig. 3, by converting the surface integral for a closed surface into a volume integral, we have

$$\delta + \iint_{L(t)} \mathcal{C}(\mathbf{r}, t) \cdot [d\mathbf{L} \times \boldsymbol{v}(\mathbf{r}, t) \Delta t]$$

=
$$\iint_{V + \Delta V} \nabla \cdot \mathcal{C}(\mathbf{r}, t) d\mathbf{r} - \iiint_{V} \nabla \cdot \mathcal{C}(\mathbf{r}, t) d\mathbf{r} = \iiint_{\Delta V} \nabla \cdot \mathcal{C}(\mathbf{r}, t) d\mathbf{r}$$

=
$$\iint_{\Delta V} \nabla \cdot \mathcal{C}(\mathbf{r}, t) (\boldsymbol{v}(\mathbf{r}, t) \Delta t \cdot d\mathbf{s})$$

(A4)

where $(d\mathbf{L} \times \boldsymbol{v}(\mathbf{r}, t) \Delta t) \cdot d\mathbf{s}$ is the volume unit for the shell. Solving δ from Eq. (A4),

$$\delta = \iiint_{\Delta V} \nabla \cdot \boldsymbol{\mathcal{C}}(\boldsymbol{r},t) \left(\boldsymbol{\nu}(\boldsymbol{r},t) \Delta t \cdot d\boldsymbol{s} \right) - \iint_{L(t)} \boldsymbol{\mathcal{C}}(\boldsymbol{r},t) \cdot \left[d\boldsymbol{L} \times \boldsymbol{\nu}(\boldsymbol{r},t) \Delta t \right]$$
$$= \iiint_{\Delta V} \nabla \cdot \boldsymbol{\mathcal{C}}(\boldsymbol{r},t) \ \boldsymbol{\nu}(\boldsymbol{r},t) \cdot d\boldsymbol{s} \ \Delta t - \iint_{L(t)} \ \boldsymbol{\nu}(\boldsymbol{r},t) \times \boldsymbol{\mathcal{C}}(\boldsymbol{r},t) \cdot d\boldsymbol{L} \ \Delta t$$
(A5)

Substituting Eq. (A5) into (A2a), we have

$$\frac{d}{dt} \Phi(t) = \frac{d}{dt} \iint_{s(t)} \mathcal{C}(\mathbf{r}, t) \cdot d\mathbf{s} = \lim_{\Delta t \to 0} \frac{\Phi(t + \Delta t) - \Phi(t)}{\Delta t}$$
$$= \iint_{s(t)} \{ \frac{\partial}{\partial t} \mathcal{C}(\mathbf{r}, t) + [\nabla \cdot \mathcal{C}(\mathbf{r}, t)] \mathbf{v}(\mathbf{r}, t) - \nabla \times [\mathbf{v}(\mathbf{r}, t) \times \mathcal{C}(\mathbf{r}, t)] \cdot d\mathbf{s}$$
(A6)

Equations (A6) is a general mathematical equation for any vector C and medium surface, which will be used in following derivation.

Acknowledgement: Thanks to Professors Jin-Min Yang, Fei Wang, Qun Wang, Jiajia Shao and Xu Guo for stimulation discussions.

Data Availability Statement

The data that support the findings of this study are available from the corresponding author upon reasonable request.

References

- 2 J. D. Jackson, *Classical Electrodynamics*, 3rd edition, John Wiley & Sons 238, (1999).
- 3 J. C. Maxwell, A dynamical theory of the electromagnetic field, Phil. Trans. R Soc., Lond. **155**, part I, 459 (1865).
- 4 H. Hertz, On the fundamental equaitons of electromagnetics for bodies in motion, Wiedemann's Annalen, **41**, 369 (1890).
- 5 H. Minkowski, Die Grundgleichungen für die elektromagnetischen Vorgänge in bewegten Körpern (The Fundamental Equations for Electromagnetic Processes in Moving Bodies). Nachrichten der Gesellschaft der Wissenschaften zu Göttingen, Mathematisch-Physikalische Klasse: 53–111 (1908).
- 6 A.G. Gluckman, On electrodynamic processes of electrified bodies in motion, Journal of the Washington Academy of Sciences, **88**, 27-43 (2002).
- 7 O. Darrigol, Emil Cohn's electrodynamics of moving bodies, American Journal of Physics, **63**, 908-915 (1995); doi: 10.1119/1.18032.
- 8 A. Rozov, Maxwell's equations of slow moving media, Z. Naturforsch 7, 1019, (2015).
- 9 L. Lax and D.F. Nelson, Maxwell equations in material form, Physical Rev. B, 13, 1777 (1974).
- 10 C. T. Tai, A study of electrodynamics of moving media, Proceedings of the IEEE 52, 685, (1964).

¹ J. C. Maxwell (1861) LI. On physical lines of force, The London, Edinburgh, and Dublin Philosophical Magazine and Journal of Science, 21:141, 338-348, DOI: 10.1080/14786446108643067.

- 11 R. C. Costen, A. Adamson, Three-dimensional derivation of the electrodynamic jump condition and Momentum-Energy Laws at a Moving Boundary, Proceedings of the IEEE **53**, 1181, (1965).
- 12 M. Le Belllac, J.-M. Levy-Leblond, Galilean Electromagnetism, IL NUOVO CIMENTO, 14, 217 (1973).
- G. Rousseaux, Foury years of Galilean Electromagnetism (1973-2013), The European Physical Journal, 128 (2013) 81.
- 14 Z.L. Wang, On the expanded Maxwell's equations for moving charged media system general theory, mathematical solutions and applications in TENG, Materials Today, (2022); https://doi.org/10.1016/j.mattod.2021.10.027
- 15 F. Wang, J. M. Yang, Relativistic origin of Hertz and extended Hertz equations for Maxwell theory of electromagnetism; http://arxiv.org/abs/2201.10856
- 16 C. Li, J. Pei, T. Li, Comments on the expanded Maxwell's equations for moving charged media system, http://arxiv.org/abs/2201.11520
- 17 X.-L. Sheng, Y. Li, S. Pu, and Q. Wang, Lorentz transformation in Maxwell equations for slowly moving media, http://arxiv.org/abs/2202.03122
- 18 Maxwell's equations: <u>https://en.wikipedia.org/wiki/Maxwell%27s_equations</u>
- 19 W. Wang, and Y. Xu, Lorentz covariant from electromagnetism in the moving media, Physics and Engineering (in Chinese), **28** (2018) 11-28.
- 20 A.N. Kaufman, Maxwell equations in nonuniformly moving media, Annals of Physics 15, 264, (1962).
- Z.L. Wang, From conctact electrication to triboelectric nanogenerators, Report on Progress in Physics, 84, 096502 (2021).
- 22 Z. L. Wang, On Maxwell's displacement current for energy and sensors: the origin of nanogenerators, Mater. Today **20**, 74, (2017).
- 23 Z. L. Wang, T. Jiang, and L. Xu, Toward the Blue Energy Dream by Triboelectric Nanogenerator Networks, Nano Energy **39**, 9, (2017).
- 24 Z. L. Wang, On the first principle theory of nanaogenerators from Maxwell's equations, Nano Energy **68**, 104272, (2020).
- 25 H. Alfven, Existence of electromagnetic-hydrodynamic waves, Nature, 150, 405-406 (1942).
- 26 L.D. Landau and E.M. Lifshitz, *Electrodynamics of continuous media*, Pergamon Press, New York, (1984).
- 27 Z. Tang, S. Lin, Z.L. Wang, Quantifying contact-electrification induced charge transfer on a liquid droplet after contacting with a liquid or solid", Adv. Mater. **33**, 2102886 (2021).
- 28 F. Zhan, A.C. Wang, L. Xu, S. Lin, J. Shao, X. Chen, Z.L. Wang, Electron transfer as a liquid droplet contacting a polymer surface, ACS Nano, 14, 17565 (2020).
- 29 S. Lin, X. Chen, and Z.L. Wang, Contact-electrification at liquid-solid interface, Chemical Review; https://doi.org/10.1021/acs.chemrev.1c00176
- 30 M. de Montigny and G. Rousseaux, On the electrodynamics of moving bodies at low velocities, Eur. J. Phys. 27, 755–768 (2006).
- 31 K.Z. Huang, M.D. Xue, M.W. Lu, *Tensor Analysis* (in Chinese), Tsinghua University Press, 3rd ed. (2020), Section 6.6.9.