Empirical neutron star mass formula based on experimental observables

Hajime Sotani^{1,2,*} and Tomoya Naito^{2,3}

¹Astrophysical Big Bang Laboratory, RIKEN, Saitama 351-0198, Japan
²Interdisciplinary Theoretical & Mathematical Science Program (iTHEMS), RIKEN, Saitama 351-0198, Japan
³Department of Physics, Graduate School of Science, The University of Tokyo, Tokyo 113-0033, Japan
(Dated: March 8, 2023)

We derive the empirical formulae expressing the mass and gravitational redshift of a neutron star, whose central density is less than threefold the nuclear saturation density, as a function of the neutron-skin thickness or the dipole polarizability of $^{208}\mathrm{Pb}$ or $^{132}\mathrm{Sn}$, especially focusing on the 8 Skyrme-type effective interactions. The neutron star mass and its gravitational redshift can be estimated within $\approx 10\,\%$ errors with our formulae, while the neutron star radius is also expected within a few % errors by combining the derived formulae. Owing to the resultant empirical formulae, we find that the neutron star mass and radius are more sensitive to the neutron-skin thickness of $^{208}\mathrm{Pb}$ than the dipole polarizability of $^{208}\mathrm{Pb}$ or $^{132}\mathrm{Sn}$.

PACS numbers: 04.40.Dg, 26.60.+c, 21.65.Ef

I. INTRODUCTION

The death of a massive star would be the brightest moment in its life. This is known as a supernova explosion. Through such an explosion, a neutron star would come into the world as a massive remnant. The neutron star realizes extreme states, which are almost impossible to reproduce on Earth [1]. The density inside the star easily exceeds the standard nuclear density, ρ_0 , and may reach several times larger, if not more, than ρ_0 , depending on the equation of state (EOS) for neutron star matter. The magnetic and gravitational fields inside/around the star also become much stronger than those observed in our solar system. So, the observations of neutron stars and/or their phenomena might inversely tell us the aspect of such extreme states. In particular, the constraints from the observations on the neutron star mass and radius are directly associated with the validity of the EOSs. For instance, the discoveries of massive neutron stars could exclude some of soft EOSs, whose expected maximum mass is less than the observed mass [2-5]. The gravitational wave observations from the binary neutron star mergers, GW170817 and GW190425, enable us to estimate the mass and radius of neutron stats before mergers [6, 7]. The observation of GW170817 also gives us information on the dimensionless tidal deformability, which leads to the constraint on the radius of $1.4M_{\odot}$ neutron star, i.e., $R_{1.4} \lesssim 13.6 \,\mathrm{km}$ [8]. Furthermore, owing to the relativistic effect, i.e., the light bending due to the strong gravitational field induced by the neutron star, one could primarily constrain the neutron star compactness (the ratio of the mass to radius) by carefully observing the pulsar light curves (e.g., [9-15]). In fact, the x-ray observations with the Neutron star Interior Composition ExploreR (NICER) succeed to put the constraint on the neutron star mass and radius, i.e., PSR J0030+0451 [16, 17] and PSR J0740+6620 [18, 19]. In general, astronomical observations tend to constrain the properties of neutron stars in a higherdensity region.

On the other hand, via nuclear experiments performed on Earth, one could achieve information on the relatively lower-density region. Since any EOS model can be characterized with its own nuclear EOS parameters, the constraint on such parameters through the terrestrial experiments would partially restrict on the EOS for neutron star matter, which enables us to narrow the allowed region of neutron star mass and radius. For example, the observation of the ratio of the positive charged pions to the negative ones in the decay process of Δ isobars into nucleons with pions, using the isotope beams provided by the Radioactive Isotope Beam Factory (RIBF) at RIKEN in Japan, constrains the density-dependence of symmetry energy, L, i.e., $42 \le L \le 117 \,\mathrm{MeV}$ (S\$\pi\rm RIT\$, e.g., [20]). The estimation of the neutron-skin thickness of \$^{208}\mathrm{Pb}\$, using the parity-violating asymmetry of the elastic electron scattering cross section measured at the Thomas Jefferson National Accelerator Facility in Virginia, also constrains L as $L = 106 \pm 37 \,\mathrm{MeV}$ (PREX-II [21]). We note that these two constraints on L seem to be relatively large values compared to the fiducial value of L, i.e., $L \simeq 60 \pm 20 \,\mathrm{MeV}$ [22, 23]. Anyway, by using these constraints on the saturation parameters, one can discuss the expected neutron star mass and radius by using the empirical formulae expressing the neutron star mass and its gravitational redshift as a function of the suitable combination of nuclear saturation parameters [24, 25] or those for asymmetric nuclear matter [26]. In such a way, the astronomical observations and experimental constraints must be complementary approaches for fixing the EOS of neutron star matter [27].

Since the nuclear saturation parameters cannot be directly measured, one has to evaluate them using the experimental data strongly associated with the saturation parameters. Up to now, several strong correlations between the experimental observables

^{*} sotani@yukawa.kyoto-u.ac.jp

, (, ,		<u></u>							
EOS	$n_0 (\text{fm}^{-3})$	$w_0 (\mathrm{MeV})$	$K_0 ({ m MeV})$	$S_0 ({ m MeV})$	L (MeV)	$K_{\text{sym}} \text{ (MeV)}$	η (MeV)	$M_{ m max} (M_{\odot})$	Ref.
LNS5	0.15992	-15.57	240.2	29.15	50.94	-119.1	85.43	1.97	[36]
SKa	0.15535	-15.99	263.1	32.91	74.62	-78.45	113.6	2.22	[37]
SkMp	0.15704	-15.56	230.9	29.89	70.31	-49.82	104.5	2.11	[38]
SLy2	0.16053	-15.99	229.9	32.00	47.46	-115.1	80.30	2.06	[39]
SLy4	0.15954	-15.97	229.9	32.00	45.96	-119.7	78.60	2.06	[40]
SLy5	0.16034	-15.98	229.9	32.03	48.27	-112.3	81.22	2.02	[40]
SLy9	0.15117	-15.79	229.8	31.98	54.86	-81.42	88.43	2.16	[39]
SLy230a	0.15997	-15.99	229.9	31.99	44.32	-98.22	76.72	2.11	[41]

TABLE I. EOS parameters adopted in this study, n_0 , E/A, K_0 , K_0 , K_0 , K_0 , K_0 , are listed, while K_0 is a specific combination with them given by $K_0 = (K_0 L^2)^{1/3}$. In addition, the maximum mass expected with each EOS is also listed [35].

and saturation parameters have been found theoretically, which helps us to estimate the saturation parameters from the experiments. However, one might have to say that these correlations are still incomplete. Due to the theoretical uncertainties in the correlations, it is not always true that the constraint on the saturation parameters becomes more severe, even though the accuracy in experiments would be improved well [28–33]. For instance, the estimation of the L parameter using the parity asymmetry of the polarized electron scattering cross section of $^{208}\mathrm{Pb}$ is strongly model dependent; even based on the same experimental data, different groups estimate different values of the L parameter [21, 34]. So, in this study, we will consider to derive the empirical formulae expressing the neutron star mass and its gravitational redshift directly using the experimental observables, instead of the nuclear saturation parameters as in Refs. [24–26]. For this purpose, we adopt the 8 EOS models with the Skyrme energy density functionals, where 5 of them are SLy models (see the next section for details). So, our discussion can be done in a relatively small parameter range, i.e., $40 \lesssim L \lesssim 80\,\mathrm{MeV}$. In addition, the empirical relations will be derived by using the neutron star models, whose central density is less than threefold the saturation density. Since the corresponding neutron star masses are at most $\approx 1 M_{\odot}$, one may not be able to directly discuss the real observations of neutron star mass with our empirical relations.

This manuscript is organized as follows. In Sec. II, we briefly mention the EOSs considered in this study and the experimental observables estimated from each EOS model. In Sec. III, we derive the empirical formulas for the neutron star mass and its gravitational redshift, where we also show the relative accuracy in the estimations from our empirical formulae. Then, in Sec. IV, we discuss the neutron star mass and radius expected from the resultant empirical formulae, together with the constraints from the astronomical and experimental observations. Finally, we conclude this study in Sec. V. Unless otherwise mentioned, we adopt geometric units in the following, c = G = 1, where c and G denote the speed of light and the gravitational constant, respectively.

II. EOS FOR NEUTRON STAR MATTER AND EXPERIMENTAL VARIABLES

In order to construct a cold neutron star model, one has to prepare the EOS for neutron star matter with zero temperature, which satisfies the charge neutral and beta-equilibrium conditions. Up to now, many EOS models have been proposed, but the EOSs whose thermodynamical properties are opened as a tabulated format (or analytic expression) are not so much. In this study, we especially focus on the 8 EOS models constructed with the Skyrme-type effective interaction [42, 43], which are commonly accepted and give us a reasonable nuclear structure.

These Skyrme interactions contain 10 (or 11) parameters, which are determined to reproduce experimental data of several nuclear properties, such as binding energies and charge radii, and/or nuclear matter properties. Different model, i.e., different Skyrme interaction, adopts different criteria to determine the parameters, which lead to different calculation results especially for open-shell or exotic nuclei [44–48]. So far, there are no standard or ultimate criteria to optimize the parameters of the Skyrme interaction. Here, we adopt only the EOS models taking into account the one-body center-of-mass correction without the two-body one [49]. In addition, we select only the EOS models, with which the expected maximum mass exceeds (or is comparable to) the $2M_{\odot}$ neutron star observations. The EOS data are taken from the public source in CompStar Online Supernovae Equations of State (CompoOSE [35]). The EOS models adopted in this study are listed in Table I. Once the EOS is prepared, the neutron star model is determined by integrating the Tolman-Oppenheimer-Volkoff (TOV) equations.

For any EOS model, one can express the bulk energy per nucleon for the zero-temperature uniform nuclear matter as a function of the baryon number density, $n_{\rm b}=n_n+n_p$, and an asymmetric parameter defined as $\alpha=(n_n-n_p)/n_{\rm b}$ with neutron (proton) number density, n_n (n_p) , in the vicinity of saturation density, $n_0\simeq 0.16\,{\rm fm}^{-3}$, for a symmetric nuclear matter as

$$\frac{E}{A}\left(n_{\rm b},\alpha\right) = w_0 + \frac{K_0}{2}u^2 + \mathcal{O}\left(u^3\right) + \left[S_0 + Lu + \frac{K_{\rm sym}}{2}u^2 + \mathcal{O}\left(u^3\right)\right]\alpha^2 + \mathcal{O}\left(\alpha^3\right),\tag{1}$$

TABLE II. Estimation of ground-state energy, $E_{\rm gs}$, neutron-skin thickness, ΔR_n , dipole polarizability, $\alpha_{\rm D}$, and energy of ISGMR, $E_{\rm ISGMR}$, for $^{208}{\rm Pb}$, using various Skyrme interactions.

EOS	$E_{\rm gs}^{ m Pb}~({ m MeV})$	ΔR_n^{Pb} (fm)	$\alpha_{\rm D}^{\rm Pb}~({\rm fm}^3)$	$E_{\rm ISGMR}^{\rm Pb}$ (MeV)
LNS5	-1625.6	0.1577	21.47	13.97
SKa	-1636.5	0.2114	22.36	14.09
SkMp	-1636.9	0.1958	23.90	13.71
SLy2	-1635.9	0.1637	19.62	13.51
SLy4	-1636.0	0.1597	19.81	13.57
SLy5	-1636.4	0.1624	19.92	13.61
SLy9	-1630.3	0.1716	20.93	13.28
SLy230a	-1635.9	0.1525	19.20	13.55

TABLE III. Same as in Table II, but for ¹³²Sn.

EOS	$E_{\mathrm{gs}}^{\mathrm{Sn}} \left(\mathrm{MeV} \right)$	$\Delta R_n^{ m Sn}$ (fm)	$\alpha_{\rm D}^{\rm Sn}~({\rm fm}^3)$	$E_{\rm ISGMR}^{\rm Sn}$ (MeV)
LNS5	-1108.4	0.2162	10.62	16.25
SKa	-1105.8	0.2736	11.22	16.30
SkMp	-1119.7	0.2589	11.86	16.04
SLy2	-1103.4	0.2252	9.796	15.57
SLy4	-1103.7	0.2214	9.906	15.63
SLy5	-1104.1	0.2245	9.964	15.63
SLy9	-1097.5	0.2345	10.49	15.74
SLy230a	-1103.1	0.2132	9.568	15.66

where $u = (n_b - n_0) / (3n_0)$ and the coefficient of α^2 corresponds to the nuclear symmetry energy. The saturation parameters appearing in Eq. (1) for the EOS models adopted in this study are listed in Table I. As mentioned below, in this study we focus on S_0 , which has been constrained well from the experiments, i.e., $S_0 \approx 31.6 \pm 2.7 \,\mathrm{MeV}$ [23].

On the other hand, using each model, i.e., Skyrme interaction, one can estimate the experimental observables, such as the ground-state energy, $E_{\rm gs}$, the neutron-skin thickness, ΔR_n , the dipole polarizability, $\alpha_{\rm D}$, and the energy of isoscalar giant monopole resonance (ISGMR), $E_{\rm ISGMR}$, for specific atomic nuclei. It is known that ΔR_n and $\alpha_{\rm D}$ are correlated with the L parameter [50, 51], while $E_{\rm ISGMR}$ is correlated with the K_0 parameter [52–55]. They are calculated by using an open-source code for the spherical Hartree-Fock and the random phase approximation (RPA) calculation named SKYRME_RPA [56]. Since $^{208}{\rm Pb}$ and $^{132}{\rm Sn}$ are doubly magic, we can safely calculate by assuming the spherical symmetry without the pairing correlation. Owing to the nature of the spherical symmetry, only the radial wave function is calculated, where we consider the box size of $0 < r < 20 \, {\rm fm}$ with a 0.1 fm mesh. Starting from the Hartree-Fock ground state, the RPA calculation is performed, where the cut-off energy for unoccupied single-particle orbitals is $60 \, {\rm MeV}$ for $^{132}{\rm Sn}$ and $80 \, {\rm MeV}$ for $^{208}{\rm Pb}$. The obtained strength functions are smeared with the Lorentzian function with a $1.0 \, {\rm MeV}$ width. We note that ΔR_n and $\alpha_{\rm D}$ for $^{48}{\rm Ca}$ and $^{208}{\rm Pb}$ have been measured as $\Delta R_n^{\rm Ca} = 0.168^{+0.025}_{-0.028} \, {\rm fm}$ [57], $\Delta R_n^{\rm Ca} = 0.121\pm0.026 \, ({\rm exp})\pm0.024 \, ({\rm model}) \, {\rm fm}$ [58]; $\alpha_{\rm Ca}^{\rm Ca} = 2.07 \, (22) \, {\rm fm}^3$ [59]; $\Delta R_n^{\rm Pb} = 0.211^{+0.054}_{-0.063} \, {\rm fm}$ [60], $\Delta R_n^{\rm Pb} = 0.283\pm0.071 \, {\rm fm}$ [21]; and $\alpha_{\rm D}^{\rm Pb} = 20.1 \, (6) \, {\rm fm}^3$ [61, 62], while ΔR_n and $\alpha_{\rm D}$ for $^{132}{\rm Sn}$ are not known in experiments. However, it is discussed in Refs. [33, 48, 63–66] that beyond-mean-field effects may be indispensable to calculate properties of $^{40}{\rm Ca}$ and $^{48}{\rm Ca}$ consistently, while the mean-field calculation is used in this paper. Hence, in this study

The Hartree-Fock calculation provides the ground-state energy and density. Using the ground-state proton and neutron densities, the neutron-skin thickness can be calculated by $\Delta R_n = R_n - R_p$, where R_p (R_n) is the proton (neutron) root-mean-square radius. The RPA calculation provides the strength function. The energy of ISGMR, $E_{\rm ISGMR}$, corresponds to the peak of the strength function of the isoscalar monopole resonance. The dipole polarizability is related to the isovector dipole resonance, which can be calculated by [51]

$$\alpha_{\rm D} = \frac{8\pi e^2}{9} m_{-1} (E1) \,, \tag{2}$$

where m_{-1} (E1) the inverse energy weighted sum rule of the isovector dipole resonance [67]. These results for ²⁰⁸Pb and ¹³²Sn calculated with the Skyrme interactions considered in this study are listed in Tables II and III.

Up to now, it has been already shown that the neutron-skin thickness and dipole polarizability multiplied with S_0 for ²⁰⁸Pb

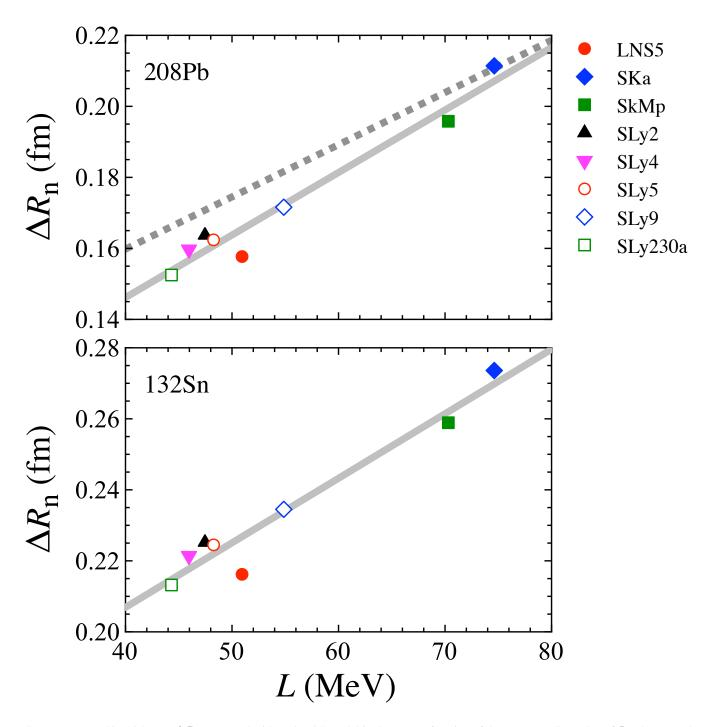


FIG. 1. Neutron-skin thickness, ΔR_n , expected with each EOS model is shown as a function of the corresponding value of L. The top and bottom panels correspond to the result for $^{208}\mathrm{Pb}$ and $^{132}\mathrm{Sn}$. The fitting lines given by Eqs. (4a) and (4b) are shown with the solid lines, while the fitting line derived in Ref. [50] is also shown with the dotted line in the top panel.

are respectively associated with L [50, 51], such as

$$\Delta R_n^{\text{Pb}} \text{ (fm)} = 0.101 + 0.147 L_{100},$$
 (3a)

$$\alpha_{\rm D}^{\rm Pb} S_0 \, (\text{MeV fm}^3) = 480 + 330 L_{100},$$
 (3b)

where $L_{100} = L/(100 \,\mathrm{MeV})$. In a similar way, we can confirm the same properties of $^{208}\mathrm{Pb}$ and $^{132}\mathrm{Sn}$ estimated with EOS

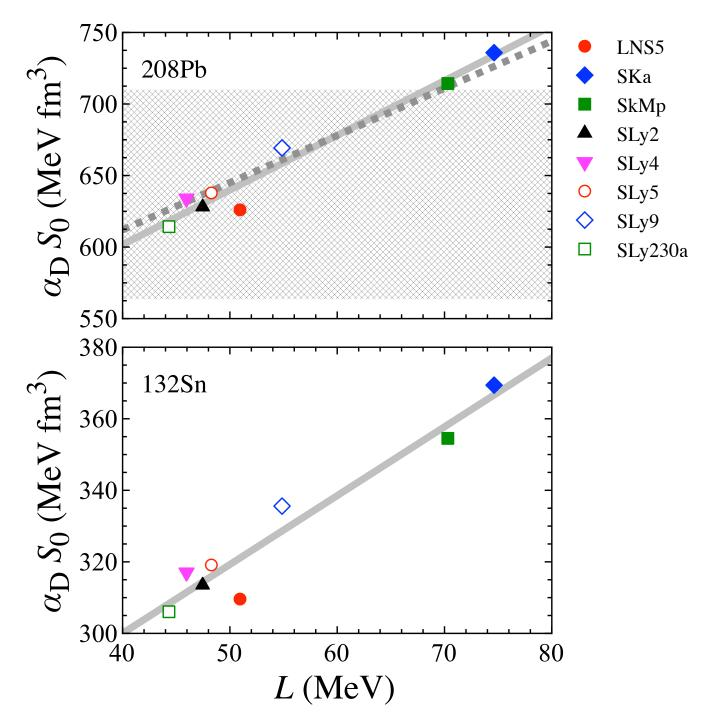


FIG. 2. Dipole polarizability multiplied with S_0 for each EOS model is shown as a function of L, where the top and bottom panels correspond to the result for ^{208}Pb and ^{132}Sn . The fitting lines given by Eqs. (4c) and (4d) are shown with the solid lines, while the fitting line derived in Ref. [51] is also shown with the dotted line in the top panel. For reference, the experimental value of $\alpha_{\rm D}^{\rm Pb}S_0$ is shown with the shaded region in the top panel, using the experimental value $\alpha_{\rm D}^{\rm Pb}=20.1(6)~{\rm fm}^3$ [62] together with $S_0\approx 31.6\pm 2.7~{\rm MeV}$ [23] as the fiducial value of S_0 .

models adopted in this study are also strongly associated with L, i.e.,

$$\Delta R_n^{\text{Pb}} \text{ (fm)} = 0.0757 + 0.176 L_{100},$$
 (4a)

$$\Delta R_n^{\rm Sn} \text{ (fm)} = 0.134 + 0.182 L_{100},$$
 (4b)

$$\alpha_{\rm D}^{\rm Pb} S_0 \, (\text{MeV fm}^3) = 449 + 382 L_{100},$$
 (4c)

$$\alpha_{\rm D}^{\rm Sn} S_0 \, (\text{MeV fm}^3) = 232 + 177 L_{100}.$$
 (4d)

These fitting lines are shown in Figs. 1 and 2 together with the concrete values estimated with each EOS model. From these figures, we observe that the neutron-skin thickness of $^{208}\mathrm{Pb}$ relatively deviates from the empirical relation given by Eq. (3a), while the values of $\alpha_\mathrm{D}S_0$ of $^{208}\mathrm{Pb}$ are more or less consistent with the prediction with Eq. (3b), using the EOS models adopted in this study. In the top panel of Fig. 2, we also show the experimental value of $\alpha_\mathrm{D}^\mathrm{Pb}S_0$ with the shaded region, using the experimental value $\alpha_\mathrm{D}^\mathrm{Pb}=20.1(6)\,\mathrm{fm}^3$ [62] together with $S_0\approx31.6\pm2.7\,\mathrm{MeV}$ [23] as the fiducial value of S_0 .

III. NEUTRON STAR MASS FORMULA

We have already shown that the mass, M, and gravitational redshift, z, of a low-mass neutron star can be expressed well as a function of the normalized central density, $u_c = \rho_c/\rho_0$ using the central density ρ_c , and the suitable combination of the saturation parameters [24–26]. Here, a low-mass neutron star means that the central density is less than a few times the nuclear saturation density. Since the gravitational redshift is expressed with M and the stellar radius, R, as $z = (1 - 2M/R)^{-1/2} - 1$, one can estimate the neutron star mass and radius from these empirical formulae for M and z, once the saturation parameters would be constrained. In this study, we consider similar possibilities for expressing M and z directly with the experimental observables, such as the neutron-skin thickness and the dipole polarizability, instead of the saturation parameters [68].

A. Empirical relations with ΔR_n

First, we consider the possibility of deriving the empirical formulae for M and z with the neutron-skin thickness, $\Delta R_n^{\rm Pb}$ and $\Delta R_n^{\rm Sn}$. We eventually find a correlation between the mass of the neutron star constructed with a fixed central density and the neutron-skin thickness weakly depending on the EOS models. In Fig. 3, we show this feature, where the left and right panels correspond to the results with $^{208}{\rm Pb}$ and $^{132}{\rm Sn}$ for the neutron star models with $u_{\rm c}=1,2,$ and 3. In this figure, the solid lines denote the resultant linear fitting, given by

$$\frac{M}{M_{\odot}} = a_{0,\text{Pb}}^{M} + a_{1,\text{Pb}}^{M} \left(\frac{\Delta R_{n}^{\text{Pb}}}{0.2 \,\text{fm}}\right),$$
 (5a)

$$\frac{M}{M_{\odot}} = a_{0,\text{Sn}}^{M} + a_{1,\text{Sn}}^{M} \left(\frac{\Delta R_{n}^{\text{Sn}}}{0.2 \,\text{fm}}\right),$$
 (5b)

where the adjusting parameters of $a_{i,\mathrm{Pb}}^{M}$ and $a_{i,\mathrm{Sn}}^{M}$ for i=0 and 1 depend on the central density of the corresponding neutron star model, u_{c} . In Fig. 4, we show the dependence of these parameters on u_{c} , where the solid lines correspond to the fitting lines given by

$$a_{i,Pb}^{M} = \sum_{j=0}^{4} a_{ij,Pb}^{M} u_{c}^{j},$$
 (6a)

$$a_{i,\text{Sn}}^{M} = \sum_{j=0}^{4} a_{ij,\text{Sn}}^{M} u_{\text{c}}^{j}.$$
 (6b)

The concrete values of $a_{ij,\mathrm{Pb}}^M$ and $a_{ij,\mathrm{Sn}}^M$ are listed in Table IV.

In a similar way, we find that the gravitational redshift, z, for the neutron star model with the fixed central density can be expressed as a function of ΔR_n , weakly depending on the EOS models as

$$z = a_{0,\text{Pb}}^z + a_{1,\text{Pb}}^z \left(\frac{\Delta R_n^{\text{Pb}}}{0.2 \,\text{fm}}\right),$$
 (7a)

$$z = a_{0,\text{Sn}}^z + a_{1,\text{Sn}}^z \left(\frac{\Delta R_n^{\text{Sn}}}{0.2 \,\text{fm}} \right),$$
 (7b)

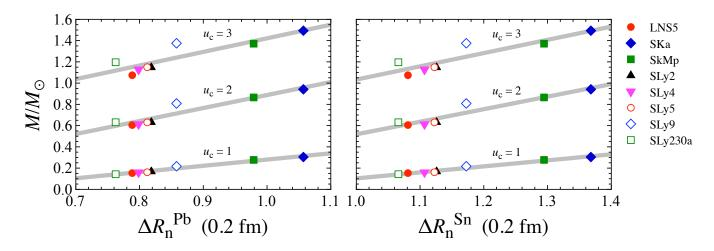


FIG. 3. The mass of the neutron stars constructed with each EOS model is shown as a function of ΔR_n^{Pb} in the left panel and ΔR_n^{Sn} in the right panel, where the neutron star mass for $u_{\mathrm{c}}=1,2$, and 3 are shown. The fitting lines are given by Eqs. (5a) and (5b).

\overline{j}	0	1	2	3	4
$a_{0i,\mathrm{Pb}}^{M}$	0.8777	-2.0127	0.9596	-0.13770	0.0047513
$\begin{array}{c} a_{0j,\text{Pb}}^{M} \\ a_{1j,\text{Pb}}^{M} \\ \hline a_{0j,\text{Sn}}^{M} \\ a_{0j,\text{Sn}}^{M} \\ a_{0j,\text{Ph}}^{M} \\ \hline a_{0j,\text{Pb}}^{z} \\ a_{1j,\text{Pb}}^{z} \\ \hline a_{0j,\text{Sn}}^{z} \\ a_{1j,\text{Sn}}^{z} \end{array}$	-0.7924	1.7396	-0.3281	-0.04253	0.0117856
$\overline{a_{0j,\mathrm{Sn}}^{M}}$	1.0850	-2.4709	1.0488	-0.13010	0.0023109
$a_{1j,\mathrm{Sn}}^{M}$	-0.7604	1.6719	-0.3168	-0.03827	0.0108140
$\overline{a_{0j,\mathrm{Pb}}^z}$	0.076109	-0.2565	0.1586	-0.035961	0.0034092
$a_{1j,\mathrm{Pb}}^z$	-0.084495	0.2528	-0.1063	0.025645	-0.0027859
$a_{0j,\mathrm{Sn}}^z$	0.099032	-0.3246	0.1884	-0.043693	0.0042857
$a_{1j,\mathrm{Sn}}^z$	-0.081280	0.2429	-0.1025	0.024997	-0.0027348

TABLE IV. The coefficients in Eqs. (6a), (6b), (8a), and (8b),

where the adjusting parameters of $a_{i,\text{Pb}}^z$ and $a_{i,\text{Sn}}^z$ for i=0 and 1 depend on the central density of the neutron star. As an example, we show the results with $u_c=1$, 2, and 3 in Fig. 5, where the marks denote the value of z for the neutron stars constructed with each EOS model, while the solid lines are the fittings. Then, as shown in Fig. 4, we can derive the dependence of the adjusting parameters in Eqs. (7a) and (7b) on u_c , as

$$a_{i,Pb}^z = \sum_{i=0}^4 a_{ij,Pb}^z u_c^j,$$
 (8a)

$$a_{i,\text{Sn}}^z = \sum_{j=0}^4 a_{ij,\text{Sn}}^z u_{\text{c}}^j.$$
 (8b)

The solid lines in Fig. 4 show the expected values with these fittings. The concrete values of $a_{ij,Pb}^z$ and $a_{ij,Sn}^z$ are listed in Table IV.

Now, we have derived the empirical formulae expressing M and z as a function of $\left(u_c, \Delta R_n^{\mathrm{Pb}}\right)$ or $\left(u_c, \Delta R_n^{\mathrm{Sn}}\right)$, respectively, as Eqs. (5) and (6) and Eqs. (7) and (8). To see the accuracy of the estimation with these empirical formulae, we calculate the relative deviation in the mass and its gravitational redshift estimated with the empirical formulae from those as a TOV solution, and show it in the top and middle panels of Fig. 6, where the left and right panels correspond to the results from the formulae with ΔR_n^{Pb} and ΔR_n^{Sn} , respectively. From this figure, one can see that the mass and its gravitational redshift are estimated within $\lesssim 10\,\%$ accuracy, using the empirical formula with ΔR_n^{Pb} or ΔR_n^{Sn} . In addition, in the bottom panel of Fig. 6, we show the relative deviation of the neutron star radius estimated with the empirical formulae for M and z from that determined as a TOV solution. From this figure, we find that the stellar radius for the neutron star with $u_c=2$ –3 can be estimated with the empirical formulae for M and z using ΔR_n^{Pb} or ΔR_n^{Sn} within a few % accuracy. Since these empirical formulae are derived using several EOS models selected in this study, the formulae are applicable only in the range of ΔR_n given by the adopted EOS models. That is, the empirical formulae are applicable in the range of $0.8 \lesssim u_c \lesssim 3.0$ and $0.153 \lesssim \Delta R_n^{\mathrm{Pb}} \lesssim 0.211\,\mathrm{fm}$ or $0.213 \lesssim \Delta R_n^{\mathrm{Sn}} \lesssim 0.274\,\mathrm{fm}$ (e.g., see the horizontal axis in Fig. 3).

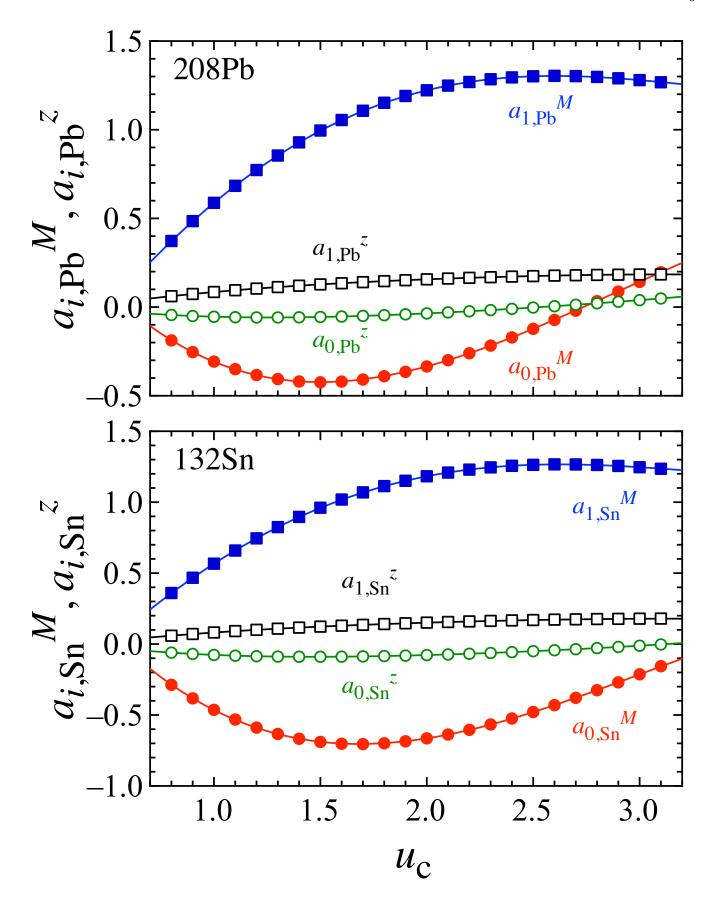


FIG. 4. The coefficients in Eqs. (5a), (5b), (7a), and (7b) are shown as a function of u_c , where the top and bottom panels correspond to the coefficients in the formulae with the data of 208 Pb and 132 Sn, respectively, while the solid lines denote the fitting lines given by Eqs. (6a), (6b), (8a), and (8b).

j	0	1	2	3	4
$b_{0i, Pb}^{M}$	1.4048	-3.1188	1.0989	-0.08108	-0.006288
$b_{0j,\mathrm{Pb}}^{M} \ b_{1j,\mathrm{Pb}}^{M} \ b_{0j,\mathrm{Sn}}^{M} \ b_{1j,\mathrm{Sn}}^{M}$	-1.1036	2.3765	-0.3867	-0.08429	0.019227
$\overline{b_{0j,\mathrm{Sn}}^{\tilde{M}}}$	1.3332	-2.9720	1.0432	-0.07696	-0.0057868
$b_{1j,\mathrm{Sn}}^{M}$	-2.0784	4.4887	-0.6693	-0.17770	0.037747
$\overline{b_{0j,\mathrm{Pb}}^z}$	0.1340	-0.4237	0.2239	-0.051039	0.0050455
$b_{1j,\mathrm{Pb}}^{z^{\prime\prime}}$	-0.1191	0.3508	-0.1430	0.033876	-0.0036785
$\frac{b_{1j,\text{Pb}}^z}{b_{0j,\text{Sn}}^z}$	0.1279	-0.4069	0.2173	-0.050428	0.0050662
$b_{1j,\mathrm{Sn}}^z$	-0.2264	0.6699	-0.2725	0.066119	-0.0073334

TABLE V. The coefficients in Eqs. (10a), (10b), (12a), and (12b).

B. Empirical relations with $\alpha_{\rm D}$

Next, we consider the derivation of the empirical formulae for M and z, using the dipole polarizability, $\alpha_{\rm D}$, for $^{208}{\rm Pb}$ and $^{132}{\rm Sn}$. In a similar way to the case with ΔR_n , we find that the neutron star mass with the fixed central density is strongly correlated to $\alpha_{\rm D}S_0$, weakly depending on the EOS models. In Fig. 7, we show the neutron star mass with $u_{\rm c}=1,2,$ and 3 as a function of $\alpha_{\rm D}^{\rm Pb}S_0$ in the left panel and $\alpha_{\rm D}^{\rm Sn}S_0$ in the right panel, where the solid lines denote the fitting given by

$$\frac{M}{M_{\odot}} = b_{0,\text{Pb}}^{M} + b_{1,\text{Pb}}^{M} \left(\frac{S_0}{30 \,\text{MeV}} \frac{\alpha_{\text{D}}^{\text{Pb}}}{20 \,\text{fm}^3} \right), \tag{9a}$$

$$\frac{M}{M_{\odot}} = b_{0,\text{Sn}}^{M} + b_{1,\text{Sn}}^{M} \left(\frac{S_0}{30 \,\text{MeV}} \frac{\alpha_{\text{D}}^{\text{Sn}}}{20 \,\text{fm}^3} \right). \tag{9b}$$

The coefficients in these fittings depend on the value of u_c , and we can derive their fitting as

$$b_{i,Pb}^{M} = \sum_{j=0}^{4} b_{ij,Pb}^{M} u_{c}^{j}, \tag{10a}$$

$$b_{i,\text{Sn}}^{M} = \sum_{j=0}^{4} b_{ij,\text{Sn}}^{M} u_{c}^{j}, \tag{10b}$$

with which the expected values are shown in Fig. 8 with the solid lines. The concrete values of $b_{ij,\text{Pb}}^M$ and $b_{ij,\text{Sn}}^M$ for i=0,1 and j=0—4 are listed in Table V.

Moreover, we also find that the gravitational redshift of the neutron star with the fixed central density is strongly associated with $\alpha_D S_0$, weakly depending on the EOS models. In fact, as shown in Fig. 9, it can be expressed as a function of $\alpha_D S_0$ for

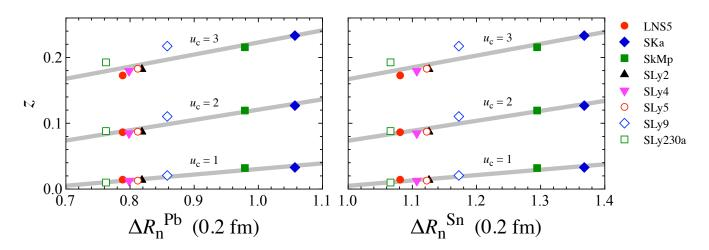


FIG. 5. The gravitational redshift of the neutron stars constructed with each EOS model is shown as a function of $\Delta R_n^{\rm Pb}$ in the left panel and $\Delta R_n^{\rm Sn}$ in the right panel for the stellar models with $u_c=1,2,$ and 3. The fitting lines are given by Eqs. (7a) and (7b).

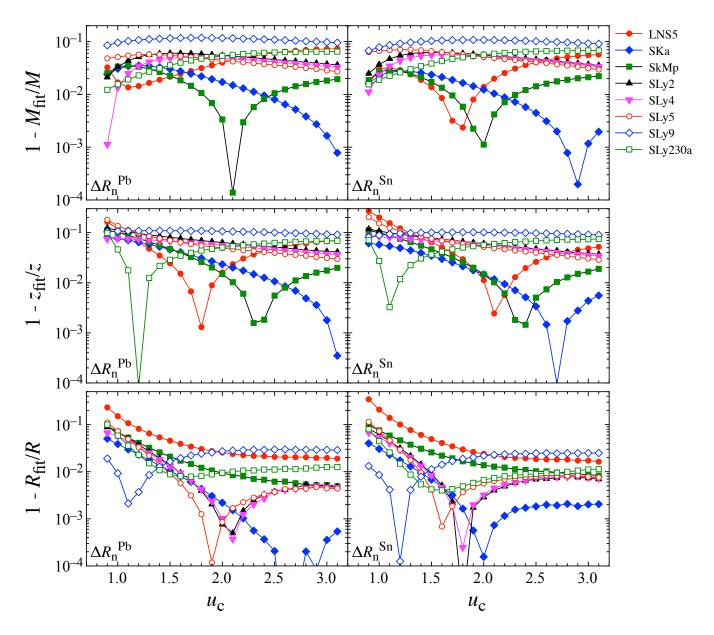


FIG. 6. Relative deviation of the stellar mass (M) and gravitational redshift (z) estimated with the empirical relations (Eqs. (5a)–(8b)) from those determined as the TOV solutions is shown as a function of u_c . The bottom panels correspond to the relative deviation of the stellar radius (R) predicted with the empirical formulae for M and z from that determined as the TOV solutions. The left and right panels correspond to the results obtained from the empirical formulae as a function of $\Delta R_n^{\rm Pb}$ and $\Delta R_n^{\rm Sn}$, respectively.

 $^{208}\mathrm{Pb}$ and $^{132}\mathrm{Sn}$, such as

$$z = b_{0,\text{Pb}}^z + b_{1,\text{Pb}}^z \left(\frac{S_0}{30 \,\text{MeV}} \frac{\alpha_{\text{D}}^{\text{Pb}}}{20 \,\text{fm}^3} \right), \tag{11a}$$

$$z = b_{0,\text{Pb}}^{z} + b_{1,\text{Pb}}^{z} \left(\frac{S_{0}}{30 \,\text{MeV}} \frac{\alpha_{\text{D}}^{\text{Pb}}}{20 \,\text{fm}^{3}} \right),$$

$$z = b_{0,\text{Sn}}^{z} + b_{1,\text{Sn}}^{z} \left(\frac{S_{0}}{30 \,\text{MeV}} \frac{\alpha_{\text{D}}^{\text{Sn}}}{20 \,\text{fm}^{3}} \right),$$
(11a)

where the coefficients of $b_{i,Pb}^z$ and $b_{i,Sn}^z$ should be expressed with u_c . We show such dependence in Fig. 8, where the solid lines

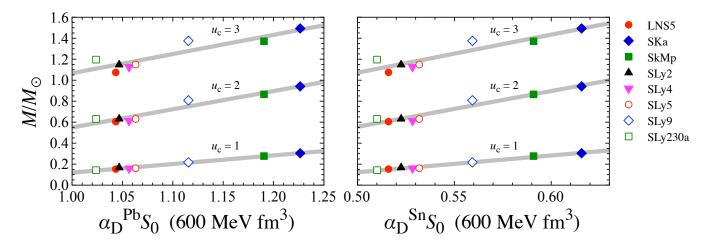


FIG. 7. The mass of the neutron stars constructed with each EOS model is shown as a function of $\alpha_D^{Pb}S_0$ in the left panel and $\alpha_D^{Sn}S_0$ in the right panel, where we show the results for $u_c = 1$, 2, and 3. The fitting lines are given by Eqs. (9a) and (9b).

are the fittings given by

$$b_{i,Pb}^{z} = \sum_{j=0}^{4} b_{ij,Pb}^{z} u_{c}^{j},$$
 (12a)

$$b_{i,\text{Sn}}^z = \sum_{j=0}^4 b_{ij,\text{Sn}}^z u_{\text{c}}^j.$$
 (12b)

The concrete values of $b_{ij,\rm Pb}^z$ and $b_{ij,\rm Sn}^z$ for i=0,1 and j=0–4 are listed in Table V .

Now, we have newly obtained the empirical formulae expressing M and z as a function of $\left(u_{\rm c}, \alpha_{\rm D}^{\rm Pb}S_0\right)$ or $\left(u_{\rm c}, \alpha_{\rm D}^{\rm Sn}S_0\right)$, respectively, as Eqs. (9) and (10) and Eqs. (11) and (12). In the top and middle panels of Fig. 10, we show the relative deviation of the estimation of mass and gravitational redshift with empirical formulae from those determined by integrating the TOV equations. From this figure, we find that the mass and gravitational redshift can be estimated within $\approx 8\,\%$ accuracy from the empirical formulae with $\alpha_{\rm D}^{\rm Pb}S_0$ or $\alpha_{\rm D}^{\rm Sn}S_0$. Additionally, one can estimate the stellar radius by combining these formulae for M and z, whose relative deviation from the stellar radius as the TOV solution is shown in the bottom panel of Fig. 10. From this figure, we find the stellar radius can be estimated within $\approx 2\,\%$ error for the neutron star for $u_{\rm c}=2$ –3. These empirical formulae are applicable in the range of $0.8 \lesssim u_{\rm c} \lesssim 3.0$ and $1.02 \lesssim \alpha_{\rm D}^{\rm Pb}S_0/\left(600\,{\rm MeV}\,{\rm fm}^3\right) \lesssim 1.23$ or $0.51 \lesssim \alpha_{\rm D}^{\rm Sn}S_0/\left(600\,{\rm MeV}\,{\rm fm}^3\right) \lesssim 0.62$.

IV. NEUTRON STAR MASS AND RADIUS RELATION

Using the empirical formula derived in this study, we see how the neutron star mass and radius depend on the experimental observables, i.e., ΔR_n and $\alpha_{\rm D} S_0$. For this purpose, we assume that $\Delta R_n^{\rm Pb}/(0.2\,{\rm fm})=0.9,\,\Delta R_n^{\rm Sn}/(0.2\,{\rm fm})=1.2,\,\alpha_{\rm D}^{\rm Pb} S_0/\left(600\,{\rm MeV\,fm^3}\right)=1.13,\,{\rm and}\,\alpha_{\rm D}^{\rm Sn}S_0/\left(600\,{\rm MeV\,fm^3}\right)=0.56$ as their test values here. These values are around the central values in the range of corresponding variables with the EOS models adopted in this study (see the horizontal axis in Figs. 3, 5, 7, and 9). Then, in Fig. 11, we show the neutron star mass and radius predicted from the empirical relations, adopting the error of $\pm 5\,\%$, $\pm 10\,\%$, and $\pm 15\,\%$ from the test values. In addition, the experimental value of $\Delta R_n^{\rm Pb}$ is known via PREX-II, i.e., $\Delta R_n^{\rm Pb}=0.283\pm0.071\,{\rm fm}$ [21], but this constraint is out of the range in which our empirical relation is applicable. On the other hand, the experimental value of $\alpha_{\rm D}^{\rm Pb}$ is $\alpha_{\rm D}^{\rm Pb}=20.1(6)\,{\rm fm}^3$ [62], which leads $0.94\lesssim\alpha_{\rm D}^{\rm Pb}S_0/\left(600\,{\rm MeV\,fm^3}\right)\lesssim1.18$, assuming that $S_0\approx31.6\pm2.7\,{\rm MeV}$ [23]. Since this is more or less inside the applicable range, we also show the predicted region in the neutron star mass and radius, using this experimental value, in the left-bottom panel in Fig. 11. From this figure, one can observe that the predicted neutron star mass and radius strongly depend on the experimental observables, even if one assumes the same errors in ΔR_n and $\alpha_{\rm D} S_0$. In fact, it seems that one can well predict the neutron star mass and radius, using the data of ΔR_n for $^{208}{\rm Pb}$. For example, once one would determine the value of ΔR_n for $^{208}{\rm Pb}$ within 10 % error, neutron star radius may be determined a few % accuracy.

To understand this situation, we see the EOS dependence of $\Delta R_n^{\rm Pb}$, $\Delta R_n^{\rm Sn}$, $\alpha_{\rm D}^{\rm Pb}S_0$, and $\alpha_{\rm D}^{\rm Sn}S_0$. From Figs. 3, 5, 7, and 9, one can observe the minimum and maximum values of $\Delta R_n^{\rm Pb}$, $\Delta R_n^{\rm Sn}$, $\alpha_{\rm D}^{\rm Pb}S_0$, and $\alpha_{\rm D}^{\rm Sn}S_0$ are given by SLy230a and SKa,

respectively. Now, to see how these variables strongly depend on the EOS models, we calculate their relative range through

$$\delta B = \frac{2(B_{\text{SKa}} - B_{\text{SLy230a}})}{B_{\text{SKa}} + B_{\text{SLy230a}}},\tag{13}$$

where B denotes the variables of $\Delta R_n^{\rm Pb}$, $\Delta R_n^{\rm Sn}$, $\alpha_{\rm D}^{\rm Pb}S_0$, and $\alpha_{\rm D}^{\rm Sn}S_0$. One can get $\delta\left(\Delta R_n^{\rm Pb}\right)=0.324$, $\delta\left(\Delta R_n^{\rm Sn}\right)=0.248$, $\delta\left(\alpha_{\rm D}^{\rm Pb}S_0\right)=0.180$, and $\delta\left(\alpha_{\rm D}^{\rm Sn}S_0\right)=0.186$. This means that the EOS dependence of $\Delta R_n^{\rm Pb}$ is stronger than those of $\alpha_{\rm D}^{\rm Pb}S_0$ or $\alpha_{\rm D}^{\rm Sn}S_0$. That is, if one considers the same errors in the experimental observables, such as $\pm 15\,\%$, $\alpha_{\rm D}^{\rm Pb}S_0$ or $\alpha_{\rm D}^{\rm Sn}S_0$ easily gets out from the applicable range. Actually, the values of $\alpha_{\rm D}^{\rm Pb}S_0$ and $\alpha_{\rm D}^{\rm Sn}S_0$ with $\pm 15\,\%$ errors from the test values are out of the applicable range. This is a reason why the neutron star mass and radius are relatively well predicted with the empirical formula with $\Delta R_n^{\rm Pb}$. Conversely, we may conclude that it is difficult to constrain the neutron star mass and radius from the dipole polarizability.

This tendency can be understood as follows: The neutron-skin thickness is basically determined by the isovector properties of the effective interaction, and accordingly, the neutron-skin thickness strongly correlates with the neutron excess (N-Z)/A (equivalent to an asymmetric parameter α), where N,Z, and A denote the neutron number, proton number, and atomic mass number of each nucleus. Since the neutron excess of ^{208}Pb is smaller than ^{132}Sn , the absolute value of ΔR_n for ^{208}Pb is smaller than that for ^{132}Sn . On the other hand, the deviation of ΔR_n among the models in ^{208}Pb , i.e., y-axis of Fig. 1, is, eventually, almost the same as those in ^{132}Sn . Accordingly, $\delta\left(\Delta R_n^{\text{Pb}}\right)$ becomes larger than $\delta\left(\Delta R_n^{\text{Sn}}\right)$, although the accuracy of ΔR_n^{Pb} is expected to be better than ΔR_n^{Sn} since ^{132}Sn is an exotic nucleus.

In contrast, α_D is associated with the isoscalar properties of the effective interaction; indeed, $\alpha_D S_0$ correlates with $A \langle r^2 \rangle$ with the mean-square radius of the nucleus $\langle r^2 \rangle$ [51, 69, 70]. Eventually, the deviation of $\alpha_D S_0$ among the models, i.e., y-axis of Fig. 2, scales with the absolute value. Isoscalar properties of the effective interaction are determined better than isovector ones. Thus, $\delta (\alpha_D S_0)$ is smaller than $\delta (\Delta R_n)$.

Finally, in Fig. 12, we compare the expected region of neutron star mass and radius with the resultant empirical formula of $\Delta R_n^{\rm Pb}$, i.e., Eqs. (5a), (6a), (7a), and (8a), assuming that $\Delta R_n^{\rm Pb} = (0.9 \pm 0.09) \times 0.2 \, {\rm fm} \ (\pm 10 \, \%$ deviation) to the other constraints. As shown in Fig. 11, for the neutron star model predicted with the empirical formula of $\Delta R_n^{\rm Pb}$, we only plot the stellar model whose central density is up to threefold the saturation density. In the same figure, we show the constraints on the neutron star mass and radius obtained from the various astronomical observations; the gravitational wave observations in the GW170817 event, i.e., the $1.4 M_{\odot}$ neutron star radius is less than 13.6 km [8], whose constraint may become more severe by combining with the multimessenger observations and nuclear theory [71, 72]; the x-ray observations via NICER for PSR J0030+0451 [16, 17] and MSP J0740+6620 [18, 19]; the observations of x-ray burst through the theoretical models [73]; and the identification of the magnetar quasi-periodic oscillations observed in GRB 200415A with the crustal torsional oscillations [74]. As the theoretical constraint, the top-left region can be excluded from the causality [75]. We also show the mass and radius region predicted with the empirical formulae with the nuclear saturation parameters, i.e., $\eta = \left(K_0 L^2\right)^{1/3}$ [24], assuming that $L = 60 \pm 20$ and $K_0 = 240 \pm 20 \, {\rm MeV}$ as their fiducial values, where the central density is considered to be less than twice the saturation density. Furthermore, for reference, the neutron star models constructed with some of the EOS models adopted in this study, such as the SKa, SkMp, and SLy4, are also shown with dotted lines.

V. CONCLUSION

The nuclear saturation parameters must be important parameters characterizing the EOS models. But, they are usually constrained from the experimental data through a kind of theoretical model. To avoid such a circumvention way and to directly discuss the neutron star properties, such as the mass and radius, with the experimental data, we derive the empirical formulae expressing the neutron star mass and its gravitational redshift, as a function of the normalized central density, $u_c = \rho_c/\rho_0$, and neutron-skin thickness or the dipole polarizability for ^{208}Pb or ^{132}Sn . These formulae can predict the neutron star mass and its gravitational redshift within $\approx 10\%$ accuracy, while the stellar radius is estimated within a few % accuracy by combining the resultant empirical formulae. Then, using the empirical formulae, we see how the neutron star mass and radius depend on the experimental data, i.e., the neutron-skin thickness and dipole polarizability of ^{208}Pb or ^{132}Sn . As a result, we find that the neutron star mass and radius are relatively more sensitive to the data of the neutron-skin thickness ^{208}Pb , while they seem to be less sensitive to the dipole polarizability. As an example, we show that the neutron star radius could be determined within a few % accuracy once the neutron-skin thickness ^{208}Pb would be determined within 10% errors. In this study, we successfully derive the empirical formulae expressing the neutron star mass and its gravitational redshift, but the applicable range may not be so wide. This is because the sample number of the EOS models is not so much, due to the lack of availability of the EOS models. To extend the applicable range, we will consider if we could update the empirical formulae by collecting a variety of EOS models as possible.

ACKNOWLEDGMENTS

HS is grateful to Susumu Shimoura for his valuable comments. TN is grateful to Li-Gang Cao for his comments on the LNS functional. This work is supported in part by Japan Society for the Promotion of Science (JSPS) KAKENHI Grant Numbers JP19KK0354, JP21H01088, and JP22K20372, by Pioneering Program of RIKEN for Evolution of Matter in the Universe (r-EMU), by the RIKEN Special Postdoctoral Researchers Program, and by the Science and Technology Hub Collaborative Research Program from RIKEN Cluster for Science, Technology and Innovation Hub (RCSTI). The numerical calculations were partly performed on cluster computers at the RIKEN iTHEMS program.

- [1] S. L. Shapiro and S. A. Teukolsky, *Black Holes, White Dwarfs, and Neutron Stars: The Physics of Compact Objects* (Wiley-Interscience, New York, 1983).
- [2] P. B. Demorest, T. Pennucci, S. M. Ransom, M. S. E. Roberts, and J. W. T. Hessels, A two-solar-mass neutron star measured using Shapiro delay, Nature 467, 1081 (2010).
- [3] J. Antoniadis, P. C. C. Freire, N. Wex, T. M. Tauris, R. S. Lynch, M. H. van Kerkwijk, M. Kramer, C. Bassa, V. S. Dhillon, T. Driebe, J. W. T. Hessels, V. M. Kaspi, V. I. Kondratiev, N. Langer, T. R. Marsh, M. A. McLaughlin, T. T. Pennucci, S. M. Ransom, I. H. Stairs, J. van Leeuwen, J. P. W. Verbiest, and D. G. Whelan, A Massive Pulsar in a Compact Relativistic Binary, Science 340, 448 (2013).
- [4] H. T. Cromartie, E. Fonseca, S. M. Ransom, P. B. Demorest, Z. Arzoumanian, H. Blumer, P. R. Brook, M. E. DeCesar, T. Dolch, J. A. Ellis, R. D. Ferdman, E. C. Ferrara, N. Garver-Daniels, P. A. Gentile, M. L. Jones, M. T. Lam, D. R. Lorimer, R. S. Lynch, M. A. McLaughlin, C. Ng, D. J. Nice, R. Pennucci, T. T. Spiewak, I. H. Stairs, K. Stovall, J. K. Swiggum, and W. W. Zhu, Relativistic Shapiro delay measurements of an extremely massive millisecond pulsar, Nat. Astron. 4, 72 (2020).
- [5] E. Fonseca, H. T. Cromartie, T. T. Pennucci, P. S. Ray, A. Y. Kirichenko, S. M. Ransom, P. B. Demorest, I. H. Stairs, Z. Arzoumanian, L. Guillemot, A. Parthasarathy, M. Kerr, I. Cognard, P. T. Baker, H. Blumer, P. R. Brook, M. DeCesar, T. Dolch, F. A. Dong, E. C. Ferrara, W. Fiore, N. Garver-Daniels, D. C. Good, R. Jennings, M. L. Jones, V. M. Kaspi, M. T. Lam, D. R. Lorimer, J. Luo, A. McEwen, J. W. McKee, M. A. McLaughlin, N. McMann, B. W. Meyers, A. Naidu, C. Ng, D. J. Nice, N. Pol, H. A. Radovan, B. Shapiro-Albert, C. M. Tan, S. P. Tendulkar, J. K. Swiggum, H. M. Wahl, and W. W. Zhu, Refined Mass and Geometric Measurements of the High-mass PSR J0740+6620, Astrophys. J. Lett. 915, L12 (2021).
- [6] B. P. Abbott, R. Abbott, T. D. Abbott, F. Acernese, K. Ackley, C. Adams, T. Adams, P. Addesso, R. X. Adhikari, V. B. Adya, et al. (LIGO Scientific Collaboration and Virgo Collaboration), GW170817: Observation of Gravitational Waves from a Binary Neutron Star Inspiral, Phys. Rev. Lett. 119, 161101 (2017).
- [7] B. P. Abbott, R. Abbott, T. D. Abbott, S. Abraham, F. Acernese, K. Ackley, C. Adams, R. X. Adhikari, V. B. Adya, C. Affeldt, *et al.*, GW190425: Observation of a Compact Binary Coalescence with Total Mass $\sim 3.4 M_{\odot}$, Astrophys. J. Lett. **892**, L3 (2020).
- [8] E. Annala, T. Gorda, A. Kurkela, and A. Vuorinen, Gravitational-Wave Constraints on the Neutron-Star-Matter Equation of State, Phys. Rev. Lett. 120, 172703 (2018).
- [9] K. R. Pechenick, C. Ftaclas, and J. M. Cohen, Hot spots on neutron stars The near-field gravitational lens, Astrophys. J. 274, 846 (1983).
- [10] D. A. Leahy and L. Li, Including the effect of gravitational light bending in X-ray profile modelling, Mon. Not. R. Astron. Soc. 277, 1177 (1995).
- [11] J. Poutanen and M. Gierliński, On the nature of the X-ray emission from the accreting millisecond pulsar SAX J1808.4–3658, Mon. Not. R. Astron. Soc. **343**, 1301 (2003).
- [12] D. Psaltis and F. Özel, Pulse Profiles from Spinning Neutron Stars in The Hartle—Thorne Approximation, Astrophys. J. 792, 87 (2014).
- [13] H. Sotani and U. Miyamoto, Pulse profiles of highly compact pulsars in general relativity, Phys. Rev. D 98, 044017 (2018).
- [14] H. Sotani and U. Miyamoto, Systematical study of pulsar light curves with special relativistic effects, Phys. Rev. D 98, 103019 (2018).
- [15] H. Sotani, Light curves from highly compact neutron stars with spot size effect, Phys. Rev. D 101, 063013 (2020).
- [16] T. E. Riley, A. L. Watts, S. Bogdanov, P. S. Ray, R. M. Ludlam, S. Guillot, Z. Arzoumanian, C. L. Baker, A. V. Bilous, D. Chakrabarty, K. C. Gendreau, A. K. Harding, W. C. G. Ho, J. M. Lattimer, S. M. Morsink, and T. E. Strohmayer, A NICER View of PSR J0030+0451: Millisecond Pulsar Parameter Estimation, Astrophys. J. Lett. 887, L21 (2019).
- [17] M. C. Miller, F. K. Lamb, A. J. Dittmann, S. Bogdanov, Z. Arzoumanian, K. C. Gendreau, S. Guillot, A. K. Harding, W. C. G. Ho, J. M. Lattimer, R. M. Ludlam, S. Mahmoodifar, S. M. Morsink, P. S. Ray, T. E. Strohmayer, K. S. Wood, T. Enoto, R. Foster, T. Okajima, G. Prigozhin, and Y. Soong, PSR J0030+0451 Mass and Radius from NICER Data and Implications for the Properties of Neutron Star Matter, Astrophys. J. Lett. 887, L24 (2019).
- [18] T. E. Riley, A. L. Watts, P. S. Ray, S. Bogdanov, S. Guillot, S. M. Morsink, A. V. Bilous, Z. Arzoumanian, D. Choudhury, J. S. Deneva, K. C. Gendreau, A. K. Harding, W. C. G. Ho, J. M. Lattimer, M. Loewenstein, R. M. Ludlam, C. B. Markwardt, T. Okajima, C. Prescod-Weinstein, R. A. Remillard, M. T. Wolff, E. Fonseca, H. T. Cromartie, M. Kerr, T. T. Pennucci, A. Parthasarathy, S. Ransom, I. Stairs, L. Guillemot, and I. Cognard, A NICER View of the Massive Pulsar PSR J0740+6620 Informed by Radio Timing and XMM-Newton Spectroscopy, Astrophys. J. Lett. 918, L27 (2021).
- [19] M. C. Miller, F. K. Lamb, A. J. Dittmann, S. Bogdanov, Z. Arzoumanian, K. C. Gendreau, S. Guillot, W. C. G. Ho, J. M. Lattimer, M. Loewenstein, S. M. Morsink, P. S. Ray, M. T. Wolff, C. L. Baker, T. Cazeau, S. Manthripragada, C. B. Markwardt, T. Okajima, S. Pollard, I. Cognard, H. T. Cromartie, E. Fonseca, L. Guillemot, M. Kerr, A. Parthasarathy, T. T. Pennucci, S. Ransom, and I. Stairs, The Radius of PSR J0740+6620 from NICER and XMM-Newton Data, Astrophys. J. Lett. 918, L28 (2021).

- [20] J. Estee, W. G. Lynch, C. Y. Tsang, J. Barney, G. Jhang, M. B. Tsang, R. Wang, M. Kaneko, J. W. Lee, T. Isobe, M. Kurata-Nishimura, T. Murakami, D. S. Ahn, L. Atar, T. Aumann, H. Baba, K. Boretzky, J. Brzychczyk, G. Cerizza, N. Chiga, N. Fukuda, I. Gasparic, B. Hong, A. Horvat, K. Ieki, N. Inabe, Y. J. Kim, T. Kobayashi, Y. Kondo, P. Lasko, H. S. Lee, Y. Leifels, J. Łukasik, J. Manfredi, A. B. McIntosh, P. Morfouace, T. Nakamura, N. Nakatsuka, S. Nishimura, H. Otsu, P. Pawłowski, K. Pelczar, D. Rossi, H. Sakurai, C. Santamaria, H. Sato, H. Scheit, R. Shane, Y. Shimizu, H. Simon, A. Snoch, A. Sochocka, T. Sumikama, H. Suzuki, D. Suzuki, H. Takeda, S. Tangwancharoen, H. Toernqvist, Y. Togano, Z. G. Xiao, S. J. Yennello, Y. Zhang, and M. D. Cozma (SπRIT Collaboration), Probing the Symmetry Energy with the Spectral Pion Ratio, Phys. Rev. Lett. 126, 162701 (2021).
- [21] B. T. Reed, F. J. Fattoyev, C. J. Horowitz, and J. Piekarewicz, Implications of PREX-2 on the Equation of State of Neutron-Rich Matter, Phys. Rev. Lett. 126, 172503 (2021).
- [22] X. Viñas, M. Centelles, X. Roca-Maza, and M. Warda, Density dependence of the symmetry energy from neutron skin thickness in finite nuclei, Eur. Phys. J. A 50, 27 (2014).
- [23] B.-A. Li, P. G. Krastev, D.-H. Wen, and N.-B. Zhang, Towards understanding astrophysical effects of nuclear symmetry energy, Eur. Phys. J. A 55, 117 (2019).
- [24] H. Sotani, K. Iida, K. Oyamatsu, and A. Ohnishi, Mass and radius formulas for low-mass neutron stars, Prog. Theor. Exp. Phys. 2014, 051E01 (2014).
- [25] H. Sotani and H. Togashi, Neutron star mass formula with nuclear saturation parameters, Phys. Rev. D 105, 063010 (2022).
- [26] H. Sotani and S. Ota, Neutron star mass formula with nuclear saturation parameters for asymmetric nuclear matter, Phys. Rev. D **106**, 103005 (2022).
- [27] H. Sotani, N. Nishimura, and T. Naito, New constraints on the neutron-star mass and radius relation from terrestrial nuclear experiments, Prog. Theor. Exp. Phys. 2022, 041D01 (2022).
- [28] J. Erler, C. J. Horowitz, W. Nazarewicz, M. Rafalski, and P.-G. Reinhard, Energy density functional for nuclei and neutron stars, Phys. Rev. C 87, 044320 (2013).
- [29] H. Kurasawa and T. Suzuki, The mean-square radius of the neutron distribution in the relativistic and non-relativistic mean-field models, Prog. Theor. Exp. Phys. 2022, 023D03 (2022).
- [30] P.-G. Reinhard and W. Nazarewicz, Information content of the differences in the charge radii of mirror nuclei, Phys. Rev. C 105, L021301 (2022).
- [31] P.-G. Reinhard, X. Roca-Maza, and W. Nazarewicz, Combined Theoretical Analysis of the Parity-Violating Asymmetry for ⁴⁸Ca and ²⁰⁸Pb, Phys. Rev. Lett. **129**, 232501 (2022).
- [32] T. Naito, X. Roca-Maza, G. Colò, H. Liang, and H. Sagawa, Isospin symmetry breaking in the charge radius difference of mirror nuclei, Phys. Rev. C 106, L061306 (2022).
- [33] T. Naito, G. Colò, H. Liang, X. Roca-Maza, and H. Sagawa, Effects of Coulomb and isospin symmetry breaking interactions on neutron-skin thickness, arXiv:2302.08421 [nucl-th] (2023).
- [34] P.-G. Reinhard, X. Roca-Maza, and W. Nazarewicz, Information Content of the Parity-Violating Asymmetry in ²⁰⁸Pb, Phys. Rev. Lett. 127, 232501 (2021).
- [35] https://compose.obspm.fr/.
- [36] D. Gambacurta, L. Li, G. Colò, U. Lombardo, N. Van Giai, and W. Zuo, Determination of local energy density functionals from Brueckner-Hartree-Fock calculations, Phys. Rev. C 84, 024301 (2011).
- [37] H. S. Köhler, Skyrme force and the mass formula, Nucl. Phys. A 258, 301 (1976).
- [38] L. Bennour, P.-H. Heenen, P. Bonche, J. Dobaczewski, and H. Flocard, Charge distributions of ²⁰⁸Pb, ²⁰⁶Pb, and ²⁰⁵Tl and the mean-field approximation, Phys. Rev. C **40**, 2834 (1989).
- [39] E. Chabanat, Interactions effectivespour desconditions extrêmes d'isospin, Ph.D. thesis, Université Claude Bernard Lyon 1 (1995).
- [40] E. Chabanat, P. Bonche, P. Haensel, J. Meyer, and R. Schaeffer, A Skyrme parametrization from subnuclear to neutron star densities Part II. Nuclei far from stabilities, Nucl. Phys. A 635, 231 (1998).
- [41] E. Chabanat, P. Bonche, P. Haensel, J. Meyer, and R. Schaeffer, A Skyrme parametrization from subnuclear to neutron star densities, Nucl. Phys. A 627, 710 (1997).
- [42] D. Vautherin and D. M. Brink, Hartree-Fock Calculations with Skyrme's Interaction. I. Spherical Nuclei, Phys. Rev. C 5, 626 (1972).
- [43] M. Bender, P.-H. Heenen, and P.-G. Reinhard, Self-consistent mean-field models for nuclear structure, Rev. Mod. Phys. 75, 121 (2003).
- [44] P. Danielewicz and J. Lee, Symmetry energy I: Semi-infinite matter, Nucl. Phys. A 818, 36 (2009).
- [45] K. Yoshida, Spin–Isospin response of deformed neutron-rich nuclei in a self-consistent Skyrme energy-density-functional approach, Prog. Theor. Exp. Phys. 2013, 113D02 (2013).
- [46] P. Danielewicz and J. Lee, Symmetry energy II: Isobaric analog states, Nucl. Phys. A 922, 1 (2014).
- [47] P. Danielewicz, P. Singh, and J. Lee, Symmetry energy III: Isovector skins, Nucl. Phys. A 958, 147 (2017).
- [48] T. Naito, T. Oishi, H. Sagawa, and Z. Wang, Comparative study on charge radii and their kinks at magic numbers, arXiv:2209.02857 [nucl-th] (2022).
- [49] M. Bender, K. Rutz, P.-G. Reinhard, and J. Maruhn, Consequences of the center–of–mass correction in nuclear mean–field models, Eur. Phys. J. A 7, 467 (2000).
- [50] X. Roca-Maza, M. Centelles, X. Viñas, and M. Warda, Neutron Skin of ²⁰⁸Pb, Nuclear Symmetry Energy, and the Parity Radius Experiment, Phys. Rev. Lett. 106, 252501 (2011).
- [51] X. Roca-Maza, M. Brenna, G. Colò, M. Centelles, X. Viñas, B. K. Agrawal, N. Paar, D. Vretenar, and J. Piekarewicz, Electric dipole polarizability in ²⁰⁸Pb: Insights from the droplet model, Phys. Rev. C **88**, 024316 (2013).
- [52] J. P. Blaizot, Nuclear compressibilities, Phys. Rep. 64, 171 (1980).
- [53] J. Piekarewicz, Why is the equation of state for tin so soft?, Phys. Rev. C 76, 031301 (2007).
- [54] U. Garg and G. Colò, The compression-mode giant resonances and nuclear incompressibility, Prog. Part. Nucl. Phys. 101, 55 (2018).

- [55] Z. Z. Li, Y. F. Niu, and G. Colò, Towards a Unified Description of Isoscalar Giant Monopole Resonances in a Self-Consistent Quasiparticle-Vibration Coupling Approach, arXiv:2211.01264 [nucl-th] (2022).
- [56] G. Colò, L. Cao, N. Van Giai, and L. Capelli, Self-consistent RPA calculations with Skyrme-type interactions: The skyrme_rpa program, Comput. Phys. Commun. **184**, 142 (2013).
- [57] J. Zenihiro *et al.*, Direct determination of the neutron skin thicknesses in 40,48 Ca from proton elastic scattering at $E_p = 295$ MeV, arXiv:1810.11796 [nucl-ex] (2018).
- [58] D. Adhikari, H. Albataineh, D. Androic, K. A. Aniol, D. S. Armstrong, T. Averett, C. Ayerbe Gayoso, S. K. Barcus, V. Bellini, R. S. Beminiwattha, J. F. Benesch, H. Bhatt, D. Bhatta Pathak, D. Bhetuwal, B. Blaikie, J. Boyd, Q. Campagna, A. Camsonne, G. D. Cates, Y. Chen, C. Clarke, J. C. Cornejo, S. Covrig Dusa, M. M. Dalton, P. Datta, A. Deshpande, D. Dutta, C. Feldman, E. Fuchey, C. Gal, D. Gaskell, T. Gautam, M. Gericke, C. Ghosh, I. Halilovic, J.-O. Hansen, O. Hassan, F. Hauenstein, W. Henry, C. J. Horowitz, C. Jantzi, S. Jian, S. Johnston, D. C. Jones, S. Kakkar, S. Katugampola, C. Keppel, P. M. King, D. E. King, K. S. Kumar, T. Kutz, N. Lashley-Colthirst, G. Leverick, H. Liu, N. Liyanage, J. Mammei, R. Mammei, M. McCaughan, D. McNulty, D. Meekins, C. Metts, R. Michaels, M. Mihovilovic, M. M. Mondal, J. Napolitano, A. Narayan, D. Nikolaev, V. Owen, C. Palatchi, J. Pan, B. Pandey, S. Park, K. D. Paschke, M. Petrusky, M. L. Pitt, S. Premathilake, B. Quinn, R. Radloff, S. Rahman, M. N. H. Rashad, A. Rathnayake, B. T. Reed, P. E. Reimer, R. Richards, S. Riordan, Y. R. Roblin, S. Seeds, A. Shahinyan, P. Souder, M. Thiel, Y. Tian, G. M. Urciuoli, E. W. Wertz, B. Wojtsekhowski, B. Yale, T. Ye, A. Yoon, W. Xiong, A. Zec, W. Zhang, J. Zhang, and X. Zheng (CREX Collaboration), Precision determination of the neutral weak form factor of ⁴⁸Ca, Phys. Rev. Lett. 129, 042501 (2022).
- [59] J. Birkhan, M. Miorelli, S. Bacca, S. Bassauer, C. A. Bertulani, G. Hagen, H. Matsubara, P. von Neumann-Cosel, T. Papenbrock, N. Pietralla, V. Y. Ponomarev, A. Richter, A. Schwenk, and A. Tamii, Electric dipole polarizability of ⁴⁸Ca and implications for the neutron skin, Phys. Rev. Lett. 118, 252501 (2017).
- [60] J. Zenihiro, H. Sakaguchi, T. Murakami, M. Yosoi, Y. Yasuda, S. Terashima, Y. Iwao, H. Takeda, M. Itoh, H. P. Yoshida, and M. Uchida, Neutron density distributions of 204,206,208 Pb deduced via proton elastic scattering at $E_p = 295$ MeV, Phys. Rev. C **82**, 044611 (2010).
- [61] A. Tamii, I. Poltoratska, P. von Neumann-Cosel, Y. Fujita, T. Adachi, C. A. Bertulani, J. Carter, M. Dozono, H. Fujita, K. Fujita, K. Hatanaka, D. Ishikawa, M. Itoh, T. Kawabata, Y. Kalmykov, A. M. Krumbholz, E. Litvinova, H. Matsubara, K. Nakanishi, R. Neveling, H. Okamura, H. J. Ong, B. Özel-Tashenov, V. Y. Ponomarev, A. Richter, B. Rubio, H. Sakaguchi, Y. Sakemi, Y. Sasamoto, Y. Shimbara, Y. Shimizu, F. D. Smit, T. Suzuki, Y. Tameshige, J. Wambach, R. Yamada, M. Yosoi, and J. Zenihiro, Complete Electric Dipole Response and the Neutron Skin in 208 Pb, Phys. Rev. Lett. 107, 062502 (2011).
- [62] A. Tamii, Complete Dipole Response in ²⁰⁸Pb, Prog. Theor. Phys. Suppl. **196**, 166 (2012).
- [63] U. C. Perera, A. V. Afanasjev, and P. Ring, Charge radii in covariant density functional theory: A global view, Phys. Rev. C 104, 064313 (2021).
- [64] H. Sagawa, S. Yoshida, T. Naito, T. Uesaka, J. Zenihiro, J. Tanaka, and T. Suzuki, Isovector density and isospin impurity in ⁴⁰Ca, Phys. Lett. B 829, 137072 (2022).
- [65] Z.-X. Yang, X.-H. Fan, T. Naito, Z.-M. Niu, Z.-P. Li, and H. Liang, Calibration of nuclear charge density distribution by back-propagation neural networks, arXiv:2205.15649 [nucl-th] (2022).
- [66] F. Minato, H. Sagawa, and S. Yoshida, Ground state correlations on ground state densities and total binding energies of 40Ca, 48Ca and 208Pb, arXiv:2208.13938 [nucl-th] (2022).
- [67] Z. Zhang, Y. Lim, J. W. Holt, and C. M. Ko, Nuclear dipole polarizability from mean-field modeling constrained by chiral effective field theory, Phys. Lett. B 777, 73 (2018).
- [68] In this study, we focus only on the neutron-skin thickness and the dipole polarizability as the experimental observables. But, it has been shown that the parity-violating asymmetry for ²⁰⁸Pb is also strongly associated with the neutron-skin thickness almost independently of the EOS models [50]. So, one may derive the empirical formula expressing the neutron star mass and gravitational redshift, using the parity-violating asymmetry.
- [69] W. D. Myers and W. J. Swiatecki, The nuclear droplet model for arbitrary shapes, Ann. Phys. 84, 186 (1974).
- [70] J. Meyer, Q. P., and B. K. Jennings, The isovector dipole mode: A simple sum rule approach, Nucl. Phys. A 385, 269 (1982).
- [71] C. D. Capano, I. Tews, S. M. Brown, B. Margalit, S. De, S. Kumar, D. A. Brown, B. Krishnan, and S. Reddy, Stringent constraints on neutron-star radii from multimessenger observations and nuclear theory, Nat. Astron. 4, 625 (2020).
- [72] T. Dietrich, M. W. Coughlin, P. T. H. Pang, M. Bulla, J. Heinzel, L. Issa, I. Tews, and S. Antier, Multimessenger constraints on the neutron-star equation of state and the Hubble constant, Science 370, 1450 (2020).
- [73] A. W. Steiner, J. M. Lattimer, and E. F. Brown, The Neutron Star Mass-Radius Relation and The Equation of State of Dense Matter, Astrophys. J. Lett. **765**, L5 (2013).
- [74] H. Sotani, K. D. Kokkotas, and N. Stergioulas, Neutron star mass-radius constraints using the high-frequency QPOs of GRB 200415A, arXiv:2303.03150 [astro-ph.HE] (2023).
- [75] J. M. Lattimer, The Nuclear Equation of State and Neutron Star Masses, Annu. Rev. Nucl. Part. Sci. 62, 485 (2012).

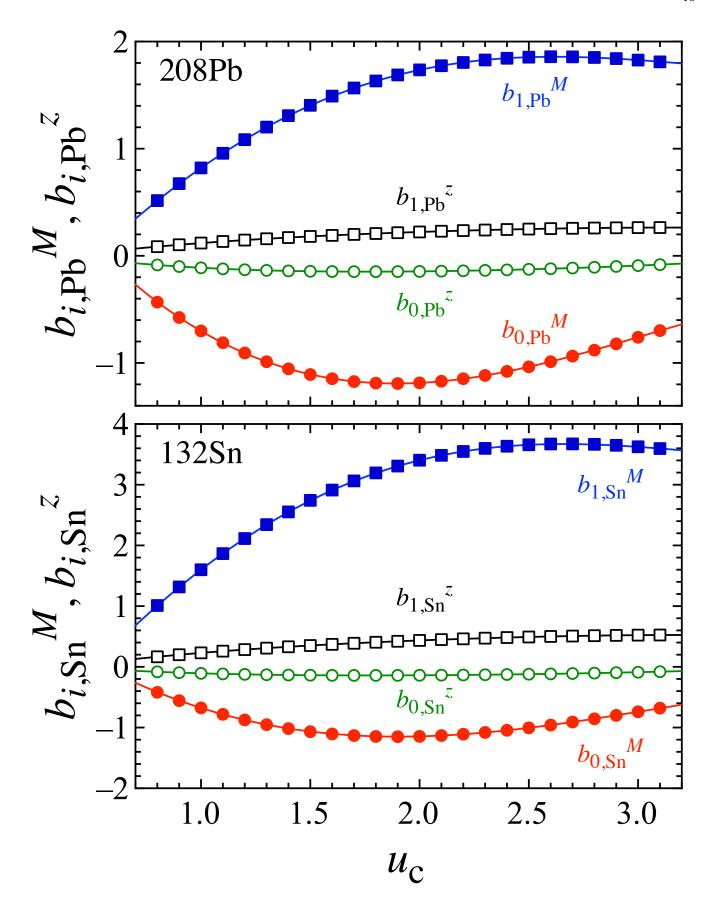


FIG. 8. The coefficients in Eqs. (9a), (9b), (11a), and (11b) are shown as a function of u_c , where in the top and bottom panels correspond to the coefficients in the formulae with the data of 208 Pb and 132 Sn, respectively, while the solid lines denote the fitting lines given by Eqs. (10a), (10b), (12a), and (12b).

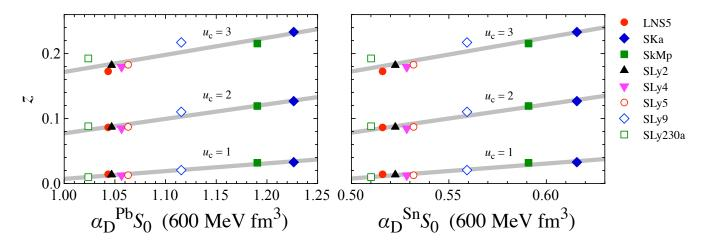


FIG. 9. The gravitational redshift of the neutron stars constructed with each EOS model is shown as a function of $\alpha_{\rm D}^{\rm Pb}S_0$ in the left panel and $\alpha_{\rm D}^{\rm Sn}S_0$ in the right panel, where we show the results for $u_{\rm c}=1,2,$ and 3. The fitting lines are given by Eqs. (11a) and (11b).

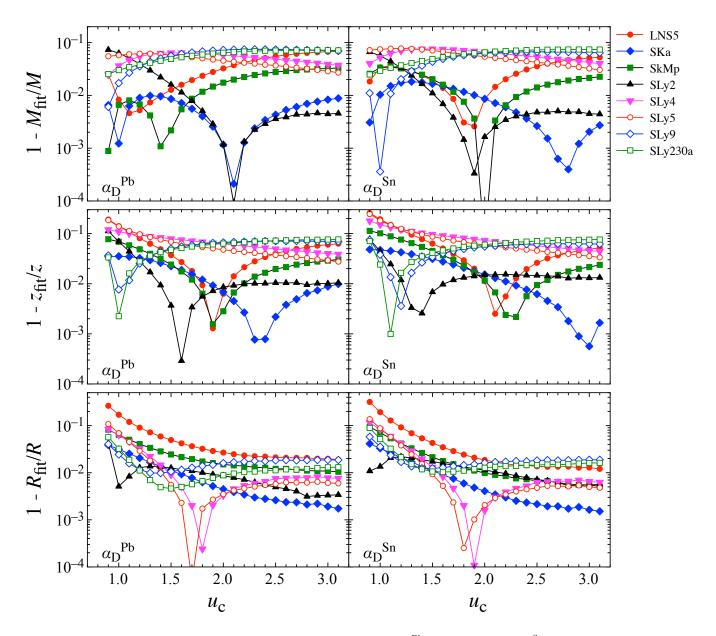


FIG. 10. Same as in Fig. 6, but with the empirical formulae using α_D^{Pb} in the left panel and α_D^{Sn} in the right panel.

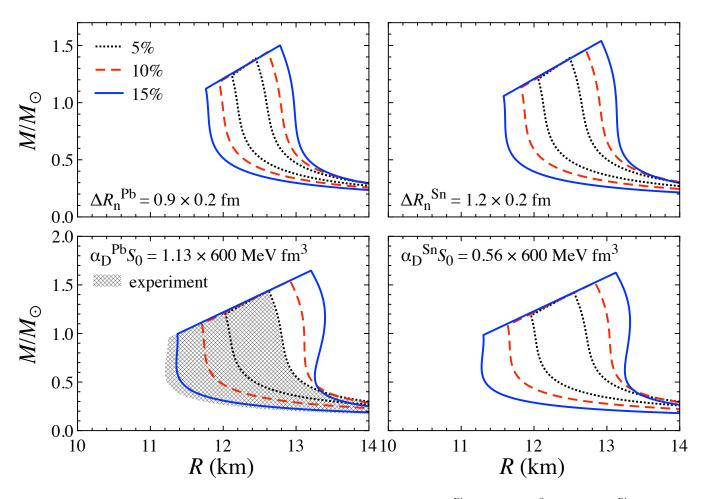


FIG. 11. The neutron star mass and radius predicted with the empirical formulae with $\Delta R_n^{\rm Pb}$ (top-left), $\Delta R_n^{\rm Sn}$ (top-right), $\alpha_{\rm D}^{\rm Pb}S_0$ (bottom-left), and $\alpha_{\rm D}^{\rm Sn}S_0$ (top-left), where we assume that $\Delta R_n^{\rm Pb}/(0.2\,{\rm fm})=0.9$, $\Delta R_n^{\rm Sn}/(0.2\,{\rm fm})=1.2$, $\alpha_{\rm D}^{\rm Pb}S_0/(600\,{\rm MeV\,fm^3})=1.13$, $\alpha_{\rm D}^{\rm Sn}S_0/(600\,{\rm MeV\,fm^3})=0.56$ as their test values. The dotted, dashed, and solid lines denote the region of the neutron star mass and radius with $\pm 5\,\%$, $\pm 10\,\%$, and $\pm 15\,\%$ deviation from the test values. In the left-bottom panel, we also show the shaded region as the predicted region from the experimental value of $\alpha_{\rm D}^{\rm Pb}=20.1(6)\,{\rm fm^3}$ together with the fiducial value of S_0 (see text for details).

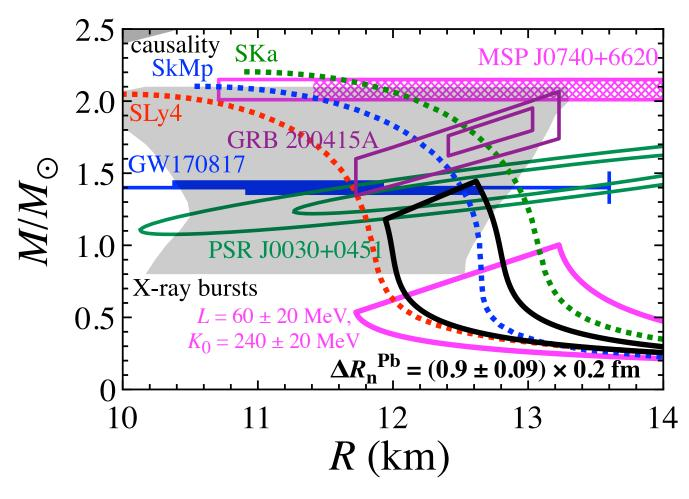


FIG. 12. The neutron star mass and radius predicted with our empirical formula given by Eqs. (5a), (6a), (7a), and (8a), assuming that $\Delta R_n^{\rm Pb} = (0.9 \pm 0.09) \times 0.2$ fm. In the figure, we also plot the constraints from the astronomical observations in GW170817, by NICER (PSR J0030+451 and MSP J0740+6620), via X-ray bursts, and with the magnetar QPOs (GRB 200415A), together with the mass and radius region predicted with the mass formulae with the nuclear saturation parameters, assuming $L=60\pm20$ and $K_0=240\pm20$ MeV. The top-left region is excluded from the causality. For reference, the mass and radius for the neutron stars constructed with the SKa, SkMp, and SLy4 EOSs are shown with the dotted lines. See the text for the details.