ARTICLE TEMPLATE

Fractional and tempered fractional models for Reynolds-averaged Navier-Stokes equations

Pavan Pranjivan Mehta^a

^a SISSA, International School of Advanced Studies, Trieste, Italy Via Bonomea, 265, 34136 Trieste TS, Italy

ARTICLE HISTORY

Compiled June 29, 2023

ABSTRACT

Turbulence is a non-local phenomenon and has multiple-scales. Non-locality can be addressed either implicitly or explicitly. Implicitly, by subsequent resolution of all spatio-temporal scales. However, if directly solved for the temporal or spatially averaged fields, a closure problem arises on account of missing information between two points. To solve the closure problem in Reynolds-averaged Navier-Stokes equations (RANS), an eddy-viscosity hypotheses has been a popular modelling choice, where it follows either a linear or non-linear stress-strain relationship. Here, a nonconstant diffusivity is introduced. Such a non-constant diffusivity is also characteristic of non-Fickian diffusion equation addressing anomalous diffusion process. An alternative approach, is a fractional derivative based diffusion equations. Thus, in the paper, we formulate a fractional stress-strain relationship using variable-order Caputo fractional derivative. This provides new opportunities for future modelling effort.

We pedagogically study of our model construction, starting from one-sided model and followed by two-sided model applied to channel, couette and pipe flow. Non-locality at a point is the amalgamation of all the effects, thus we find the two-sided model is physically consistent. Further, our construction can also addresses viscous effects, which is a local process. Thus, our fractional model addresses the amalgamation of local and non-local process. We also show its validity at infinite Reynolds number limit. An expression for the fractional order is also found, thereby solving the closure problem for the considered cases.

This study is further extended to tempered fractional calculus, where tempering ensures finite jump lengths, this is an important remark for unbounded flows. Within the context of this paper, we limit ourselves to wall bounded flow. Two tempered definitions are introduced with a smooth and sharp cutoff, by the exponential term and Heaviside function, respectively and we also define the horizon of non-local interactions. We further study the equivalence between the two definitions, as truncating the domain has computational advantages.

For the above investigations, we carefully designed algorithms, notably, the pointwise version of fractional physics-informed neural network to find the fractional order as an inverse problem.

KEYWORDS

Fractional physics-informed neural network, Caputo fractional derivative, Turbulence, non-local modelling, Reynolds-averaged Navier-Stokes equations, anomalous diffusion.

Notations (.) + indicates time-averaged field draw indicates time-averaged field fractional derivative with an arbitrary order $\alpha \in \mathbb{R}_+$ Riemann-Liouville fractional integral with the lower terminal as a and upper terminal as x of the integral, p is the order \mathbb{R}_+ Riemann-Liouville fractional directional derivative, with the lower terminal as x and upper terminal as x of the integral $\mathbb{R}^L D_p^p f(x)$ p-th order left-sided Riemann-Liouville fractional derivative, with the lower terminal as x and upper terminal as x of the integral p-th order left-sided Caputo fractional derivative, with the lower terminal as x and upper terminal as x of the integral p-th order left-sided Caputo fractional derivative, with the lower terminal as x and upper terminal as x of the integral p-th order Rierz fractional derivative with the lower terminal as x and upper terminal as x of the integral p-th order Rierz fractional derivative $\mathbb{R}^{Z} D_p^0 f(x)$ This notation is used to refer both one-sided and two-sided fractional model of Reynolds averaged Navier-stokes equations. Its a linear combination of left $\binom{x}{a} D_x^{a(x)} U$ and right $\binom{x}{a} D_x^{a(x)} U$ Caputo fractional derivatives. Note the terminals of integral and the fractional order ($\alpha \in (0,1]$) is a spatially varying. $\mathbb{R}^{Z} D_p^{(\alpha,\lambda)} \overline{U}$ This definition is formulated by introducing an exponential term in left-sided Caputo fractional derivative. $\mathbb{R}^{Z} D_b^{(\alpha,\lambda)} \overline{U}$ The order left-sided truncated fractional derivative, with truncating parameter, λ ; with the lower terminal as x and upper terminal as x of the integral. This definition is formulated by introducing an exponential term in right-sided Caputo fractional derivative. $\mathbb{R}^{Z} D_b^{(\alpha,\lambda)} \overline{U}$ The order left-sided truncated fractional derivative, with truncating parameter, δ ; with the lower terminal as x and upper terminal as x of the integral. This definition is formulated by introducing an Heaviside function in left-sided Caputo fractiona		
$ \begin{array}{c} \text{and upper terminal as } x \text{ of the integral, } p \text{ is the order } \\ F(L)_x^p f(x) & \text{Euler gamma function} \\ F(L)_y^p f(x) & \text{p-th order left-sided Riemann-Liouville fractional derivative, with the lower terminal as } a \text{ and upper terminal as } x \text{ of the integral p-th order right-sided Riemann-Liouville fractional derivative, with the lower terminal as } a \text{ and upper terminal as } b \text{ of the integral p-th order right-sided Caputo fractional derivative, with the lower terminal as } a \text{ and upper terminal as } x \text{ of the integral p-th order right-sided Caputo fractional derivative, with the lower terminal as } x \text{ and upper terminal as } x \text{ of the integral p-th order Rierz fractional derivative} \\ MD_x^{o(x)}(\overline{U}) & \text{p-th order Rierz fractional derivative} \\ MD_x^{o(x)}(\overline{U}) & \text{This notation is used to refer both one-sided and two-sided fractional model of Reynolds averaged Navier-stokes equations. Its a linear combination of left \binom{C}{a}D_x^{o(x)}U and right \binom{C}{a}D_x^{o(x)}U Caputo fractional derivatives. Note the terminals of integral and the fractional order (\alpha \in (0,1]) is a spatially varying. \binom{C}{a}D_x^{o(x)}U caputo fractional derivative, with tempering parameter, \lambda; with the lower terminal as x and upper terminal as x of the integral. This definition is formulated by introducing an exponential term in right-sided Caputo fractional derivative with truncating parameter, \lambda; with the lower terminal as x and upper terminal as x of the integral. This definition is formulated by introducing an exponential term in right-sided Caputo fractional derivative with truncating parameter, \lambda; with the lower terminal as x and upper terminal as x of the integral. This definition is formulated by introducing an Heaviside function in left-sided Caputo fractional derivative with truncating parameter, \lambda; with the lower terminal as x and upper terminal as x of the integral. This definition is formulated by introducing an Heaviside function in right-sided Caputo fract$		Notations
$ \begin{array}{c} \text{and upper terminal as } x \text{ of the integral, } p \text{ is the order } \\ R^LD^p_xf(x) & \text{Euler gamma function} \\ R^LD^p_bf(x) & \text{p-th order left-sided Riemann-Liouville fractional derivative, with the lower terminal as } a \text{ and upper terminal as } x \text{ of the integral p-th order right-sided Riemann-Liouville fractional derivative, with the lower terminal as } a \text{ and upper terminal as } b \text{ of the integral p-th order right-sided Caputo fractional derivative, with the lower terminal as } a \text{ and upper terminal as } x \text{ of the integral p-th order right-sided Caputo fractional derivative, with the lower terminal as } x \text{ and upper terminal as } x \text{ of the integral p-th order Rierz fractional derivative} \\ MD^{a(x)}_x(\overline{U}) & \text{p-th order Rierz fractional derivative} \\ MD^{a(x)}_x(\overline{U}) & \text{This notation is used to refer both one-sided and two-sided fractional model of Reynolds averaged Navier-stokes equations. Its a linear combination of left \binom{C}{a}D^{\alpha(x)}_xU and right \binom{C}{a}D^{\alpha(x)}_xU and right \binom{C}{a}D^{\alpha(x)}_xU and the fractional order (\alpha \in (0,1]) is a spatially varying. \binom{C}{a}D^{\alpha(x)}_xU and the fractional order (\alpha \in (0,1]) is a spatially varying. \binom{C}{a}D^{\alpha(x)}_xU and the fractional order (\alpha \in (0,1]) is a spatially varying. \binom{C}{a}D^{\alpha(x)}_xU and right terminal as x of the integral. This definition is formulated by introducing an exponential term in left-sided Caputo fractional derivative and exponential term in right-sided Caputo fractional derivative and exponential term in right-sided Caputo fractional derivative and the integral. This definition is formulated by introducing an exponential term in right-sided Caputo fractional derivative and the integral. This definition is formulated by introducing an exponential term in right-sided Caputo fractional derivative and the integral. This definition is formulated by introducing an Heaviside function in left-sided Caputo fractional derivative and the integral and \alpha \in (0,1] is a spatially varying function and right \binom$	$\frac{(.)^+}{}$	non-dimensional form using friction velocity (U_{τ}) and viscosity (ν)
$ \begin{array}{c} \text{and upper terminal as } x \text{ of the integral, } p \text{ is the order } \\ R^LD^p_xf(x) & \text{Euler gamma function} \\ R^LD^p_bf(x) & \text{p-th order left-sided Riemann-Liouville fractional derivative, with the lower terminal as } a \text{ and upper terminal as } x \text{ of the integral p-th order right-sided Riemann-Liouville fractional derivative, with the lower terminal as } a \text{ and upper terminal as } b \text{ of the integral p-th order right-sided Caputo fractional derivative, with the lower terminal as } a \text{ and upper terminal as } x \text{ of the integral p-th order right-sided Caputo fractional derivative, with the lower terminal as } x \text{ and upper terminal as } x \text{ of the integral p-th order Rierz fractional derivative} \\ MD^{a(x)}_x(\overline{U}) & \text{p-th order Rierz fractional derivative} \\ MD^{a(x)}_x(\overline{U}) & \text{This notation is used to refer both one-sided and two-sided fractional model of Reynolds averaged Navier-stokes equations. Its a linear combination of left \binom{C}{a}D^{\alpha(x)}_xU and right \binom{C}{a}D^{\alpha(x)}_xU and right \binom{C}{a}D^{\alpha(x)}_xU and the fractional order (\alpha \in (0,1]) is a spatially varying. \binom{C}{a}D^{\alpha(x)}_xU and the fractional order (\alpha \in (0,1]) is a spatially varying. \binom{C}{a}D^{\alpha(x)}_xU and the fractional order (\alpha \in (0,1]) is a spatially varying. \binom{C}{a}D^{\alpha(x)}_xU and right terminal as x of the integral. This definition is formulated by introducing an exponential term in left-sided Caputo fractional derivative and exponential term in right-sided Caputo fractional derivative and exponential term in right-sided Caputo fractional derivative and the integral. This definition is formulated by introducing an exponential term in right-sided Caputo fractional derivative and the integral. This definition is formulated by introducing an exponential term in right-sided Caputo fractional derivative and the integral. This definition is formulated by introducing an Heaviside function in left-sided Caputo fractional derivative and the integral and \alpha \in (0,1] is a spatially varying function and right \binom$	(.)	indicates time-averaged field
$ \begin{array}{c} \text{and upper terminal as } x \text{ of the integral, } p \text{ is the order } \\ R^LD^p_xf(x) & \text{Euler gamma function} \\ R^LD^p_bf(x) & \text{p-th order left-sided Riemann-Liouville fractional derivative, with the lower terminal as } a \text{ and upper terminal as } x \text{ of the integral p-th order right-sided Riemann-Liouville fractional derivative, with the lower terminal as } a \text{ and upper terminal as } b \text{ of the integral p-th order right-sided Caputo fractional derivative, with the lower terminal as } a \text{ and upper terminal as } x \text{ of the integral p-th order right-sided Caputo fractional derivative, with the lower terminal as } x \text{ and upper terminal as } x \text{ of the integral p-th order Rierz fractional derivative} \\ MD^{a(x)}_x(\overline{U}) & \text{p-th order Rierz fractional derivative} \\ MD^{a(x)}_x(\overline{U}) & \text{This notation is used to refer both one-sided and two-sided fractional model of Reynolds averaged Navier-stokes equations. Its a linear combination of left \binom{C}{a}D^{\alpha(x)}_xU and right \binom{C}{a}D^{\alpha(x)}_xU and right \binom{C}{a}D^{\alpha(x)}_xU and the fractional order (\alpha \in (0,1]) is a spatially varying. \binom{C}{a}D^{\alpha(x)}_xU and the fractional order (\alpha \in (0,1]) is a spatially varying. \binom{C}{a}D^{\alpha(x)}_xU and the fractional order (\alpha \in (0,1]) is a spatially varying. \binom{C}{a}D^{\alpha(x)}_xU and right terminal as x of the integral. This definition is formulated by introducing an exponential term in left-sided Caputo fractional derivative and exponential term in right-sided Caputo fractional derivative and exponential term in right-sided Caputo fractional derivative and the integral. This definition is formulated by introducing an exponential term in right-sided Caputo fractional derivative and the integral. This definition is formulated by introducing an exponential term in right-sided Caputo fractional derivative and the integral. This definition is formulated by introducing an Heaviside function in left-sided Caputo fractional derivative and the integral and \alpha \in (0,1] is a spatially varying function and right \binom$	$\frac{d^{\alpha}}{dx_{-}^{\alpha}}$	fractional derivative with an arbitrary order $\alpha \in \mathbb{R}_+$
$ \begin{array}{c} \text{and upper terminal as } x \text{ of the integral, } p \text{ is the order } \\ F(L)_x^p f(x) & \text{Euler gamma function} \\ F(L)_y^p f(x) & \text{p-th order left-sided Riemann-Liouville fractional derivative, with the lower terminal as } a \text{ and upper terminal as } x \text{ of the integral p-th order right-sided Riemann-Liouville fractional derivative, with the lower terminal as } a \text{ and upper terminal as } b \text{ of the integral p-th order right-sided Caputo fractional derivative, with the lower terminal as } a \text{ and upper terminal as } x \text{ of the integral p-th order right-sided Caputo fractional derivative, with the lower terminal as } x \text{ and upper terminal as } x \text{ of the integral p-th order Rierz fractional derivative} \\ MD_x^{o(x)}(\overline{U}) & \text{p-th order Rierz fractional derivative} \\ MD_x^{o(x)}(\overline{U}) & \text{This notation is used to refer both one-sided and two-sided fractional model of Reynolds averaged Navier-stokes equations. Its a linear combination of left \binom{C}{a}D_x^{o(x)}U and right \binom{C}{a}D_x^{o(x)}U Caputo fractional derivatives. Note the terminals of integral and the fractional order (\alpha \in (0,1]) is a spatially varying. \binom{C}{a}D_x^{o(x)}U caputo fractional derivative, with tempering parameter, \lambda; with the lower terminal as x and upper terminal as x of the integral. This definition is formulated by introducing an exponential term in right-sided Caputo fractional derivative with truncating parameter, \lambda; with the lower terminal as x and upper terminal as x of the integral. This definition is formulated by introducing an exponential term in right-sided Caputo fractional derivative with truncating parameter, \lambda; with the lower terminal as x and upper terminal as x of the integral. This definition is formulated by introducing an Heaviside function in left-sided Caputo fractional derivative with truncating parameter, \lambda; with the lower terminal as x and upper terminal as x of the integral. This definition is formulated by introducing an Heaviside function in right-sided Caputo fract$	$_aI_x^pf(x)$	Riemann-Liouville fractional integral with the lower terminal as a
$ \begin{array}{lll} R^LD_p^pf(x) & \text{p-th order left-sided Riemann-Liouville fractional derivative, with the lower terminal as a and upper terminal as x of the integral p-th order right-sided Riemann-Liouville fractional derivative, with the lower terminal as x and upper terminal as b of the integral p-th order left-sided Caputo fractional derivative, with the lower terminal as a and upper terminal as x of the integral p-th order right-sided Caputo fractional derivative, with the lower terminal as x and upper terminal as b of the integral p-th order Rierz fractional derivative with the lower terminal as x and upper terminal as b of the integral p-th order Rierz fractional derivative. This notation is used to refer both one-sided and two-sided fractional model of Reynolds averaged Navier-stokes equations. Its a linear combination of left \binom{C}{a}D_x^{\alpha(x)}U and right \binom{C}{a}D_x^{\alpha(x)}U Caputo fractional derivatives. Note the terminals of integral and the fractional order (\alpha \in (0,1]) is a spatially varying. a-th order left-sided tempered fractional derivative, with tempering parameter, λ; with the lower terminal as a and upper terminal as x of the integral. This definition is formulated by introducing an exponential term in left-sided Caputo fractional derivative a-th order right-sided tempered fractional derivative, with truncating parameter, λ; with the lower terminal as x and upper terminal as x of the integral. This definition is formulated by introducing an exponential term in right-sided Caputo fractional derivative a-th order right-sided truncated fractional derivative, with truncating parameter, λ; with the lower terminal as x and upper terminal as x of the integral. This definition is formulated by introducing an Heaviside function in left-sided Caputo fractional derivative a-th order right-sided truncated fractional derivative, with truncating parameter, λ; with the lower terminal as x and upper terminal as x of the integral. This definiti$		and upper terminal as x of the integral, p is the order
		Euler gamma function
$ \begin{array}{llll} RL D_b^{p}f(x) & \text{p-th order right-sided Riemam-Liouville fractional derivative, with the lower terminal as x and upper terminal as b of the integral p-th order left-sided Caputo fractional derivative, with the lower terminal as x and upper terminal as x of the integral p-th order right-sided Caputo fractional derivative, with the lower terminal as x and upper terminal as b of the integral p-th order Rierz fractional derivative with the lower terminal as x and upper terminal as b of the integral p-th order Rierz fractional derivative with the lower terminal as x and upper terminal as b of the integral p-th order Rierz fractional derivative. This notation is used to refer both one-sided and two-sided fractional model of Reynolds averaged Navier-stokes equations. Its a linear combination of left \binom{a}{c}D_x^{\alpha(x)}U and right \binom{c}{c}D_x^{\alpha(x)}\overline{U} Caputo fractional derivatives. Note the terminals of integral and the fractional order (\alpha \in (0,1]) is a spatially varying. A-th order left-sided tempered fractional derivative, with tempering parameter, λ; with the lower terminal as x and upper terminal as x of the integral. This definition is formulated by introducing an exponential term in left-sided Caputo fractional derivative. With tempering parameter, δ; with the lower terminal as x and upper terminal as x of the integral. This definition is formulated by introducing an exponential term in right-sided Caputo fractional derivative with truncating parameter, δ; with the lower terminal as x and upper terminal as x of the integral. This definition is formulated by introducing an Heaviside function in left-sided Caputo fractional derivative and the order right-sided truncated fractional derivative, with truncating parameter, δ; with the lower terminal as x and upper terminal as x of the integral. This definition is formulated by introducing an Heaviside function in right-sided Caputo fractional derivative. The order right-sided tempered fractio$	$_{a}^{RL}D_{x}^{p}f(x)$	
the lower terminal as x and upper terminal as b of the integral ${}^{C}_{x}D^{p}_{x}f(x)$ p-th order left-sided Caputo fractional derivative, with the lower terminal as x and upper terminal as x of the integral p-th order right-sided Caputo fractional derivative, with the lower terminal as x and upper terminal as b of the integral p-th order Rierz fractional derivative ${}^{C}_{x}D^{p}_{y}f(x)$ p-th order Rierz fractional derivative ${}^{C}_{x}D^{p}_{x}f(x)$ This notation is used to refer both one-sided and two-sided fractional model of Reynolds averaged Navier-stokes equations. Its a linear combination of left ${}^{C}_{x}D^{\alpha(x)}_{x}U$) and right ${}^{C}_{x}D^{\alpha(x)}_{x}U$ Caputo fractional derivatives. Note the terminals of integral and the fractional order $(\alpha \in (0,1])$ is a spatially varying. ${}^{C}_{x}D^{\alpha(x)}_{x}U$ Caputo fractional derivative, with tempering parameter, λ ; with the lower terminal as x and upper terminal as x of the integral. This definition is formulated by introducing an exponential term in left-sided Caputo fractional derivative. ${}^{C}_{x}D^{(\alpha,\lambda)}_{b}U$ α -th order right-sided tempered fractional derivative, with tempering parameter, λ ; with the lower terminal as x and upper terminal as x of the integral. This definition is formulated by introducing an exponential term in right-sided Caputo fractional derivative α -th order left-sided truncated fractional derivative, with truncating parameter, δ ; with the lower terminal as x and upper terminal as x of the integral. This definition is formulated by introducing an Heaviside function in left-sided Caputo fractional derivative α -th order right-sided truncated fractional derivative, with truncating parameter, δ ; with the lower terminal as x and upper terminal as x of the integral. This definition is formulated by introducing an Heaviside function in right-sided Caputo fractional derivative α -th order right-sided truncated fractional model of Reynolds averaged Navier-stokes equations. Its a li	DI m	
	$_{x}^{RL}D_{b}^{p}f(x)$	
$ \begin{array}{c} x D_b^p f(x) \\ x D_b^n f(x) $	C = n	
$ \begin{array}{ll} \frac{C}{x}D_b^pf(x) & \text{p-th order right-sided Caputo fractional derivative, with the lower terminal as }x \text{ and upper terminal as }b \text{ of the integral} \\ \frac{RZ}{a}D_b^pf(x) & \text{p-th order Rierz fractional derivative} \\ \frac{RZ}{a}D_b^pf(x) & \text{p-th order Rierz fractional derivative} \\ \frac{RZ}{a}D_b^pf(x) & \text{p-th order Rierz fractional derivative} \\ \frac{RZ}{a}D_b^pf(x) & \text{This notation is used to refer both one-sided and two-sided fractional model of Reynolds averaged Navier-stokes equations. Its a linear combination of left \binom{C}{a}D_x^{\alpha(x)}U and right \binom{C}{x}D_b^{\alpha(x)}U Caputo fractional derivatives. Note the terminals of integral and the fractional order (\alpha \in (0,1]) is a spatially varying. \binom{C}{a}D_x^{(\alpha,\lambda)} \overline{U} and the fractional order terminal as a and upper terminal as a and upper terminal as a of the integral. This definition is formulated by introducing an exponential term in left-sided Caputo fractional derivative a-th order right-sided tempered fractional derivative, with tempering parameter, a, with the lower terminal as a and upper terminal as a of the integral. This definition is formulated by introducing an exponential term in right-sided Caputo fractional derivative a-th order left-sided truncated fractional derivative, with truncating parameter, a; with the lower terminal as a and upper terminal as a of the integral. This definition is formulated by introducing an Heaviside function in left-sided Caputo fractional derivative a-th order right-sided truncated fractional derivative, with truncating parameter, a; with the lower terminal as a and upper terminal as a of the integral. This definition is formulated by introducing an Heaviside function in left-sided Caputo fractional derivative a-th order right-sided truncated fractional derivative, with truncating parameter, a; with the lower terminal as a and upper terminal as a of the integral. This definition is formulated by introducing an Heaviside function in right-sided Caputo fractional derivati$	${}_{a}^{C}D_{x}^{p}f(x)$	
terminal as x and upper terminal as b of the integral $able{b}^{RZ}D_b^pf(x)$ p-th order Rierz fractional derivative b This notation is used to refer both one-sided and two-sided fractional model of Reynolds averaged Navier-stokes equations b [a,b] $^TD_x^{\alpha(x)}(\overline{U})$ Two-sided fractional model of Reynolds averaged Navier-stokes equations. Its a linear combination of left ${C \choose a}D_x^{\alpha(x)}U$) and right ${C \choose x}D_b^{\alpha(x)}U$ Caputo fractional derivatives. Note the terminals of integral and the fractional order $able{a}$ of the integral and the fractional order ($able{a}$ $able{a}$ continuated by introducing an exponential term in left-sided Caputo fractional derivative, with tempering parameter, $able{a}$; with the lower terminal as $able{a}$ and upper terminal as $able{a}$ of the integral. This definition is formulated by introducing an exponential term in right-sided Caputo fractional derivative $able{a}$ ca-th order right-sided truncated fractional derivative, with truncating parameter, $able{b}$; with the lower terminal as $able{a}$ and upper terminal as $able{a}$ of the integral. This definition is formulated by introducing an exponential term in right-sided Caputo fractional derivative $able{a}$ ca-th order left-sided truncated fractional derivative, with truncating parameter, $able{b}$; with the lower terminal as $able{a}$ and upper terminal as $able{a}$ of the integral. This definition is formulated by introducing an Heaviside function in left-sided Caputo fractional derivative $able{a}$ ca-th order right-sided truncated fractional derivative, with truncating parameter, $able{b}$; with the lower terminal as $able{a}$ and upper terminal as $able{b}$ of the integral. This definition is formulated by introducing an Heaviside function in left-sided Caputo fractional derivative $able{b}$ of the integral. This definition is formulated by introducing an Heaviside function in right-sided Caputo fractional derivative $able{b}$ of the integral truncated fractional derivative. Two-sided tempered fractio	$C = n \cdot n$	
$ \begin{array}{ll} {}^{RZ}_{b}D^{b}_{b}f(x) \\ {}^{M}D^{a(x)}_{x}(\overline{U}) \\ {}^{W}D^{a(x)}_{x}(\overline{U}) \\ {}^{W}D^{a(x$	$_{x}^{C}D_{b}^{p}f(x)$	
model of Reynolds averaged Navier-stokes equations $ [a,b]^T D_x^{\alpha(x)}(\overline{U}) $ Two-sided fractional model of Reynolds averaged Navier-stokes equations. Its a linear combination of left $\binom{c}{a} D_x^{\alpha(x)} U$ and right $\binom{c}{x} D_b^{\alpha(x)} U$ Caputo fractional derivatives. Note the terminals of integral and the fractional order $(\alpha \in (0,1])$ is a spatially varying. α -th order left-sided tempered fractional derivative, with tempering parameter, λ ; with the lower terminal as a and upper terminal as x of the integral. This definition is formulated by introducing an exponential term in left-sided Caputo fractional derivative with tempering parameter, λ ; with the lower terminal as x and upper terminal as x of the integral. This definition is formulated by introducing an exponential term in right-sided Caputo fractional derivative x on the order left-sided truncated fractional derivative with truncating parameter, x ; with the lower terminal as x and upper terminal as x of the integral. This definition is formulated by introducing an Heaviside function in left-sided Caputo fractional derivative x of the order right-sided truncated fractional derivative, with truncating parameter, x ; with the lower terminal as x and upper terminal as x of the integral. This definition is formulated by introducing an Heaviside function in right-sided Caputo fractional derivative x of the order right-sided truncated fractional derivative, with truncating parameter, x ; with the lower terminal as x and upper terminal as x of the integral. This definition is formulated by introducing an Heaviside function in right-sided Caputo fractional derivative with truncating parameter, x ; with the lower terminal as x of the integral and x of the int	P7 = n a()	
model of Reynolds averaged Navier-stokes equations $ [a,b]^T D_x^{\alpha(x)}(\overline{U}) $ Two-sided fractional model of Reynolds averaged Navier-stokes equations. Its a linear combination of left $\binom{c}{a} D_x^{\alpha(x)} U$ and right $\binom{c}{x} D_b^{\alpha(x)} U$ Caputo fractional derivatives. Note the terminals of integral and the fractional order $(\alpha \in (0,1])$ is a spatially varying. α -th order left-sided tempered fractional derivative, with tempering parameter, λ ; with the lower terminal as a and upper terminal as x of the integral. This definition is formulated by introducing an exponential term in left-sided Caputo fractional derivative with tempering parameter, λ ; with the lower terminal as x and upper terminal as x of the integral. This definition is formulated by introducing an exponential term in right-sided Caputo fractional derivative x on the order left-sided truncated fractional derivative with truncating parameter, x ; with the lower terminal as x and upper terminal as x of the integral. This definition is formulated by introducing an Heaviside function in left-sided Caputo fractional derivative x of the order right-sided truncated fractional derivative, with truncating parameter, x ; with the lower terminal as x and upper terminal as x of the integral. This definition is formulated by introducing an Heaviside function in right-sided Caputo fractional derivative x of the order right-sided truncated fractional derivative, with truncating parameter, x ; with the lower terminal as x and upper terminal as x of the integral. This definition is formulated by introducing an Heaviside function in right-sided Caputo fractional derivative with truncating parameter, x ; with the lower terminal as x of the integral and x of the int	$a^{n}D_{b}^{p}f(x)$	p-th order Rierz tractional derivative
$ [a,b]^T D_x^{\alpha(x)}(\overline{U}) $ Two-sided fractional model of Reynolds averaged Navier-stokes equations. Its a linear combination of left $\binom{C}{a}D_x^{\alpha(x)}U$) and right $\binom{C}{x}D_b^{\alpha(x)}U$) Caputo fractional derivatives. Note the terminals of integral and the fractional order $(\alpha \in (0,1])$ is a spatially varying. $ \alpha$ -th order left-sided tempered fractional derivative, with tempering parameter, λ ; with the lower terminal as a and upper terminal as x of the integral. This definition is formulated by introducing an exponential term in left-sided Caputo fractional derivative $ \alpha$ -th order right-sided tempered fractional derivative, with tempering parameter, λ ; with the lower terminal as x and upper terminal as b of the integral. This definition is formulated by introducing an exponential term in right-sided Caputo fractional derivative $ \alpha$ -th order left-sided truncated fractional derivative, with truncating parameter, b ; with the lower terminal as b and upper terminal as b of the integral. This definition is formulated by introducing an Heaviside function in left-sided Caputo fractional derivative $ \alpha$ -th order right-sided truncated fractional derivative, with truncating parameter, b ; with the lower terminal as b and upper terminal as b of the integral. This definition is formulated by introducing an Heaviside function in right-sided Caputo fractional derivative $ \alpha$ -th order right-sided truncated fractional derivative, with truncating parameter, $ b$; with the lower terminal as $ b$ and upper terminal as $ b$ of the integral. This definition is formulated by introducing an Heaviside function in right-sided Caputo fractional derivative stokes equations. Its a linear combination of left $ \alpha \alpha b$ and $ \alpha b$ and	$^{M}D_{x}^{\alpha(x)}(U)$	
equations. Its a linear combination of left $\binom{C}{a}D_x^{\alpha(x)}U$ and right $\binom{C}{x}D_b^{(\alpha,\lambda)}U$ Caputo fractional derivatives. Note the terminals of integral and the fractional order $(\alpha \in (0,1])$ is a spatially varying. α -th order left-sided tempered fractional derivative, with tempering parameter, λ ; with the lower terminal as a and upper terminal as x of the integral. This definition is formulated by introducing an exponential term in left-sided Caputo fractional derivative α -th order right-sided tempered fractional derivative, with tempering parameter, λ ; with the lower terminal as x and upper terminal as x of the integral. This definition is formulated by introducing an exponential term in right-sided Caputo fractional derivative α -th order left-sided truncated fractional derivative, with truncating parameter, δ ; with the lower terminal as x and upper terminal as x of the integral. This definition is formulated by introducing an Heaviside function in left-sided Caputo fractional derivative α -th order right-sided truncated fractional derivative, with truncating parameter, δ ; with the lower terminal as x and upper terminal as x of the integral. This definition is formulated by introducing an Heaviside function in right-sided Caputo fractional derivative α -th order right-sided truncated fractional derivative, with truncating parameter, δ ; with the lower terminal as x and upper terminal as x of the integral. This definition is formulated by introducing an Heaviside function in right-sided Caputo fractional derivative equations. Its a linear combination of left $\binom{C}{a}D_a^{\alpha(x),\lambda}U$ and right $\binom{C}{x}D_b^{(\alpha(x),\lambda)}U$ tempered fractional derivatives. Note the terminals of integral and $\alpha \in (0,1]$ is a spatially varying function stokes equations. Its a linear combination of left $\binom{C}{a}D_a^{(\alpha(x),\delta)}U$ and right $\binom{C}{x}D_b^{(\alpha(x),\delta)}U$ truncated fractional derivatives. Note the terminals to the terminals of integral and x and upper terminal and x and upper terminal	- · · (··)	model of Reynolds averaged Navier-stokes equations
$ {}^C_aD^{(\alpha,\lambda)}_x U) \text{ Caputo fractional derivatives. Note the terminals of integral and the fractional order } (\alpha \in (0,1]) \text{ is a spatially varying.} $ α -th order left-sided tempered fractional derivative, with tempering parameter, λ ; with the lower terminal as a and upper terminal as x of the integral. This definition is formulated by introducing an exponential term in left-sided Caputo fractional derivative x of the integral. This definition is formulated by introducing an exponential term in right-sided Caputo fractional derivative x of the integral. This definition is formulated by introducing an exponential term in right-sided Caputo fractional derivative x of the integral. This definition is formulated by introducing an Heaviside function in left-sided Caputo fractional derivative x of the integral. This definition is formulated by introducing an Heaviside function in left-sided Caputo fractional derivative x of the integral. This definition is formulated by introducing an Heaviside function in right-sided Caputo fractional derivative x of the integral. This definition is formulated by introducing an Heaviside function in right-sided Caputo fractional derivative x of the integral. This definition is formulated by introducing an Heaviside function in right-sided Caputo fractional derivative x of the integral. This definition is formulated by introducing an Heaviside function in right-sided Caputo fractional derivative x of the integral. This definition is formulated by introducing an Heaviside function in right-sided Caputo fractional derivative x of the integral and x of the integral x of the in	$[a,b]^T D_x^{\alpha(x)}(\overline{U})$	
$ {}^C_aD_x^{(\alpha,\lambda)}\overline{U} \qquad \text{Caputo fractional derivatives. Note the terminals of integral and the fractional order } (\alpha \in (0,1]) \text{ is a spatially varying.} $ α -th order left-sided tempered fractional derivative, with tempering parameter, λ ; with the lower terminal as a and upper terminal as x of the integral. This definition is formulated by introducing an exponential term in left-sided Caputo fractional derivative $ {}^C_xD_b^{(\alpha,\lambda)}\overline{U} \qquad \alpha$ -th order right-sided tempered fractional derivative, with tempering parameter, λ ; with the lower terminal as x and upper terminal as x of the integral. This definition is formulated by introducing an exponential term in right-sided Caputo fractional derivative x of the integral. This definition is formulated by introducing an Heaviside function in left-sided Caputo fractional derivative x of the integral. This definition is formulated by introducing an Heaviside function in left-sided Caputo fractional derivative x of the integral. This definition is formulated by introducing an Heaviside function in right-sided Caputo fractional derivative x of the integral. This definition is formulated by introducing an Heaviside function in right-sided Caputo fractional derivative x of the integral. This definition is formulated by introducing an Heaviside function in right-sided Caputo fractional derivative x of the integral. This definition is formulated by introducing an Heaviside function in right-sided Caputo fractional derivative x of the integral. This definition is formulated by introducing an Heaviside function in right-sided Caputo fractional derivative x of the integral and x of the integral fractional derivative. When x is a linear combination of left x is a partially varying function x is a linear combination of left x		equations. Its a linear combination of left $\binom{C}{a}D_x^{\alpha(x)}U$ and right
tegral and the fractional order $(\alpha \in (0,1])$ is a spatially varying. α -th order left-sided tempered fractional derivative, with tempering parameter, λ ; with the lower terminal as a and upper terminal as x of the integral. This definition is formulated by introducing an exponential term in left-sided Caputo fractional derivative a -th order right-sided tempered fractional derivative, with tempering parameter, λ ; with the lower terminal as x and upper terminal as a of the integral. This definition is formulated by introducing an exponential term in right-sided Caputo fractional derivative a -th order left-sided truncated fractional derivative, with truncating parameter, a -th order left-sided truncated fractional derivative, with truncating parameter, a -th order right-sided Caputo fractional derivative a -th order right-sided truncated fractional derivative, with truncating parameter, a -th order right-sided truncated fractional derivative, with truncating parameter, a -th order right-sided truncated fractional derivative, with truncating parameter, a -th order right-sided Caputo fractional derivative a -th order right-sided truncated fractional derivative, with truncating parameter, a -th order right-sided Caputo fractional derivative a -th order right-sided truncated fractional model of Reynolds averaged Navier-stokes equations. Its a linear combination of left a -		$\binom{C}{x}D_h^{\alpha(x)}U$) Caputo fractional derivatives. Note the terminals of in-
parameter, λ ; with the lower terminal as a and upper terminal as x of the integral. This definition is formulated by introducing an exponential term in left-sided Caputo fractional derivative ${}^{C}_{x}D_{b}^{(\alpha,\lambda)}$ \overline{U} α -th order right-sided tempered fractional derivative, with tempering parameter, λ ; with the lower terminal as x and upper terminal as x of the integral. This definition is formulated by introducing an exponential term in right-sided Caputo fractional derivative x x of the integral. This definition is formulated by introducing an Heaviside function in left-sided Caputo fractional derivative x of the integral. This definition is formulated by introducing an Heaviside function in left-sided Caputo fractional derivative x x of the integral. This definition is formulated by introducing an Heaviside function in right-sided Caputo fractional derivative x		tegral and the fractional order $(\alpha \in (0,1])$ is a spatially varying.
parameter, λ ; with the lower terminal as a and upper terminal as x of the integral. This definition is formulated by introducing an exponential term in left-sided Caputo fractional derivative ${}^{C}_{x}D_{b}^{(\alpha,\lambda)}$ \overline{U} α -th order right-sided tempered fractional derivative, with tempering parameter, λ ; with the lower terminal as x and upper terminal as x of the integral. This definition is formulated by introducing an exponential term in right-sided Caputo fractional derivative x x of the integral. This definition is formulated by introducing an Heaviside function in left-sided Caputo fractional derivative x of the integral. This definition is formulated by introducing an Heaviside function in left-sided Caputo fractional derivative x x of the integral. This definition is formulated by introducing an Heaviside function in right-sided Caputo fractional derivative x	$_{\alpha}^{C}D_{x}^{(\alpha,\lambda)}$ \overline{U}	α -th order left-sided tempered fractional derivative, with tempering
$ \begin{array}{c} x \text{ of the integral. This definition is formulated by introducing an exponential term in left-sided Caputo fractional derivative } \\ \frac{C}{x}D_b^{(\alpha,\lambda)} \ \overline{U} \\ x \\ D_b^{(\alpha,\lambda)} \ \overline{U} \\ x \\ D_b^{(\alpha,\lambda)} \ \overline{U} \\ x \\ D_b^{(\alpha,\delta)} \ \overline{U} \\ X$	a w	
exponential term in left-sided Caputo fractional derivative		
ing parameter, λ ; with the lower terminal as x and upper terminal as b of the integral. This definition is formulated by introducing an exponential term in right-sided Caputo fractional derivative a -th order left-sided truncated fractional derivative, with truncating parameter, b ; with the lower terminal as b and upper terminal as b of the integral. This definition is formulated by introducing an Heaviside function in left-sided Caputo fractional derivative b a-th order right-sided truncated fractional derivative, with truncating parameter, b ; with the lower terminal as b and upper terminal as b of the integral. This definition is formulated by introducing an Heaviside function in right-sided Caputo fractional derivative b introducing an Heaviside function in right-sided Caputo fractional derivative b introducing an Heaviside function in right-sided Caputo fractional derivative b introducing an Heaviside function in right-sided Caputo fractional derivative b introducing an Heaviside function in right-sided Caputo fractional derivative b introducing an Heaviside function in right-sided Caputo fractional derivative b introducing an Heaviside function in right-sided Caputo fractional derivative b introducing an Heaviside function in right-sided Caputo fractional derivative b introducing an Heaviside function in right-sided Caputo fractional derivative b introducing an Heaviside function in right-sided fractional model of Reynolds averaged Navier-stokes equations. Its a linear combination of left b introducing an Heaviside function in right b introducing an Heaviside function in right b introducing an Heaviside function in left-sided Caputo fractional derivative b introducing an Heaviside function in left-sided Caputo fractional derivative b introducing an Heaviside function in left-sided Caputo fractional derivative b introducing an Heaviside function in left-sided Caputo fractional derivative b introducing an Heaviside function in left-sided Caputo fractional		
ing parameter, λ ; with the lower terminal as x and upper terminal as b of the integral. This definition is formulated by introducing an exponential term in right-sided Caputo fractional derivative a -th order left-sided truncated fractional derivative, with truncating parameter, b ; with the lower terminal as b and upper terminal as b of the integral. This definition is formulated by introducing an Heaviside function in left-sided Caputo fractional derivative b a-th order right-sided truncated fractional derivative, with truncating parameter, b ; with the lower terminal as b and upper terminal as b of the integral. This definition is formulated by introducing an Heaviside function in right-sided Caputo fractional derivative b introducing an Heaviside function in right-sided Caputo fractional derivative b introducing an Heaviside function in right-sided Caputo fractional derivative b introducing an Heaviside function in right-sided Caputo fractional derivative b introducing an Heaviside function in right-sided Caputo fractional derivative b introducing an Heaviside function in right-sided Caputo fractional derivative b introducing an Heaviside function in right-sided Caputo fractional derivative b introducing an Heaviside function in right-sided Caputo fractional derivative b introducing an Heaviside function in right-sided Caputo fractional derivative b introducing an Heaviside function in right-sided fractional model of Reynolds averaged Navier-stokes equations. Its a linear combination of left b introducing an Heaviside function in right b introducing an Heaviside function in right b introducing an Heaviside function in left-sided Caputo fractional derivative b introducing an Heaviside function in left-sided Caputo fractional derivative b introducing an Heaviside function in left-sided Caputo fractional derivative b introducing an Heaviside function in left-sided Caputo fractional derivative b introducing an Heaviside function in left-sided Caputo fractional	$_{x}^{C}D_{i}^{(\alpha,\lambda)}\overline{U}$	α -th order right-sided tempered fractional derivative, with temper-
as b of the integral. This definition is formulated by introducing an exponential term in right-sided Caputo fractional derivative ${}^{C}_{a}D_{x}^{(\alpha,\delta)}$ \overline{U} a-th order left-sided truncated fractional derivative, with truncating parameter, δ ; with the lower terminal as a and upper terminal as x of the integral. This definition is formulated by introducing an Heaviside function in left-sided Caputo fractional derivative ${}^{C}_{x}D_{b}^{(\alpha,\delta)}$ \overline{U} a-th order right-sided truncated fractional derivative, with truncating parameter, δ ; with the lower terminal as x and upper terminal as b of the integral. This definition is formulated by introducing an Heaviside function in right-sided Caputo fractional derivative $ [a,b]^{T}D_{x}^{(\alpha(x),\lambda)}\overline{U} $ Two-sided tempered fractional model of Reynolds averaged Navierstokes equations. Its a linear combination of left $({}^{C}_{a}D_{x}^{(\alpha(x),\lambda)}U)$ and right $({}^{C}_{x}D_{b}^{(\alpha(x),\lambda)}U)$ tempered fractional derivatives. Note the terminals of integral and $\alpha \in (0,1]$ is a spatially varying function $ [a,b]^{T}D_{x}^{(\alpha(x),\delta)}\overline{U} $ Two-sided truncated fractional model of Reynolds averaged Navierstokes equations. Its a linear combination of left $({}^{C}_{a}D_{x}^{(\alpha(x),\delta}U)$ and right $({}^{C}_{x}D_{b}^{(\alpha(x),\delta)}U)$ truncated fractional derivatives. Note the terminals of integral and a in the stockes equation of left a and the property of the terminal of left a and the property of the terminal of left a and the property of the terminal of left a and the property of the terminal of left a and the property of the terminal of left a and the property of the terminal of left a and the property of the terminal of left a and the property of the property of the terminal of left a and a and upper terminal as a and upper terminal	<i>x</i> 0	
$ \begin{array}{cccccccccccccccccccccccccccccccccccc$		
parameter, δ ; with the lower terminal as a and upper terminal as x of the integral. This definition is formulated by introducing an Heaviside function in left-sided Caputo fractional derivative $C_x^c D_b^{(\alpha,\delta)} \overline{U}$ and $C_x^c D_b^{(\alpha,\delta)} \overline{U}$ and $C_x^c D_b^{(\alpha,\delta)} \overline{U}$ and $C_x^c D_b^{(\alpha,\delta)} \overline{U}$ Two-sided tempered fractional model of Reynolds averaged Navier-stokes equations. Its a linear combination of left $C_x^c D_x^{(\alpha(x),\lambda)} \overline{U}$ and $C_x^c D_b^{(\alpha(x),\lambda)} \overline{U}$ Two-sided tempered fractional derivatives. Note the terminals of integral and $C_x^c D_b^{(\alpha(x),\lambda)} \overline{U}$ Two-sided truncated fractional model of Reynolds averaged Navier-stokes equations. Its a linear combination of left $C_x^c D_x^{(\alpha(x),\lambda)} \overline{U}$ Two-sided truncated fractional model of Reynolds averaged Navier-stokes equations. Its a linear combination of left $C_x^c D_x^{(\alpha(x),\delta)} \overline{U}$ and right $C_x^c D_b^{(\alpha(x),\delta)} \overline{U}$ truncated fractional derivatives. Note the terminals of $C_x^c D_b^{(\alpha(x),\delta)} \overline{U}$ truncated fractional derivatives. Note the terminals of the terminals of left $C_x^c D_b^{(\alpha(x),\delta)} \overline{U}$ truncated fractional derivatives. Note the terminals of the terminals of left $C_x^c D_b^{(\alpha(x),\delta)} \overline{U}$ truncated fractional derivatives.		exponential term in right-sided Caputo fractional derivative
parameter, δ ; with the lower terminal as a and upper terminal as x of the integral. This definition is formulated by introducing an Heaviside function in left-sided Caputo fractional derivative $C_x^c D_b^{(\alpha,\delta)} \overline{U}$ and $C_x^c D_b^{(\alpha,\delta)} \overline{U}$ and $C_x^c D_b^{(\alpha,\delta)} \overline{U}$ and $C_x^c D_b^{(\alpha,\delta)} \overline{U}$ Two-sided tempered fractional model of Reynolds averaged Navier-stokes equations. Its a linear combination of left $C_x^c D_x^{(\alpha(x),\lambda)} \overline{U}$ and $C_x^c D_b^{(\alpha(x),\lambda)} \overline{U}$ Two-sided tempered fractional derivatives. Note the terminals of integral and $C_x^c D_b^{(\alpha(x),\lambda)} \overline{U}$ Two-sided truncated fractional model of Reynolds averaged Navier-stokes equations. Its a linear combination of left $C_x^c D_x^{(\alpha(x),\lambda)} \overline{U}$ Two-sided truncated fractional model of Reynolds averaged Navier-stokes equations. Its a linear combination of left $C_x^c D_x^{(\alpha(x),\delta)} \overline{U}$ and right $C_x^c D_b^{(\alpha(x),\delta)} \overline{U}$ truncated fractional derivatives. Note the terminals of $C_x^c D_b^{(\alpha(x),\delta)} \overline{U}$ truncated fractional derivatives. Note the terminals of the terminals of left $C_x^c D_b^{(\alpha(x),\delta)} \overline{U}$ truncated fractional derivatives. Note the terminals of the terminals of left $C_x^c D_b^{(\alpha(x),\delta)} \overline{U}$ truncated fractional derivatives.	$_{\alpha}^{C}D_{x}^{(\alpha,\delta)}\overline{U}$	α -th order left-sided truncated fractional derivative, with truncating
$x \text{ of the integral. This definition is formulated by introducing an Heaviside function in left-sided Caputo fractional derivative} \\ \frac{C}{x}D_b^{(\alpha,\delta)} \overline{U} \qquad \alpha\text{-th order right-sided truncated fractional derivative, with truncating parameter, } \delta; with the lower terminal as x and upper terminal as b of the integral. This definition is formulated by introducing an Heaviside function in right-sided Caputo fractional derivative [a,b]^TD_x^{(\alpha(x),\lambda)}\overline{U} \text{ Two-sided tempered fractional model of Reynolds averaged Navier-stokes equations. Its a linear combination of left } ({}_a^CD_x^{\alpha(x),\lambda}U) \text{ and right } ({}_x^CD_b^{(\alpha(x),\lambda)}\overline{U} \text{ Two-sided truncated fractional derivatives. Note the terminals of integral and } \alpha \in (0,1] \text{ is a spatially varying function} \\ [a,b]^TD_x^{(\alpha(x),\delta)}\overline{U} \text{ Two-sided truncated fractional model of Reynolds averaged Navier-stokes equations. Its a linear combination of left } ({}_a^CD_x^{(\alpha(x),\delta}U) \text{ and right } ({}_x^CD_b^{(\alpha(x),\delta)}U) \text{ truncated fractional derivatives. Note the terminals of left } ({}_x^CD_b^{(\alpha(x),\delta)}U) \text{ truncated fractional derivatives. Note the terminals } D$	a w	
Heaviside function in left-sided Caputo fractional derivative		
ing parameter, δ ; with the lower terminal as x and upper terminal as b of the integral. This definition is formulated by introducing an Heaviside function in right-sided Caputo fractional derivative $ [a,b]^T D_x^{(\alpha(x),\lambda)} \overline{U} \text{ Two-sided tempered fractional model of Reynolds averaged Navier-stokes equations. Its a linear combination of left \binom{C}{a} D_x^{\alpha(x),\lambda} U and right \binom{C}{x} D_b^{(\alpha(x),\lambda)} U tempered fractional derivatives. Note the terminals of integral and \alpha \in (0,1] is a spatially varying function [a,b]^T D_x^{(\alpha(x),\delta)} \overline{U} Two-sided truncated fractional model of Reynolds averaged Navier-stokes equations. Its a linear combination of left \binom{C}{a} D_x^{(\alpha(x),\delta} U and right \binom{C}{x} D_b^{(\alpha(x),\delta)} U truncated fractional derivatives. Note the terminal as b of the integral b of the int$		
ing parameter, δ ; with the lower terminal as x and upper terminal as b of the integral. This definition is formulated by introducing an Heaviside function in right-sided Caputo fractional derivative $ [a,b]^T D_x^{(\alpha(x),\lambda)} \overline{U} \text{ Two-sided tempered fractional model of Reynolds averaged Navier-stokes equations. Its a linear combination of left \binom{C}{a} D_x^{\alpha(x),\lambda} U and right \binom{C}{x} D_b^{(\alpha(x),\lambda)} U tempered fractional derivatives. Note the terminals of integral and \alpha \in (0,1] is a spatially varying function [a,b]^T D_x^{(\alpha(x),\delta)} \overline{U} Two-sided truncated fractional model of Reynolds averaged Navier-stokes equations. Its a linear combination of left \binom{C}{a} D_x^{(\alpha(x),\delta} U and right \binom{C}{x} D_b^{(\alpha(x),\delta)} U truncated fractional derivatives. Note the terminal as b of the integral b of the int$	$_{n}^{C}D_{k}^{(\alpha,\delta)}\overline{U}$	α -th order right-sided truncated fractional derivative, with truncat-
as b of the integral. This definition is formulated by introducing an Heaviside function in right-sided Caputo fractional derivative $ [a,b]^T D_x^{(\alpha(x),\lambda)} \overline{U} \text{ Two-sided tempered fractional model of Reynolds averaged Navier-stokes equations. Its a linear combination of left \binom{C}{a} D_x^{\alpha(x),\lambda} U and right \binom{C}{x} D_b^{(\alpha(x),\lambda)} U tempered fractional derivatives. Note the terminals of integral and \alpha \in (0,1] is a spatially varying function [a,b]^T D_x^{(\alpha(x),\delta)} \overline{U} \text{ Two-sided truncated fractional model of Reynolds averaged Navier-stokes equations. Its a linear combination of left \binom{C}{a} D_x^{(\alpha(x),\delta} U and right \binom{C}{x} D_b^{(\alpha(x),\delta)} U truncated fractional derivatives. Note the terminal formula of the stokes equation of the stokes of the terminal derivatives.$	<i>x b</i>	, , , , , , , , , , , , , , , , , , ,
Heaviside function in right-sided Caputo fractional derivative $ [a,b]^T D_x^{(\alpha(x),\lambda)} \overline{U} \text{ Two-sided tempered fractional model of Reynolds averaged Navier-stokes equations. Its a linear combination of left } \binom{C}{a} D_x^{\alpha(x),\lambda} U) \text{ and right } \binom{C}{x} D_b^{(\alpha(x),\lambda)} U) \text{ tempered fractional derivatives. Note the terminals of integral and } \alpha \in (0,1] \text{ is a spatially varying function} $ stokes equations. Its a linear combination of left } \binom{C}{a} D_x^{(\alpha(x),\delta)} U and right $\binom{C}{x} D_b^{(\alpha(x),\delta)} U$ truncated fractional derivatives. Note the terminals of the terminal fractional derivatives.		
stokes equations. Its a linear combination of left $\binom{C}{a}D_x^{\alpha(x),\lambda}U$ and right $\binom{C}{x}D_b^{(\alpha(x),\lambda)}U$ tempered fractional derivatives. Note the terminals of integral and $\alpha \in (0,1]$ is a spatially varying function $[a,b]^TD_x^{(\alpha(x),\delta)}\overline{U}$ Two-sided truncated fractional model of Reynolds averaged Navierstokes equations. Its a linear combination of left $\binom{C}{a}D_x^{(\alpha(x),\delta)}U$ and right $\binom{C}{x}D_b^{(\alpha(x),\delta)}U$ truncated fractional derivatives. Note the terminal stokes equations are supported by the stokes of the stokes equation of left $\binom{C}{x}D_x^{(\alpha(x),\delta)}U$ and right $\binom{C}{x}D_b^{(\alpha(x),\delta)}U$ truncated fractional derivatives. Note the terminal stokes equations are supported by the stokes equation of left $\binom{C}{x}D_x^{(\alpha(x),\delta)}U$		Heaviside function in right-sided Caputo fractional derivative
stokes equations. Its a linear combination of left $\binom{C}{a}D_x^{\alpha(x),\lambda}U$ and right $\binom{C}{x}D_b^{(\alpha(x),\lambda)}U$ tempered fractional derivatives. Note the terminals of integral and $\alpha \in (0,1]$ is a spatially varying function $[a,b]^TD_x^{(\alpha(x),\delta)}\overline{U}$ Two-sided truncated fractional model of Reynolds averaged Navierstokes equations. Its a linear combination of left $\binom{C}{a}D_x^{(\alpha(x),\delta)}U$ and right $\binom{C}{x}D_b^{(\alpha(x),\delta)}U$ truncated fractional derivatives. Note the terminal stokes equations are supported by the stokes of the stokes equation of left $\binom{C}{x}D_x^{(\alpha(x),\delta)}U$ and right $\binom{C}{x}D_b^{(\alpha(x),\delta)}U$ truncated fractional derivatives. Note the terminal stokes equations are supported by the stokes equation of left $\binom{C}{x}D_x^{(\alpha(x),\delta)}U$	$_{[\alpha,b]}^T D_x^{(\alpha(x),\lambda)} \overline{U}$	Two-sided tempered fractional model of Reynolds averaged Navier-
right $\binom{C}{x}D_b^{(\alpha(x),\lambda)}U$) tempered fractional derivatives. Note the terminals of integral and $\alpha \in (0,1]$ is a spatially varying function $[a,b]^TD_x^{(\alpha(x),\delta)}\overline{U}$ Two-sided truncated fractional model of Reynolds averaged Navierstokes equations. Its a linear combination of left $\binom{C}{a}D_x^{(\alpha(x),\delta)}U$) and right $\binom{C}{x}D_b^{(\alpha(x),\delta)}U$) truncated fractional derivatives. Note the terminals of the following properties of the second p	[a,b]	stokes equations. Its a linear combination of left $({}^{C}D_{x}^{\alpha(x),\lambda}U)$ and
$[a,b]^T D_x^{(\alpha(x),\delta)} \overline{U}$ Two-sided truncated fractional model of Reynolds averaged Navier- stokes equations. Its a linear combination of left $\binom{C}{a} D_x^{(\alpha(x),\delta)} U$ and right $\binom{C}{x} D_b^{(\alpha(x),\delta)} U$ truncated fractional derivatives. Note the termi-		right $(CD^{(\alpha(x),\lambda)}U)$ tempored fractional derivatives. Note the termi
$[a,b]^T D_x^{(\alpha(x),\delta)} \overline{U}$ Two-sided truncated fractional model of Reynolds averaged Navier- stokes equations. Its a linear combination of left $\binom{C}{a} D_x^{(\alpha(x),\delta)} U$ and right $\binom{C}{x} D_b^{(\alpha(x),\delta)} U$ truncated fractional derivatives. Note the termi-		nals of integral and $\alpha \in (0, 1]$ is a spatially varying function
stokes equations. Its a linear combination of left $\binom{C}{a}D_x^{(\alpha(x),o}U$ and right $\binom{C}{x}D_b^{(\alpha(x),\delta)}U$ truncated fractional derivatives. Note the termi-	$T_{D}(\alpha(x),\delta)\overline{T}$	True sided truncated fractional model of Develop averaged Navior
right $\binom{C}{x}D_b^{(\alpha(x),\delta)}U$) truncated fractional derivatives. Note the termi-	$[a,b]$ D_x	Two-sided truncated fractional inoder of neyholds averaged Navier-
right $({}_x^{\omega}D_b^{(\omega,\sigma)}U)$ truncated fractional derivatives. Note the terminals of integral and $\alpha \in (0,1]$ is a spatially varying function		stokes equations. Its a linear combination of left $(a D_x \cap U)$ and
nals of integral and $\alpha \in (0,1]$ is a spatially varying function		right $({}_{x}^{\omega}D_{b}^{(\omega,\omega)}U)$ truncated tractional derivatives. Note the termi-
		nais of integral and $\alpha \in (0,1]$ is a spatially varying function

Contents

1	Introduction	4		
2	Preliminary : Fractional Calculus2.1Grünwald-Letnikov Definition2.2Riemann-Liouville Definition2.3Caputo Definition2.4Left and right sided fractional derivative	7 7 8 10 10		
3	Fractional Reynolds-averaged Navier-Stokes equations (f-RANS) 3.1 One- and two-sided f-RANS models			
4	Application to couette, channel and pipe flows 4.1 Turbulent couette flow	14 14 15 16		
5	Numerical Scheme: Physics-informed Neural Network 5.1 Inverse problem: computing fractional order (pointwise)	17 17		
6	Results : fractional order of one-sided f-RANS model applied to turbulent couette, channel and pipe flow	19		
7	Results: fractional order of two-sided f-RANS model applied to turbulent couette, channel and pipe flow 7.1 Law of the wake of fractional order (of two-sided f-RANS model) 7.2 Wall behavior of fractional order (fractional power-law) 7.2.1 Computational Approach	21 22 23 24 25		
8	Extension to tempered fractional derivatives 8.1 Tempered fractional models for RANS	28 28 30 31		
9	Algorithms for tempered and truncated fractional Reynolds- averaged Navier-Stokes equations 9.1 Investigating the influence of tempering parameter over fractional order 9.2 Horizon of non-local interactions and finding the equivalence between the truncated and tempered fractional derivative	31 31		
10	Discussion for tempered and truncated f-RANS models 10.1 Discussion for tempered f-RANS	35 35 37 38		
11	Summary	40		
A	Reynolds-averaged Navier-Stokes Equations A.1 Time averaging continuity equation	44		

	A.2	Derivi	ng the RANS equations [1]				
	A.3	Non-d	imensional form of RANS equations in wall units				
В	Turbulence Modeling (Eddy-viscosity)						
	B.1	Linear	Eddy Viscosity				
		B.1.1	Simple Mixing length model				
		B.1.2	$k - \epsilon \mod 1 \dots \dots$				
		B.1.3	$k-\omega$ model				
		B.1.4	$k - \omega$ SST model				
		near Eddy Viscosity					
		B.2.1	Quadratic : Speziale model [2]				
			Cubic model: Craft, Launder and Suga [3]				

1. Introduction

Brownian motion is intricately linked with diffusion process. Consider the random walk (1), where X_n are independent and identical distributed random variable, then, S_n gives the subsequent location of particle after n jumps.

$$S_n = X_1 + X_2 + \dots X_n \tag{1}$$

Invoking the central limit theorem, the normalised sum $(n^{-1/2}S_n)$ converges (in distribution) to a normal distribution as $n \to \infty$. It can be formally shown, that this normal distribution is a solution of classical diffusion equation (2) (refer Ch. 1 [4]). This implies the microscopic picture of the diffusion equation, is particles (or may be atoms) are performing Brownian motion. This line of thought was used by Einstein in [5] to prove the existence of molecules. It can be trivially extended for the diffusion equation with drift too (refer Ch. 1 [4]).

$$\frac{dp(x,t)}{dt} = D\frac{d^2p(x,t)}{dx^2} \tag{2}$$

Now, consider, X_n sampled from a heavy tailed distribution, such as Pareto distribution $(P[X > x] = Cx^{-\alpha})$. We now invoke the extended central limit theorem, where the normalised sum $(n^{-1/\alpha}S_n)$ converges (in distribution) to a wider class of α -stable distribution as $n \to \infty$. A special case is the normal distribution for $\alpha = 1/2$. Similar to the previous case, it can formally shown that, this now solves a fractional diffusion equation (3) (refer Ch. 1 [4]). Thus fractional diffusion equation address wider class of diffusion process, termed as anomalous diffusion. Fractional Calculus is a natural generalisation of classical notion of derivatives to arbitrary orders. The notation d^{α}/dx^{α} denotes a fractional derivative of order $\alpha \in (1,2]$, it will be formally introduced in section 2.

$$\frac{dp(x,t)}{dt} = D\frac{d^{\alpha}p(x,t)}{dx^{\alpha}} \quad ; \alpha \in (0,1]$$
 (3)

Anomalous diffusion processes are a further generalisation of diffusion process, with

two distinct cases, besides Brownian motion associated with classical diffusion equation,

- For a sub-diffusion process, the rate of spreading is slower than classical diffusion (Brownian motion). The microscopic picture of the particle is associated with random waiting times. A time-fractional diffusion equation naturally emerges for such process.
- For a super-diffusion process, the rate of spreading is higher (or faster) than Brownian motion. The microscopic picture is associated with particle performing random jumps (also known as Lévy flights). A space-fractional diffusion equation naturally emerges for such process.

Fractional derivatives are not the only candidate addressing anomalous diffusion processes, a non-Fickian diffusion equation also address the anomalous diffusion processes. For a non-Fickian case, the diffusivity is no longer a constant, but could be a function of space, then we write, a non-Fickian diffusion equation as (4). Note that, the classical diffusion equation (also known as Fick's law of diffusion) is a special case, where the diffusivity (D) is a constant.

$$\frac{dp(x,t)}{dt} = \frac{d}{dx} \left(D(x) \frac{dp(x,t)}{dx} \right) \tag{4}$$

Such a non-Fickian diffusion equation for turbulent flows was first constructed by Richardson [6], and the diffusivity was experimentally found by a balloon experiment. He used the distance - neighbor graph to discover a power-law behaviour of diffusivity for atmospheric diffusion process. Further, the eddy-viscosity hypothesis solving the closure problem for Reynolds-averaged Navier-Stokes (RANS) equations (5) [1] (derived in Appendix A) is of the form of a non-Fickian diffusion equation, similar to one constructed by Richardson [6]. RANS were derived by time-averaging the Navier-Stokes equations in [1], here $\overline{U_i}$ and \overline{P} are mean velocity and pressure. As a result of not resolving all the scales and directly solving for the mean velocity and pressure, a closure problem arises, where there are more unknowns $(\overline{u_i u_j})$ than the number of equations.

$$\frac{\partial \overline{U_i}}{\partial t} + \overline{U_j} \frac{\partial \overline{U_i}}{\partial x_j} = -\frac{1}{\rho} \frac{\partial \overline{P}}{\partial x_i} + \frac{\partial}{\partial x_j} \left(\nu \frac{\partial \overline{U_i}}{\partial x_j} - \overline{u_i u_j} \right); \ i, j = 1, 2, 3.$$
 (5)

To illustrate equivalence between non-Fickian and eddy-viscosity hypothesis. Consider the linear eddy-viscosity hypothesis for solving the RANS closure problems, here the Reynolds stresses $(\overline{u_i u_j})$ are linearly proportional to the strain rate as given in (6). Here, ν is the molecular viscosity and ν_t is the eddy viscosity. The use of eddy viscosity (also known as artificial or turbulent viscosity) was proposed in [7].

$$\overline{u_i u_j} = 2/3k\delta_{ij} - \nu_t \left(\frac{\partial \overline{U_i}}{\partial x_j} + \frac{\partial \overline{U_j}}{\partial x_i}\right) ; i, j = 1, 2, 3.$$
 (6)

Upon substituting (6) in RANS equations (5) and simplifying, the diffusion terms are given as (7),

$$\frac{\partial}{\partial x_j} \left((\nu + \nu_t) \frac{\partial \overline{U_i}}{\partial x_j} \right) + \frac{\partial}{\partial x_j} \left(\nu_t \frac{\partial \overline{U_j}}{\partial x_i} \right) \; ; \; i, j = 1, 2, 3.$$
 (7)

The above diffusion terms (7) can be further simplified as, $\nu_{eff} = \nu + \nu_t$, where, ν_t is a spatially varying function and ν_{eff} is the effective viscosity. Diffusivity (also given by ν_t) not being a constant is an attribute of non-Fickian diffusion equation. This is an important remark, as it bridges the two literature namely, anomalous diffusion using non-Fickian diffusion equation and turbulence modeling using eddy viscosity, where both have non-constant diffusivity.

The primary goal is to deduce ν_t , the only unknown in the equation to solve the closure problem. It first led to class of linear eddy-viscosity models following a linear stress-strain relationship. Naturally, turbulence is a non-linear and non-local process, thus, it short-coming were soon uncovered when applied to complicated setting. To address the non-linearity in turbulence, thereby mitigating the limitations of linear eddy-viscosity, a non-linear eddy viscosity hypothesis was proposed. This follows a non-linear stress-strain relationship (refer appendix B for a brief review).

All the eddy-viscosity models use local operators. Towards the use of non-local operators in turbulence modeling; the work of Richardson [6] inspired three directions which today are the corner stone for non-local modeling of Turbulence.

- The first direction was laid by Chen [8] who was the first to propose the use of fractional derivative of a constant order with connections to Richardson's work [6]. Chen's work was furthered in [9] with a proposition of a variable-order fractional closure model in non-divergence form. Its limitation [9] was mitigated by formulating a novel model in divergence form [10], where it was showed that no-coefficient was required when non-dimensionalised in wall units.
- The second direction, was an early attempt by Kraichnan [11], however it did not use Fractional derivatives, but non-local operators (a further generalisation of fractional calculus, where it admits an arbitrary kernel). It was furthered by Hamba in [12] [13] [14] [15] [16] following Kraichnan [11], which details numerical results. The key inference here is that there is no unique non-local kernel even for turbulent flows, but rather depended on the spatial location. This indicates the presence of multiple-scales and proves that the non-locality is not a constant in turbulent flows as initially proposed by Chen [8] where he proposed the use of fractional derivative of a fixed order. This piece of work indeed shows the same fact, where the use of a variable-order fractional closure model implies that the non-locality is spatially dependent. It is to be noted that, there is a limitation to Kraichnan's and Hamba's work, where the non-local operator constructed cannot approximate the local or laminar regions, thus this model may not be suitable for modeling wall-bounded flows, where the near wall regions are dominated by the viscous actions. However, as we show our model is valid for all regimes of the flow.
- The third interesting direction is within the framework of kinetic theory laid in [17] [18], and furthered in [19] for Large Eddy Simulations (LES).

In this work, we formulate fractional stress-strain relationship for closure problem using variable-order Caputo fractional derivative. We first elaborate over our previous work of one-sided model developed in [10] for couette flow, by applying to channel and pipe flow. Mitigating the limitations of one-sided model, we formulated a two-sided

model in section 3 and its extension to tempered fractional calculus in section 8.

The result presented in this paper are available as arXiv:2105.03646 [20] since 2021 for one-sided and two-sided model. While our results of tempered fractional model were presented in ICTAM 2020+1, held in Italy (virtually), the book of abstract (available online) has our conference paper [21] (this conference was postponed by a year due pandemic, but we submitted our results as early as January 2020).

2. Preliminary: Fractional Calculus

In this section, we define the fractional derivatives and their properties

2.1. Grünwald-Letnikov Definition

Inorder to derive the Grünwald-Letnikov fractional derivative [22] (see also [23]), consider,

$$f'(x) = \frac{df}{dx} = \lim_{h \to 0} \frac{f(x) - f(x - h)}{h}$$

$$f''(x) = \frac{d^2 f}{dx^2} = \lim_{h \to 0} \frac{f(x) - 2f(x - h) + f(x - 2h)}{h^2}$$

$$f'''(x) = \frac{d^3f}{dx^3} = \lim_{h \to 0} \frac{f(x) - 3f(x-h) + 3f(x-2h) - f(x-3h)}{h^3}$$

therefore, for a p^{th} -order differentiation, where $p \in \mathbb{N}$ (and $f \in C^p[a,b]$), we have,

$$f^{p}(x) = \frac{d^{p} f}{dx^{p}} = \lim_{h \to 0} \frac{1}{h^{p}} \sum_{r=0}^{p} (-1)^{r} \binom{p}{r} f(x - rh)$$
 (8)

where,

$$\binom{p}{r} = \frac{p(p-1)(p-2)(p-3)\dots(p-r+1)}{r!}$$

Formula (8) derived for $p \in \mathbb{N}$, can be equivalently re-written as (9), by constructing a uniform grid $x \in [a, b]$, with N = (x - a)/h. Since the terms after $\binom{p}{p}$, vanishes [23]. Although, formula (9) is derived for $p \in \mathbb{N}$, but it is valid for any non-integer order (p > 0). Thus, the Grünwald-Letnikov fractional derivative is defined as (9) for $p \in \mathbb{R}_+$,

$$f^{p}(x) = \frac{d^{p} f}{dx^{p}} = \lim_{h \to 0} \frac{1}{h^{p}} \sum_{r=0}^{N} (-1)^{r} \binom{p}{r} f(x - rh)$$
(9)

However, for non-integer order the terms after $\binom{p}{p}$ does not vanish. Thus Diethelm in [24] imposed an additional condition on the function (f) as (10), its equivalency is argued in theorem 2.25 of [24].

$$f(x) = \begin{cases} f(x), & \text{if } x \in [a, b]. \\ 0, & \text{otherwise.} \end{cases}$$
 (10)

For negative order of (p), consider (11),

$$f^{-p}(x) = \frac{d^{-p}f}{dx^{-p}} = \lim_{h \to 0} \frac{1}{h^{-p}} \sum_{r=0}^{N} (-1)^r \binom{-p}{r} f(x - rh)$$
 (11)

where,

$$\binom{-p}{r} = \frac{-p(-p-1)(-p-2)(-p-3)\dots(-p-r+1)}{r!} = (-1)^r \begin{bmatrix} p \\ r \end{bmatrix}$$

The introduced notation $\begin{bmatrix} p \\ r \end{bmatrix}$, implies (following [23]),

$$\begin{bmatrix} p \\ r \end{bmatrix} = \frac{p(p+1)(p+2)(p+3)\dots(p+r-1)}{r!}$$

Thus, the Grünwald-Letnikov fractional integral is defined as (12),

$$f^{-p}(x) = \frac{d^{-p}f}{dx^{-p}} = \lim_{h \to 0} h^p \sum_{r=0}^{N} \begin{bmatrix} p \\ r \end{bmatrix} f(x - rh)$$
 (12)

Remark 1. Formula (9) and (12) is the unification of fractional derivative and integration, respectively, for arbitrary order $(p \in \mathbb{R})$

2.2. Riemann-Liouville Definition

In the section, we give the definition of the Riemann-Liouville operators. Recall the Cauchy's formula for repeated integration (13) for $p \in \mathbb{N}$,

$$\underbrace{\int_{a}^{x} \int_{a}^{x_{p}} \int_{a}^{x_{p-1}} \cdots \int_{a}^{x_{2}}}_{\text{p-integrals}} f(x_{1}) dx_{1} dx_{2} \dots dx_{p} = \frac{1}{(p-1)!} \int_{a}^{x} (x-\tau)^{p-1} f(\tau) d\tau \qquad (13)$$

Here, $p \in \mathbb{N}$, to generalise this formula (13) introduce $\Gamma(p) = (p-1)!$, where $\Gamma(.)$ is the Euler gamma function, thus the Riemann-Liouville fractional integral is defined as (14) for $(p \in \mathbb{R}_+)$

$$_{a}I_{x}^{p}f(x) := \frac{1}{\Gamma(p)} \int_{a}^{x} (x-\tau)^{p-1} f(\tau) d\tau$$
 (14)

Note the notation introduced to denote Riemann-Liouville fractional integral (aI_x^p) , which implies p-th integration performed, with the lower limit as a and upper limit as x. Theorem 2.1 of [24] gives the existence proof. Further, we state the theorem 2.2 of [24], the semi-group property of Riemann-Liouville fractional integrals as (15) for $p, q \in \mathbb{R}_+$,

$$_{a}I_{x}^{p} \,_{a}I_{x}^{q} \,f(x) = _{a}I_{x}^{p+q} \,f(x)$$
 (15)

Subsequently, the Riemann-Liouville fractional derivative is defined as (16) for $p \in \mathbb{R}_+$ and $k \in \mathbb{N}$,

$${}_{a}^{RL}D_{x}^{p}f(x) := \frac{1}{\Gamma(p-k)} \frac{d^{k}}{dx^{k}} \int_{a}^{x} (x-\tau)^{k-p-1} f(\tau) d\tau , k-1 \le p < k$$
 (16)

here, (d^k/dx^k) is the classical integer-order derivative. The Riemann-Liouville fractional derivative in terms of the Riemann-Liouville fractional integral is denoted as (17),

$${}_{a}^{RL}D_{x}^{p}f(x) = \frac{d^{k}}{dx^{k}} {}_{a}I_{x}^{k-p}f(x) , k-1 \le p < k$$
 (17)

Lemma 2.12 of [24] gives the existence proof for Riemann-Liouville fractional derivative. Indeed for $p \in \mathbb{N}$ the Riemann-Liouville fractional derivative is the classical integer-order derivative. Further, we state the theorem 2.13 of [24], the semi-group property of Riemann-Liouville fractional derivative as (18) for $p, q \in \mathbb{R}_+$,

$${}_{a}^{RL}D_{x}^{p} {}_{a}^{RL}D_{x}^{q} f(x) = {}_{a}^{RL}D_{x}^{p+q} f(x)$$
(18)

We further state the theorem 2.14 of [24] as (19),

$${}_{a}^{RL}D_{x}^{p} {}_{a}I_{x}^{p} f(x) = f(x)$$

$$\tag{19}$$

Remark 2. Upon performing the limit in (9), it can be shown that the Grünwald-Letnikov fractional derivative coincides with Riemann-Liouville fractional derivative. Thus the two definitions are equivalent to each other (refer section 2.3.7 of [23] and section 3.3 of [25])

2.3. Caputo Definition

Although, the Riemann-Liouville fractional derivative is mathematically well established, there are two key problems for application to physical systems (refer section 2.4 of [23]).

- For a constant function (f), the ${}_a^{RL}D_x^p$ $f \neq 0$, in general. It is zero only for a special as $a \to -\infty$. This is not very convenient for application to physical systems.
- The initial conditions are specified as $\lim_{t\to a} {^{RL}D^p_t} f(t) = g$. Such a initial condition does not make physical sense, since we measure the function value explicitly as $f(t)|_{t=0} = g$ (refer section 2.4 of [23] its problem with initial condition is further elaborated by taking the Laplace transform)

As a remedy, Caputo defined a fractional derivative [26] as (20) for $p \in \mathbb{R}_+$ and $k \in \mathbb{N}$,

$${}_{a}^{C}D_{x}^{p}f(x) := \frac{1}{\Gamma(p-k)} \int_{a}^{x} (x-\tau)^{k-p-1} \frac{d^{k}}{dx^{k}} f(\tau) d\tau , \ k-1 (20)$$

Indeed, the Caputo fractional derivative of a constant is zero and the initial conditions are defined in a classical way. Theorem 3.1 of [24], expresses the Caputo fractional derivative in terms of Riemann-Liouville fractional derivative by introduction of a Taylor polynomial. We further state theorem 3.7 of [24] as (21),

$${}_{a}^{C}D_{x}^{p}{}_{a}I_{x}^{p}f(x) = f(x)$$
 (21)

Remark 3. For homogeneous conditions the Caputo fractional derivative equivalent to the Riemann-Liouville fractional derivative. This can be shown by taking repeated integration by parts.

The semi-group property of Caputo fractional derivative is given as (22) for p, q > 0, where p, q can be integers too (refer lemma 3.13 of [24]).

$${}_{a}^{C}D_{x}^{p} {}_{a}^{C}D_{x}^{q} f(x) = {}_{a}^{C}D_{x}^{p+q} f(x)$$
 (22)

2.4. Left and right sided fractional derivative

Upon close observation to the definitions introduced in the preceding section, it is evident that the fractional derivative only takes into account the non-local interactions from the left, hence there are termed as the left fractional derivative. A right fractional derivative can be defined too, which takes account of the non-local interactions from the right, which is a also a well defined object. Thus the mathematical theory of fractional calculus is complete. In this paper, we employ both the left and right definitions as physical process are amalgamation of interactions with both left and right boundary.

Again, we state the left Riemann-Liouville fractional derivative as (23) for a function defined over an interval $[a, b], p \in \mathbb{R}_+$ and $k \in \mathbb{N}$,

$${}_{a}^{RL}D_{x}^{p}f(x) := \frac{1}{\Gamma(p-k)} \frac{d^{k}}{dx^{k}} \int_{a}^{x} (x-\tau)^{k-p-1} f(\tau) d\tau , \ k-1 \le p < k$$
 (23)

while, the right Riemann-Liouville fractional derivative is defined as (24) for $p \in \mathbb{R}_+$ and $k \in \mathbb{N}$, notice the domain of integration.

$${}_{x}^{RL}D_{b}^{p}f(x) := \frac{(-1)^{k}}{\Gamma(p-k)} \frac{d^{k}}{dx^{k}} \int_{x}^{b} (\tau - x)^{k-p-1} f(\tau) d\tau , \ k-1 \le p < k$$
 (24)

Similarly, we state the left Caputo fractional derivative as (25) for a function defined over an interval [a, b], $p \in \mathbb{R}_+$ and $k \in \mathbb{N}$,

$${}_{a}^{C}D_{x}^{p}f(x) := \frac{1}{\Gamma(p-k)} \int_{a}^{x} (x-\tau)^{k-p-1} \frac{d^{k}}{dx^{k}} f(\tau) d\tau , \ k-1 (25)$$

while, the right Caputo fractional derivative is defined as (26) for $p \in \mathbb{R}_+$ and $k \in \mathbb{N}$, again notice the domain of integration.

$${}_{x}^{C}D_{b}^{p}f(x) := \frac{(-1)^{k}}{\Gamma(p-k)} \int_{x}^{b} (\tau - x)^{k-p-1} \frac{d^{k}}{dx^{k}} f(\tau) d\tau , \ k-1 (26)$$

The left and right definitions allow us to explicitly define the Riesz fractional derivative (27) for a function defined over an interval [a, b] and $c_p = -0.5cos(p\pi/2)$,

$${}_{a}^{RZ}D_{b}^{p}f(x) := c_{p}\left({}_{a}^{RL}D_{x}^{p}f(x) + {}_{x}^{RL}D_{b}^{p}f(x)\right)$$
 (27)

3. Fractional Reynolds-averaged Navier-Stokes equations (f-RANS)

In this section, we introduce the fractional closure model for fluid flows. The governing equations are the Reynolds-averaged Navier-Stokes (RANS) equations (28) [1] in wall units (refer appendix A), where $\overline{(.)}$ implies that quantities are temporal-averaged. The instantaneous velocity (U_i) and pressure (P) are given by $U_i = \overline{U_i} + u_i$ and $P = \overline{P} + p$, where u_i and p are the fluctuating components of velocity and pressure about the mean. The time-period, T for the ensemble is large enough to satisfy, $\frac{1}{T} \int_0^T u_i = 0$ and $\frac{1}{T} \int_0^T p = 0$.

$$\frac{\partial \overline{U_i^+}}{\partial t^+} + \overline{U_j^+} \frac{\partial \overline{U_i^+}}{\partial x_j^+} = -\frac{\partial \overline{P^+}}{\partial x_i^+} + \frac{\partial}{\partial x_j^+} \left(\frac{\partial \overline{U_i^+}}{\partial x_j^+} - \overline{u_i u_j}^+ \right); \ i, j = 1, 2, 3$$
 (28)

The above RANS equations (28) is written in non-dimensional form in wall units (derived in appendix A) using the friction velocity $(U_{\tau}^2 = \tau_w/\rho)$ and kinematic viscosity

 (ν) , where τ_w is the wall shear stress. The notation (.)⁺ indicates the same and as given in (29).

$$\overline{U_i^+} = \frac{\overline{U_i}}{U_\tau}, \ x_i^+ = \frac{x_i U_\tau}{\nu}, \ t^+ = \frac{t U_\tau^2}{\nu}, \ \overline{u_i u_j}^+ = \frac{\overline{u_i u_j}}{U_\tau^2}, \ \overline{P^+} = \frac{\overline{P}}{\rho U_\tau^2}, \ \text{and} \ U_\tau = \sqrt{\frac{\tau_w}{\rho}}.$$
 (29)

Hypothesis 3.1. The hypothesis for closure modeling of RANS, "total shear stress is given by fractional strain rate" defined as (30).

$$\frac{\partial \overline{U_i^+}}{\partial x_j^+} - \overline{u_i u_j}^+ = {}^{M}D_{x_j^+}^{\alpha(x_j^+)}(\overline{U_i^+}) \; ; \; i, j = 1, 2, 3 \; ; \; \alpha(x_j^+) \in (0, 1]$$
 (30)

The fractional order (α) is spatially dependent function of x_j^+ , as turbulence exhibits multiple scales, where α is co-related to turbulence length-scale. The notation ${}^M D_{x_j^+}^{\alpha(x_j^+)}(\overline{U_i^+})$ introduced here is to jointly refer our two model construction, namely one-sided (33) and two-sided model (34) using Caputo fractional derivatives, which will be subsequently introduced shortly.

Using the semi-group property for Caputo derivatives (refer section 2), the diffusion term is manipulated as (31),

$$\frac{\partial}{\partial x_{j}^{+}} \left({}^{M}D_{x_{j}^{+}}^{\alpha(x_{j}^{+})}(\overline{U_{i}^{+}}) \right) = {}^{M}D_{x_{j}^{+}}^{\alpha(\mathbf{x}_{j}^{+})+1}(\overline{U_{i}^{+}}) \; ; \; i, j = 1, 2, 3 \; ; \; \alpha(x_{j}^{+}) \in (0, 1]$$
 (31)

Using (31) in (28), we get, the fractional Reynolds-averaged Navier-Stokes equations (f-RANS) as (32),

$$\frac{\partial \overline{U_i^+}}{\partial t^+} + \overline{U_j^+} \frac{\partial \overline{U_i^+}}{\partial x_i^+} = -\frac{\partial \overline{P^+}}{\partial x_i^+} + {}^M D_{x_j^+}^{\alpha(x_j^+)+1} (\overline{U_i^+}) ; i, j = 1, 2, 3; \ \alpha(x_j^+) \in (0, 1]$$
 (32)

The f-RANS equation constructed has similarity with the non-Fickian equation in [6]. For our case, the diffusion term has a fractional derivative, while in case of [6], the diffusion term has non-constant diffusivity, a non-Fickian diffusion equation, whilst the rest terms remain "as is". Recall, both fractional diffusion equation and non-Fickian diffusion equation are in-principle on-par to each other addressing anomalous diffusion. Further, we note the eddy-viscosity hypothesis for RANS closure has a non-constant diffusivity (ν_t), an attribute of non-Fickian diffusion equation (discussed in section 1 and briefly summarised in appendix B).

In the forthcoming section, we will investigate the sanity of our hypothesis (30) by studying the behavior of fractional order (numerical computed) applied to channel, couette and pipe flow.

For the model to be physically meaningful, it should address two extreme cases, the first, the absence of turbulence and flow entirely dominated by viscosus action. The second when the flow is highly turbulent (and what happens at $Re_{\tau} \to \infty$?). If the model leads to physically meaningfully solutions in these two extreme cases, then

it will be valid for every other case, as they are all some combination of viscous and turbulent effects.

- To demonstrate the first case. Consider the fractional order as unity. In this scenario, the fractional diffusion term in f-RANS (32) reduces to a integer-order Laplacian operator, physically this implies the flow is viscous-dominated (the absence of the Reynolds stresses $(\overline{u_i u_i})$).
- The second case of flow being completely dominated by turbulence $(\overline{u_i u_j})$ and at the limit, $Re_{\tau} \to \infty$. This cannot be shown trivially, thus, inorder to investigate this property, we have devised computational experiments. The results of this investigation (amongst others) will be presented in forthcoming section.

Indeed, both of these are an important consistency argument for any construction. Such a consistent model, then will be valid for wall-bounded flow and transitional regimes of the flow, as there are significant regions where the flow is dominated by the viscous actions and turbulence. Indeed, the f-RANS model addresses the amalgamation of both viscous and turbulence effects.

Furthermore, any additional term in (28) to account for any body forces would remain "as is" in (32) and our proposition in (30) would remain valid as long as (28) remains valid, although we do not prove it here and leave it as future work. However, we justify it by recognising the fact that the non-locality resides in the Reynolds stresses $(\overline{u_i u_j})$, which may not be unique but (28) remains valid, regardless. Thus, it is expected that the fractional order (α) is not unique for different flows, however, (30) remains valid.

3.1. One- and two-sided f-RANS models

The hypothesis and consistency arguments presented in previous section will be investigated for two model constructions, namely, one-sided model (33) defined over the domain $[-\infty, x_j^+]$ and two-sided model (34) defined over the domain $[-\infty, \infty]$. Note, the notation $[-\infty, \infty]^T D_{x_i^+}^{\alpha(x_j^+)}(\overline{U_i^+})$ introduced for two-sided model in (34).

$${}_{-\infty}{}^{C}D_{x_{j}^{+}}^{\alpha(x_{j}^{+})}(\overline{U_{i}^{+}}) = \frac{\partial \overline{U_{i}^{+}}}{\partial x_{j}^{+}} - \overline{u_{i}u_{j}^{+}} ; i, j = 1, 2, 3 ; \alpha(x_{j}^{+}) \in (0, 1]$$
 (33)

$$[-\infty,\infty]^{T} D_{x_{j}^{+}}^{\alpha(x_{j}^{+})}(\overline{U_{i}^{+}}) := \frac{1}{2} \left(-\infty^{C} D_{x_{j}^{+}}^{\alpha(x_{j}^{+})} - x_{j}^{+}{}^{C} D_{\infty}^{\alpha(x_{j}^{+})}\right) \overline{U_{i}^{+}}$$

$$= \frac{\partial \overline{U_{i}^{+}}}{\partial x_{j}^{+}} - \overline{u_{i}u_{j}^{+}}; \ i, j = 1, 2, 3; \ \alpha(x_{j}^{+}) \in (0, 1]$$
(34)

where, $_{-\infty}{}^C D_{x_j^+}^{\alpha(x_j^+)} \overline{U_i^+}$ and $_{x_j^+}{}^C D_{\infty}^{\alpha(x_j^+)} \overline{U_i^+}$ are the left-sided (35) and right-sided (36) Caputo fractional derivative respectively for $\alpha(x_j^+) \in (0,1]$.

$${}_{-\infty}{}^{C}D_{x_{j}^{+}}^{\alpha(x_{j}^{+})}\overline{U_{i}^{+}} = \frac{1}{\Gamma(1 - \alpha(x_{j}^{+}))} \int_{-\infty}^{x_{j}^{+}} (x_{j}^{+} - \xi)^{-\alpha(x_{j}^{+})} \frac{d\overline{U_{i}^{+}}(\xi)}{dx_{j}^{+}} d\xi \tag{35}$$

$$x_{j}^{+} {}^{C} D_{\infty}^{\alpha(x_{j}^{+})} \overline{U_{i}^{+}} = -\frac{1}{\Gamma(1 - \alpha(x_{j}^{+}))} \int_{x_{j}^{+}}^{\infty} (\xi - x_{j}^{+})^{-\alpha(x_{j}^{+})} \frac{d\overline{U_{i}^{+}}(\xi)}{dx_{j}^{+}} d\xi$$
 (36)

Remark 4. It is to be noted that we model the total shear stress as opposed to the common practice of only modeling the Reynolds stresses.

Remark 5. It is evident whilst modeling in wall units, it is free from all assumptions, thus this model is generlisable to any flow. Since, there appears no coefficient to consider, this model can be readily applied to any complex three-dimensional flows.

4. Application to couette, channel and pipe flows

In this section, we shall outline the application of one- and two- sided f-RANS model (as constructed in section 3) to couette, channel and pipe flow.

4.1. Turbulent couette flow

Couette flow is characterised by flow between two infinitely long parallel plates [27], where one of them is moving with a constant velocity in the streamwise direction (x^+) , while the other is at rest with zero pressure gradient. This implies that there is only a finite stream-wise component of velocity $(\overline{U^+})$ and wall-normal (y^+) component of velocity $(\overline{V^+})$ is infinitesimally small. The spanwise direction (z^+) is treated as homogeneous with little or no-variation in the flow quantities, thus mean spanwise velocity component $(\overline{W^+})$ and all gradients in spanwise direction vanish. After simplifying the RANS equations (28), the governing equation for the turbulent couette flow is given as follows (37).

$$\frac{d}{dy^{+}} \left(\frac{d\overline{U^{+}}}{dy^{+}} - (\overline{u}\overline{v})^{+} \right) = 0. \tag{37}$$

Here, $\overline{U^+}$ is a function of y^+ due to $\frac{\partial \overline{U^+}}{\partial x^+} = 0$. Upon integrating (37) with respect to y^+ , produces (38).

$$\frac{d\overline{U^+}}{du^+} - (\overline{u}\overline{v})^+ = C. \tag{38}$$

The constant, C is evaluated at the wall (within the viscous sub-layer), where the Reynolds stresses are negligible, namely, $(\overline{uv})^+|_{y^+=0}\approx 0$, and $\overline{U^+}\approx y^+$. Thus, we have $C=(d\overline{U^+}/dy^+)|_{y^+=0}=\tau_w^+=1$. Finally, the simplified RANS equation for the turbulent couette flow is written as (39).

$$\frac{d\overline{U^+}}{dy^+} - (\overline{u}\overline{v})^+ = 1. \tag{39}$$

The f-RANS one-sided model is defined over the domain $[0, y^+]$, where $y^+ \in (0, Re_{\tau}]$ is given as (40), while the two-sided model (41) is defined over the domain $[0, 2Re_{\tau}]$, where $y^+ \in (0, 2Re_{\tau})$ for turbulent couette flow. For numerical computation of the fractional order $(\alpha(y^+))$ we employ the DNS database generated in [27] for velocity $(\overline{U^+})$ for each friction Reynolds number.

$${}_{0}^{C}D_{y^{+}}^{\alpha(y^{+})}\overline{U^{+}} = \frac{d\overline{U^{+}}}{dy^{+}} - (\overline{u}\overline{v})^{+} = 1 ; \alpha(y^{+}) \in (0,1]$$
(40)

$${}_{[0, 2Re_{\tau}]}{}^{T}D_{y^{+}}^{\alpha(y^{+})}\overline{U^{+}} = \frac{d\overline{U^{+}}}{dy^{+}} - (\overline{uv})^{+} = 1 ; \alpha(y^{+}) \in (0, 1]$$

$$(41)$$

4.2. Turbulent channel flow

Channel flow is also flow between two infinity long parallel plates, unlike the couette flow, both the plates remain at rest and flow is driven by streamwise pressure gradient [28]. All the other remarks remain similar as the couette for simplifying the RANS equation (28), thus the governing equation for the turbulent channel flow is given by (42),

$$\frac{d}{dy^{+}} \left(\frac{d\overline{U^{+}}}{dy^{+}} - (\overline{u}\overline{v})^{+} \right) = -\frac{\partial \overline{P^{+}}}{\partial x^{+}}.$$
 (42)

Here, $\overline{U^+}$ is a function of y^+ due to $\frac{\partial \overline{U^+}}{\partial x^+} = 0$. Further integrating (42) with respect to y^+ , produces (43)

$$\frac{d\overline{U^{+}}}{dy^{+}} - (\overline{u}\overline{v})^{+} = -\frac{\partial\overline{P^{+}}}{\partial x^{+}}y^{+} + C \tag{43}$$

The constant C is evaluated at the wall (within the viscous sub-layer), where the Reynolds stresses are negligible, namely, $(\overline{uv})^+|_{y^+=0}\approx 0$, and $\overline{U^+}\approx y^+$. Thus, we have $C=(d\overline{U^+}/dy^+)|_{y^+=0}=\tau_w^+=1$. Furthermore, at the center line $(y^+=Re_\tau)$, as the flow is turbulent $(d\overline{U^+}/dy^+)|_{y^+=Re_\tau}=0$. As a consequence of symmetry, we have, $\overline{uv^+}=0$, this produces $\frac{\partial \overline{P^+}}{\partial x^+}=1/Re_\tau$, thus the RANS equation for turbulent Channel flow is given by (44)

$$\frac{d\overline{U^+}}{dy^+} - (\overline{u}\overline{v})^+ = -\frac{y^+}{Re_\tau} + 1 \tag{44}$$

The f-RANS one-sided model is defined over the domain $[0, y^+]$, where $y^+ \in (0, Re_{\tau}]$ is given as (45), while the two-sided model (46) is defined over the domain $[0, 2Re_{\tau}]$, where $y^+ \in (0, 2Re_{\tau})$ for turbulent channel flow. For numerical computation of the fractional order $(\alpha(y^+))$ we employ the DNS database generated in [28] for velocity $(\overline{U^+})$ for each friction Reynolds number.

$${}_{0}^{C}D_{y^{+}}^{\alpha(y^{+})}\overline{U^{+}} = \frac{d\overline{U^{+}}}{dy^{+}} - (\overline{uv})^{+} = -\frac{y^{+}}{Re_{\tau}} + 1 \; ; \; \alpha(y^{+}) \in (0,1]$$
 (45)

$${}_{[0, 2Re_{\tau}]}{}^{T}D_{y^{+}}^{\alpha(y^{+})}\overline{U^{+}} = \frac{d\overline{U^{+}}}{dy^{+}} - (\overline{uv})^{+} = -\frac{y^{+}}{Re_{\tau}} + 1 ; \alpha(y^{+}) \in (0, 1]$$
 (46)

4.3. Turbulent pipe flow

The arguments for the pipe flow [29] follows that of the channel, however we use the transformed equations in cylindrical co-ordinates [30]. Since, the azimuthal direction for this case is regarded as the homogeneous direction besides the stream-wise direction. Thus, all dependence for the pipe follows a radial direction. The stream-wise pressure gradient is also non-zero in this case. Thus the simplified RANS equation for turbulent pipe flow is given in (47),

$$\frac{d}{dr^{+}} \left(\frac{d\overline{U_{z}^{+}}}{dr^{+}} - (\overline{u_{r}u_{z}})^{+} \right) = -\frac{d\overline{P^{+}}}{dz^{+}}.$$
(47)

Here, $\overline{U_z^+}$ is a function of the radial direction, r^+ . Upon Integrating (47) with respect to r^+ produces (48),

$$\frac{d\overline{U_z^+}}{dr^+} - (\overline{u_r u_z})^+ = -\frac{d\overline{P^+}}{dz^+}r^+ + C. \tag{48}$$

At the centre of the pipe $(r^+=0)$, we have $d\overline{U_z^+}/dr^+\approx 0$ as the flow is dominated by turbulence. As a result of symmetry we have, $\overline{u_r u_z}^+=0$, this results in C=0. Furthermore, near the wall, we have $d\overline{U_z^+}/dr^+=\tau_w=1$, since the flow is dominated by the viscous interactions, we have $\overline{u_r u_z}^+\approx 0$, thus (49), where R^+ is the Karman number, which plays the similar role as the friction Reynolds number (Re_τ)

$$\frac{d\overline{P^+}}{dz^+} = \frac{1}{R^+} \tag{49}$$

Furthermore, we express the RANS equation for turbulent pipe flow from the wall to the center of the pipe by $r^+ = ((1-r)/R)^+$, where $r \in [0, R]$, with the radius of the pipe, R = 1, thus we have (51). Upon examining, the right hand-side the similarity with Channel flow is obvious.

$$\frac{d\overline{U_z^+}}{d(1-r)^+} - \overline{u_{(1-r)^+}^+ u_z^+} = -\frac{(1-r)^+}{R^+}$$
 (50)

The f-RANS one-sided model is defined over the domain $[0, (1-r)^+]$, where $(1-r)^+ \in (0, R^+]$ is given as (51), while the two-sided model (52) is defined over the domain $[0, 2R^+]$, where $(1-r)^+ \in (0, 2R^+)$ for turbulent pipe flow. For numerical computation of the fractional order $(\alpha((1-r)^+))$ we employ the DNS database generated in [31] for velocity $(\overline{U_z^+})$ for each Karman number.

$${}_{0}^{C}D_{(1-r)^{+}}^{\alpha((1-r)^{+})}\overline{U_{z}^{+}} = \frac{d\overline{U_{z}^{+}}}{d(1-r)^{+}} - \overline{u_{(1-r)^{+}}^{+}}u_{z}^{+}$$

$$= -\frac{(1-r)^{+}}{R^{+}} ; \alpha((1-r)^{+}) \in (0,1]$$
(51)

$$\begin{bmatrix}
[0, 2R^{+}]^{T} D_{(1-r)^{+}}^{\alpha((1-r)^{+})} \overline{U_{z}^{+}} &= \frac{d \overline{U_{z}^{+}}}{d(1-r)^{+}} - \overline{u_{(1-r)^{+}}^{+}} u_{z}^{+} \\
&= -\frac{(1-r)^{+}}{R^{+}} ; \alpha((1-r)^{+}) \in (0, 1]
\end{bmatrix} (52)$$

5. Numerical Scheme: Physics-informed Neural Network

In this section we outline the numerical implementation using Physics-informed Neural Networks (PINNs). PINNs are deep neural network where the loss comprises of two parts, namely, data and equations along with weights, λ (hyperparameter) to balance the two components of the loss [32] [33], to accelerate the convergence, as shown in the expression below (53).

$$L = L_d + \lambda L_e \tag{53}$$

The term L_d is the data part, where we supply the boundary and initial conditions, while the term L_e is for the governing equations [32], where in this case we supply fractional models. The input of the neural network are spatio-temporal points. Furthermore, we employ adaptive activation functions to further accelerate convergence substantially and avoid bad minima [34].

5.1. Inverse problem: computing fractional order (pointwise)

For the inverse problem the goal is to find the fractional order $(\alpha(y^+))$ given the velocity profile and total shear stress from DNS database or otherwise as outlined in the preceding section for each case. Here we developed a pointwise strategy, this implies that we train the neural network for a single training point at a time. Naturally, the neural network is much smaller consisting of at most two to four layers and two to three neurons per hidden layer.

The input of feed forward neural network is single location y_i^+ (only one training point), where the output is the fractional order at that location (y_i^+) . The loss, L (53) only comprises of the equation term (L_e) given in (54) written for the i^{th} training point. Recall that ${}^M D_{y_i^+}^{\alpha_{NN}(y_i^+)}(\overline{U_{DNS}^+})$ implies either a one-sided or a two-sided f-RANS model, depending upon the case. A schematic diagram is shown in fig. 1. A hyper-

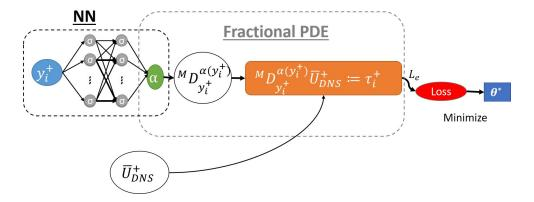


Figure 1. A schematic representation for the inverse modeling, here the spatial location (y^+) is the input of the feed forward neural network, while the fractional order (α) is the output, which is used to computed the loss function which comprises of f-RANS model using velocity from DNS databases

parameter (λ) may be added to normalize too high or low numbers, however, it does not affect the training process, since it depends on the gradient of the loss rather than its absolute value.

$$Loss = L_e = \left[{}^{M}D_{y_i^+}^{\alpha_{NN}(y_i^+)} (\overline{U_{DNS}^+}) - \tau^+(y_i^+) \right]^2$$
 (54)

For numerical discretisation of the fractional derivative we employ an L1 scheme [35] for the left- (55) and right-sided (56) derivative. A uniform finite difference grid is generated by dividing the domain in M points such that the step size, h_l was kept constant for all the training points, where, $l = \{1, 2, ..., M-1\}$. It is to be noted that the domain for one-sided model is $[0, y^+], y^+ \in (0, Re_{\tau}]$, while the domain for the two-sided model is $[0, 2Re_{\tau}], y^+ \in (0, 2Re_{\tau})$. Furthermore, we exploit the fact that the Riemann–Liouville and Caputo fractional derivative varies in one term for the fractional order, $\alpha \in (0, 1]$.

$$\frac{C}{0}D_{y^{+}}^{\alpha_{NN}(y_{i}^{+})}(\overline{U^{+}}) \approx -\frac{h^{-\alpha_{NN}(y_{i}^{+})}}{\Gamma(2-\alpha_{NN}(y_{i}^{+}))} \sum_{j=0}^{l-1} (\overline{U^{+}}_{l-j} - \overline{U^{+}}_{l-j-1})[(j+1)^{1-\alpha_{NN}(y_{i}^{+})} - j^{1-\alpha_{NN}(y_{i}^{+})}]$$
(55)

$$\frac{C}{y^{+}} D_{2Re_{\tau}}^{\alpha_{NN}(y_{i}^{+})} (\overline{U^{+}}) \approx \frac{1}{\Gamma(2 - \alpha_{NN}(y_{i}^{+}))} \sum_{j=0}^{M-l-1} (\overline{U^{+}}_{l+j} - \overline{U^{+}}_{l+j+1}) [(j+1)^{1-\alpha_{NN}(y_{i}^{+})} - j^{1-\alpha_{NN}(y_{i}^{+})}]$$
(56)

The merit of pointwise strategy are summarised as follows:

• Given that the fractional order exists, it does not require boundary conditions, which earlier required to impose unity at the wall [10]. Thus for more complex flows where the near wall region is not viscous dominated, we can find a physically

consistent fractional order.

• There are cases, where the fractional order is a discontinuous function or the neural network collapses during training process; a pointwise algorithm mitigates all the limitations. However, for solving for the mean velocity, we rarely encounter any problems during its training, since, the mean velocity is smooth and continuous function as demonstrated in [10] for one-sided f-RANS model.

6. Results: fractional order of one-sided f-RANS model applied to turbulent couette, channel and pipe flow

In this section we describe our findings for one-sided model applied to turbulent couette, channel and pipe flow.

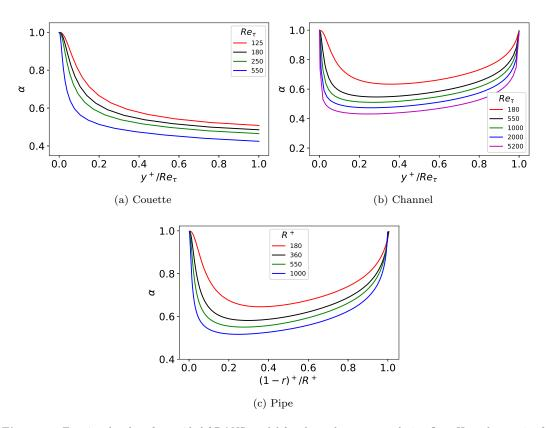


Figure 2. Fractional order of one-sided f-RANS model for channel, couette and pipe flow. Here the x-axis of the plot: channel and couette: y^+/Re_τ , pipe: $(1-r)^+/R^+$. It is observed as the Reynolds / Karman number increases the fractional order lowers corresponding to higher turbulence intensity. The channel and pipe show an artifact due to symmetry, where a fractional order if unity is not a physical solution at the center-line, merely a numerical solution of our constructed model

Turbulence is the cause of non-locality, a super-diffusion process governed by the fractional derivatives, while pure molecular diffusion (absence of turbulence) is a diffusion process which is entirely governed by the Laplacian (integer-order).

In the viscous sub-layer (near wall region), the flow is dominated by the viscous action and Reynolds stress are negligible. Thus, in this viscous dominated region, the fractional order is unity implying that the flow is entirely governed by local operators, also confirmed by computation of our fractional order for the one-sided model shown

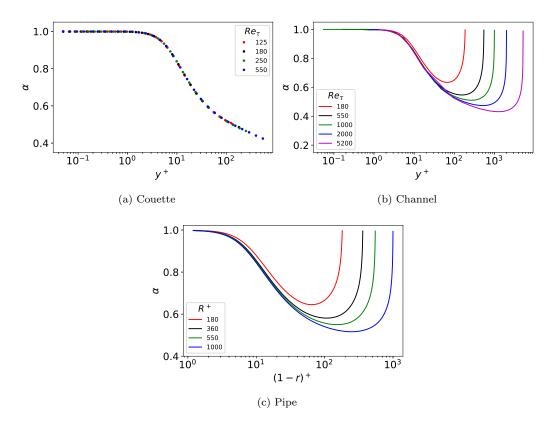


Figure 3. Fractional order of one-sided f-RANS model for channel, couette and pipe flow. Here the x-axis of the plot: channel and couette: y^+ , pipe: $(1-r)^+$. Remarkably, the fractional order for couette flow shows universality. The channel and pipe shows an artifact due to symmetry, exposing the limitation of the one-sided model. For all three cases, the the fractional order is universal/overlaps in the viscous sub-layer and to some extent the buffer layer.

in fig. 3.

Indeed, as we move from the viscous sub-layer onto the buffer layer, and all the way to outer region, the non-locality gradually increases (as turbulence intensity increases) indicated by lowering of the fractional order as seen in fig. 2(a) and 3(a).

Furthermore, across the Reynolds number or Karman number the turbulence intensity varies too. For higher Reynolds number or Karman number has higher turbulence intensity. Thus more consideration to non-locality is given by lower fractional order across the Reynolds number or Karman number (infer fig. 2).

In fig. 2 (b, c) and fig. 3 (b, c) the channel and pipe flow shows an anomaly where at the center-line the fractional order is unity implying a local region. On the contrary, the non-locality is the strongest at the center-line. The reason for this anomaly is due to symmetry, here the Reynolds stress's value is identically equal to zero as it changes sign. Thus the construction of our one-sided model falsely interprets as a viscous dominated region. Indeed the fractional order unity is a numerical solution of our one-sided model at the center-line and produces the correct total shear stress value, but physically is absurd. Motivated by this anomaly we formulated the two-sided model, which will be the subject of discussion of the next section.

It is worth noting that the one-sided f-RANS model for couette flow shows universality as seen in fig. 3 (a) (see also [10]), while the other two cases do not show any universality beyond the buffer layer.

7. Results: fractional order of two-sided f-RANS model applied to turbulent couette, channel and pipe flow

Non-locality at a given point is an aggregate effect of all directions. By this consideration, we formulated the two-sided model. Indeed, for the case of two-sided model, like the one-sided model, the fractional order is unity within the viscous-dominated regions and lower fractional order corresponding to higher non-locality as a result of higher turbulence intensity.

Although, in fig. 4 (b, c) the two-sided model seems to have solved the anomaly of one-sided model in fig. 2 (b, c) for the channel and pipe flow. The symmetry of the channel and pipe flow has led to another anomaly (a minor one), where any value of $\alpha \in (0,1]$ is a numerical solution at the center-line by construction of the two-sided model. This anomaly is only present at the center-line and not observed in immediate neighbourhood, thus we report the mean value computed from its immediate neighbourhood of the center-line, which we argue it is a physical result, than the anomaly observed in the one-sided model (refer fig. 2 (b, c) and fig. 3 (b, c)). The case of couette in fig. 4 (a) supports our argument, where we have physically consistent results. To reiterate, the physically consistency argument, it needs to have the following features,

- In the viscous dominated region (and absence of turbulence), the fractional order has to be unity (governed by local operators).
- Onset of the buffer layer, the fractional order should gradually decrease corresponding to the increase in turbulence intensity.
- The effect of turbulence intensity should also be seen across Reynolds or Karman number.

All these features can be inferred in both fig. 4 and fig. 6, thus the two-sided model is physically consistent.

A small "bump" is seen at center-line of the channel and pipe as result of symmetry at lower Reynolds number, which flattens for higher Reynolds number or Karman number. Further, we show in fig. 5 that the fractional order computed for either one-or two-sided model gives an error less than 1% in total shear stress.

We further fit the fractional order of the two-sided model. Thus, the analytical expression for couette, channel and pipe flow are given in (57), (58) and (59) respectively, which are written for one-half of the domain, and the fractional order being symmetric about the center-line $(y^+/Re_{\tau} = 1 \text{ or } (1-r)^+/R^+ = 1)$ can be mirrored to the other half (refer fig. 4). Clearly from (57), (58) and (59), there are terms which depend only on y^+ or $(1-r)^+$, the inner-units. While the last term (contributing to wake) is depended on y^+/Re_{τ} or $(1-r)^+/R^+$, the outer units.

It is to be noted that, (57), (58) and (59) solves the closure problem in (32) for couette, channel and pipe flow, respectively.

$$couette \alpha = tanh[(6.9/y^{+})^{1.116}] + 0.644 (1 - tanh[(6.9/y^{+})^{1.116})] (y^{+})^{-0.0805} + 0.1646 \exp[-(y^{+}/Re_{\tau})^{-0.6694}] (y^{+})^{-0.0805} ; \forall y^{+}/Re_{\tau} \in [0, 1]$$
(57)

$$channel \alpha = tanh[(6.907/y^{+})^{1.5}] + 0.908 (1 - tanh[(6.907/y^{+})^{1.5})] (y^{+})^{-0.175}$$

$$+ 0.418 \exp[-(y^{+}/Re_{\tau})^{-1.634}] (y^{+})^{-0.175} ; \forall y^{+}/Re_{\tau} \in [0, 1]$$
(58)

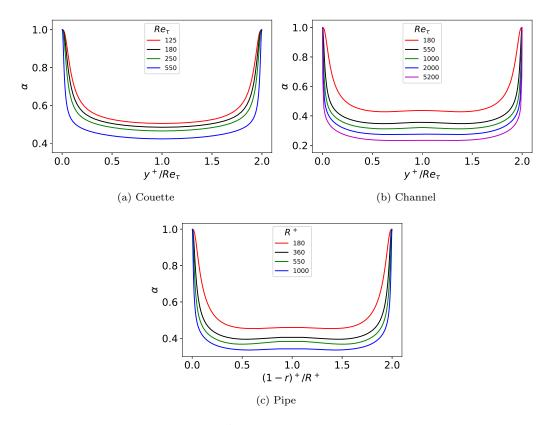


Figure 4. Fractional order of two-sided f-RANS model for channel, couette and pipe flow. Here the x-axis of the plot: channel and couette: y^+/Re_τ , pipe: $(1-r)^+/R^+$. It is observed as the Reynolds / Karman number increases the fractional order lowers corresponding to higher turbulence intensity. The artifact due symmetry of one-sided model is no longer present in this case, as the non-locality is considered in a physical manner.

$$p^{ipe}\alpha = tanh[(7.988/(1-r)^{+})^{1.07}]$$

$$+ 0.645 (1 - tanh[(7.988/(1-r)^{+})^{1.07})] ((1-r)^{+})^{-0.12}$$

$$+ 0.409 \exp[-((1-r)^{+}/R^{+})^{-1}] ((1-r)^{+})^{-0.12} ; \forall (1-r)^{+}/R^{+} \in [0,1]$$
(59)

7.1. Law of the wake of fractional order (of two-sided f-RANS model)

Upon close observation in the log-scale in fig. 6, a notion of universality can be seen in the fractional order of two-sided model, where in the wake region, a non-universal scaling is present. We decompose the universal and the wake parts of the curve as (60). The universal component is a function purely of y^+ or $(1-r)^+$, however, the wake region is a function of y^+/Re_{τ} or $(1-r)^+/R^+$. It is to be noted that this wake behavior is analogous to law of the wake for mean velocity [36]. An analytical expression is deduced by fitting the fractional order for the wake part given in (61), (62) and (63) for couette, channel and pipe flow respectively. It immediately follows, under the limit $Re_{\tau} \to \infty$ or $R^+ \to \infty$, the wake component vanishes in (60) and the fractional order is truly universal for each case as shown in fig. 7.

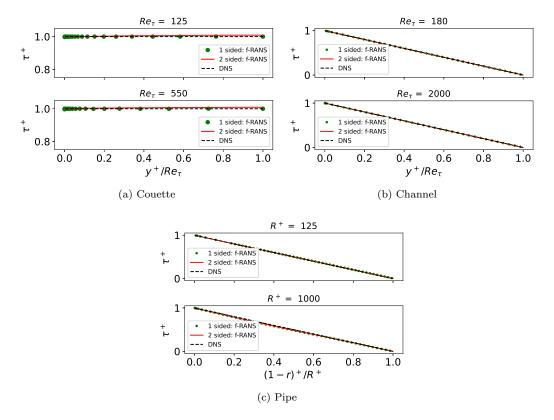


Figure 5. Comparison of total shear stress obtained using one- and two-sided f-RANS model with DNS databases for couette, channel and pipe flow. Here the x-axis of the plot: channel and couette: y^+/Re_{τ} , pipe: $(1-r)^+/R^+$. The error in either model is less than 1%

$$\alpha = \alpha_{universal} + \alpha_{wake} \tag{60}$$

$$couette \alpha_{wake} = 0.08052 \ (y^+)^{-0.075} \ \exp[-(y^+/Re_\tau)^{-1}]$$
 (61)

$$^{channel}\alpha_{wake} = 0.36461 \ (y^+)^{-0.165} \ \exp[-(y^+/Re_\tau)^{-1.5}]$$
 (62)

$$^{pipe}\alpha_{wake} = 0.3838 \ (y^+)^{-0.125} \ \exp[-(y^+/Re_\tau)^{-1.25}]$$
 (63)

7.2. Wall behavior of fractional order (fractional power-law)

In fig. 7 the universal part of the fractional order is obtained by subtracting the wake contribution. The universal curve spans over viscous sub-layer, buffer layer and logarithmic region of the mean velocity. A part of the universal curve is analogous

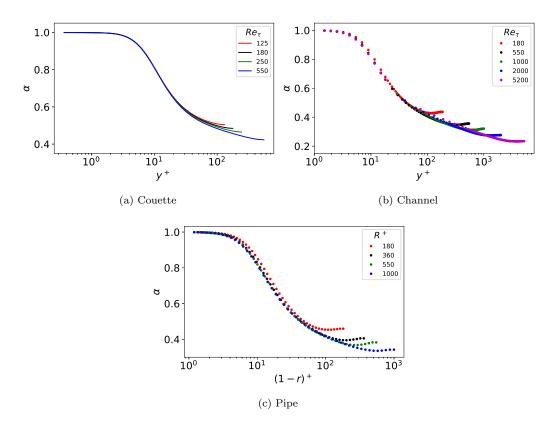


Figure 6. Fractional order of two-sided f-RANS model for channel, couette and pipe flow, plotted for one-half of the domain $(y^+/Re_{\tau} \le 1 \text{ or } (1-r)^+/R^+ \le 1)$. Here the x-axis of the plot: channel and couette: y^+ , pipe: $(1-r)^+$. A universal region and wake region is observed in all three cases. The universal region spans across the viscous sub-layer, buffer and logarithmic region of the mean velocity.

to log law of the wall for velocity, where in the absence of the wake contribution, it would extend to center-line or infinity. Further, we show a power-law behaviour. This power-law behaviour of fractional order is analogous to the log-law for mean velocity.

In order to show the power-law and asymptotic behaviour of fractional order we take two approaches, computational and asymptotic analyses of (57), (58) and (59).

7.2.1. Computational Approach

Here, the computation of $\alpha_{min} := \{\alpha : \min \alpha, Re_{\tau} = C\}$ is sufficient, where C is a constant. Note that, α_{min} occurs at the centre-line for each Reynolds number, since channel and pipe has an anomaly at the centre-line, these values where computed at $y^+/Re_{\tau} \approx 0.75$ and $(1-r)^+/R^+ \approx 0.75$, respectively but this should not be a problem, since all curves are flat at high Reynolds numbers. We employ the Spalding's curve [37] (with different constants) to generate velocity profiles for the case of couette and channel at higher Reynolds number, while we use the Superpipe data [38] along with Spalding's curve for near wall region for the case of pipe.

Fig. (8) shows a power-law relationship, which asymtopdes. We report the α_{min} from our computations, which are, couette: $Re_{\tau} \approx 144338$, $\alpha_{min} \approx 0.28$, channel: $Re_{\tau} \approx 100319$, $\alpha_{min} \approx 0.15$ and pipe: $R^{+} \approx 526360$, $\alpha_{min} \approx 0.13$.

This exercise could be repeated at any location (at a constant value of y^+/Re_{τ} or $(1-r)^+/R^+$) and it would lead to asymptotic (power-law) curve with different

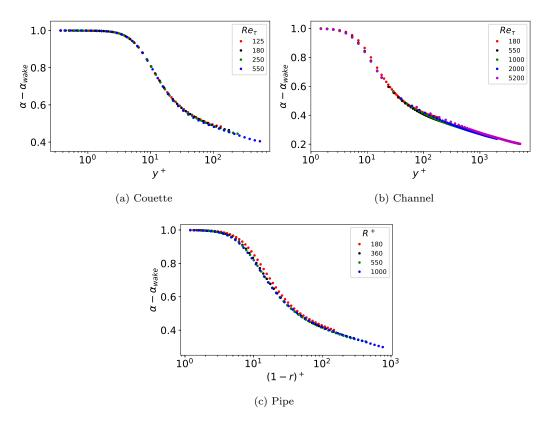


Figure 7. Fractional order for two-sided model shown for the universal part of the curve obtained by subtracting the wake contribution. Fractional order plotted for one-half of the domain $(y^+/Re_{\tau} \le 1 \text{ or } (1-r)^+/R^+ \le 1)$ Here the x-axis of the plot: channel and couette: y^+ , pipe: $(1-r)^+$.

constants. This can also be deduced from (58), (57) and (59), by fixing y^+/Re_{τ} or $(1-r)^+/R^+$ and letting $y^+ \to \infty$ or $(1-r)^+ \to \infty$ gives a finite value within our considered range of $\alpha \in (0,1]$ as we show in the next section.

7.2.2. Asymptotic Analysis

We perform the asymptotic analysis of (58), (57) and (59), where we suppress, $(.)^+$ to avoid any confusion with the signs in powers.

Corollary 7.1. For $y \to 0$, within the viscous sub-layer, the fractional order asymptotes to 1.

Consider (57) written for couette flow. We suppress, $(.)^+$ to avoid any confusion with the signs in power. We consider each term individually. The first term in (57) tends to 1.

For second term, we notice as $y \to 0$ implies $y^{-0.0805} \to \infty$, however, its rate is slower than $[1 - \tanh((6.9/y)^{1.116})] \to 0$. Thus, as $y \to 0$ implies $[1 - \tanh((6.9/y)^{1.116})] y^{-0.0805} \to 0$.

Similarly, the third term can be treated. Again, exponential decays faster than $y^{-0.0805} \to \infty$, thus, $\exp[-(y/Re_{\tau})^{-0.6694}]$ $(y)^{-0.0805} \to 0$ as $y \to 0$. Thus, we conclude, $\alpha \to 1$ as $y \to 0$.

Further, we want to explicitly compute y for which $[1 - \tanh((6.9/y)^{1.116})] \approx 0$. Consider, $\tanh[(6.9/y_{c_1})^{1.116}] = 1$, or, $(6.9/y_{c_1})^{1.116} \approx 2.5$. This gives us $y_{c_1} \approx 3$. For

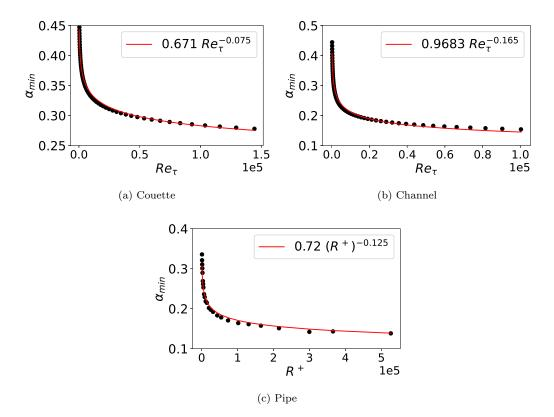


Figure 8. Power law fitting for channel, couette and pipe shown in red-dashed line for minimum fractional order shown as black dots for two-sided model.

most cases $y \approx 3$ is the viscous sub-layer, and almost on the onset of the buffer layer. Therefore, $\forall y \leq y_{c_1}$, the first term in (57), $tanh[(6.9/y_{c_1})^{1.116}]$ is the leading order term, as the other terms vanishes. Therefore, $\forall y \leq y_{c_1}$, the fractional order is given by,

$$\alpha \approx tanh[(6.9/y)^{1.116}] \approx 1 \ ; \ \forall y \le 3.$$
 (64)

Since (58) and (59) for channel and pipe, respectively, has a similar structure as (57), repeating our analysis would lead to the same conclusion.

Remark 6. The result of corollary 7.1 conclusively shows that in the viscous dominated near-wall region (in the absence of turbulence), the fractional order is unity, implying a local operator.

Corollary 7.2. The fractional order uniformly asymptotes $(\forall y/Re_{\tau} \in [0,2])$ as $Re_{\tau} \to \infty$.

Again, consider, (57) written for couette flow. We suppress, (.)⁺ to avoid any confusion with the signs in power. Before, we consider the infinite limit, we explicitly compute y for which $\tanh[(6.9/y)^{1.116}] \rightarrow 0$. Consider, $\tanh[(6.9/y_{c_2})^{1.116}] \approx 0$, or, $(6.9/y_{c_2})^{1.116} \approx 0$. To a sufficient numerical accuracy, $y_{c_2} \approx 100$ is acceptable (within 5% accuracy). Thus, $\forall y > y_{c_2} \approx 100$ can be regarded a sufficiently large y giving term $\tanh[(6.9/y)^{1.116}] \approx 0$.

Now consider, y to be sufficiently large, which implies $tanh[(6.9/y)^{1.116}] \approx 0$ in (57), we have.

$$\alpha \approx 0.664 \ y^{-0.0805} + 0.1646 \ \exp[-(y/Re_{\tau})^{-0.6694}] \ (y)^{-0.0805}$$
 (65)

Let, $\gamma = y/Re_{\tau} \in (0,1]$, and $\theta = 0.1646 \exp[-(\gamma)^{-0.6694}]$, therefore, we have,

$$\alpha \approx [0.664 + \theta] \ (y)^{-0.0805}$$
 (66)

 θ is a number. For each value of $\gamma \in (0,1]$, θ is a constant, thus, $c = 0.664 + \theta$ is a constant to each value of $\gamma \in (0,1]$.

$$\alpha \approx c \ (y)^{-0.0805} \tag{67}$$

Let $y \to \infty$ keeping γ constant, implies $Re_{\tau} \to \infty$, thus for each value of $\gamma \in (0,1]$ the fractional order (α) asymptotes. Supplemented with result from corollary 7.1 of $y \to 0$ implies $\gamma \to 0$. It can be conclusively, said the fractional order asymptotes uniformly $\forall \gamma \in [0,1]$. Note, that for $\forall \gamma \in [1,2]$, the fractional order is symmetric. Thus, the fractional order asymptotes uniformly over the whole domain $(\forall \gamma \in [0,2])$.

Since (58) and (59) for channel and pipe, respectively, has a similar structure as (57), repeating our analysis would lead to same conclusion.

Remark 7. The remark of corollary 7.2 of the fractional order curves uniformly asymptotes as $Re_{\tau} \to \infty$, implies, for any fixed value of $y^+/Re_{\tau} \in [0,2]$, the fractional order asymptotes. Thus, the fractional order asymptotes both as a function of y^+/Re_{τ} and Re_{τ} as $Re_{\tau} \to \infty$

Remark 8. The result in (67) of corollary 7.2 is for sufficiently large y^+ , it is clear, analogous to logarithmic layer for the mean velocity, is a power-law in the fractional order. Such an analysis can be repeated for channel and pipe flow, and similar conclusions will drawn. Table 1 summaries the results obtained in this section for two-sided model.

Flow region	Mean velocity scaling	Fractional order scaling
Viscous sub-layer	$\overline{U}^+ \approx y^+$	universal $(\alpha \approx 1)$
Buffer Layer	_	universal
sufficient Outer region	$log-law (\overline{U}^+ \approx \kappa log(y^+))$	power law $(\alpha \approx c \ (y^+)^p)$
Wake	law of wake [36]	fractional law of wake

Table 1. Analogy between velocity and fractional order (of two-sided model) for different regions of the flow for all three cases. Here c, p and κ are arbitrary constants depending upon the individual case.

Remark 9. A special case of (67) of corollary 7.2 is, $\gamma = 1$, this gives c = 0.72455. Since $\gamma = 1$, we have, $y = Re_{\tau}$, and for $Re_{\tau} = 144338$, the fractional order $\alpha \approx 0.27844$, which is very close to the value obtained via our computational approach for couette flow (refer section 7.2.1). Similarly, we could repeat the analysis for channel and pipe flow. Table 2 summaries it for all three flows.

Case	Computational Approach	Asymptotic analysis
Couette $(Re_{\tau} \approx 144338)$	0.28	0.27844
Channel ($Re_{\tau} \approx 100319$)	0.15	0.14151
Pipe $(R^{+} \approx 526360)$	0.13	0.1637

Table 2. Comparing the fractional order obtained at center-line using the computational experiments with asymptotic analysis for all three flows.

8. Extension to tempered fractional derivatives

For a fractional derivative defined over an unbounded domain, the second moment is infinite. This implies that the particle can have infinite jump lengths, which is not physical. Thus, in-order for the stochastic process to have finite moments, tempering Lévy flight was introduced in [39] and its characteristic function in [40]. A complete theory for tempered α -stable Lévy process is established in [41]. Its connection to tempered fractional diffusion equations was shown in [42], and a tempered fractional calculus was formally introduced in [43].

For a tempered α -stable Lévy process, theorem 3.1 of [41] has two result, namely, the short and long time behavior. For a short time behavior, the stochastic process remains heavy-tailed. While for long time, tempered α -stable Lévy process converges (in distribution) to a normal distribution (or Brownian motion). These two results seem contradictory. How do we physically interpret it? Consider a scenario, where an aircraft passing by, produces trails as result of its wake. Immediately measured, the disturbances can be still be observed, since the fluid continues to retain the energy. However, for a long enough time, the air settles down (as a result of energy dissipation, which is slow process) and eventually no memory of the aircraft is retained (assume no other source), indeed the fluid is now performing Brownian motion.

8.1. Tempered fractional models for RANS

In this section, we introduce the tempered fractional closure model as a generalisation of fractional closure model introduced in section 3 for Reynolds-averaged Navier-Stokes equations (RANS). Recall that, a tempered fractional derivative only allows finite jump length. Further, a tempered fractional derivative definition allows cases defined over infinite or semi-infinite domains computationally feasible. For example, a boundary layer over a flat plate is unbounded, as it is open to atmosphere. Although mathematically the notion of infinity is well defined, but computationally impossible. Thus one often truncates or tempers the domain with suitable boundary conditions which mimics the infinite extent of atmosphere.

We shall introduce two tempering parameters, exponential term and Heaviside function, and will refer it as tempered f-RANS and truncated f-RANS, respectively. We shall make the following main investigations for case of channel and couette flow,

- Influence over fractional order by the introduced tempering parameters. Computational experiments are designed to investigate if the fractional order continues to be physically meaningful.
- We study the equivalence between the truncated and tempered fractional models. The need for such a study is motivated by computational expense. The domain of integration for tempered fractional is the whole (or original) domain, while for a truncated definition, its domain is a subset of the original domain. Integrating

over a smaller domain reduces the computational cost. Further, to implement domain decomposition techniques over heterogeneous computing systems, the communication overhead will be smaller too. Thus, the truncated fractional models have a computational advantage over its counterpart tempered fractional model. Within the literature of fractional calculus, stochastic process and probability theory, the tempered definition is more rigorously studied, by way of equivalence the results can be translated to truncated definitions.

For the tempered fractional derivative, we introduce the exponential term, with λ as the tempering parameter in left-sided Caputo fractional derivative as (68).

$${}_{-\infty}{}^{C}D_{x_{j}^{+}}^{(\alpha,\lambda)} \overline{U^{+}} = \frac{1}{\Gamma(1-\alpha(x_{j}^{+}))} \int_{-\infty}^{x_{j}^{+}} (x_{j}^{+} - \zeta)^{-\alpha(x_{j}^{+})} e^{-\lambda \frac{|x_{j}^{+} - \zeta|}{Re_{\tau}}} \frac{d\overline{U^{+}}}{dx_{j}^{+}} d\zeta \qquad (68)$$

Similarly for the right-sided tempered definition as (69),

$${}_{x_{j}^{+}}{}^{C}D_{\infty}^{(\alpha,\lambda)} \overline{U^{+}} = \frac{-1}{\Gamma(1-\alpha(x_{j}^{+}))} \int_{x_{j}^{+}}^{\infty} (\zeta - x_{j}^{+})^{-\alpha(x_{j}^{+})} e^{-\lambda \frac{|\zeta - x_{j}^{+}|}{Re_{\tau}}} \frac{d\overline{U^{+}}}{dx_{j}^{+}} d\zeta$$
 (69)

Thus the two-sided tempered fractional model for RANS is given by (70) and shall be referred as tempered f-RANS model.

$$[-\infty, \infty]^{T} D_{x_{j}^{+}}^{\alpha(x_{j}^{+}),\lambda)} \overline{U^{+}} := \frac{1}{2} \left({}^{C}_{-\infty} D_{x_{j}^{+}}^{(\alpha(x_{j}^{+}),\lambda)} \overline{U^{+}} - {}^{C}_{x_{j}^{+}} D_{\infty}^{(\alpha(x_{j}^{+}),\lambda)} \overline{U^{+}} \right)$$

$$= \frac{\partial \overline{U_{i}^{+}}}{\partial x_{j}^{+}} - \overline{u_{i}u_{j}^{+}} ; i, j = 1, 2, 3 ; \alpha(x_{j}^{+}) \in (0, 1]$$

$$(70)$$

For the truncated fractional derivative, we introduce the Heaviside function (H[.]), with $\delta^+ \in (0, +\infty]$ as the truncating parameter in left-sided Caputo fractional derivative as (71),

$$\begin{array}{ll}
^{C}D_{x_{j}^{+}}^{(\alpha(x_{j}^{+}),\delta^{+})} & \overline{U^{+}} = \frac{1}{\Gamma(1-\alpha(x_{j}^{+}))} \int_{-\infty}^{x_{j}^{+}} (x_{j}^{+} - \zeta)^{-\alpha(x_{j}^{+})} H[x_{j}^{+} - \delta^{+}] \frac{d\overline{U^{+}}}{dx_{j}^{+}} d\zeta \\
&= \frac{1}{\Gamma(1-\alpha(x_{j}^{+}))} \int_{x_{j}^{+} - \delta^{+}}^{x_{j}^{+}} (x_{j}^{+} - \zeta)^{-\alpha(x_{j}^{+})} \frac{d\overline{U^{+}}}{dx_{j}^{+}} d\zeta \\
&= \frac{1}{x_{j}^{+} - \delta^{+}} CD_{x_{j}^{+}}^{\alpha(x_{j}^{+})} \overline{U^{+}}
\end{array} \tag{71}$$

thus, the domain of integration is no longer $[-\infty, x_j^+]$ but is now truncated (with a sharp cutoff) to $[x_j^+ - \delta^+, x_j^+]$, where $\delta^+ \in (0, +\infty]$. Note that, for $\delta^+ = \infty$ is the classical left-sided Caputo fractional derivative.

Similarly, the right-sided truncated definition as (72),

$$\frac{1}{x_{j}^{+}} C D_{\infty}^{(\alpha(x_{j}^{+}),\delta^{+})} \overline{U^{+}} = \frac{-1}{\Gamma(1-\alpha(x_{j}^{+}))} \int_{x_{j}^{+}}^{\infty} (\zeta - x_{j}^{+})^{-\alpha(x_{j}^{+})} H[-x_{j}^{+} + \delta^{+}] \frac{d\overline{U^{+}}}{dx_{j}^{+}} d\zeta$$

$$= \frac{-1}{\Gamma(1-\alpha(x_{j}^{+}))} \int_{x_{j}^{+}}^{x_{j}^{+} + \delta^{+}} (x_{j}^{+} - \zeta)^{-\alpha(x_{j}^{+})} \frac{d\overline{U^{+}}}{dx_{j}^{+}} d\zeta$$

$$= \frac{-1}{x_{j}^{+}} C D_{x_{j}^{+} + \delta^{+}}^{\alpha(x_{j}^{+})} \overline{U^{+}}$$
(72)

thus, the domain of integration is no longer $[x_j^+, \infty]$ but is now truncated (with a sharp cutoff) to $[x_j^+, x_j^+ + \delta^+]$, where $\delta^+ \in (0, +\infty]$. Note that, for $\delta^+ = \infty$ is the classical right-sided Caputo fractional derivative.

Thus the two-sided truncated fractional model for RANS is given by (73) and shall be referred as truncated f-RANS model.

$$[-\infty, \infty]^{T} D_{y^{+}}^{(\alpha((x_{j}^{+}), \delta^{+})} \overline{U^{+}} := \frac{1}{2} \left({}^{C}_{-\infty} D_{x_{j}^{+}}^{(\alpha(x_{j}^{+}), \delta^{+})} \overline{U^{+}} - {}^{C}_{x_{j}^{+}} D_{\infty}^{(\alpha(x_{j}^{+}), \delta^{+})} \overline{U^{+}} \right)$$

$$= \frac{\partial \overline{U_{i}^{+}}}{\partial x_{j}^{+}} - \overline{u_{i} u_{j}^{+}} ; i, j = 1, 2, 3 ; \alpha(x_{j}^{+}) \in (0, 1]$$

$$(73)$$

8.2. Application to Channel flow

The two-sided model (74) is defined over the domain $[0, 2Re_{\tau}]$, where $y^+ \in (0, 2Re_{\tau})$ for turbulent channel flow. For numerical computation of the fractional order $(\alpha(y^+))$ we employ the DNS database generated in [28] for velocity $(\overline{U^+})$ for each friction Reynolds number and the τ^+ as derived in section 4.

$$[0, 2Re_{\tau}]^{T} D_{y^{+}}^{(\alpha(y^{+}),\xi)} \overline{U^{+}} = \frac{d\overline{U^{+}}}{dy^{+}} - (\overline{uv})^{+} = -\frac{y^{+}}{Re_{\tau}} + 1 ; \alpha(y^{+}) \in (0,1]$$
 (74)

where, $\xi = \{\lambda, \delta^+\}$ for tempered factional and truncated fractional two-sided model, respectively. In-order to incorporate the presence of the wall, δ^+ is a composite function, to eliminate the possibility of domain of integration going beyond the wall.

For the left-sided truncated Caputo fractional derivative, we have,

$$y^{+} - \delta^{+} = \begin{cases} 0 , & \text{if } y^{+} - \delta^{+} < 0 \\ y^{+} - \delta^{+} , & \text{if } y^{+} - \delta^{+} \ge 0 \end{cases}$$
 (75)

For the right-sided truncated Caputo fractional derivative, we have,

$$y^{+} + \delta^{+} = \begin{cases} y^{+} + \delta^{+}, & \text{if } y^{+} + \delta^{+} < 2Re_{\tau} \\ 2Re_{\tau}, & \text{if } y^{+} + \delta^{+} \ge 2Re_{\tau} \end{cases}$$
 (76)

8.3. Application to Couette flow

The two-sided model (77) is defined over the domain $[0, 2Re_{\tau}]$, where $y^+ \in (0, 2Re_{\tau})$ for turbulent couette flow. For numerical computation of the fractional order $(\alpha(y^+))$ we employ the DNS database generated in [27] for velocity $(\overline{U^+})$ for each friction Reynolds number and the τ^+ as derived in section 4.

$${}_{[0, 2Re_{\tau}]}^{T} D_{y^{+}}^{(\alpha(y^{+}), \xi)} \overline{U^{+}} = \frac{d\overline{U^{+}}}{dy^{+}} - (\overline{uv})^{+} = 1 ; \alpha(y^{+}) \in (0, 1]$$
 (77)

where, $\xi = \{\lambda, \delta^+\}$ for tempered fractional and truncated fractional two-sided model, respectively. In-order to incorporate the presence of the wall, δ^+ is a composite function, to eliminate the possibility of domain of integration going beyond the wall.

For the left-sided truncated Caputo fractional derivative, we have,

$$y^{+} - \delta^{+} = \begin{cases} 0 , & \text{if } y^{+} - \delta^{+} < 0 \\ y^{+} - \delta^{+} , & \text{if } y^{+} - \delta^{+} \ge 0 \end{cases}$$
 (78)

For the right-sided truncated Caputo fractional derivative, we have,

$$y^{+} + \delta^{+} = \begin{cases} y^{+} + \delta^{+}, & \text{if } y^{+} + \delta^{+} < 2Re_{\tau} \\ 2Re_{\tau}, & \text{if } y^{+} + \delta^{+} \ge 2Re_{\tau} \end{cases}$$
 (79)

9. Algorithms for tempered and truncated fractional Reynolds-averaged Navier-Stokes equations

In this section, we present two numerical algorithms, the first to compute the fractional order given the tempering parameter $\xi = \{\lambda, \delta^+\}$ formulated in (74, 77) for channel and couette flow. For this we extended the pointwise fractional physics-informed neural network (section 5). While second investigations aims at finding the equivalence between the two definitions. We note that algorithm 2 can be used to find the horizon of non-local interactions.

9.1. Investigating the influence of tempering parameter over fractional order

In the first investigation, we evaluate the influence of fractional order for tempered or truncated fractional two-sided model, associated with the tempering parameter λ and δ^+ , respectively. Algorithm 1 is the modified pointwise fractional physics-informed neural network algorithm, where we additionally supply the tempering parameter λ or δ^+ . Please note, again for this pointwise algorithm, no boundary conditions are required for solving the inverse problem of determining the fractional order.

Similar to section 5, we employ an L1 scheme [35] for numerical discretisation of the fractional derivative for the left- (80) and right-sided (81) derivative for the i^{th} training point. A uniform finite difference grid was generated by dividing the domain in

M points such that the step size, h_l was kept constant for all the training points, where, $l = \{1, 2, ..., M-1\}$. The domain for the two-sided model is $[0, 2Re_{\tau}], y^+ \in (0, 2Re_{\tau})$.

Similarly, we can discretise for the right-sided tempered fractional derivative as (81),

$$\frac{C}{y_{i}^{+}} D_{2Re_{\tau}}^{(\alpha(y_{i}^{+}),\lambda)}(\overline{U^{+}}) = \frac{-1}{\Gamma(1-\alpha_{i})} \int_{y_{i}^{+}}^{2Re_{\tau}} (\zeta - y_{i}^{+})^{-\alpha_{i}} e^{-\frac{\lambda}{Re_{\tau}}(\zeta - y_{i}^{+})} (\overline{U^{+}}(\zeta))' d\zeta
\approx \frac{-h_{l}^{-\alpha_{i}}}{\Gamma(2-\alpha_{i})} \sum_{j=0}^{M-l-1} (\overline{U^{+}}_{l+j} - \overline{U^{+}}_{l+j+1}) e^{-\frac{\lambda}{Re_{\tau}}(jh_{l})} \left[(j+1)^{1-\alpha_{i}} - (j)^{1-\alpha_{i}} \right]$$
(81)

The loss function for the feed forward neural network uses the discrete form for the left- (80) and right-sided (81) definition. Similar to section 5, the loss function does not have a data part and solely comprises of the equation part, as the fractional order is found in a pointwise sense. The input of the neural network is the i-th spatial location (y_i^+) and the loss function for i-th training point is written as (82). The velocity is supplied from the DNS database [27,29]. Algorithm 1 gives more details for finding the fractional order, given a tempering parameter λ .

$$Loss = L_e = \left[\frac{1}{2} \left({}_{0}^{C} D_{y_i^+}^{(\alpha(y_i^+),\lambda)}(\overline{U^+}) - {}_{y_i^+}^{C} D_{2Re_{\tau}}^{(\alpha(y_i^+),\lambda)}(\overline{U^+}) \right) - \tau^+(y_i^+) \right]^2$$
(82)

For the truncated definition, we employ the same finite difference scheme, over the same grid for truncated left-sided as (83) and right sided as (84). The only difference the domain, for the fractional derivative the domain was $[0, 2Re_{\tau}]$, while for the truncated definition the domain is $[y^+ - \delta^+, y^+ + \delta^+]$, where δ^+ is a composite function (refer section 8) and $y^+ \in (0, 2Re_{\tau})$. A uniform grid is generated with N points such that the step size, h_k was kept constant and $k = \{1, 2, 3, 4 \dots N - 1\}$. For an efficient implementation, a fraction of the grid from the previous case with step size h_l is used, by choosing $h_k = h_l$, thus $0 < N \le M$.

$$\frac{C}{0} D_{y^{+}}^{(\alpha(y_{i}^{+}),\delta^{+})}(\overline{U^{+}}) \approx -\frac{h_{k}^{-\alpha(y_{i}^{+})}}{\Gamma(2-\alpha(y_{i}^{+}))} \sum_{j=0}^{k-1} (\overline{U^{+}}_{k-j} - \overline{U^{+}}_{k-j-1})[(j+1)^{1-\alpha(y_{i}^{+})} - j^{1-\alpha(y_{i}^{+})}]$$
(83)

$$\frac{C}{y^{+}} D_{2Re_{\tau}}^{(\alpha(y_{i}^{+}),\delta^{+})}(\overline{U^{+}}) \approx \\
- \frac{h_{k}^{-\alpha(y_{i}^{+})}}{\Gamma(2-\alpha(y_{i}^{+}))} \sum_{j=0}^{N-k-1} (\overline{U^{+}}_{k+j} - \overline{U^{+}}_{k+j+1})[(j+1)^{1-\alpha(y_{i}^{+})} - j^{1-\alpha(y_{i}^{+})}]$$
(84)

The loss function for the feed forward neural network uses the discrete form for the left- (83) and right-sided (84) definition. Similar to section 5, the loss function does not have a data part and solely comprise of the equation part, as the fractional order is found in a pointwise sense. The input of the neural network is the i-th spatial location (y_i^+) and the loss function for i-th training point is written as (85). The velocity is supplied from the DNS database [27,29]. Algorithm 1 gives more details for finding the fractional order, given a truncating parameter δ^+ .

$$Loss = L_e = \left[\frac{1}{2} \begin{pmatrix} {}^{C}_{0} D_{y^{+}}^{(\alpha(y_i^{+}), \delta^{+})} (\overline{U^{+}}) & {}^{C}_{y^{+}} D_{2Re_{\tau}}^{(\alpha(y_i^{+}), \delta^{+})} (\overline{U^{+}}) \end{pmatrix} - \tau^{+}(y_i^{+}) \right]^{2}$$
(85)

9.2. Horizon of non-local interactions and finding the equivalence between the truncated and tempered fractional derivative

Recognise, the parameter δ^+ associated with the truncated definition is also the horizon of non-local interactions.

Definition 9.1. The horizon of non-local interactions (δ^+) is a distance beyond which no long-range interactions occur.

If there exist such a distance δ^+ , such that the fractional derivative defined over a infinite (or semi-infinite) domain is equivalent to its truncated definition with a compact support, then (86) holds. Following our notations, $x = \delta^+ C D_x^{\alpha} f(x) = -\infty^C D_x^{(\alpha, \delta^+)} f(x)$.

$$\left| {}_{-\infty}{}^{C}D_{x}^{\alpha}f(x) - {}_{x-\delta^{+}}{}^{C}D_{x}^{\alpha}f(x) \right| < \epsilon \tag{86}$$

Note that the kernel is power-law, thus for any arbitrary function f(x), (86) may not be true. However, if the function decays then there exists a δ^+ (horizon of non-local interactions) which can be found to an arbitrary accuracy (ϵ). Physical process such a turbulence decays after a long-enough distance, indeed the function (such as velocity) decays too. Similarly, we can extend this argument for the right-sided derivatives.

Remark 10. The horizon of non-local interaction (δ^+) significantly reduces the computations by finding an equivalent smaller domain, without loss of rigour.

Algorithm 1: Pointwise computation of fractional order $\alpha(y^+)$ for tempered or truncated fractional two-sided model

```
Data: Domain, \Omega = [0, 2Re_{\tau}]
   Data: Velocity, \overline{U}^+(y^+)
   Data: Fix tempering or truncating parameter, \xi = \{\lambda, \delta^+\}
   Result: \alpha(y^+)
1 Function compute_residual(y^+, \overline{U}^+(y^+), \xi):
        // Compute left-sided derivative for a fixed \xi
       D_l^\xi \leftarrow \text{Use (80)} for tempered and (83) for truncated formulation ; // Compute right-sided derivative for a fixed \xi
      D_r^{\xi} \leftarrow \text{Use (81)} for tempered and (84) for truncated formulation;
       // Residual for two-sided model
      residual \leftarrow 0.5 \left(D_l^{\xi} - D_r^{\xi}\right);
5 return residual
6 Function compute_fractional_order(y^+, \overline{U}^+(y^+), \xi):
        // Computes \alpha for supplied y^+
        // Given: a fixed \xi and \overline{U}^+(y^+)
        initialize neural network;
7
        while loss > threshold do
            // get residual value of equation
            residual \leftarrow \texttt{compute\_residual}(y^+, \overline{U}^+(y^+), \xi) ;
 9
            loss \leftarrow residual;
10
            train neural network;
        end
12
13 return \alpha
14 Main:
        y\_train \leftarrow discrete points in (\Omega);
15
        for y^+ \in y-train do
16
            // iterates over the list y\_train
            \alpha(y^+) \leftarrow \texttt{compute\_fractional\_order}(y^+, \overline{U}^+(y^+), \xi) ;
18
        end
19 End
```

For the case of tempered and truncated definitions, we can define equivalence between the two definitions such that the fractional order has to be same, then (87) holds. Note that, δ^+ may not represent the horizon of the non-local interactions. Since, we do not allow the function (in this case velocity) to decay naturally (as a result of dissipation).

$$\left| {\,}_{0}{}^{C} D_{y^{+}}^{(\alpha,\lambda)} f(x) - {\,}_{0}{}^{C} D_{y^{+}}^{(\alpha,\delta^{+})} f(x) \right| < \epsilon \tag{87}$$

Similarly for the right-sided definitions (88),

$$\left| \begin{array}{ccc} {}_{y^{+}}{}^{C}D_{2Re_{\tau}}^{(\alpha,\lambda)}f(x) & - {}_{y^{+}}{}^{C}D_{2Re_{\tau}}^{(\alpha,\delta^{+})}f(x) \end{array} \right| < \epsilon \tag{88}$$

In order to compute δ^+ , we start with the tempered f-RANS, compute the fractional order for a given λ , then use this fractional order to compute the parameter δ^+ (of truncated f-RANS) by gradually increment δ^+ until (87) or (88) holds. The discrete form is used for this purpose. Note that, for this exercise, we will have left δ^+_l and right δ^+_r associated with left- and right-sided truncated definition, respectively. Algorithm 2 is used for finding δ^+_l and δ^+_r . It is not assumed a-prior that δ^+_l and δ^+_r are a constant function, but treated as spatially varying function, as we find the δ^+_l and δ^+_r in a pointwise sense. For δ^+ being constant function or $\delta^+_l = \delta^+_r$ are just a special case of our consideration.

10. Discussion for tempered and truncated f-RANS models

Having introduced tempered and truncated definition in the previous sections, we discuss the result of our computational experiments for channel and couette flow. The first two sub-section discusses about the behavior of fractional order for these definition. While, the third sub-section, discusses about the equivalence between the two. Note that, the horizon of non-local interaction was defined in section 9.2.

10.1. Discussion for tempered f-RANS

We first look at the fractional order obtained for the tempered f-RANS model (fig. 9). For a fixed tempering parameter λ , similar results are obtained as in the case of two-sided f-RANS model as discussed in section, where we can see it's two main attributes in fig. 9,

- The fractional order near the wall (viscous sub-layer) is unity. This implies the tempered fractional derivative coincides with the classical integer-order derivative, which is a local operator. This is a physically consistent result as the flow is dominated by the viscous action and with in the absence of turbulence within the viscous-sub layer, the flow is laminar and no non-locality is present.
- As we move away from the viscous sub-layer onto the buffer region and outer turbulent region, the fractional order gradually decreases to address the turbulence (indeed, for non-integer values the fractional derivative are essentially non-local). This is a physically consistent result.

```
Algorithm 2: To find \delta^+ of truncated f-RANS by supplying \alpha of tempered f-RANS for a given \lambda.

Data: Domain, \Omega = [0, 2Re_{\tau}]

Data: Velocity, \overline{U}^+(y^+)
```

```
Data: Get \alpha(y^+) for a given \lambda of tempered f-RANS from Algorithm 1
    // \delta_l^+(y^+) and \delta_r^+(y^+) are associated with left- (83) and
        right-sided (84) truncated fractional derivative, respectively.
    Result: truncating parameter, \delta_l^+(y^+) and \delta_r^+(y^+)
 1 Function compute_temp_fractional_der(y^+, \overline{U}^+(y^+), \alpha, \lambda):
        // Compute left-sided tempered derivative with fixed \lambda
        D_l^{\lambda} \leftarrow \text{Use (80)} for left-sided tempered derivative derivative;
        // Compute right-sided tempered derivative with fixed \lambda
        D_r^{\lambda} \leftarrow \text{Use (81)} for right-sided tempered derivative derivative;
 4 return D_l^{\lambda}, D_r^{\lambda}
5 Function compute_truncated_left_der(y^+, \overline{U}^+(y^+), \alpha(y_i^+), \delta_l^+):
        // Compute left-sided derivative for the supplied \delta_l^{l}
        D_{l}^{\delta_{l}^{+}} \leftarrow Use (83) for left-sided truncated formulation ;
 7 return D_l^{\delta_l^{\top}}
8 Function compute_truncated_right_der(y^+, \overline{U}^+(y^+), \alpha(y_i^+), \delta_r^+):
        // Compute right-sided derivative for the supplied \delta_r^+
        D_r^{\delta_r^+} \leftarrow \text{Use (84) for right-sided truncated formulation };
10 return D_r^{\delta_r^+}
11 Main:
        set default threshold, \delta_l^+ and \delta_r^+;
12
        for y_i^+ \in y\_train = discrete\_points(\Omega) do
13
             // Get the value for left- and right-sided tempered
                  fractional derivative
             D_l^{\lambda}, D_r^{\lambda} \leftarrow \text{compute\_temp\_fractional\_der}(y^+, \overline{U}^+(y^+), \alpha(y_i^+), \lambda);
14
             while error > threshold do
15
                  // This while-loop computes the min. \delta_l^+
                  // Get the value for left-sided truncated fractional
                      derivative
                  D_l^{\delta_l^+} \leftarrow \texttt{compute\_truncated\_left\_der}(y^+, \, \overline{U}^+(y^+), \, \alpha(y_i^+), \, \delta_l^+) \ ;
16
                 error \leftarrow |D_l^{\lambda} - D_l^{\delta_l^+}| \text{ or } |D_l^{\lambda} - D_l^{\delta_l^+}|/|D_l^{\lambda}|; increment \delta_l^+;
18
             end
19
             while error > threshold do
20
                  // Similarly for the right definition, compute min. \delta_r^+
                 D_r^{\delta_r^+} \leftarrow \texttt{compute\_truncated\_right\_der}(y^+, \, \overline{U}^+(y^+), \, \alpha(y_i^+), \, \delta_r^+) \,\,;
21
                 error \leftarrow |D_r^{\lambda} - D_r^{\delta_r^+}| \text{ or } |D_r^{\lambda} - D_r^{\delta_r^+}|/|D_r^{\lambda}|;
22
                  increment \delta_r^+;
23
             end
\mathbf{24}
        end
25
```

26 End

• Essentially in the buffer region both local and non-local process exists due to viscous and turbulent actions, respectively. For such regions, the fractional order addresses the amalgamation of both local and non-local process. Indeed, for our discussion here, the tempered f-RANS model address the duality of local and non-local process.

Since the fractional-order of tempered f-RANS (fig. 9) has similar characteristics as two-sided f-RANS model, the results obtained for the two-sided model in section 7, it will apply for these case too,

- As $Re_{\tau} \to \infty$, the fractional order asymptotes.
- $\forall y^+/Re_{\tau} \in [0,2]$, the fractional order will uniformly asymptotes as $Re_{\tau} \to \infty$. In order words, if we fix $y^+/Re_{\tau} \in [0,2]$ and the tempering parameter (λ) , the fractional order will reach an asymptotic limit as $Re_{\tau} \to \infty$.

Thus the tempered f-RANS model is valid for all Reynolds number. Further, a power law and wake region can be deduced in a similar fashion as in the section 7.

We also note from (fig. 9), as we increase the value of tempering parameter λ , the fractional order is lowered for the same Reynolds number and y^+/Re_{τ} .

- Of course, this is not an indication of non-locality across λ , but it shows there are multiple solutions. Thus, the true measure of non-locality is not just the fractional order but also the tempering parameter
- If we continue to increase the value of tempering parameter, λ , after a certain value there are no solution to be found. This indicates, there exist a minimum domain, but no maximum.

The above two points would be great interest to future computational studies, where they can balance the coupling of the fractional order and tempering parameter, λ for modelling, to mimic the non-locality present in the flow without the loss of rigour.

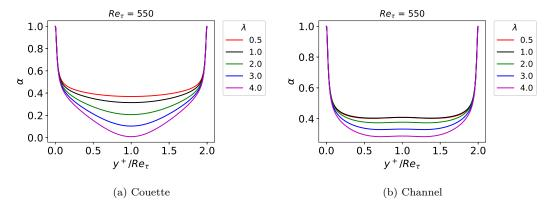


Figure 9. Fractional order of tempered f-RANS model for Channel and Couette for the given tempering parameter λ .

10.2. Discussion for truncated f-RANS

For our case of truncated f-RANS, $\delta^+ \in (0, 2Re_{\tau})$, since the domain for this two-sided defination is $[0, 2Re_{\tau}]$. Inferring from fig. 10, we observe,

- The curve of fractional order is non-differentiable at the quoted δ^+/Re_{τ} values, since for wall bounded flows, δ^+ is a composite function. Thus the domain of integration switches abruptly at the quoted δ^+/Re_{τ} (or y^+/Re_{τ}).
- Near the wall (within the viscous sub-layer), as in the previous cases the fractional order is unity, thus a local operator. This is physically consistent. Since, the flow is local in this region, the effect of truncation is not seen, since it only needs immediate neighbourhood.
- The couette flow still shows a notation of physical consistency, where the fractional order is lower in the regions of higher turbulence. While, the channel flow is a counter example for some values of δ^+ , we loosely attribute it to its strong symmetry. Thus, the δ^+ needs to be chosen in a judicious manner to retain the physically interpretation of the fractional order.
- Similar to tempered f-RANS, we observe, the truncated f-RANS has multiple solutions too. Again, there is a minimum domain, upon further reducing the domain, no solutions can be found.

10.3. Equivalence between truncated and tempered f-RANS

By equivalence we imply that the fractional order of tempered f-RANS can be used for truncated f-RANS, and vice-versa. The fractional order is an important ingredient as a measure of non-locality, while the tempering parameter (λ, δ^+) is associated with smooth or sharp cut-off.

In this exercise, we investigate, the influence over δ^+ associated with truncated f-RANS model, such that it produces the fractional order as that of tempered f-RANS with a given tempering parameter, λ . Inferring from fig. 11, we observe,

- The value for δ^+ is no longer a constant, but a spatially varying function. Recall from the previous section, that the fractional order of truncated f-RANS has a point of non-differentiable for a constant δ^+ value, while the tempered f-RANS produce smooth curves for a fixed λ , thus inorder to produces a smooth curve for fractional order for truncated f-RANS, δ^+ has to be a spatially depended function, and not a constant.
- The left- and right-sided definition have different δ^+ , which are not equal to each other.
- As the tempering parameter λ increase, we need a smaller domain of integration as indicated by lowering of δ^+ .
- For the case of channel, a strong effect of symmetry is seen.

In the literature (as per the authors knowledge) rigours results are obtained with exponential tempering fractional derivative (in our case, tempered f-RANS). By way of equivalence, these results can be translated to truncated f-RANS which are better suited for computations.

Further, we remind the reader, δ^+ is also the horizon of non-local interactions for the cases, when the fractional derivatives are defined over infinite or semi-infinite domains (refer section 9.2)

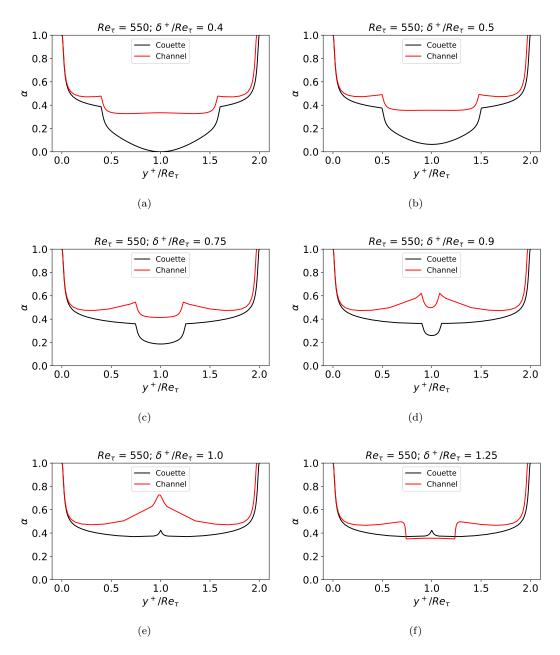


Figure 10. Fractional order of truncated f-RANS model for Channel and Couette for a constant truncating parameter δ^+ . Recall that δ^+ is a composite function for wall bounded flows, leading to a non-differentiable α curve.

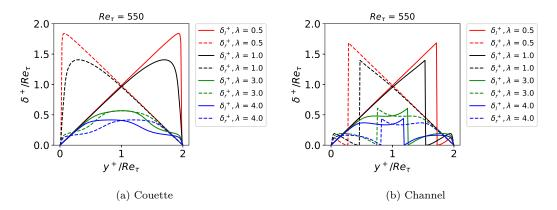


Figure 11. Equivalence between tempered and truncated f-RANS model for Channel and Couette. In this experiment δ^+ is found such that the truncated f-RANS model has the same fractional order as tempered f-RANS model given λ . Within the legend (δ_l^+, λ) and (δ_r^+, λ) , the δ_l^+ and δ_r^+ are for the left- and right-sided truncated fractional derivative, respectively for given λ of tempered f-RANS. We observe, that δ^+ is a spatial varying function. Also, the left- and right-sided derivatives have different values of δ^+ .

11. Summary

The eddy viscosity hypothesis of stress-strain relation leads to a non-Fickain diffusion equation with a varying diffusivity (ν_t) to address analomous diffusion process. As an alternative, in the paper, we proposed a fractional stress-strain relationship using variable-order Caputo fractional derivative in space for the closure problem. A fractional derivative is a non-local operator for non-integer order, while for integer order's it is a local operator (classical derivative). We use this fact, to address the amalgamation of local and non-local processes, by the viscous and turbulent action, respectively. Indeed, the fractional stress-strain relationship provides new opportunities for closure modeling, hopefully towards a generalised model applicable to all flow settings.

It was not very clear at the beginning of our research, what kind of model formulations will lead to a physically meaningful results, thus we started with one-sided model, followed by two-sided model applied for channel, couette and pipe flow and tempered definition applied to channel and couette flow. To facilitate our investigation, algorithms were carefully designed, such as the pointwise fractional physics-informed neural networks, its extensions to tempered definitions and determining the equivalence of truncated and tempered f-RANS.

For the case of one-sided f-RANS model, the fractional order of couette flow was found to be universal. However, our later investigations of channel and pipe flow did not support our claim. This was due to the fact, non-locality was considered only from one wall. However, in reality non-locality at a point is the amalgamation of disturbances from all directions. This led us to formulate the two-sided f-RANS model.

For the case of two-sided f-RANS model, we found that the fractional order can be decomposed into two distinct parts, the universal and wake regions, refereed to as the fractional law of wake. Such a wake-law also appears in velocity decomposition. We further find the expression for the fractional order in the wake region. Thereby subtracting the wake contribution, we receive an absolute universal curve. This universal curve (beyond the buffer region) shows a power-law scaling. A power-law in fractional order is analogous to log-law of the wall for velocity. We summarise this discussion in Table 1. If there was no wake contribution, both the log-law and fractional power-

law would extend to infinity. We further note, a characteristic of the power-law is its asymptotic behaviour, thus the two-sided f-RANS model is valid at $Re_{\tau} \to \infty$. We verified it by both computational experiments and a asymptotic analysis of the expression of fractional order obtained by an elaborate fitting exercise. Indeed, expression found for the fractional order in (57), (58) and (59) solves the closure problem for couette, channel and pipe flow, respectively. In conclusion, the two-sided model leads to physically meaning results, where,

- In the viscous sub-layer the fractional order is unity (a local operator)
- The fractional order gradually decreases to address the rise in turbulence intensity (from onset of buffer layer to outer turbulent region)

Thus the two-sided f-RANS model is valid for all regions of the flow. Motivated by the success of the two-sided model, we further formulated the truncated and tempered versions of the two-sided f-RANS model. Tempered fractional calculus ensures the second moment of a fractional derivative is finite. This is important for physical processes, since it does not allow infinite jump length of the Lévy flight. For wall bounded flow (such as our case), the wall provides a natural truncation, and the second moment will exists. However, for unbounded case, truncated and tempered f-RANS model are important to mimic the physical reality. In a follow up paper, we will employ these definition for boundary layers. However, we were interested in its behaviour for wall bounded flow, thus we investigated for the case of channel and couette flow.

The tempered f-RANS model provides physically meaningful results, similar to the case of two-sided f-RANS model. Besides, the fractional order, we also have a tempering parameter λ as measure of non-locality. This can be a useful tool for future turbulence modeling exercise. Further, we found an equivalence between the tempered and truncated f-RANS models, such that it has the same fractional order. We further note that the truncated f-RANS model has computational advantage as it can be defined over a subset of the original domain.

For the case of two-sided f-RANS model defined over the infinite or semi-infinite domain, its equivalent truncated f-RANS model can be defined with truncating parameter δ^+ , which in this case is the horizon of non-local interactions

All of our above investigations were for steady flows, however, our hypothesis won't change for unsteady flow, since the fractional stress-strain relation is considered in space, but we leave the study of unsteady flows as future work.

Acknowledgements

This research was initiated and carried out at Brown University, USA. The author credits Prof. George Karniadakis (Brown University, USA) for proposing the use of fractional calculus for turbulence modeling following [9], and mentoring the author during his time at Brown University.

Research was carried out using computational resources and services at the Center for Computation and Visualization, Brown University.

References

[1] Reynolds O. Iv. on the dynamical theory of incompressible viscous fluids and the determination of the criterion. Philosophical transactions of the royal society of london(a). 1895;

- (186):123-164.
- [2] Speziale CG. On nonlinear k-l and $k-\epsilon$ models of turbulence. Journal of Fluid Mechanics. 1987;178(2):459—-475.
- [3] Craft T, Launder B, Suga K. Development and application of a cubic eddy-viscosity model of turbulence. International Journal of Heat and Fluid Flow. 1996;17(2):108–115.
- [4] Meerschaert MM, Sikorskii A. Stochastic models for fractional calculus. Berlin, Boston: De Gruyter; 2012. Available from: https://doi.org/10.1515/9783110258165.
- [5] Einstein A. über die von der molekularkinetischen theorie der wärme geforderte bewegung von in ruhenden flüssigkeiten suspendierten teilchen. Annalen der Physik. 1905; 322(8):549-560. Available from: https://onlinelibrary-wiley-com.manchester.idm.oclc.org/doi/abs/10.1002/andp.19053220806.
- [6] Richardson LF. Atmospheric diffusion shown on a distance-neighbour graph. Proceedings of the Royal Society of London Series A, Containing Papers of a Mathematical and Physical Character. 1926;110(756):709-737.
- [7] VonNeumann J, Richtmyer RD. A method for the numerical calculation of hydrodynamic shocks. Journal of applied physics. 1950;21(3):232–237.
- [8] Chen W. A speculative study of 2/3-order fractional laplacian modeling of turbulence: Some thoughts and conjectures. Chaos: An Interdisciplinary Journal of Nonlinear Science. 2006;16(2):023126.
- [9] Song F, Karniadakis G. A universal fractional model of wall-turbulence. arXiv preprint arXiv:180810276. 2018;.
- [10] Mehta PP, Pang G, Song F, et al. Discovering a universal variable-order fractional model for turbulent couette flow using a physics-informed neural network. Fractional Calculus and Applied Analysis. 2019;22(6):1675–1688.
- [11] Kraichnan R. Eddy viscosity and diffusivity: exact formulas and approximations. Complex Systems. 1987;1(4-6):805–820.
- [12] Hamba F. An analysis of nonlocal scalar transport in the convective boundary layer using the green's function. Journal of the atmospheric sciences. 1995;52(8):1084–1095.
- [13] Hamba F. Nonlocal expression for scalar flux in turbulent shear flow. Physics of Fluids. 2004;16(5):1493–1508.
- [14] Hamba F. Nonlocal analysis of the reynolds stress in turbulent shear flow. Physics of Fluids. 2005;17(11):115102.
- [15] Hamba F. The mechanism of zero mean absolute vorticity state in rotating channel flow. Physics of Fluids. 2006;18(12):125104.
- [16] Hamba F. History effect on the reynolds stress in turbulent swirling flow. Physics of Fluids. 2017;29(2):025103.
- [17] Epps BP, Cushman-Roisin B. Turbulence modeling via the fractional laplacian. arXiv preprint arXiv:180305286. 2018;.
- [18] Hayot F, Wagner L. A non-local modification of a lattice boltzmann model. EPL (Europhysics Letters). 1996;33(6):435.
- [19] Samiee M, Akhavan-Safaei A, Zayernouri M. A fractional subgrid-scale model for turbulent flows: Theoretical formulation and a priori study. Physics of Fluids. 2020; 32(5):055102.
- [20] Mehta PP. Fractional models of reynolds-averaged navier-stokes equations for turbulent flows. arXiv preprint arXiv:210503646. 2021;.
- [21] Mehta PP, Karniadakis G. Defining a new variable-order tempered fractional derivative for modeling turbulent flows. 25th International Congress of Theoretical and Applied Mechanics Book of Abstracts. 2021;:1235–1236Available from: https://iutam.org/publications/ictam-proceedings/ictam_2020/.
- [22] Grunwald AK. Über "begrente" derivationen und deren anwedung. Zangew Math und Phys. 1867;12:441–480.
- [23] Podlubny I. Fractional differential equations. Academic; 1999.
- [24] Diethelm K. The analysis of fractional differential equations, volume 2004 of lecture notes in mathematics. Springer-Verlag, Berlin; 2010.

- [25] Oldham K, Spanier J. The fractional calculus theory and applications of differentiation and integration to arbitrary order. Elsevier; 1974.
- [26] Caputo M. Linear Models of Dissipation whose Q is almost Frequency Independent—II. Geophysical Journal International. 1967 11;13(5):529–539. Available from: https://doi.org/10.1111/j.1365-246X.1967.tb02303.x.
- [27] Avsarkisov V, Hoyas S, Oberlack M, et al. Turbulent plane couette flow at moderately high reynolds number. Journal of Fluid Mechanics. 2014;751.
- [28] Lee M, Moser RD. Direct numerical simulation of turbulent channel flow up to $Re_{\tau} \approx 5200$. Journal of Fluid Mechanics. 2015;774:395–415.
- [29] Wu X, Moin P. A direct numerical simulation study on the mean velocity characteristics in turbulent pipe flow. Journal of Fluid Mechanics. 2008;608:81–112.
- [30] Batchelor GK. Expressions for some common vector differential quantities in orthogonal curvilinear co-ordinate systems. Cambridge University Press; 2000. p. 598–603. Cambridge Mathematical Library.
- [31] El Khoury G, Schlatter P, Noorani P Aand Fischer, et al. Direct numerical simulation of turbulent pipe flow at moderately high reynolds numbers. Flow, turbulence and combustion. 2013;91(3):475–495.
- [32] Raissi M, Perdikaris P, Karniadakis GE. Physics-informed neural networks: A deep learning framework for solving forward and inverse problems involving nonlinear partial differential equations. Journal of Computational Physics. 2019;378:686–707.
- [33] Pang G, Lu L, Karniadakis GE. fPINNs: Fractional physics-informed neural networks. SIAM Journal on Scientific Computing. 2019;41(4):A2603–A2626.
- [34] Jagtap AD, Kawaguchi K, Karniadakis GE. Adaptive activation functions accelerate convergence in deep and physics-informed neural networks. Journal of Computational Physics. 2020;404:109136.
- [35] Yang Q, Liu F, Turner I. Numerical methods for fractional partial differential equations with riesz space fractional derivatives. Applied Mathematical Modelling. 2010;34(1):200– 218
- [36] Coles D. The law of the wake in the turbulent boundary layer. Journal of Fluid Mechanics. 1956;1(2):191-226.
- [37] Spalding DB. A Single Formula for the "Law of the Wall". Journal of Applied Mechanics. 1961 09;28(3):455–458. Available from: https://doi.org/10.1115/1.3641728.
- [38] Zagarola MV, Smits AJ. Mean-flow scaling of turbulent pipe flow. Journal of Fluid Mechanics. 1998;373:33–79.
- [39] Mantegna RN, Stanley HE. Stochastic process with ultraslow convergence to a gaussian: the truncated lévy flight. Physical Review Letters. 1994;73(22):2946.
- [40] Koponen I. Analytic approach to the problem of convergence of truncated lévy flights towards the gaussian stochastic process. Physical Review E. 1995;52(1):1197.
- [41] Rosiński J. Tempering stable processes. Stochastic processes and their applications. 2007; 117(6):677–707.
- [42] Cartea A, del Castillo-Negrete D. Fluid limit of the continuous-time random walk with general lévy jump distribution functions. Phys Rev E. 2007 Oct;76:041105. Available from: https://link.aps.org/doi/10.1103/PhysRevE.76.041105.
- [43] Sabzikar F, Meerschaert MM, Chen J. Tempered fractional calculus. Journal of Computational Physics. 2015;293:14-28. Fractional PDEs; Available from: https://www.sciencedirect.com/science/article/pii/S0021999114002873.
- [44] Prandtl L. 7. bericht über untersuchungen zur ausgebildeten turbulenz. ZAMM Journal of Applied Mathematics and Mechanics / Zeitschrift für Angewandte Mathematik und Mechanik. 1925;5(2):136–139. Available from: https://onlinelibrary.wiley.com/doi/abs/10.1002/zamm.19250050212.
- [45] Jones WP, Launder BE. The prediction of laminarization with a two-equation model of turbulence. International journal of heat and mass transfer. 1972;15(2):301–314.
- [46] Launder BE, Sharma BI. Application of the energy-dissipation model of turbulence to the calculation of flow near a spinning disc. Letters in heat and mass transfer. 1974;

- 1(2):131-137.
- [47] Launder B, Spalding D. The numerical computation of turbulent flows. Computer Methods in Applied Mechanics and Engineering. 1974;3(2):269–289. Available from: https://www.sciencedirect.com/science/article/pii/0045782574900292.
- [48] Wilcox D. Reassessment of the scale-determining equation for advanced turbulence models. AIAA journal. 1988;26(11):1299–1310.
- [49] Menter F. Zonal two equation kw turbulence models for aerodynamic flows. In: 23rd fluid dynamics, plasmadynamics, and lasers conference; 1993. p. 2906.
- [50] Craft TJ, Graham LJW, Launder BE. Impinging jet studies for turbulence model assessment—ii. an examination of the performance of four turbulence models. International Journal of Heat and Mass Transfer. 1993;36(10):2685–2697.
- [51] Oldroyd JG, Wilson AH. On the formulation of rheological equations of state. Proceedings of the Royal Society of London Series A Mathematical and Physical Sciences. 1950; 200(1063):523-541. Available from: https://royalsocietypublishing.org/doi/abs/10.1098/rspa.1950.0035.

Appendix A. Reynolds-averaged Navier-Stokes Equations

In this section we derive the Reynolds-averaged Navier-Stokes Equations by time-averaging the Incompressible Navier-Stokes Equations [1].

Consider the velocity-pressure form of Incompressible Navier-Stokes Equations equation in (A2) and the continuity equation (or conservation of mass) in A1,

$$\frac{\partial U_j}{\partial x_j} = 0 \quad ; j = 1, 2, 3. \tag{A1}$$

$$\frac{\partial U_i}{\partial t} + U_j \frac{\partial U_i}{\partial x_j} = -\frac{1}{\rho} \frac{\partial P}{\partial x_i} + \nu \frac{\partial^2 U_i}{\partial x_j^2} \quad ; \quad i, j = 1, 2, 3 \tag{A2}$$

where, ν is the molecular viscosity and ρ , density of fluid. Here, U_i is the instantaneous velocity, which can be decomposed as $U_i = \overline{U_i} + u_i'$, where $\overline{U_i}$ is the time-averaged (or mean) velocity, such that $\overline{u_i'} = 0$ for a sufficiently large, T. Similarly, the instantaneous pressure, P can be decomposed as $P = \overline{P} + p'$, where \overline{P} is the time-averaged (or mean) pressure, such that $\overline{p'} = 0$ for a sufficiently large, T.

A.1. Time averaging continuity equation

Aplyting time-avergaing to (A1), we have,

$$\frac{\overline{\partial U_i}}{\partial x_i} = \frac{1}{T} \int_{T-t/2}^{T+t/2} \frac{\partial U_i}{\partial x_i} dt$$
(A3)

Since its continuous in space and time, (A3) can be written as:

$$\frac{\overline{\partial U_i}}{\partial x_i} = \frac{1}{T} \frac{\partial}{\partial x_i} \int_{T-t/2}^{T+t/2} U_i dt = \frac{\partial \overline{U_i}}{\partial x_i}$$
(A4)

Using (A4) in (A1), we have,

$$\frac{\partial \overline{U_j}}{\partial x_j} = 0 \quad ; j = 1, 2, 3. \tag{A5}$$

A.2. Deriving the RANS equations [1]

Using the product rule, the non-linear term is $U_j \frac{\partial U_i}{\partial x_j} = \frac{\partial U_i U_j}{\partial x_j} - U_i \frac{\partial U_j}{\partial x_j}$, therefore, (A2) is rewritten as (A6),

$$\frac{\partial U_i}{\partial t} + \frac{\partial U_i U_j}{\partial x_j} - U_i \frac{\partial U_j}{\partial x_j} = -\frac{1}{\rho} \frac{\partial P}{\partial x_i} + \nu \frac{\partial^2 U_i}{\partial x_j^2} \quad ; \quad i, j = 1, 2, 3$$
 (A6)

From conservation of mass, it follows, $\frac{\partial U_j}{\partial x_j} = 0$, thus, the incompressible Navier-Stokes Equation takes the form (A7),

$$\frac{\partial U_i}{\partial t} + \frac{\partial U_i U_j}{\partial x_j} = -\frac{1}{\rho} \frac{\partial P}{\partial x_i} + \nu \frac{\partial^2 U_i}{\partial x_j^2} \quad ; \quad i, j = 1, 2, 3$$
 (A7)

Applying time average on both side of (A7). Here, the primary assumption is the time-scale T is large enough, we have,

$$\frac{\overline{\partial U_i}}{\partial t} + \frac{\partial U_i U_j}{\partial x_j} = -\frac{\overline{1}}{\rho} \frac{\partial P}{\partial x_i} + \nu \frac{\partial^2 U_i}{\partial x_j^2} \quad ; \quad i, j = 1, 2, 3$$
(A8)

By linearity, we have,

$$\frac{\overline{\partial U_i}}{\partial t} + \frac{\overline{\partial U_i U_j}}{\partial x_j} = -\frac{1}{\rho} \frac{\overline{\partial P}}{\partial x_i} + \nu \frac{\overline{\partial^2 U_i}}{\partial x_j^2} \quad ; \quad i, j = 1, 2, 3$$
(A9)

We begin with the terms on the right of eq. (A9)

$$\frac{\overline{\partial^2 U_i}}{\partial x_i^2} = \frac{1}{T} \int_{T-t/2}^{T+t/2} \frac{\partial^2 U_i}{\partial x_i^2} dt$$
(A10)

Since its continuous in space and time, (A10) can be written as:

$$\frac{\overline{\partial^2 U_i}}{\partial x_j^2} = \frac{1}{T} \frac{\partial^2}{\partial x_j^2} \int_{T-t/2}^{T+t/2} U_i dt = \frac{\partial^2 \overline{U_i}}{\partial x_j^2} \tag{A11}$$

Similarly, the pressure term can be treated as,

$$\frac{\overline{\partial P}}{\partial x_i} = \frac{1}{T} \int_{T-t/2}^{T+t/2} \frac{\partial P}{\partial x_i} dt = \frac{1}{T} \frac{\partial}{\partial x_i} \int_{T-t/2}^{T+t/2} P dt = \frac{\partial \overline{P}}{\partial x_i}$$
(A12)

Now, we look at the terms on the left of (A9), for the temporal term of (A9) apply the separation of scales:

$$\frac{\overline{\partial U_i}}{\partial t} = 1/T \int_{T-t/2}^{T+t/2} \frac{\partial}{\partial t} \left(\overline{U_i} + u_i' \right) dt = \frac{\overline{\partial \overline{U_i}}}{\partial t} = \frac{\partial \overline{U_i}}{\partial t}$$
(A13)

This uses the fact the time-averaging of the fluctuations is zero. Now, we treat the second term of (A9), it also relies on the fact, that the time average of fluctuations is zero.

$$\frac{\overline{\partial}}{\partial x_j} U_i U_j = \frac{1}{T} \int_{T-t/2}^{T+t/2} \frac{\partial}{\partial x_j} \left[(\overline{U_i} + u_i') (\overline{U_j} + u_j') \right] dt = \frac{\partial \overline{U_i U_j}}{\partial x_j} + \frac{\partial \overline{u_i' u_j'}}{\partial x_j} \tag{A14}$$

Using (A11, A12, A13, A14), we write the time-averaged form of (A7) as (A15),

$$\frac{\partial \overline{U_i}}{\partial t} + \frac{\partial \overline{U_i U_j}}{\partial x_j} = -\frac{1}{\rho} \frac{\partial \overline{P}}{\partial x_i} + \nu \frac{\partial^2 \overline{U_i}}{\partial x_j^2} - \frac{\partial \overline{u_i' u_j'}}{\partial x_j} \quad ; \quad i, j = 1, 2, 3$$
 (A15)

Finally, we use the product rule for the non-linear term as, $\frac{\partial \overline{U_i} \overline{U_j}}{\partial x_j} = \overline{U_i} \frac{\partial \overline{U_j}}{\partial x_j} + \overline{U_j} \frac{\partial \overline{U_j}}{\partial x_j}$, we have,

$$\frac{\partial \overline{U_i}}{\partial t} + \overline{U_i} \frac{\partial \overline{U_j}}{\partial x_j} + \overline{U_j} \frac{\partial \overline{U_j}}{\partial x_j} = -\frac{1}{\rho} \frac{\partial \overline{P}}{\partial x_i} + \nu \frac{\partial^2 \overline{U_i}}{\partial x_j^2} - \frac{\partial \overline{u_i' u_j'}}{\partial x_j} \quad ; \quad i, j = 1, 2, 3$$
 (A16)

From conservation of mass, it follows (A5), $\frac{\partial \overline{U_j}}{\partial x_j} = 0$, thus the final form of Reynolds-averaged Navier-Stokes equations [1] is given, by,

$$\frac{\partial \overline{U_i}}{\partial t} + \overline{U_j} \frac{\partial \overline{U_j}}{\partial x_i} = -\frac{1}{\rho} \frac{\partial \overline{P}}{\partial x_i} + \frac{\partial}{\partial x_i} \left(\nu \frac{\partial \overline{U_i}}{\partial x_j} - \overline{u_i' u_j'} \right) \quad ; \quad i, j = 1, 2, 3$$
 (A17)

The term $\overline{u'_i u'_j}$ are referred as Reynolds stresses. The appearance of these new terms leads to a closure problem.

A.3. Non-dimensional form of RANS equations in wall units

Substituting,

$$\overline{U_i^+} = \frac{\overline{U_i}}{U_\tau}, \ x_i^+ = \frac{x_i U_\tau}{\nu}, \ t^+ = \frac{t U_\tau^2}{\nu}, \ \overline{u_i u_j}^+ = \frac{\overline{u_i u_j}}{U_\tau^2}, \ \overline{P^+} = \frac{\overline{P}}{\rho U_\tau^2}, \ \text{and} \ U_\tau = \sqrt{\frac{\tau_w}{\rho}}$$

in (A17), yields,

$$\frac{U_{\tau}^{3}}{\nu} \frac{\partial \overline{U_{i}^{+}}}{\partial t^{+}} + \frac{\overline{U_{j}^{+}} U_{\tau}^{3}}{\nu} \frac{\partial \overline{U_{i}^{+}}}{\partial x_{j}} = -\frac{\rho U_{\tau}^{3}}{\rho \nu} \frac{\partial \overline{P^{+}}}{\partial x_{i}^{+}} + \frac{\nu U_{\tau}^{3}}{\nu^{2}} \frac{\partial^{2} \overline{U_{i}^{+}}}{\partial x_{i}^{+^{2}}} - \frac{U_{\tau}^{3}}{\nu} \frac{\partial \overline{u_{i} u_{j}^{+}}}{\partial x_{j}}$$
(A18)

Removing the common terms and simplifying, thus we have the final non-dimensional form of RANS in wall units as (A19),

$$\frac{\partial \overline{U_i^+}}{\partial t^+} + \overline{U_j^+} \frac{\partial \overline{U_i^+}}{\partial x_j^+} = -\frac{\partial \overline{P^+}}{\partial x_i^+} + \frac{\partial}{\partial x_j^+} \left(\frac{\partial \overline{U_i^+}}{\partial x_j^+} - \overline{u_i u_j}^+ \right); \ i, j = 1, 2, 3. \tag{A19}$$

For flows which achieve statistical stantionrity, the temporal term vanishes.

Appendix B. Turbulence Modeling (Eddy-viscosity)

Reynolds stress $(\overline{u_i'u_j'})$ are the additional terms, which appear as a result of time-averaging. This leads to a closure problem, implying that there are more unknowns (or terms) than the number of equations. Indeed the closure problem is due to the fact there is a missing (long-range) information on account of not resolving all the scales of motion whilst directly solving for the mean fields.

Inorder to close the RANS equations (A17), a large class of eddy-viscosity turbulence models were proposed, which we shall review in this section (although not exhaustively).

B.1. Linear Eddy Viscosity

The first attempt to model the Reynolds stresses was the linear-eddy viscosity, which assumes a linear stress-strain relation, as follows,

$$\overline{u_i'u_j'} = 2/3k\delta_{ij} - \nu_t \left(\frac{\partial \overline{U_i}}{\partial x_j} + \frac{\partial \overline{U_j}}{\partial x_i}\right)$$
(B1)

Here, $(S_{ij} = \partial \overline{U_i}/\partial x_j + \partial \overline{U_j}/\partial x_i)$ is the strain-rate; and ν_t is the turbulent viscosity (also, know as eddy or artificial viscosity). The proposition to use eddy viscosity was in [7]. Further, by plugging (B1) in (A17) and simplifying the diffusion terms are given as (B2),

$$\frac{\partial}{\partial x_j} \left((\nu + \nu_t) \frac{\partial \overline{U_i}}{\partial x_j} \right) + \frac{\partial}{\partial x_j} \left(\nu_t \frac{\partial \overline{U_j}}{\partial x_i} \right) \; ; \; i, j = 1, 2, 3.$$
 (B2)

Here, the effective viscosity, (ν_{eff}) is given as $\nu_{eff} = \nu + \nu_t$, where, ν_t is a spatially varying function. Indeed, (B2) is a more complicated version on non-fickian diffusion equation, which was proposed for turbulence in [6], where the diffusivity is no longer a constant. This is an important remark, as it bridges the two literature namely, anomalous diffusion using non-Fickian diffusion equation [6] and turbulence modeling using eddy viscosity, where both have non-constant diffusivity.

B.1.1. Simple Mixing length model

In-order to determine, the eddy viscosity (ν_t) , the earliest attempt was made by Prandtl [44], where (ν_t) is a function of the mixing-length (l),

$$\nu_t = l^2 \sqrt{S_{ij}^2} \tag{B3}$$

Here, the length-scale (l) is spatial varying, almost linearly with the distance from the wall. It's evident for complex flows it's impossible to determine a suitable length-scale (l).

Inorder to mitigate the manual prescription of length-scale (l), a more complicated one- and two-equation linear eddy viscosity models were proposed. We skip the review of one-equation model and review a more important class of two-equation linear eddy viscosity.

B.1.2. $k - \epsilon \mod el$

One of the most important and the first practical model is the $k - \epsilon$ model [45] [46] [47]. Indeed, it gave rise to an overwhelming amount of literature and still continues to be in use. In this model, the eddy viscosity is given by (B4),

$$\nu_t = \frac{c_\mu k^2}{\epsilon} \tag{B4}$$

Here, (k) is the turbulent kinetic energy obtained by the its transport equation (B5) and (ϵ) is the dissipation rate, obtained by its transport equation (B6),

$$\frac{Dk}{Dt} = P_k - \epsilon + \frac{\partial}{\partial x_j} \left[(\nu + \frac{\nu_t}{\sigma_k}) \frac{\partial k}{\partial x_j} \right]$$
 (B5)

$$\frac{D\epsilon}{Dt} = c_{\epsilon_1} \frac{\epsilon}{k} P_k - c_{\epsilon_2} \frac{\epsilon^2}{k} + \frac{\partial}{\partial x_j} \left[(\nu + \frac{\nu_t}{\sigma_\epsilon}) \frac{\partial \epsilon}{\partial x_j} \right]$$
 (B6)

The terms appearing in (B4, B5, B6) are as follows,

- P_k is the generation of turbulent kinetic energy, given as $P_k = -\overline{u_i'u_j'}\partial U_i/\partial x_j$.
- $c_{\epsilon_1}, c_{\epsilon_2}, c_{\mu}, \sigma_k$ and σ_{ϵ} are constants tuned for a given flow.

B.1.3. $k - \omega$ model

In order to mitigate the poor performance of $k - \epsilon$ model, a $k - \omega$ model was proposed in [48], where instead of the (ϵ) transport equation (B6), a vorticity (ω) transport equation is solved (B8) along with transport equation for turbulent kinetic energy (k) given as (B5), then the eddy viscosity is obtained as (B7),

$$\nu_t = \frac{c_\mu k}{c_\mu} \tag{B7}$$

$$\frac{D\omega}{Dt} = c_{\omega_1} \frac{\omega}{k} P_k - c_{\omega_2} \omega^2 + \frac{\partial}{\partial x_i} \left[(\nu + \frac{\nu_t}{\sigma_\omega}) \frac{\partial \omega}{\partial x_i} \right]$$
 (B8)

Here, c_{ω_1} , c_{ω_2} , c_{μ} and σ_{ω} are constants tuned for a given flow.

B.1.4. $k - \omega$ SST model

A blending function (F_1) is introduced in (B9), thus taking advantages of both (ϵ) and (ω) equation given (B6) and (B8) respectively. This new model is referred as $k-\omega$ SST introduced in [49]. This model solves for (ω) in the near wall region, thereby retaining performance, while mitigates the sensitivity of (ω) away from the wall by solving (ϵ) .

$$\frac{D\omega}{Dt} = c_{\omega_1} \frac{\omega}{k} P_k - c_{\omega_2} \omega^2 + \frac{\partial}{\partial x_j} \left[(\nu + \frac{\nu_t}{\sigma_\omega}) \frac{\partial \omega}{\partial x_j} \right] + 2(1 - F_1) \frac{\sigma_{\omega_2}}{\omega} \frac{\partial k}{\partial x_j} \frac{\partial \omega}{\partial x_j}$$
(B9)

B.2. Non-linear Eddy Viscosity

In the previous cases, there are many notable deficiency's, for examples, it poorly preforms for jet impingement and streamline curvature (see [3,50]); separated flows [2]; and amongst many others. Further they cannot be readily applied for non-interial reference frame and in-variance [2]. To mitigate, the limitations of linear-eddy viscosity models, a class of non-linear eddy viscosity models, following a non-linear stress-strain relationship was proposed (B10),

$$\overline{u_i'u_j'} = 2/3k\delta_{ij} - \nu_t S_{ij} + f(S_{ij}, \Omega_{ij})$$
(B10)

where, f(.) is a non-linear function, $S_{ij} = (\partial \overline{U_i}/\partial x_j + \partial \overline{U_j}/\partial x_i)$ and $\Omega_{ij} = (\partial \overline{U_i}/\partial x_j - \partial \overline{U_j}/\partial x_i)$ are the strain rate and rotation tensors respectively.

In the forthcoming section, we limit ourselves to giving the non-linear stress-strain relationship, which is only ingredient required to motivate how elaborate forms of non-Fickian diffusion can be constructed. Indeed, specific details of the models can be found in the cited articles.

B.2.1. Quadratic : Speziale model [2]

The quadratic stress-strain relationship for Speziale's non-linear $k - \epsilon$ model [2] takes the form,

$$\overline{u_i'u_j'} = 2/3k\delta_{ij} - k^{1/2}l S_{ij} - C_D l^2 \left(S_{im} S_{mj} - \frac{1}{3} S_{mn} S_{mn} \delta_{ij} \right) - C_E l^2 \left(D_{ij} - \frac{1}{3} D_{mm} \right)$$
(B11)

where,

$$l = C \frac{k^{3/2}}{\epsilon} \tag{B12}$$

and,

$$D_{ij} = \frac{\partial S_{ij}}{\partial t} + \overline{\mathbf{U}}.\nabla S_{ij} - \frac{\partial \overline{U_i}}{\partial x_k} S_{kj} - \frac{\partial \overline{U_j}}{\partial x_k} S_{ki}$$
 (B13)

where, $\overline{\mathbf{U}} = \overline{U}_1 \mathbf{i} + \overline{U}_2 \mathbf{j} + \overline{U}_3 \mathbf{k}$ and D_{ij} is the frame-indifferent Oldroyd derivative [51] of S_{ij} . Here, C_D and C_E are dimensionless constants. This model meets the in-variance requirements. Further, in [2] the model is shown to predict the reattachment point of the separated flow following a backward facing step.

B.2.2. Cubic model: Craft, Launder and Suga [3]

Although, the quadratic stress-strain relationship, was an improvement over linear eddy viscosity models; the authors in [3] argue little generalisibility, thus a cubic model is proposed.

The stress-strain relationship for a general cubic non-linear eddy-viscosity takes the form [3],

$$\frac{\overline{u_i'u_j'} - 2/3k\delta_{ij}}{k} = -\frac{\nu_t}{k}S_{ij}
+ c_1\frac{\nu_t}{\epsilon} \left(S_{ik}S_{jk} - 1/3S_{kl}S_{kl}\delta_{ij}\right)
+ c_2\frac{\nu_t}{\epsilon} \left(\Omega_{ik}S_{jk} + \Omega_{jk}S_{ik}\right)
+ c_3\frac{\nu_t}{\epsilon} \left(\Omega_{ik}S_{jk} - 1/3\Omega_{kl}\Omega_{kl}\delta_{ij}\right)
+ c_4\frac{\nu_t k}{\epsilon^2} \left(\Omega_{lj}S_{ki} + \Omega_{ii}S_{kj}\right)S_{kl}
+ c_5\frac{\nu_t k}{\epsilon^2} \left(\Omega_{il}\Omega_{lm}S_{mj} + S_{il}\Omega_{lm}\Omega_{mj} - 2/3S_{lm}\Omega_{mn}\Omega_{nl}\delta_{ij}\right)
+ c_6\frac{\nu_t k}{\epsilon^2}S_{ij}S_{kl}S_{kl}
+ c_7\frac{\nu_t k}{\epsilon^2}S_{ij}\Omega_{kl}\Omega_{kl}$$
(B14)

where, $c_1 - c_7$ are the coefficients for the model, tuned appropriately. Such, a cubic model has been shown to preform well for the challenging cases, such as jet impingement and strong stream-line curvature [3].